MIDDLE TENNESSEE

Athletic Media Relations ■ MTSU Box 20 ■ Murfreesboro, TN 37132
Women's Basketball Contact: Denise Gideon ■ (615) 904-8115 ■ (615) 898-5626 FAX

LADY RAIDER BASKETBALL

MIDDLE TENNESSEE (14-10, 6-5)
VS
SOUTH ALABAMA (17-6, 7-4)

Murphy Center (11, 500)
Murfreesboro, TN
Thursday, February 14, 2002 ● 7:00 p.m. CT

PROBABLE STARTERS

Middle Tennessee Lady Raiders

Pos.	#	Name	Ht.	Cl.	PPG	RPG	APG	Hometown/Last School
F	35	Jamie Thomatis	5-11	SR	17.8	6.3	2.6	Destrehan, La./Ursuline Academy
F	12	Jennifer Justice	5-11	SO	7.9	4.3	1.0*	Aiken, SC/Central Florida CC
G	10	Paula Penttila	5-9	JR	4.7	2.5	2.5	Lahti, Finland/Salpausselka HS
G	22	Tiffany Fisher	5-10	FR	6.0	2.9	1.4	Jackson, Tenn./Northside HS
G	23	Patrice Holmes	5-9	FR	12.5	5.5	2.0	Bishopville, S.C./Lee Central HS

TOP RESERVES

Pos.	#	Name	Ht.	Cl.	PPG	RPG	APG	Hometown/Last School
G	11	Jessica McClure	5-6	SR	3.4	2.5	2.3	Paris, Tenn./Henry County HS
F	13	Mia Parvianien	5-11	SO	2.8	1.4	.45*	Aiken, SC/Central Florida CC
G	5	Keisha McClinic	5-10	SO	7.0	4.1	1.6	Stockbridge, Ga./Eagles Landing HS

South Alabama Jaguars

Pos.	#	Name	Ht.	Cl.	PPG	RPG	APG	Hometown/Last School
F	00	Geneieve Delk	6-0	FR	5.2	4.2	1.34*	Jackson, TN (Jackson North Side)
C	45	Lyletha Gamble	6-0	SR	14.0	9.6	1.6	Jackson, AL (Jackson)
G	10	Sara Carter	5-1	SO	4.6	2.1	2.5	Gulfport, MS (St. John)
G	24	Joi Gopher	5-8	SO	12.3	4.0	1.9	Huntsville, AL (Butler)
G	40	Taneisha Russell	5-11	JR	12.6	9.1	2.5	Dallas, TX (Lincoln)

TOP RESERVES

Pos.	#	Name	Ht.	Cl.	PPG	RPG	APG	Hometown/Last School
F	52	Jamene Curd	6-0	SR	3.9	1.6	.42	Bowling Green, KY (Warren Central)
G	23	Qiana Mitchell	5-10	FR	6.6	3.7	.86	Dyersburg, TN (Dyersburg)

* - blocks per game

GoBlueRaiders.com

LADY RAIDER SCOREBOARD

Date	Opponent	Time/Result
N. 6	#LIFE COLLEGE (EXH.)	W, 79-59
N. 11	WEST ALABAMA (EXH.)	W, 91-50
N. 16	at Tennessee State	W, 77-57
N. 20	at #16 Georgia	L, 72-77 (OT)
N. 24	#CINCINNATI	L, 63-65
N. 27	at Austin Peay	W, 78-69
D. 1	OLE MISS	W, 74-64
D. 5	UT MARTIN	W, 73-55
D. 9	TENNESSEE TECH	L, 64-68 (OT)
D. 14	at Lipscomb	W, 75-63
D. 17	KANSAS STATE	L, 53-54
D. 20	HOUSTON	L, 63-75
D. 23	at Xavier	W, 68-60
D. 29	*NEW ORLEANS	W, 77-54
J. 2	at Memphis	W, 82-80 (OT)
J. 5	*FLA. INTERNATIONAL	L, 72-82
J. 10	*at New Mexico State	L, 67-88
J. 12	*at Louisiana-Lafayette	W, 75-63
J. 17	*WESTERN KENTUCKY	L, 66-71
J. 19	*NORTH TEXAS	L, 72-74
J. 24	*at Arkansas State	W, 80-68
J. 26	*at Arkansas-Little Rock	W, 79-60
J. 29	MORRIS BROWN	W, 90-39
F. 2	*at Florida International	L, 55-71
F. 7	*ARKANSAS STATE	W, 79-64
F. 9	*ARK.-LITTLE ROCK	W, 81-63
F. 14	*SOUTH ALABAMA	7 p.m.
F. 16	*at Denver	8 p.m.
F. 22	*at Western Kentucky	7 p.m.
F. 28-M. 5	Sun Belt Tournament, New Orleans, La.	TBA

* - Sun Belt contest
# - Doubleheader with men
All game times Central time

SERIES RECORD
South Alabama leads 3-1 (USA leads 1-0 at MT)
Last Meeting: USA won 79-71 (01/13/01)

THE COACHES
MT: Stephany Smith (Harding, 1988)
Record at MT: 85-56 (fifth season)
Overall Record: 85-56 (fifth season)
USA: Rick Pietri (South Alabama 1987)
Record at USA: 30-12 (2nd season)
Overall Record: SAME

RADIO
Tim Tackett, play-by-play
Murphy Fair, color

MIDDLE TENNESSEE MEDIA CONTACT
Denise Gideon -dgideon@mtsu.edu
615/904-8115 (work)
615/519-2872 (home)

GENERAL INFORMATION

Location ..... Murfreesboro, Tenn.
Enrollment 20,073
Founded 1911
Nickname ..... Lady Raiders
Colors ..... Royal Blue and White
President ..... Dr. Sidney A. McPhee
Athletic Director ..... Boots Donnelly
SWA ..... Diane Turnham
Athletics Phone 615/898-2450
Website ..... GoBlueRaiders.com
Conference ..... Sun Belt
Home Court ..... Murphy Center (11,520)
All-Time Record ..... 483-267 (26 seasons)

MEDIA RELATIONS

Director ..... Mark Owens
Assistant ..... Ryan Simmons
Assistant ..... JoJo Freeman
Assistant/WBB Contact ..... Denise Gideon
Gideon's e-mail ..... dgideon@mtsu.edu
Gideon's Office Phone 615/904-8115
Gideon's Home Phone 615/519-2872
Media Relations Fax 615/898-5626
Mailing Address ..... MTSU Box 20
..... Murfreesboro, TN 37132
Overnight Address ..... 1500 Greenland Drive
..... Murfreesboro, TN 37132

COACHING STAFF

Head Coach Stephany Smith (Harding, 1988)
Record at MT ..... 71-46 (4 years)
Career Record ..... 71-46 (4 years)
Basketball Office Phone 615/898-2968
Assistant Coach ..... Altherias Warmley
Assistant Coach ..... Melanie Stephens
Assistant Coach ..... Eric White
Administrative Assistant ..... Kate Sullivan

TEAM INFORMATION

2000-01 Record 17-13
2000-01 SBC Record/Finish ... 9-7/3rd East
2000-01 Postseason ..... WNIT
Letterwinners Returning/Lost 6/3
Starters Returning/Lost 4/1

STARTERS RETURNING - 4

	Cl.	Pos.	PPG	RPG
Joanne Aluka	SR	F	11.7	6.5
Jamie Thomatis	SR	F	21.3	7.5
Paula Penttila	JR	G	8.3	2.4
Jessica McClure	SR	G	5.4	2.5

OTHER RETURNEES - 2

	Cl.	Pos.	PPG	RPG
Keisha McClinic	SO	G	7.9	4.6
Mia Parviainen	JR	G	4.8	2.5

NEWCOMERS - 8

	Cl.	Pos.	Ht.
Cartia Bailey	FR	G	5-8
Tiffany Fisher	FR	G	5-10
Ciara Gray	FR	G	5-9
Renee Hall	FR	C	6-2
Trice Holmes	FR	G	5-9
Jennifer Justice	SO	F	5-11
Eboni Kirby	FR	F	5-10
Jessica Schlueter	FR	C	6-3

FINAL HOME GAME ...

Middle Tennessee hosts their final home game of the season when South Alabama comes to town on Thursday Feb. 14. South Alabama defeated MT 79-71 on Jan. 13, 2001. The last MT win was a 72-55 victory on Jan. 9, 1982.

LOOKING AHEAD ...

Middle Tennessee travels to Denver on Saturday. The Lady Pioneers have won the only meeting between the two teams with a 59-57 victory on Jan. 18, 2001.

LADY RAIDERS NEWS & NOTES:

SENIOR NIGHT: The Lady Raiders saw three seniors play their final game at the Murphy Center on Saturday night. Joanne Aluka from Augusta, GA, Jessica McClure from Paris, TN, and Jamie Thomatis from Destrahan, LA, were honored for their contributions to the program prior to tipoff of the game.

FISHER NETS PERSONAL HIGH: Freshman Tiffany Fisher set a personal best on the boards tonight. The Jackson, TN, native pulled down nine rebounds against UALR, surpassing her previous best of seven which she set against Memphis on Jan. 2. Fisher and Jamie Thomatis, who also had nine rebounds, led the team in that category.

HOLMES DISHES IT OUT: Freshman Patrice Holmes set a career high with seven assists against UALR. Holmes' previous high in assists was three, which she had done on five occasions. Holmes is now averaging 2.0 assists per game.

PLAYING WELL IN THE STRETCH: The Lady Raiders are gearing up for the final stretch run in the right way. The team has won five of its last six game. The team's lone loss in this stretch came on Feb. 2 at Florida International.

THIS AND THAT: Jamie Thomatis reached double figures for the 22nd time in 23 games this season and for the 93rd time in her career ... The Lady Raiders are now 4-0 against UALR since joining the Sun Belt ... the Lady Raiders held the opposition under 70 points for the 17th time this season, giving the team a 14-3 record in those contests ... all but two Lady Raiders scored in the game against UALR ...

UNDER 70 AGAIN: Middle Tennessee's game against Arkansas Little Rock Saturday marks the 72nd time under Stephany Smith that the Lady Raiders have held the opposition under 70 points. The Lady Raiders hold a 61-11 record in those contests. This season, the Lady Raiders are 14-3 in those games this season.

MEDIA INFORMATION

WEBPAGE: For updated releases and game notes, statistics, boxscores, and player and coach bios, please click on GoBlueRaiders.com for all your requests. The media relations office will have game notes on the site one day before the upcoming contest and will have boxscores and game recaps available immediately following all contests. Also, 300 dpi player and coach mugshots can be obtained by media outlets at Media.GoBlueRaiders.com.

CREDENTIALS: All credentials must be requested from Denise Gideon, Assistant Media Relations Director, at least 24 hours prior to tipoff. Media accomodations are on a PRIORITY basis: daily newspapers, originating radio stations, national electronic media outlets and local and regional television crews. All credential requests must be submitted on letterhead to the MT Athletic Media Relations Office. No credentials will be mailed unless you specifically request such service -- your credentials can be picked up at the media gate at Murphy Center on gameday. Access to press row will be granted only to authorized persons with press row passes for that specific game. Spouses, dates, children and other non-workers are not permitted in the working press areas.

STEPHANY SMITH RADIO SHOW: Stephany Smith and men's basketball coach Randy Wiel will once again participate in the Blue Raider Basketball show on Monday evenings beginning at 7 p.m. The show, which is broadcast live each week from Toot's restaurant in Murfreesboro, will be aired on WBOZ FM 104.9. The show will feature comments from the coaches about their team's performances and upcoming games. Each coach will also field questions from audience members.

WMTS FM 88.3: For the fourth straight year, the Lady Raiders will be heard on WMTS FM 88.3. WMTS is a student-run station on the Middle Tennessee campus that also carries Blue Raider baseball games during the spring.

POSTGAME INTERVIEWS: Both the Middle Tennessee and visiting locker rooms are located on the lower concourse of Murphy Center on the east side. Approximately 10 minutes after the game, Stephany Smith will come to the interview room first, located in room G-102 of Murphy Center, followed by the visiting coach. At home games, Middle Tennessee players will be available following a 10-minute cooling off period.

On the road, the MT coaches and players will be available following a 10-minute cooling off period. Smith will meet with the media following her postgame talk with the team, and players will be made available upon request.

AP Top 25

February 11, 2002

Rk	Team	Record	Points	Pv
1.	Connecticut (40)	26-0	1100	1
2.	Stanford	24-1	1030	3
3.	Tennessee	20-2	998	3
4.	Oklahoma	20-2	998	4
5.	Duke	21-3	917	5
6.	Vanderbilt	21-5	855	6
7.	Purdue	20-3	848	7
8.	Louisiana Tech	18-3	809	8
9.	South Carolina	20-3	737	9
10.	Iowa State	19-5	673	12
11.	Baylor	19-4	667	10
12.	Kansas State	21-4	568	11
13.	Colorado	18-7	534	13
14.	Florida	16-7	523	14
15.	Minnesota	19-4	454	18
16.	Texas Tech	14-8	374	15
17.	Colorado State	19-4	362	19
18.	Texas	15-7	309	17
19.	Old Dominion	17-5	299	20
20.	North Carolina	19-6	252	24
21.	Boston College	17-5	217	15
22.	Virginia Tech	16-6	135	23
23.	Notre Dame	15-7	123	NR
24.	Georgia	15-8	115	22
25.	Wisconsin	16-7	73	21

Others Receiving Votes: Iowa 45, Mississippi St. 43, TCU 42, Washington, 29, New Mexico 27, Arizonia St. 25, FIU 23, George Washington 18, LSU 15, Arkansas 13, Penn St 11, UNLV 10, Ball State 8, Tulane 4, Drake 2, Binghamton 1, DePaul 1, UW Green Bay 1.

USA Today/ESPN Coaches Top 25

February 11, 2002

Rk	Team	Record	Points	Pv
1.	Connecticut (40)	26-0	1000	1
2.	Stanford	24-1	947	2
3.	Oklahoma	20-2	901	3
4.	Tennessee	20-2	888	4
5.	Duke	21-3	842	5
6.	Vanderbilt	21-5	795	6
7.	Louisiana Tech	18-3	738	7
8.	Purdue	20-3	725	8
9.	South Carolina	20-3	686	9
10.	Iowa State	19-5	622	10
11.	Baylor	19-4	563	12
12.	Kansas State	21-4	522	10
13.	Colorado	18-7	436	17
14.	Florida	16-7	424	14
15.	Colorado State	19-4	375	19
16.	Texas Tech	14-8	346	17
17.	Texas	15-7	305	15
18.	Minnesota	19-4	283	22
19.	Wisconsin	16-7	230	16
20.	Boston College	17-5	222	18
21.	Virginia Tech	16-6	217	20
22.	North Carolina	19-6	211	23
23.	Old Dominion	17-5	155	25
24.	Georgia	15-8	147	21
25.	Cincinnati	19-4	76	NR

Others Receiving Votes: TCU 50, FIU 41, LSU 33, Notre Dame 29, UW Green Bay 28, UNLV 25, George Washington 22, Mississippi St 17, Creighton 14, New Mexico 14, Clemson 13, Georgia Tech 9, Hawaii 7, Iowa 7, Arizonia State 6, Arkansas 6, Auburn 5, Pepperdine 5, Drake 2, North Texas 2, Penn St. 2, Virginia 2, BYU 1, EKU 1, Harvard 1, Siena 1, Washington 1.

2001-02 LADY RAIDER ROSTER

No.	Name	Pos.	Ht.	Cl.-Exp.	Hometown/High School (Last School)
00	Ciara Gray	G	5-9	FR-HS	LaVergne, Tenn./LaVergne HS
5	Keisha McClinic	G	5-10	SO-1L	Stockbridge, Ga./Eagles Landing HS
10	Paula Penttila	G	5-9	JR-2L	Lahti, Finland/Salpausselka HS
11	Jessica McClure	G	5-6	SR-3L	Paris, Tenn./Henry County HS
12	Jennifer Justice	F	5-11	SO-JC	Aiken, S.C./Aiken HS (Central Florida CC)
13	Mia Parviainen	G/F	6-1	JR-2L	Helsinki, Finland/Makelanrinne HS
22	Tiffany Fisher	G	5-10	FR-HS	Jackson, Tenn./Northside HS
23	Patrice Holmes	G	5-9	FR-HS	Bishopville, S.C./Lee Central HS
24	Cartia Bailey	G	5-8	FR-HS	Fayetteville, Tenn./Lincoln County HS
32	Eboni [illegible]	F	5-10	[illegible]-H	Tallahassee, Fl[illegible] F[illegible]a A&M HS
34	Renee [illegible]	C	6-2	[illegible]-H	Charlotte, N.C./[illegible]a[illegible] Latin HS
35	Jamie T[illegible]on	F	5-11	[illegible]-3	Destrehan, La.[illegible]rs[illegible] Academy
42	Jessica [illegible]ch[illegible]r	C	6-3	[illegible]-H	C[illegible]dar Rapids, Iowa/Belle[illegible] [illegible].) East HS
52	Joanne [illegible]ul[illegible]	F	5-11	[illegible]-3	Augusta, [illegible]a.[illegible]hzibah HS

Head Coach: [illegible]e[illegible]y Smith
Assistant Co[illegible]h: [illegible]nerias Warmley
Assistant Coa[illegible]: [illegible]anie Stephens
Assistant Coa[illegible]h: [illegible] White
Administrativ[illegible] A[illegible]tant: Kate Sullivar
Trainer: Jessic[illegible]
[illegible]tud[illegible]t Trainer: Ashley Wo[illegible]
[illegible]ana[illegible]ers: Dru Emerson, Ke[illegible] [illegible]ore, [illegible]on M[illegible]rtin

PRONUNCIATION GUIDE

Joanne Aluka ..... uh-LOO-ku
Cartia Bailey ..... CAR-tee-a
Ciara Gray ..... SEE-air-a
Paula Penttila ..... PEN-till-a
Mia Parviainen ..... PAR-vee-eye-nun
Jessica Schlueter ..... SLEW-ter
Jamie Thomatis ..... TOM-uh-tus

2002 Sun Belt Tournament

Thursday-Tuesday, Feb. 28 -March 5 • Lakefront Arena • New Orleans
Host: University of New Orleans & Greater New Orleans Sports Foundation

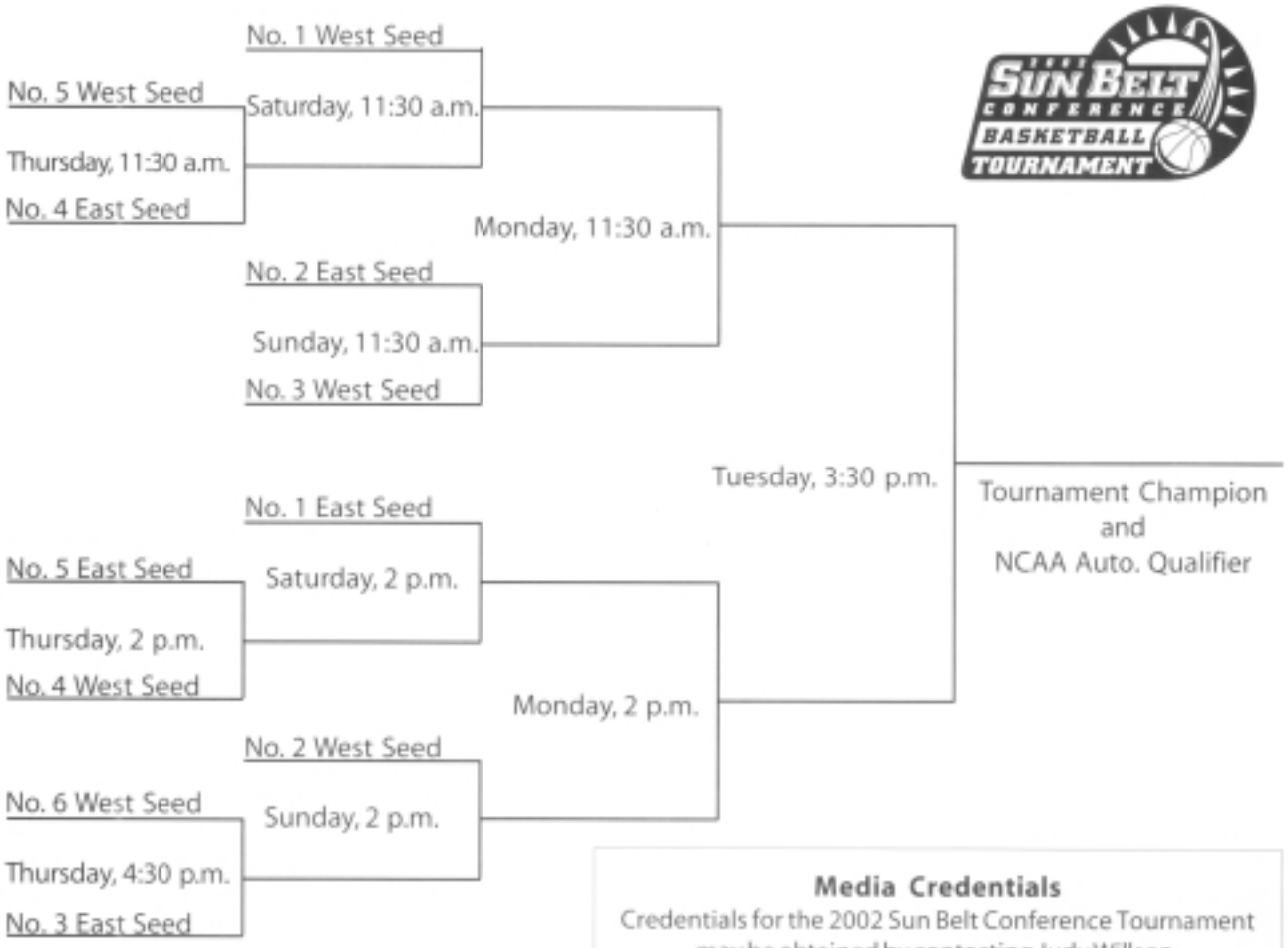

Media Credentials

Credentials for the 2002 Sun Belt Conference Tournament may be obtained by contacting Judy Willson, SBC Assistant Commissioner (504-299-9066 x15).

2002 Sun Belt Tournament

Thursday-Tuesday, Feb. 28 -March 5 • Lakefront Arena • New Orleans
Host: University of New Orleans & Greater New Orleans Sports Foundation

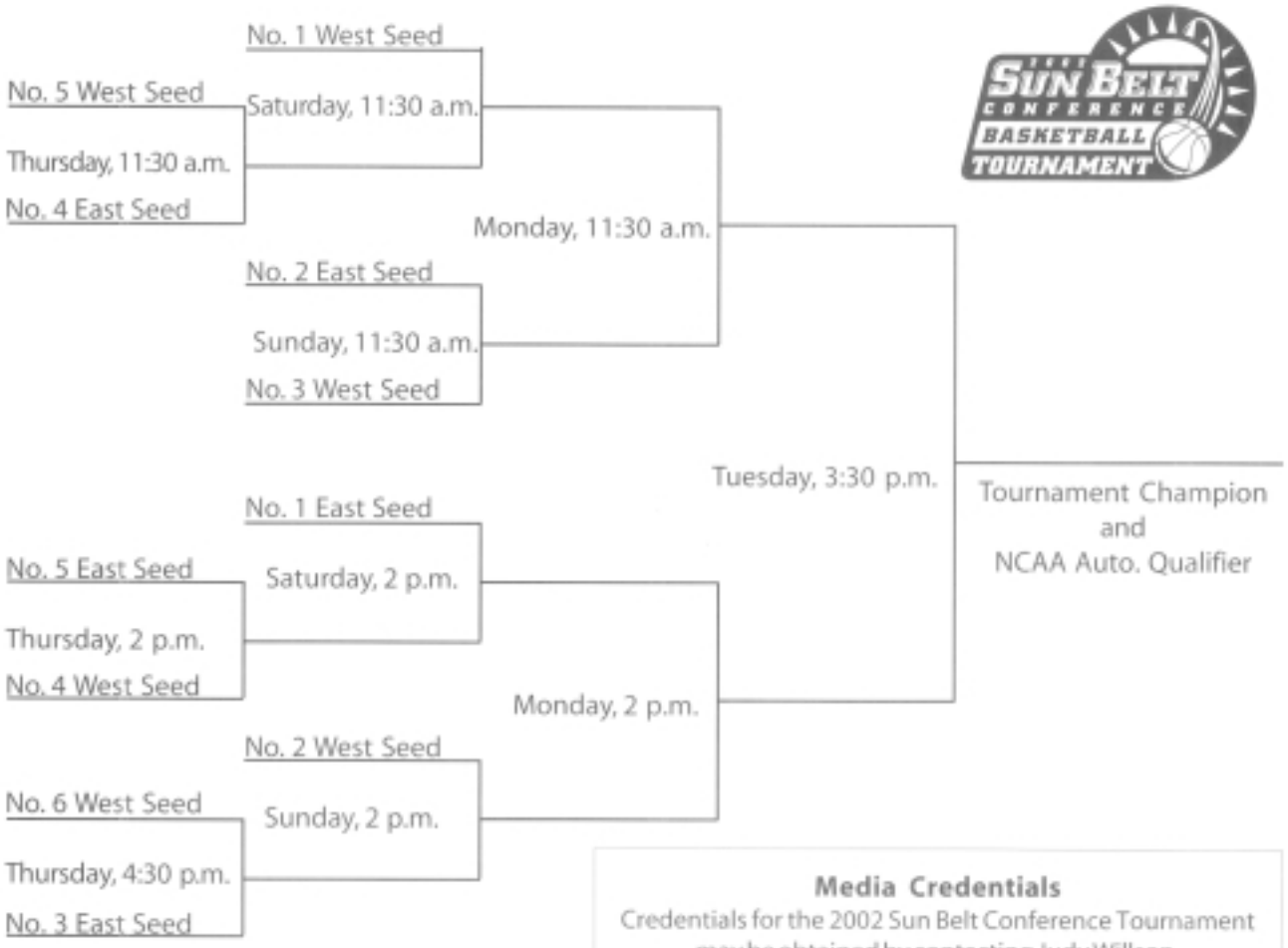

Media Credentials

Credentials for the 2002 Sun Belt Conference Tournament may be obtained by contacting Judy Willson, SBC Assistant Commissioner (504-299-9066 x15).

2002 Sun Belt Tournament

Thursday-Tuesday, Feb. 28 -March 5 • Lakefront Arena • New Orleans
Host: University of New Orleans & Greater New Orleans Sports Foundation



Media Credentials

Credentials for the 2002 Sun Belt Conference Tournament may be obtained by contacting Judy Willson, SBC Assistant Commissioner (504-299-9066 x15).

2002 Sun Belt Tournament

Thursday-Tuesday, Feb. 28 -March 5 • Lakefront Arena • New Orleans
Host: University of New Orleans & Greater New Orleans Sports Foundation

Media Credentials

Credentials for the 2002 Sun Belt Conference Tournament may be obtained by contacting Judy Willson, SBC Assistant Commissioner (504-299-9066 x[illegible]).

SUN BELT CONFERENCE
THRU FEB. 11

EAST DIVISION

Team	SBC	ALL
1. Florida International	11-1	20-5
2. Western Kentucky	8-4	14-9
3. Middle Tennessee	6-5	14-10
4. Arkansas State	4-7	10-14
5. Arkansas-Little Rock	0-11	6-17

WEST DIVISION

Team	SBC	ALL
1. North Texas	9-3	15-7
2. South Alabama	7-4	17-6
3. Denver	7-4	11-12
4. New Orleans	5-6	9-14
5. New Mexico State	5-7	10-13
6. Louisiana	1-11	6-17

LADY RAIDER CAREER RECORDS

SCORING

1. Kim Webb (1984-87) 2,148
2. Priscilla Robinson (1991-94) 1,969
3. Tawanya Mucker (1986-89) 1,946
4. Jamie Thomatis (1998-present) 1,871
5. Jennifer McFall (1982-85) 1,834
t6. Stephanie Capley (1988-91) 1,464
t6. Sharon McClanahan (1976-79) 1,464
8. Sherry Tucker (1992-95) 1,452
9. Heather Prater (1993-96) 1,348
10. Kay Willbanks (1984-86) 1,236
11. Jonelda Buck (1996-99) 1,223
12. Holly Hoover (1982-84) 1,181
13. Joanne Aluka (1997, 99-present) 1,084
14. Carlita Elder (1996-99) 1,065
15. Jessica Beaty (1994-97) 1,056
16. Kelly Chastain (1997-00) 994
17. Cortney Neeley (1996-99) 981
18. Lianne Beck (1986-89) 968
19. Janet Ross (1984-87) 950
20. Sherry Smith (1980-83) 910

SCORING AVERAGE

1. Kim Webb (1984-87) 18.5
2. Priscilla Robinson (1991-94) 18.2
3. Jamie Thomatis (1998-present) 17.8
4. Robin Hendrix (1981-82) 17.7
5. Tawanya Mucker (1986-89) 17.2
6. Alice Lawrence (1985, 87) 16.6
7. Liz Hannah (1977-78) 16.5
8. Jennifer McFall (1982-85) 16.0
9. Ester Coleman (1980-81) 15.9
10. Sandy Brown (1988-89) 15.4

REBOUNDING

1. Jennifer McFall (1982-85) 992
2. Priscilla Robinson (1991-94) 908
3. Tawanya Mucker (1986-89) 887
4. Stephanie Capley (1988-91) 770
5. Holly Hoover (1982-84) 750
6. Sharon McClanahan (1976-79) 749
7. Kim Webb (1984-87) 692
8. Kay Willbanks (1984-86) 688
9. Jamie Thomatis (1998-present) 650
10. Joanne Aluka (1997, 99-present) 644
11. Cyndi Lindley-Allen (1982-84, 86) 633
12. Jessica Beaty (1994-97) 626
13. Robin Hendrix (1981-82) 620
14. Sherry Tucker (1992-95) 579
15. Patrice Amos (1977-78) 524

ASSISTS

1. Heather Prater (1993-96) 605
2. Cortney Neeley (1996-99) 428
3. Sherry Smith (1980-83) 403
4. Kim Webb (1984-87) 399
5. Jessica McClure (1998-present) 394
6. Julie Morrison (1990-93) 370
7. Janet Ross (1984-87) 355
8. Jennifer McFall (1982-85) 351
9. Lianne Beck (1986-89) 334
10. Christy Scruggs (1987-90) 313

STEALS

1. Kim Webb (1984-87) 294
2. Sherry Tucker (1992-95) 221
3 Jessica McClure (1998-present) 209
4. Cortney Neeley (1996-99) 207
5. Jennifer McFall (1982-85) 205
6. Kelly Chastain (1997-00) 199
7. Priscilla Robinson (1991-94) 194
8. Jamie Thomatis (1998-present) 180
9. Heather Prater (1993-96) 177
10. Natalie Sneed (1995-98) 149

FIELD GOALS MADE

1. Kim Webb (1984-87) 881
2. Tawanya Mucker (1986-89) 780
3. Jennifer McFall (1982-85) 768
4. Priscilla Robinson (1991-94) 733
5. Jamie Thomatis (1998-present) 681
6. Sharon McClanahan (1976-79) 608
7. Stephanie Capley (1988-91) 578
8. Sherry Tucker (1992-95) 541
9. Jonelda Buck (1996-99) 523
10. Kay Willbanks (1984-86) 500

FIELD GOALS ATTEMPTED

1. Kim Webb (1984-87) 1,622
2. Jennifer McFall (1982-85) 1,601
3. Tawanya Mucker (1986-89) 1,477
4. Priscilla Robinson (1991-94) 1,337
5. Sherry Tucker (1992-95) 1,274
6. Sharon McClanahan (1976-79) 1,263
7. Jamie Thomatis (1998-present) 1,238
8. Stephanie Capley (1988-91) 1,236
9. Kay Willbanks (1984-86) 957
10. Heather Prater (1993-96) 926

FIELD GOAL PERCENTAGE

1. Jamie Thomatis (1998-present) ..... .552
2. Priscilla Robinson (1991-94) ..... .548
3. Kim Webb (1984-87) ..... .543
4. Patrice Amos (1977-78) ..... .531
5. Pippa Gipson (1990-91) ..... .528
6. Tawanya Mucker (1986-89) ..... .528
7. Jonelda Buck (1996-99) ..... .527
8. Bama Burrell (1998-99) ..... .524
9. Kay Willbanks (1984-86) ..... .522
10. Ilena Portik (1979-80) ..... .513
Joanne Aluka (1997, 99-present) ..... .503

FREE THROWS MADE

1. Priscilla Robinson (1991-94) 518
2. Jamie Thomatis (1998-present) 440
3. Tawanya Mucker (1986-89) 386
4. Kim Webb (1984-87) 383
5. Holly Hoover (1982-84) 309
6. Jennifer McFall (1982-85) 298
7. Jessica Beaty (1994-97) 288
8. Stephanie Capley (1988-91) 280
9. Heather Prater (1993-96) 278
10. Maggie Cox (1991-94) 266

FREE THROWS ATTEMPTED

1. Priscilla Robinson (1991-94) 678
2. Tawanya Mucker (1986-89) 587
3. Jamie Thomatis (1998-present) 543
4. Kim Webb (1984-87) 520
5. Jennifer McFall (1982-85) 475
6. Holly Hoover (1982-84) 464
7. Maggie Cox (1991-94) 415
8. Sharon McClanahan (1976-79) 410
9. Jessica Beaty (1994-97) 373
10. Stephanie Capley (1988-91) 371

FREE THROW PERCENTAGE

1. Daphne Newsom (1981-82) ..... .875
2 Janet Ross (1984-87) ..... .844
4. Jamie Thomatis (1998-present) ..... .806
4. Heather Prater (1993-96) ..... .803
5. Liz Hannah (1977-78) ..... .779
6. Lianne Beck (1986-89) ..... .778
7. Jessica Beaty (1994-97) ..... .772
8. Priscilla Robinson (1991-94) ..... .764
9. Lindi Dye (1980-81) ..... .763
10. Cassandra Howard (1981) ..... .763

3-PT FIELD GOALS MADE

1. Heather Prater (1993-96) 224
2. Kristi Brown (1990-93) 206
3. Sherry Tucker (1992-95) 182
4. Sandy Brown (1988-89) 166
5. Jessica Beaty (1994-97) 140
6. Kelly Chastain (1997-00) 129
7. Cortney Neeley (1996-99) 106
8. Paula Penttila (2000-present) 74
9. Christy Scruggs (1987-90) 70
10. Carlita Elder (1996-99) 63
Natalie Sneed (1995-98) 58

3-PT FIELD GOALS ATTEMPTED

1. Kristi Brown (1990-93) 579
2. Sherry Tucker (1992-95) 525
3. Heather Prater (1993-96) 502
4. Jessica Beaty (1994-97) 425
5. Sandy Brown (1988-89) 408
6. Kelly Chastain (1997-00) 395
7. Cortney Neeley (1996-99) 245
8. Paula Penttila (1999-present) 234
9. Christy Scruggs (1987-90) 210
10. Natalie Sneed (1995-98) 170

DOUBLE FIGURE SCORING

1. Kim Webb (1984-87) 108
t2. Jennifer McFall (1982-85) 100
t2. Priscilla Robinson (1991-94) 100
4. Jamie Thomatis (1998-present) 93
5. Tawanya Mucker (1986-89) 92
6. Stephanie Capley (1988-91) 80
7. Heather Prater (1993-96) 70
8. Sherry Tucker (1992-95) 69
t9. Sharon McClanahan (1976-79) 64
t9. Holly Hoover (1982-84) 64

Stephany Smith

Middle Tennessee Head Coach

Fifth Season/Ninth at Middle Tennessee

Middle Tennessee head women's basketball coach Stephany Smith begins her fifth season at the helm of the Lady Raiders in 2001-02, and her ninth in the MT program. The Brookhaven, Miss., native has established herself as one of college basketball's brightest young coaches, compiling a 71-46 mark in her four seasons as the head coach in Murfreesboro.

As she prepares to begin her fifth campaign, Smith's record stands as a testament to her hard work, excellent recruiting skills and knowledge of the game.

During her tenure in Murfreesboro, Smith has both an OVC regular season title and an OVC Tournament title to her credit. Three of Smith's teams have competed in postseason play, with an NCAA berth in 1998 and WNIT bids in 1999 and 2001.

Smith did not enter into her first head coaching job blindly. She spent four years as an assistant at MT to former head coach Lewis Bivens, heading up the team's recruiting efforts during that time. Smith was promoted to associate head coach in her final season under Bivens.

The 1995-96 squad went 24-6, the second-most victories in school history, before falling to Kansas in the first round of the NCAA Tournament in Lawrence, Kan. The Lady Raiders were OVC Co-Champions in 1994-95 and 1995-96, compiling 64 wins in Smith's first three seasons on the MT staff. Fruits of her labors at Middle Tennessee were shown in 1996 when the Lady Raiders received votes in both collegiate polls, ranking as high as 26th. The school received its first at-large bid to the NCAA Tournament to further attest the program's growing stature.

Smith spent four years as an assistant at UAB coordinating recruiting for the Blazers before her arrival at Middle Tennessee. UAB went 76-45 during her four seasons on the staff, winning or tying for the Sun Belt Conference crown twice (1990, 91) and sharing the Great Midwest Conference title in 1992. The Lady Blazers made two WNIT trips (1991, 92) during Smith's association with the UAB program.

She spent one year as a graduate assistant at her alma mater, Harding University, in 1989.

Teams associated with Smith have a 221-133 record during her 12 years on the Division I level, including four 20-plus win seasons and two 19-win seasons.

Smith's claim to fame is recruiting, and she has established a reputation as one of the game's top young coaches and as a top-flight recruiter. Two of her former players at UAB have gone on to the professional ranks.

Jacque Nero played six years overseas before being selected fourth by Nashville in the 1998 ABL draft. Shyronda Mifflin has played four seasons overseas and was on the Atlanta Glory's practice squad for part of the 1998 season before returning to Spain.

Her coaching philosophy stresses establishing fundamental knowledge of the game in practice. The repetition of fundamentals in practice allows her players the freedom to use that knowledge coupled with their athletic skills over the course of a game. An intense conditioning regimen also lends Smith's squad the opportunity to play an up-tempo style predicated on defensive intensity.

Smith graduated from Harding University in Searcy, Ark. with a B.A. in Physical Education in May of 1988 before receiving an M.S.E. with an emphasis in Physical Education in August 1989.

Smith began her collegiate experience at the University of Mississippi before transferring to Copiah-Lincoln Community College in Wesson, Miss. She received an associate's degree from Co-Lin in May of 1986.

Smith competed in basketball at both Co-Lin and Harding, and also spent a year as the Head Girls Track Coach at Searcy High School in 1989 while completing her Master's degree at Harding.

The personable Smith is truly people-oriented. She has planned and directed numerous non-profit clinics at Middle Tennessee and UAB for girls to further promote the game of basketball. She now heads up one of the most successful summer camps in the country, the Middle Tennessee "Stars of Tomorrow."

She is the daughter of Ralph and Betsy Smith. She has three brothers (Ralph, Richard, Cameron) and one sister (Sydney).

Smith's father will be inducted into the Mississippi Sports Hall of Fame in 2002. Ralph "Catfish" Smith won two national championships as a member of the Ole Miss football team in 1959 and 1960, and played 10 years in the NFL.

SMITH'S YEAR-BY-YEAR HEAD COACHING RECORD

Year	School	Overall	Pct.	Conf/Finish	Home	Away	Neutral
1997-98	Middle Tennessee	18-12	.600	11-7/4th	8-4	6-7	4-1
1998-99	Middle Tennessee	18-10	.643	14-4/t1st	11-2	7-6	0-2
1999-00	Middle Tennessee	18-11	.621	13-5/2nd	11-2	6-7	1-2
2000-01	Middle Tennessee	17-13	.567	9-7/5th	10-2	5-9	2-2
2001-02	Middle Tennessee	14-10	.583	6-5	6-7	8-3	0-0

SMITH'S RECORD VERSUS ...

Arkansas-Little Rock	4-0
Arkansas State	3-1
Auburn	0-2
Austin Peay	6-3
Belmont	3-0
Cincinnati	0-3
Central Florida	1-0
Denver	0-1
Duke	0-1
Eastern Illinois	5-2
Eastern Kentucky	4-3
Erskine	1-0
Florida International	1-3
Furman	1-1
Georgia	0-1
Houston	0-2
Indiana	0-2
Kansas State	0-1
Lipscomb	2-0
Louisiana-Lafayette	3-0
Louisiana Tech	0-2
Maine	0-1
Memphis	1-2
Mississippi	1-0
Montevallo	2-0
Morehead State	6-0
Morris Brown	1-0
Murray State	5-1
New Mexico State	1-1
New Orleans	1-0
North Texas	0-3
Ole Miss	0-3
South Alabama	0-1
Furman	1-1
Tennessee State	8-1
Tennessee Tech	4-4
Texas Southern	1-0
UAB	2-2
UNC-Asheville	2-0
UNC-Greenboro	1-0
UNLV	1-0
UT-Martin	3-4
Western Kentucky	3-2
Xavier	1-2
TOTAL	**85-56**

Season/Career Highs

POINTS
Career: 7, at ULL (1/12/02)
2001-02: 7, at ULL (1/12/02)

REBOUNDS
Career: 3, vs Morris Brown (1/29/02)
2001-02: 3, vs Morris Brown (1/29/02)

FG MADE
Career: 3, at Tennessee State (11/16/01)
2001-02: 3, at Tennessee State (11/16/01)

FG ATTEMPTS
Career: 8, vs Morris Brown (1/29/02)
2001-02: 8, vs Morris Brown (1/29/02)

3-PT. FG MADE
Career: 1, 3x, last at ULL (1/12/02)
2000-01: 1, 3x, last at ULL (1/12/02)

3-PT. FG ATTEMPTS
Career: 3, at ULL (1/12/02)
2001-02: 3, at ULL (1/12/02)

FT MADE
Career: 2, at ULL (1/12/02)
2001-02: 2, at ULL (1/12/02)

FT ATTEMPTS
Career: 3, 2x last vs Arkansas Little Rock (2/09/02)
2001-02: 3, 2x last vs UALR (2/09/02)

ASSISTS
Career: 4, vs Morris Brown (1/29/02)
2001-02: 4,vs Morris Brown (1/29/02)

STEALS
Career: 2, at Tennessee State (11/16/01)
2001-02: 2, at Tennessee State (11/16/01)

MINUTES PLAYED
Career: 19, vs Morris Brown (1/29/02)
2001-02: 19, vs Morris Brown (1/29/02)

Miscellaneous	Career
Double Figure Scoring Games	0
Double Figure Rebound Games	0
Double-Doubles	0
Games Led MT in Scoring	0
Games Led MT in Rebounding	0
Games With 20+ Points	0

00 Ciara Gray

Gray 2001-02 Game-by-Game

	DATE	GS	MIN	FG-A	3FG-A	FT-A	O-D-T	PF	A	TO	BLK	S	PTS
Tennessee State	11/16/01		16	3-7	0-2	0-0	0-2-2	2	0	2	0	2	6
Georgia	11/20/01					DNP							
CINCINNATI	11/24/01		2	0-0	0-0	0-0	0-0-0	0	0	0	0	0	0
Austin Peay	11/27/01		13	1-2	0-1	1-2	0-0-0	0	0	0	1	1	3
OLE MISS	12/01/01					DNP							
UT MARTIN	12/05/01					DNP							
TENNESSEE TECH	12/09/01					DNP							
Lipscomb	12/14/01		13	1-1	1-1	0-0	0-1-1	0	0	2	0	0	3
KANSAS STATE	12/17/01		4	0-0	0-0	0-0	0-2-2	1	0	0	0	0	0
HOUSTON	12/20/01					DNP							
Xavier	12/23/01		6	1-2	1-2	0-0	0-0-0	0	0	1	0	0	3
NEW ORLEANS	12/29/01		8	0-2	0-1	0-0	0-0-0	1	1	3	1	1	0
Memphis	01/02/02					DNP							
FLA. INTERN.	01/05/02					DNP							
New Mexico State	01/10/02		4	0-1	0-1	0-0	0-0-0	0	1	1	0	0	0
Louisiana-Lafayette	01/12/02		16	2-5	1-3	2-3	0-3-3	2	0	2	0	1	7
WESTERN KENTUCKY						DNP							
NORTH TEXAS						DNP							
Arkansas State						DNP							
Arkansas-Little Rock	01/26/02		6	2-3	0-1	0-0	0-0-0	0	0	1	0	1	4
MORRIS BROWN	01/29/02		19	2-8	0-2	0-0	1-2-3	3	4	3	0	0	4
Florida International						DNP							
ARKANSAS STATE						DNP							
ARKANSAS-LITTLE ROCK	02/09/02		9	1-1	0-0	1-3	0-1-1	0	0	1	1	1	3
SOUTH ALABAMA													
Denver													
Western Kentucky													
TOTALS		12/0	116	13-32	3-14	4-8	1-10-11	9	6	16	3	7	33

2001-02 (FRESHMAN)
Quick guard who should see playing time throughout the season at the off-guard position ... Scored six points in 16 minutes in first collegiate game at Tennessee State (11/16) ... Saw two minutes of action in first half versus Cincinnati (11/24) ... Scored three points in 13 minutes of action at Austin Peay (11/27) ... Made first three-pointer of season at Lipscomb (12/14) in 14 minutes of action ... Hit one three-pointer in six minutes at Xavier (12/23) ... Played 16 minutes against ULL (1/12) and scored a career high seven points ... Saw the most minutes of the season with 19 against Morris Brown (1/29), scoring four points and dishing out four assists.

GRAY CAREER STATISTICS

YEAR	GP-GS	MIN	FG-A	PCT	3FG-A	PCT	FT-A	PCT	O-D-TOT	AVG	PF	A	TO	BLK	ST	PTS	AVG
2001-02	12-0	116	13-32	.406	3-14	.214	4-8	.500	1-10-11	0.9	9	6	16	3	7	33	2.8

GRAY CAREER CONFERENCE STATISTICS

YEAR (CONF)	GP-GS	MIN	FG-A	PCT	3FG-A	PCT	FT-A	PCT	O-D-TOT	AVG	PF	A	TO	BLK	ST	PTS	AVG
2001-02 (SBC)	5-0	43	5-12	.417	1-6	.167	3-6	.500	0-4-4	.80	3	2	8	2	4	14	2.8

Season/Career Highs

POINTS
Career: 19, at Houston (12/30/00)
2001-02: 16, vs Arkansas State (02/07/02)

REBOUNDS
Career: 12, vs. New Orleans (01/27/01)
2001-02: 9, at Georgia (11/20/01)

FG MADE
Career: 6, 3x, last at Lipscomb (12/14/01)
2001-02: 6, at Lipscomb (12/14/01)

FG ATTEMPTS
Career: 15, vs. Austin Peay (12/03/00)
2001-02: 13, at Georgia (11/20/01)

3-PT. FG MADE
Career: 6, at Houston (12/30/00)
2001-02: 3, vs. Houston (12/20/01)

3-PT. FG ATTEMPTS
Career: 7, 3x, last vs. Tennessee Tech (12/09/01)
2001-02: 7, 2x, last vs. Tennessee Tech (12/09/01)

FT MADE
Career: 7, vs. Tennessee State (11/17/00)
2001-02: 5, at Austin Peay (11/27/01)

FT ATTEMPTS
Career: 7, vs. Tennessee State (11/17/00)
2001-02: 5, at Austin Peay (11/27/01)

ASSISTS
Career: 8, vs. FIU (1/5/02)
2001-02: 8, vs. FIU (1/5/02)

STEALS
Career: 7, vs. Houston (12/20/01)
2001-02: 7, vs. Houston (12/20/01)

MINUTES PLAYED
Career: 41, at Georgia (11/20/01)
2001-02: 41, at Georgia (11/20/01)

Miscellaneous	Career
Double Figure Scoring Games	16
Double Figure Rebound Games	2
Double-Doubles	2
Games Led MT in Scoring	2
Games Led MT in Rebounding	6
Games With 20+ Points	0

5 Keisha McClinic

McClinic 2001-02 Game-by-Game

	DATE	GS	MIN	FG-A	3FG-A	FT-A	O-D-T	PF	A	TO	BLK	S	PTS
Tennessee State	11/16/01	*	19	3-9	0-4	0-0	0-2-2	1	0	2	0	2	6
Georgia	11/20/01	*	41	1-13	1-7	1-2	5-4-9	2	2	3	0	3	4
CINCINNATI	11/24/01	*	25	2-6	0-1	0-0	2-5-7	2	4	4	0	4	4
Austin Peay	11/27/01	*	24	3-7	2-4	5-5	4-0-4	2	2	1	0	3	13
OLE MISS	12/01/01	*	22	1-5	0-2	0-0	2-2-4	1	0	4	0	0	2
UT MARTIN	12/05/01		28	5-10	0-3	2-2	2-6-8	2	1	4	0	4	12
TENNESSEE TECH	12/09/01	*	37	5-12	2-7	0-0	3-4-7	3	3	1	1	1	12
Lipscomb	12/14/01	*	25	6-9	0-1	1-4	2-2-4	0	1	2	0	1	13
KANSAS STATE	12/17/01	*	35	3-9	2-5	4-4	4-1-5	2	1	2	0	2	12
HOUSTON	12/20/01	*	34	4-8	3-6	0-0	2-2-4	0	2	4	0	7	11
Xavier	12/23/01				DNP-INJURY								
NEW ORLEANS	12/29/01	*	29	0-5	0-4	1-2	1-1-2	1	0	2	0	5	1
Memphis	01/02/02	*	30	2-4	2-3	0-0	0-0-0	0	2	3	0	2	6
FLA. INTERN	01/05/02	*	32	2-7	1-5	2-2	2-4-6	2	8	2	0	0	7
New Mexico State	01/10/02	*	26	1-8	0-2	0-0	2-4-6	2	2	1	0	1	2
Louisiana-Lafayette	01/12/02	*	24	1-7	0-1	4-4	5-3-8	3	1	2	0	2	6
WESTERN KENTUCKY	01/17/02	*	19	1-4	1-3	0-0	1-1-2	3	0	2	0	0	3
NORTH TEXAS	01/19/02		24	1-6	0-1	3-4	2-1-3	2	0	1	0	2	5
Arkansas State	01/24/02		18	3-6	2-3	0-0	0-0-0	3	0	3	0	3	8
Arkansas-Little Rock	01/26/02		15	0-1	0-0	0-0	2-2-4	1	2	4	0	1	0
MORRIS BROWN	01/20/02		23	2-5	0-1	0-0	3-5-8	2	2	2	1	3	4
Florida International	02/02/02		25	3-6	1-4	1-2	0-1-1	0	1	2	0	1	8
ARKANSAS STATE	02/07/02		22	5-9	3-6	3-3	0-0-0	2	3	2	0	1	16
ARKANSAS-LITTLE ROCK	02/09/02		12	2-5	1-2	0-0	0-1-1	3	2	1	0	0	5
SOUTH ALABAMA													
Denver													
Western Kentucky													
TOTALS		23/15	589	56-161	21-75	27-34	44-51-95	39	39	50	2	48	160

2001-02 (SOPHOMORE)
One of six returnees to this year's squad ... Drew start in season-opener at Tennessee State (11/16), logging 19 minutes and scoring six points ... Played career-high 41 minutes in overtime loss at Georgia (11/20), grabbing nine reboounds and making three steals ... Had terrific all-around game versus Cincinnati (11/24), grabbing team-high seven rebounds as well as handing our four assists and making four steals ... Totaled season-high 13 points and added four rebounds in win at Austin Peay (11/27) ... Had four rebounds in win over Ole Miss (12/1) ... Scored 12 points with eight rebounds in win over UT Martin (12/5) ... Again scored a dozen points, including baseline runner with 0.8 seconds remaining to send game to overtime, against Tennessee Tech (12/9) ... Tied season-high with 13 points and added four rebounds at Lipscomb (12/14) ... Had fourth double-digit game in a row with 12 points and added five rebounds versus Kansas State (12/17) ... Set career-high with seven steals and had fifth straight double-figure scoring game with 11 points against Houston (12/20) ... Had five steals in return against New Orleans (12/29) after missing Xavier contest due to injury ... Scored six points and made two three-pointers in overtime win at Memphis (1/2) ... McClinic led the way for Middle Tennessee's 20-assist attack against FIU (1/5) with a career best eight. McClinic's previous high was four against Cincinnati earlier this season ... Went 4-4 from the charity stripe against ULL (1/12) and had six points ... Scored a season high 16 points against Arkansas State (2/7).

MCCLINIC CAREER STATISTICS

YEAR	GP-GS	MIN	FG-A	PCT	3FG-A	PCT	FT-A	PCT	O-D-TOT	AVG	PF	A	TO	BLK	ST	PTS	AVG
2000-01	30-6	655	81-191	.424	27-69	.391	48-67	.716	38-99-137	4.6	43	44	49	1	52	237	7.9
2001-02	23-15	589	56-161	.348	21-75	.280	27-34	.774	44-51-95	4.1	39	39	50	2	48	160	7.0
Totals	**53-21**	**1244**	**137-352**	**.389**	**48-144**	**.333**	**75-101**	**.742**	**82-150-232**	**4.3**	**82**	**83**	**99**	**3**	**100**	**400**	**7.5**

MCCLINIC CAREER CONFERENCE STATISTICS

YEAR (CONF)	GP-GS	MIN	FG-A	PCT	3FG-A	PCT	FT-A	PCT	O-D-TOT	AVG	PF	A	TO	BLK	ST	PTS	AVG
2000-01 (SBC)	16-2	371	42-103	.408	15-41	.366	28-40	.700	19-57-76	4.8	26	29	23	1	32	127	7.9
2001-02 (SBC)	11-5	246	19-64	.297	9-31	.276	14-17	.824	15-18-33	3.0	22	19	22	0	16	61	5.5
Totals	**27-7**	**617**	**61-166**	**.367**	**24-75**	**.315**	**42-57**	**.735**	**34-75-109**	**4.0**	**48**	**48**	**45**	**1**	**48**	**188**	**6.9**

Season/Career Highs

POINTS
Career: 20, vs. Florida International (02/03/01)
2001-02: 9, 2x, last at Lipscomb (12/14/01)

REBOUNDS
Career: 6, vs. UNC-Greensboro (12/21/00)
2001-02: 5, vs. Western Kentucky (1/17/02)

FG MADE
Career: 7, vs. Florida International (02/03/01)
2001-02: 3, 5x, last vs. Houston (12/20/01)

FG ATTEMPTS
Career: 12, 2x, last vs. UNC-Greensboro (12/21/00)
2001-02: 10, vs. Kansas State (12/17/01)

3-PT. FG MADE
Career: 6, vs. UNC-Greensboro (12/21/00)
2001-02: 3, at Lipscomb (12/14/01)

3-PT. FG ATTEMPTS
Career: 10, vs. UNC-Greensboro (12/21/00)
2001-02: 7, vs. Tennessee Tech (12/09/01)

FT MADE
Career: 7, at UAB (11/28/00)
2001-02: 5, vs. UT Martin (12/05/01)

FT ATTEMPTS
Career: 12, at UAB (11/28/00)
2001-02: 6, vs. UT Martin (12/05/01)

ASSISTS
Career: 8, vs. New Orleans (01/27/01)
2001-02: 6, at Austin Peay (11/27/01)

STEALS
Career: 6, vs. Tennessee State (11/17/00)
2001-02: 3, at Austin Peay (11/27/01)

MINUTES PLAYED
Career: 43, vs. Tennessee Tech (12/09/01)
2001-02: 43, vs. Tennessee Tech (12/09/01)

Miscellaneous	Career
Double Figure Scoring Games	6
Double Figure Rebound Games	0
Double-Doubles	0
Games Led MT in Scoring	0
Games Led MT in Rebounding	1
Games With 20+ Points	0

10 Paula Penttila

Penttila 2001-02 Game-by-Game

	DATE	GS	MIN	FG-A	3FG-A	FT-A	O-D-T	PF	A	TO	BLK	S	PTS
Tennessee State	11/16/01		21	1-8	0-3	3-5	2-0-2	3	3	3	0	1	5
Georgia	11/20/01		37	3-8	1-6	2-2	1-1-2	3	2	3	0	0	9
CINCINNATI	11/24/01	*	33	1-3	1-2	1-2	0-3-3	1	4	2	1	0	4
Austin Peay	11/27/01	*	25	2-4	1-3	2-2	0-3-3	1	6	1	0	3	7
OLE MISS	12/01/01	*	25	1-5	1-4	0-0	0-3-3	3	1	6	0	1	3
UT MARTIN	12/05/01	*	32	1-2	0-0	5-6	1-2-3	1	2	7	1	1	7
TENNESSEE TECH	12/09/01	*	43	3-9	2-7	0-0	1-2-3	2	5	2	0	1	8
Lipscomb	12/14/01	*	22	3-5	3-4	0-0	0-2-2	1	2	7	0	2	9
KANSAS STATE	12/17/01	*	34	3-10	1-6	1-1	0-2-2	1	1	1	0	0	8
HOUSTON	12/20/01	*	35	3-9	1-4	0-0	0-2-2	0	2	1	0	1	7
Xavier	12/23/01	*	39	0-5	0-4	0-0	0-1-1	0	3	1	0	0	0
NEW ORLEANS	12/29/01	*	29	0-3	0-2	0-0	0-4-4	2	5	0	0	1	0
Memphis	01/02/02	*	20	0-2	0-1	0-0	1-1-2	0	2	3	0	0	0
FLA. INTERN	01/05/02		28	2-3	1-1	0-0	0-2-2	0	4	3	1	2	5
New Mexico State	01/10/02	*	34	2-8	2-6	1-2	1-3-4	3	1	2	0	0	7
Louisiana-Lafayette	01/12/02	*	25	0-3	0-2	0-0	0-3-3	3	4	2	0	1	0
WESTERN KENTUCKY	01/17/02	*	30	2-7	0-2	2-2	0-5-5	2	2	0	1	0	6
NORTH TEXAS	01/19/02	*	25	1-5	1-1	0-0	0-2-2	3	1	1	0	1	3
Arkansas State	01/24/02	*	40	3-5	1-3	1-2	0-2-2	1	4	3	0	3	8
Arkansas-Little Rock	01/26/02	*	29	3-7	2-4	0-0	0-1-1	3	1	2	0	2	8
MORRIS BROWN	01/29/02	*	26	0-3	0-2	0-0	0-2-2	1	3	3	0	2	0
Florida International	02/02/02	*	35	0-0	0-0	2-2	0-3-3	0	2	3	0	2	2
ARKANSAS STATE	02/07/02	*	24	0-2	0-2	1-2	0-1-1	3	2	1	0	3	1
ARKANSAS-LITTLE ROCK	02/09/02		19	2-4	1-2	0-0	0-2-2	1	0	5	0	0	5
SOUTH ALABAMA													
Denver													
Western Kentucky													
TOTALS		24/20	710	36-120	19-71	21-28	7-52-59	38	62	62	4	27	112

2001-02 (JUNIOR)
Started every game as sophomore except Senior Night ... Came off bench to play 21 minutes in season-opener at Tennessee State (11/16), scoring five points to go along with three assists ... Had nine points, including big jumper in overtime to put the Lady Raiders ahead, in overtime loss at Georgia (11/20) ... Drew first start of season against Cincinnati (11/24), playing team-high 33 minutes with four assists ... Scored seven points and handed out team season-high six assists at Austin Peay (11/27) ... Moved into 10th on career three-point field goals made list with one trifecta versus Ole Miss (12/1) ... Scored seven points and had two assists versus UT Martin (12/5) ... Had eight points and five assists in overtime defeat to Tennessee Tech (12/9) ... Made trio of three-pointers for nine points at Lipscomb (12/14) ... Tallied eight points versus Kansas State (12/17) ... Scored seven points and had just one turnover in 35 minutes versus Houston (12/20) ... Tied for team-high with five assists in conference opener versus New Orleans (12/29) ... After going scoreless for three straight games, Penttila found the scoring column once again with five points against FIU (1/5). Penttila also registered her first three-pointer since the Houston game on Dec. 20 ...With her two three pointers against New Mexico State (1-10) she took over eighth place for 3-point attempts with a career 212 ... Collected a season-high five rebounds against Western Kentucky (1/17). Pentilla's effort tonight was only one shy of her personal best of six boards.

PENTTILA CAREER STATISTICS

YEAR	GP-GS	MIN	FG-A	PCT	3FG-A	PCT	FT-A	PCT	O-D-TOT	AVG	PF	A	TO	BLK	ST	PTS	AVG
1999-00	29-6	684	54-133	.406	13-50	.260	31-46	.674	11-41-52	1.8	44	66	68	4	19	152	5.2
2000-01	30-29	995	87-217	.401	42-113	.372	34-62	.548	16-55-71	2.4	63	98	81	1	31	250	8.3
2001-02	24-20	710	36-120	.300	19-71	.268	21-28	.750	7-52-59	2.5	38	62	62	4	27	112	4.7
Totals	**83-55**	**2389**	**177-470**	**.376**	**74-234**	**.316**	**85-136**	**.625**	**34-148-182**	**2.1**	**145**	**226**	**211**	**9**	**77**	**514**	**6.1**

PENTTILA CAREER CONFERENCE STATISTICS

YEAR (CONF)	GP-GS	MIN	FG-A	PCT	3FG-A	PCT	FT-A	PCT	O-D-TOT	AVG	PF	A	TO	BLK	ST	PTS	AVG
1999-00 (OVC)	18-3	412	30-79	.380	9-32	.281	21-29	.724	5-26-31	1.7	28	42	33	2	13	90	5.0
2000-01 (SBC)	16-15	522	50-115	.435	26-59	.441	9-21	.429	6-24-30	1.9	33	46	36	0	11	135	8.4
2001-02 (SBC)	11-9	318	15-47	.319	8-25	.320	7-10	.700	1-28-29	2.6	21	26	22	2	15	45	4.1
Totals	**45-27**	**1252**	**95-241**	**.394**	**43-116**	**.370**	**37-60**	**.616**	**12-78-90**	**2.0**	**82**	**114**	**90**	**4**	**39**	**270**	**6.0**

Season/Career Highs

POINTS
Career: 16, vs. UAB (11/19/99)
2001-02: 8, 2x, last at Memphis (01/02/02)

REBOUNDS
Career: 10, vs. Montevallo (11/27/99)
2001-02: 6, 2x, last at Xavier (12/23/01)

FG MADE
Career: 7, vs. UAB (11/19/99)
2001-02: 3, 2x, last at Xavier (12/23/01)

FG ATTEMPTS
Career: 14, at Eastern Illinois (01/18/00)
2001-02: 7, at Xavier (12/23/01)

3-PT. FG MADE
Career: 1, 7x, last vs. New Mexico State (1/10/02)
2001-02: 1, vs. New Mexico State (1/10/02)

3-PT. FG ATTEMPTS
Career: 3, at Central Florida (12/22/00)
2001-02: 2, vs. Tennessee Tech (12/09/02)

FT MADE
Career: 9, at UAB (11/19/98)
2001-02: 6, at Austin Peay (11/27/01)

FT ATTEMPTS
Career: 10, 3x, last at Tennessee State (01/14/99)
2001-02: 8, at Austin Peay (11/27/01)

ASSISTS
Career: 10, vs. UNC-Greensboro (12/21/00)
2001-02: 5, 3x, last vs. Tennessee Tech (12/09/01)

STEALS
Career: 6, 2x, last vs. Eastern Kentucky (02/03/00)
2001-02: 5, vs. Arkansas State (02/07/02)

MINUTES PLAYED
Career: 36, vs. Austin Peay (03/04/00)
2001-02: 32, at Xavier (12/23/01)

Miscellaneous	Career
Double Figure Scoring Games	17
Double Figure Rebound Games	1
Double-Doubles	1
Games Led MT in Scoring	2
Games Led MT in Rebounding	8
Games With 20+ Points	0

11 Jessica McClure

McClure 2001-02 Game-by-Game

	DATE	GS	MIN	FG-A	3FG-A	FT-A	O-D-T	PF	A	TO	BLK	S	PTS
Tennessee State	11/16/01	*	17	3-5	0-0	2-2	0-3-3	3	5	5	1	2	8
Georgia	11/20/01	*	14	1-3	0-0	0-0	1-0-1	2	3	1	0	0	2
CINCINNATI	11/24/01		24	1-3	0-0	0-0	0-0-0	2	5	2	0	1	2
Austin Peay	11/27/01		16	0-1	0-0	6-8	1-3-4	2	1	3	0	1	6
OLE MISS	12/01/01		30	2-4	0-0	3-4	1-4-5	0	3	1	0	1	7
UT MARTIN	12/05/01		30	1-4	0-1	1-2	0-2-2	2	3	5	0	4	3
TENNESSEE TECH	12/09/01		26	1-5	1-2	1-2	0-5-5	2	5	3	0	0	4
Lipscomb	12/14/01		18	0-2	0-0	2-3	1-5-6	2	2	3	1	0	2
KANSAS STATE	12/17/01		19	1-4	0-1	1-2	0-2-2	2	1	4	0	0	3
HOUSTON	12/20/01		17	0-1	0-0	0-2	0-3-3	0	3	5	0	2	0
Xavier	12/23/01	*	32	3-7	0-0	1-3	1-5-6	2	3	5	0	2	7
NEW ORLEANS	12/29/01		10	1-3	0-1	0-0	0-0-0	0	0	0	0	1	2
Memphis	01/02/02		29	2-5	0-0	4-4	0-3-3	4	3	4	0	2	8
FLA. INTERN	01/05/02	*	22	2-5	0-1	0-0	2-2-4	4	0	4	0	0	4
New Mexico State	01/10/02		13	1-3	1-1	0-0	0-0-0	2	1	0	0	1	3
Louisiana-Lafayette	01/12/02		10	0-0	0-0	0-0	1-1-2	1	0	0	0	2	0
WESTERN KENTUCKY	01/17/02		22	0-4	0-0	1-2	0-3-3	5	4	4	0	1	1
NORTH TEXAS	01/19/02		15	2-3	0-0	0-1	0-1-1	3	1	1	0	3	4
Arkansas State	01/24/02		6	0-3	0-0	0-0	0-0-0	0	0	0	0	0	0
Arkansas-Little Rock	01/26/02		16	0-0	0-0	2-2	0-1-1	1	2	1	0	1	2
MORRIS BROWN	01/29/02		21	2-3	0-1	0-0	2-2-4	0	4	1	0	1	4
Florida International							DNP						
ARKANSAS STATE	02/07/02		19	1-1	1-1	3-4	0-2-2	1	2	0	0	5	6
ARKANSAS-LITTLE ROCK	02/09/02	*	18	0-1	0-0	0-0	0-0-0	3	2	1	0	0	0
SOUTH ALABAMA													
Denver													
Western Kentucky													
TOTALS		23/5	444	24-70	3-9	27-41	10-47-57	43	53	53	2	30	78

2001-02 (SENIOR)
Started final 11 games last season ... Drew start in season-opener at Tennessee State (11/16), scoring eight points with five assists in 17 minutes ... Played 14 minutes in overtime loss at Georgia (11/20) ... Saw 24 minutes versus Cincinnati (11/24), handing out game-high five assists ... Scored six points in 16 minutes at Austin Peay (11/27) ... Scored seven points and moved into sixth all-time on assists list with three against Ole Miss (12/1) ... Made four steals and had three assists versus UT Martin (12/5) ... Had five assists and made first three-pointer of season in OT loss to Tennessee Tech (12/9) ... Set season-high with six rebounds at Lipscomb (12/14) ... Scored seven points with six rebounds and three assists in season-high 32 minutes at Xavier (12/23) ... Hit game-winning basket at buzzer in overtime for win at Memphis (1/2) ... Also made game-tying lay-up to send game to OT at Memphis ... Scored four points and had four rebounds against FIU (1/5) ... Tied career record with one three pointer against New Mexico State (1/5) ... Fouled out for the first time in the season against Western Kentucky (1/17).

MCCLURE CAREER STATISTICS

YEAR	GP-GS	MIN	FG-A	PCT	3FG-A	PCT	FT-A	PCT	O-D-TOT	AVG	PF	A	TO	BLK	ST	PTS	AVG
1998-99	28-3	544	50-123	.407	0-2	.000	50-76	.658	23-68-91	3.3	61	79	76	6	60	150	5.4
1999-00	29-27	753	67-150	.447	2-9	.222	47-64	.713	19-94-113	3.9	65	153	120	11	69	183	6.3
2000-01	30-16	662	56-128	.438	3-10	.300	47-70	.671	16-59-75	2.5	61	109	93	4	50	162	5.4
2001-02	23-5	444	24-70	.343	3-9	.333	27-41	.659	10-47-57	2.6	43	53	53	2	30	78	3.4
Totals	**110-51**	**2413**	**197-471**	**.418**	**8-30**	**.266**	**171-251**	**.681**	**68-268-336**	**3.0**	**230**	**394**	**343**	**23**	**209**	**575**	**5.2**

MCCLURE CAREER CONFERENCE STATISTICS

YEAR (CONF)	GP-GS	MIN	FG-A	PCT	3FG-A	PCT	FT-A	PCT	O-D-TOT	AVG	PF	A	TO	BLK	ST	PTS	AVG
1998-99 (OVC)	18-3	366	34-85	.400	0-1	.000	34-51	.667	15-43-58	3.2	38	53	45	4	34	102	5.7
1999-00 (OVC)	18-17	494	43-98	.439	1-5	.200	32-45	.711	12-64-76	4.2	40	107	63	8	48	119	6.6
2000-01 (SBC)	16-8	310	25-69	.362	0-2	.000	33-43	.767	8-33-41	2.6	32	45	39	1	20	83	5.2
2001-02 (SBC)	10-2	151	7-23	.304	2-4	.500	6-9	.667	3-10-13	1.4	20	12	11	0	14	22	2.2
Totals	**62-31**	**1323**	**109-275**	**.396**	**3-12**	**.250**	**105-148**	**.709**	**38-150-189**	**3.0**	**130**	**217**	**158**	**13**	**116**	**326**	**5.3**

Season/Career Highs

POINTS
Career: 19, at ULL (1/12/02)
2001-02: 19, at ULL (1/12/02)

REBOUNDS
Career: 11, vs. UT Martin (12/05/01)
2001-02: 11, vs. UT Martin (12/05/01)

FG MADE
Career: 7, 2x last vs Morris Brown (1/29/02)
2001-02: 7, 2x last vs Morris Brown (1/29/02)

FG ATTEMPTS
Career: 11, vs Morris Brown (1/29/02)
2001-02: 11, vs Morris Brown (1/29/02)

3-PT. FG MADE
Career: 0
2000-01: 0

3-PT. FG ATTEMPTS
Career: 1, vs. Houston (12/20/01)
2001-02: 1, vs. Houston (12/20/01)

FT MADE
Career: 5, at ULL (1/12/02)
2001-02: 5, at ULL (1/12/02)

FT ATTEMPTS
Career: 6, 2x last at ULL (1/12/02)
2001-02: 6, 2x last at ULL (1/12/02)

ASSISTS
Career: 6, at Lipscomb (12/14/01)
2001-02: 6, at Lipscomb (12/14/01)

STEALS
Career: 4, 2x, last vs. New Orleans (12/29/01)
2001-02: 4, 2x, last vs. New Orleans (12/29/01)

MINUTES PLAYED
Career: 31, at Lipscomb (12/14/01)
2001-02: 31, at Lipscomb (12/14/01)

Miscellaneous	Career
Double Figure Scoring Games	9
Double Figure Rebound Games	1
Double-Doubles	1
Games Led MT in Scoring	0
Games Led MT in Rebounding	3
Games With 20+ Points	0

12 Jennifer Justice

Justice 2001-02 Game-by-Game

	DATE	GS	MIN	FG-A	3FG-A	FT-A	O-D-T	PF	A	TO	BLK	S	PTS
Tennessee State	11/16/01	*	15	2-7	0-0	0-0	2-4-6	0	0	2	0	3	4
Georgia	11/20/01		11	1-2	0-0	0-0	0-2-2	3	0	1	2	0	2
CINCINNATI	11/24/01		10	1-5	0-0	0-0	0-2-2	0	0	0	1	0	2
Austin Peay	11/27/01		12	2-7	0-0	0-0	0-2-2	1	0	1	0	0	4
OLE MISS	12/01/01		11	2-3	0-0	0-0	1-1-2	0	0	0	0	0	4
UT MARTIN	12/05/01		24	5-8	0-0	3-3	3-8-11	1	4	4	0	2	13
TENNESSEE TECH	12/09/01		17	2-3	0-0	0-0	1-3-4	2	1	1	1	0	4
Lipscomb	12/14/01	*	31	6-10	0-0	3-5	2-5-7	0	6	5	2	3	15
KANSAS STATE	12/17/01	*	26	1-6	0-0	0-0	0-4-4	1	0	2	0	4	2
HOUSTON	12/20/01	*	26	4-9	0-1	1-2	2-5-7	2	2	1	4	1	9
Xavier	12/23/01	*	24	2-7	0-0	0-0	1-1-2	4	1	1	2	0	4
NEW ORLEANS	12/29/01	*	23	3-7	0-0	4-6	3-2-5	1	3	2	0	4	10
Memphis	01/02/02		15	3-3	0-0	1-2	1-1-2	4	1	5	0	0	7
FLA. INTERN	01/05/02		7	2-4	0-0	2-2	0-1-1	3	0	1	0	0	6
New Mexico State	01/10/02		6	0-2	0-0	1-2	1-1-2	1	0	1	0	0	1
Louisiana-Lafayette	01/12/02	*	21	7-10	0-0	5-6	0-2-2	3	0	4	0	3	19
WESTERN KENTUCKY	01/17/02	*	26	4-10	0-0	2-2	1-5-6	3	0	2	2	1	10
NORTH TEXAS	01/19/02	*	24	4-9	0-0	2-2	2-5-7	2	0	2	3	0	10
Arkansas State	01/24/02	*	30	7-11	0-0	0-2	1-1-2	3	2	0	2	4	14
Arkansas-Little Rock	01/26/02	*	16	1-5	0-0	0-0	0-4-4	1	1	2	1	0	2
MORRIS BROWN	01/29/02	*	16	7-11	0-0	0-1	4-2-6	0	2	2	0	1	14
Florida International	02/02/02	*	26	4-10	0-2	0-0	1-4-5	2	0	2	0	1	8
ARKANSAS STATE	02/07/02	*	26	5-8	0-0	5-6	0-7-7	2	1	2	3	2	15
ARKANSAS-LITTLE ROCK	02/09/02		21	5-6	0-0	1-2	1-5-6	2	1	2	2	0	11
SOUTH ALABAMA													
Denver													
Western Kentucky													
Totals		24/14	464	80-163	0-3	30-43	27-77-104	41	25	45	26	29	190

2001-02 (SOPHOMORE)
Forward who drew start in first game as Lady Raider at Tennessee State (11/16), scoring four points and grabbing six rebounds ... Logged 11 minutes with two rebounds in overtime loss at Georgia (11/20) ... Played 10 minutes in two-point loss to Cincinnati (11/24) ... Had four points in 12 minutes at Austin Peay (11/27) ... Scored four points versus Ole Miss (12/1) ... Had 13 points with season-high 11 rebounds in 24 minutes in win over UT Martin (12/5) ... Netted four points and four rebounds in 17 minutes versus Tennessee Tech (12/9) ... Scored season-high 15 points on 6-of-10 shooting with six assists at Lipscomb (12/14) ... Drew second straight start and third of season against Kansas State (12/17) ... Had nine points and seven rebounds with career-high four blocks against Houston (12/20) ... Scored 10 first-half points and grabbed five boards in conference opener versus New Orleans (12/29) ... Scored seven points on 3-for-3 shooting in overtime victory at Memphis (1/2) ... Scored six points against FIU (1/5) ... Scored a career high 19 points against ULL (1/12) ... Scored 14 points and had three blocked shots and four steals against Arkansas State (1/24) ... Second on the team in scoring against Morris Brown (1/29) with 14 points and had six rebounds ... Had three blocks against Arkansas State (2/2).

JUSTICE CAREER STATISTICS

YEAR	GP-GS	MIN	FG-A	PCT	3FG-A	PCT	FT-A	PCT	O-D-TOT	AVG	PF	A	TO	BLK	ST	PTS	AVG
2001-02	24-14	464	80-163	.491	0-3	.000	30-43	.698	27-77-104	4.3	41	25	45	26	29	190	7.9

JUSTICE CAREER CONFERENCE STATISTICS

YEAR (CONF)	GP-GS	MIN	FG-A	PCT	3FG-A	PCT	FT-A	PCT	O-D-TOT	AVG	PF	A	TO	BLK	ST	PTS	AVG
2001-02 (SBC)	11-8	226	42-82	.512	0-2	.000	22-30	.733	10-37-47	4.3	23	8	20	14	15	106	9.6

Season/Career Highs

POINTS
Career: 15, 2x last at New Mexico State (1/10/02)
2001-02: 15, at New Mexico State (1/10/02)

REBOUNDS
Career: 7, at Cincinnati (12/29/99)
2001-02: 3, 2x, last at Lipscomb (12/14/01)

FG MADE
Career: 7, at New Mexico State (1/10/02)
2001-02: 7, at New Mexico State (1/10/02)

FG ATTEMPTS
Career: 10, 3x, last at New Mexico State (1/10/02)
2001-02: 10, at New Mexico State (1/10/02)

3-PT. FG MADE
Career: 3, 4x, last vs.Western Kentucky (02/24/01)
2001-02: 2, vs Morris Brown (1/29/02)

3-PT. FG ATTEMPTS
Career: 6, 2x, last at Arkansas-Little Rock (01/20/01)
2001-02: 4, vs Morris Brown (1/10/02)

FT MADE
Career: 3, 2x, last at New Mexico State (02/22/01)
2001-02: 0

FT ATTEMPTS
Career: 4, at Arkansas-Little Rock (01/20/01)
2001-02: 1, vs. Ole Miss (12/01/01)

ASSISTS
Career: 6, vs. Lipscomb (12/17/00)
2001-02: 1, 2x last at ULL (1/12/02)

STEALS
Career: 2, 4x, last at Indiana (03/14/01)
2001-02: 1, vs. Ole Miss (12/01/01)

MINUTES PLAYED
Career: 33, at Cincinnati (12/29/99)
2001-02: 25, at New Mexico State (1/10/02)

Miscellaneous	Career
Double Figure Scoring Games	7
Double Figure Rebound Games	0
Double-Doubles	0
Games Led MT in Scoring	0
Games Led MT in Rebounding	1
Games With 20+ Points	0

13 Mia Parviainen

Parviainen 2001-02 Game-by-Game

	DATE	GS	MIN	FG-A	3FG-A	FT-A	O-D-T	PF	A	TO	BLK	S	PTS
Tennessee State	11/16/01		11	1-2	0-0	0-0	2-1-3	1	0	2	1	0	2
Georgia	11/20/01					DNP							
CINCINNATI	11/24/01					DNP							
Austin Peay	11/27/01		7	0-2	0-2	0-0	0-2-2	1	0	0	0	0	0
OLE MISS	12/01/01		14	1-4	1-3	0-1	0-1-1	1	0	0	0	1	3
UT MARTIN	12/05/01		7	1-1	0-0	0-0	0-0-0	2	0	2	0	0	2
TENNESSEE TECH	12/09/01		10	1-2	1-2	0-0	0-0-0	0	0	1	0	0	3
Lipscomb	12/14/01		12	0-3	0-2	0-0	0-3-3	0	1	2	2	0	0
KANSAS STATE	12/17/01					DNP							
HOUSTON	12/20/01		8	0-2	0-0	0-0	0-2-2	0	0	0	0	0	0
Xavier	12/23/01		11	2-3	1-2	0-0	2-0-2	0	0	1	0	0	5
NEW ORLEANS	12/29/01		5	0-1	0-0	0-0	0-0-0	0	0	1	0	0	0
Memphis	01/02/02					DNP							
FLA. INTERN	01/05/02		0+	0-0	0-0	0-0	0-0-0	0	0	0	0	0	0
New Mexico State	01/10/02		25	7-10	1-3	0-1	0-3-3	0	0	4	4	0	15
Louisiana-Lafayette	01/12/02	*	16	2-4	0-0	0-0	0-2-2	2	1	5	1	3	4
WESTERN KENTUCKY	01/17/02		2	1-2	0-1	0-0	0-1-1	0	0	1	1	0	2
NORTH TEXAS	01/19/02		0+	0-0	0-0	0-0	0-0-0	2	0	1	0	0	0
Arkansas State	01/24/-2		13	1-1	0-0	0-0	0-1-1	0	1	0	0	1	2
Arkansas-Little Rock	01/26/02		14	3-4	1-1	0-0	1-2-3	1	0	1	0	0	7
MORRIS BROWN	01/29/02		17	2-4	2-4	0-0	0-2-2	0	2	2	0	1	6
Florida International	02/02/02		16	2-6	1-3	0-0	0-1-1	2	0	1	0	0	5
ARKANSAS STATE	02/07/02		11	0-2	0-1	0-0	0-0-0	2	0	2	0	0	0
ARKANSAS-LITTLE ROCK	02/09/02		5	0-2	0-2	0-0	0-1-1	0	0	0	0	0	0
SOUTH ALABAMA													
Denver													
Western Kentucky													
TOTALS		20/1	204	24-55	8-26	0-2	5-22-27	14	5	26	9	6	56

2001-02 (JUNIOR)
Junior who struggled with injuries in the preseason ... Had summer surgery to repair hamstring problem and minor surgery on right foot in September ... Played 11 minutes off the bench in lidlifter at Tennessee State (11/16) ... Missed both three-point attempts in seven minutes of action at Austin Peay (11/27) ... Played season-high 14 minutes against Ole Miss (12/1), making first three-pointer of season ... Scored two points in seven minutes against UT Martin (12/5) ... Made one three-pointer in 10 minutes versus Tennessee Tech (12/9) ... Had three rebounds in 12 minutes at Lipscomb (12/14) ... Scored five points in 11 minutes in victory at Xavier (12/23) ... Tied career high with 15 points against New Mexico State (1/10) also had four blocked shots ... Received her first start of the season against ULL (1/12) ... Scored two three point baskets for the first time this season against Morris Brown (1/29).

PARVIAINEN CAREER STATISTICS

YEAR	GP-GS	MIN	FG-A	PCT	3FG-A	PCT	FT-A	PCT	O-D-TOT	AVG	PF	A	TO	BLK	ST	PTS	AVG
1999-00	25-6	324	30-79	.380	7-31	.226	13-15	.867	8-32-40	1.6	28	16	26	11	5	80	3.2
2000-01	30-12	556	52-140	.371	27-74	.365	13-21	.619	16-58-74	2.5	41	39	42	3	10	144	4.8
2001-02	20-1	205	24-55	.436	8-26	.308	0-2	.000	5-22-27	1.4	14	5	26	9	6	56	2.8
Totals	**75-19**	**1084**	**106-274**	**.386**	**41-131**	**.312**	**26-38**	**.684**	**29-112-139**	**1.8**	**83**	**59**	**94**	**22**	**21**	**280**	**3.6**

PARVIAINEN CAREER CONFERENCE STATISTICS

YEAR (CONF)	GP-GS	MIN	FG-A	PCT	3FG-A	PCT	FT-A	PCT	O-D-TOT	AVG	PF	A	TO	BLK	ST	PTS	AVG
1999-00 (OVC)	14-2	134	16-34	.471	2-11	.182	5-6	.833	5-12-17	1.2	13	4	9	5	3	39	2.8
2000-01 (SBC)	16-8	306	27-80	.338	14-43	.326	8-14	.571	11-32-43	2.7	19	16	29	0	6	76	4.8
2001-02 (SBC)	11-1	107	16-32	.500	3-11	.273	0-1	.000	1-11-12	1.1	9	2	16	6	4	35	3.5
Totals	**41-11**	**547**	**59-146**	**.404**	**19-67**	**.283**	**13-21**	**.650**	**17-55-72**	**1.7**	**41**	**22**	**54**	**11**	**13**	**150**	**3.7**

Season/Career Highs

POINTS
Career: 19, at Memphis (01/02/02)
2001-02: 19, at Memphis (01/02/02)

REBOUNDS
Career: 9, vs Arkansas Little Rock (02/09/02)
2001-02: 9, vs Arkansas Little Rock (02/09/02)

FG MADE
Career: 6, 2x last vs Morris Brown (01/29/02)
2001-02: 6, 2x last vs Morris Brown (01/29/02)

FG ATTEMPTS
Career: 12, at Memphis (01/02/02)
2001-02: 12, at Memphis (01/02/02)

3-PT. FG MADE
Career: 5, at Memphis (01/02/02)
2000-01: 5, at Memphis (01/02/02)

3-PT. FG ATTEMPTS
Career: 8, at Memphis (01/02/02)
2001-02: 8, at Memphis (01/02/02)

FT MADE
Career: 2, at Memphis (01/02/02)
2001-02: 2, at Memphis (01/02/02)

FT ATTEMPTS
Career: 4, at Memphis (01/02/02)
2001-02: 4, at Memphis (01/02/02)

ASSISTS
Career: 4, at Tennessee State (11/16/01)
2001-02: 4, at Tennessee State (11/16/01)

STEALS
Career: 2, at Tennessee State (11/16/01)
2001-02: 2, at Tennessee State (11/16/01)

MINUTES PLAYED
Career: 27, at Memphis (01/02/02)
2001-02: 27, at Memphis (01/02/02)

Miscellaneous	Career
Double Figure Scoring Games	5
Double Figure Rebound Games	0
Double-Doubles	0
Games Led MT in Scoring	1
Games Led MT in Rebounding	1
Games With 20+ Points	0

22 Tiffany Fisher

Fisher 2001-02 Game-by-Game

	DATE	GS	MIN	FG-A	3FG-A	FT-A	O-D-T	PF	A	TO	BLK	S	PTS
Tennessee State	11/16/01		15	1-7	0-1	0-0	0-1-1	1	4	2	0	2	2
Georgia	11/20/01		3	0-0	0-0	0-0	1-0-1	0	1	1	0	0	0
CINCINNATI	11/24/01		13	1-2	1-2	0-0	0-2-2	0	3	0	1	0	3
Austin Peay	11/27/01		19	1-3	0-1	0-0	0-3-3	0	0	3	1	0	2
OLE MISS	12/01/01		2	0-0	0-0	0-0	0-0-0	0	0	0	0	0	0
UT MARTIN	12/05/01	*	4	0-2	0-0	0-0	0-0-0	1	0	0	1	0	0
TENNESSEE TECH	12/09/01					DNP							
Lipscomb	12/14/01		10	1-1	0-0	1-3	0-0-0	1	1	1	0	0	3
KANSAS STATE	12/17/01					DNP							
HOUSTON	12/20/01		2	0-0	0-0	0-0	0-0-0	1	0	1	0	0	0
Xavier	12/23/01					DNP							
NEW ORLEANS	12/29/01		12	4-8	2-4	0-1	0-1-1	0	0	0	0	0	10
Memphis	01/02/02		27	6-12	5-8	2-4	4-3-7	1	2	1	0	1	19
FLA. INTERN	01/05/02		11	0-1	0-0	2-2	0-1-1	2	1	1	0	0	2
New Mexico State	01/10/02		20	4-6	2-4	0-0	3-3-6	0	1	3	0	1	10
Louisiana-Lafayette	01/12/02		20	4-7	2-3	2-2	1-2-3	1	0	2	0	0	12
WESTERN KENTUCKY	01/17/02		26	4-4	0-0	0-0	0-4-4	0	2	4	1	1	8
NORTH TEXAS	01/19/02	*	32	2-13	1-4	2-2	0-0-0	3	2	3	1	2	7
Arkansas State	01/24/-2	*	27	1-6	1-1	3-4	0-2-2	3	2	3	1	0	6
Arkansas-Little Rock	01/26/02	*	25	4-8	1-2	0-0	2-4-6	1	3	2	0	1	9
MORRIS BROWN	01/29/02	*	18	6-12	1-3	0-0	3-4-7	0	2	2	0	0	13
Florida International	02/02/02	*	27	1-8	1-2	0-0	2-2-4	2	2	1	1	1	3
ARKANSAS STATE	02/07/02	*	21	4-7	1-1	0-0	1-2-3	0	2	1	1	2	9
ARKANSAS-LITTLE ROCK	02/09/02	*	23	3-6	1-3	0-0	4-5-9	3	2	2	2	2	7
SOUTH ALABAMA													
Denver													
Western Kentucky													
TOTALS		21-8	359	47-113	19-39	12-18	21-39-60	20	30	34	10	13	125

2001-02 (FRESHMAN)
Quick guard who has excellent range and should continue to see action throughout freshman campaign ... Scored two points with four assists in 15 minutes in first collegiate game at Tennessee State (11/16) ... Played just three minutes in first half in overtime loss at Georgia (11/20) ... Saw 13 minutes of action versus Cincinnati (11/24), making first career three-pointer ... Played season-high 19 minutes at Austin Peay (11/27) ... Drew first collegiate start against UT Martin (12/5) ... Scored three points in 10 minutes at Lipscomb (12/14) ... Netted season-high 10 points, including pair of three-pointers, in conference opener versus New Orleans (12/29) ... Set another season-high with 19 points, including five three-pointers, and team-high seven rebounds in overtime win at Memphis (1/2) ... Saw only 11 minutes of playing time and scored two points against FIU (1/5) ... With 10 points against New Mexico State (1/10) she has scored in double figures three of the last four games ... Scored in double figures, with 12 against ULL (1/12), for the fourth time this season ... Started the second game of her career against North Texas (1/19).

FISHER CAREER STATISTICS

YEAR	GP-GS	MIN	FG-A	PCT	3FG-A	PCT	FT-A	PCT	O-D-TOT	AVG	PF	A	TO	BLK	ST	PTS	AVG
2001-02	21-8	359	47-113	.416	19-39	.487	12-18	.667	21-39-60	2.9	20	30	34	10	13	125	6.0

FISHER CAREER CONFERENCE STATISTICS

YEAR (CONF)	GP-GS	MIN	FG-A	PCT	3FG-A	PCT	FT-A	PCT	O-D-TOT	AVG	PF	A	TO	BLK	ST	PTS	AVG
2001-02 (SBC)	11-6	246	31-74	.419	12-24	.500	9-11	.818	13-26-39	3.5	15	17	22	7	10	83	7.5

Season/Career Highs

POINTS
Career: 26, vs. New Orleans (12/29/01)
2001-02: 26, vs. New Orleans (12/29/01)

REBOUNDS
Career: 9, 2x, last vs. Tennessee Tech (12/09/01)
2001-02: 9, 2x, last vs. Tennessee Tech (12/09/01)

FG MADE
Career: 10, 2x, last at Xavier (12/23/01)
2001-02: 10, 2x, last at Xavier (12/23/01)

FG ATTEMPTS
Career: 20, at Georgia (11/20/01)
2001-02: 20, at Georgia (11/20/01)

3-PT. FG MADE
Career: 3, vs. New Orleans (12/29/01)
2000-01: 3, vs. New Orleans (12/29/01)

3-PT. FG ATTEMPTS
Career: 9, at Georgia (11/20/01)
2001-02: 9, at Georgia (11/20/01)

FT MADE
Career: 5, vs. New Orleans (12/29/01)
2001-02: 5, vs. New Orleans (12/29/01)

FT ATTEMPTS
Career: 5, vs. New Orleans (12/29/01)
2001-02: 5, vs. New Orleans (12/29/01)

ASSISTS
Career: 7, vs Arkansas Little Rock (02/09/02)
2001-02: 7 vs Arkansas Little Rock (02/09/02)

STEALS
Career: 3 2x last vs North Texas (1/19/02)
2001-02: 3 2x last vs North Texas (1/19/02)

MINUTES PLAYED
Career: 40, at Georgia (11/20/01)
2001-02: 40, at Georgia (11/20/01)

Miscellaneous	Career
Double Figure Scoring Games	16
Double Figure Rebound Games	0
Double-Doubles	0
Games Led MT in Scoring	4
Games Led MT in Rebounding	5
Games With 20+ Points	3

23 Patrice Holmes

Holmes 2001-02 Game-by-Game

	DATE	GS	MIN	FG-A	3FG-A	FT-A	O-D-T	PF	A	TO	BLK	S	PTS
Tennessee State	11/16/01	*	22	4-7	0-1	2-3	2-5-7	2	0	5	0	3	10
Georgia	11/20/01	*	40	10-20	2-9	1-1	3-6-9	1	2	3	0	0	23
CINCINNATI	11/24/01	*	23	2-3	1-1	1-2	0-1-1	1	0	2	0	2	6
Austin Peay	11/27/01	*	18	1-3	1-2	3-4	0-5-5	5	1	1	2	0	6
OLE MISS	12/01/01	*	27	3-12	0-3	0-1	1-3-4	4	3	1	0	1	6
UT MARTIN	12/05/01	*	20	2-6	0-1	2-2	1-3-4	0	1	2	0	2	6
TENNESSEE TECH	12/09/01	*	20	3-9	2-6	0-0	5-4-9	2	0	2	1	0	8
Lipscomb	12/14/01	*	20	2-2	0-0	2-2	1-7-8	1	2	3	2	0	6
KANSAS STATE	12/17/01	*	29	4-12	0-2	4-4	4-2-6	4	3	3	0	1	12
HOUSTON	12/20/01	*	25	6-9	1-2	1-2	1-4-5	3	2	3	1	1	14
Xavier	12/23/01	*	31	10-14	2-4	1-2	2-6-8	1	3	4	0	2	23
NEW ORLEANS	12/29/01	*	28	9-16	3-8	5-5	5-3-8	2	2	1	1	2	26
Memphis	01/02/02	*	29	5-8	1-3	1-1	1-1-2	1	3	3	1	1	12
FLA. INTERN	01/05/02	*	29	5-14	0-2	3-3	1-4-5	4	3	0	0	3	13
New Mexico State	01/10/02	*	23	2-10	0-7	0-0	1-2-3	2	4	1	0	2	4
Louisiana-Lafayette	01/12/02	*	25	3-6	1-2	1-2	0-2-2	1	1	2	0	0	8
WESTERN KENTUCKY	01/17/02	*	23	3-8	1-3	3-4	3-2-5	4	1	6	1	3	10
NORTH TEXAS	01/19/02	*	32	6-11	1-2	1-2	2-3-5	1	2	2	0	3	13
Arkansas State	01/24/02	*	27	7-11	2-3	3-4	4-3-7	4	2	5	0	0	19
Arkansas-Little Rock	01/26/02	*	28	9-12	2-2	3-5	2-5-7	2	3	2	0	4	23
MORRIS BROWN	01/29/02	*	15	7-12	0-1	1-2	2-6-8	0	3	4	0	3	15
Florida International	02/02/02	*	33	5-10	0-1	0-1	2-3-5	2	1	4	0	2	10
ARKANSAS STATE	02/07/02	*	28	5-12	0-3	4-4	0-4-4	2	0	2	0	4	14
ARKANSAS-LITTLE ROCK	02/09/02	*	36	5-13	0-3	1-2	4-2-6	2	7	2	2	1	11
SOUTH ALABAMA													
Denver													
Western Kentucky													
TOTALS		24/24	623	118-240	20-71	43-58	47-86-133	51	49	63	11	41	299

2001-02 (FRESHMAN)
Excellent scoring and rebounding guard who will play all three guard spots over the course of this season ... Drew start in first collegiate game at Tennessee State (11/16), scoring 10 points and tying for team lead with seven rebounds ... Had 23 points and nine rebounds, including game-tying jumper that sent contest into overtime, in overtime loss at 16th-ranked Georgia (11/20) ... Scored just six points in 23 minutes in two-point loss to Cincinnati (11/24) ... Scored six points and tied for team-high with five rebounds at Austin Peay (11/27) ... Had six points and four boards versus Ole Miss (12/1) ... Scored six points and had four rebounds in 20 minutes versus UT Martin (12/5) ... Had eight points in 20 minutes in OT loss to Tennessee Tech (12/9) ... Netted six points in 20 minutes at Lipscomb (12/14) ... Scored 12 points versus Kansas State (12/17) ... Tallied 14 points and five rebounds versus Houston (12/20) ... Had game-high 23 points and eight rebounds to go along with three assists in win at Xavier (12/23) ... Scored career-high 26 points and grabbed eight rebounds in conference opening win over New Orleans (12/29) ... Had 12 points and assist on game-winning shot from her posterior in overtime victory at Memphis (1/2) ... Scored 13 points (sixth straight game in double figures) against FIU (1/5) ... Scored in double figures for the first time in two games with 10 points against Western Kentucky (1/17) ... Led the Lady Raiders in scoring with 15 points against Morris Brown (1/29) ... Dished out a career high seven assists against UALR (2/9).

HOLMES CAREER STATISTICS

YEAR	GP-GS	MIN	FG-A	PCT	3FG-A	PCT	FT-A	PCT	O-D-TOT	AVG	PF	A	TO	BLK	ST	PTS	AVG
2001-02	24/24	623	118-240	.492	20-71	.282	43-58	.741	47-86-133	5.5	51	49	63	11	41	299	12.5

HOLMES CAREER CONFERENCE STATISTICS

YEAR (CONF)	GP-GS	MIN	FG-A	PCT	3FG-A	PCT	FT-A	PCT	O-D-TOT	AVG	PF	A	TO	BLK	ST	PTS	AVG
2001-02 (SBC)	11/11	304	59-123	.480	10-36	.278	24-32	.750	24-33-57	5.2	26	26	27	4	24	152	13.8

Season/Career Highs

POINTS
Career: 10, 2x last vs Morris Brown (1/29/02)
2001-02: 10, 2x last vs Morris Brown (1/29/02)

REBOUNDS
Career: 4, vs Morris Brown (1/29/02)
2001-02: 4, vs Morris Brown (1/29/02)

FG MADE
Career: 5, vs Morris Brown (1/29/02)
2001-02: 5, vs Morris Brown (1/29/02)

FG ATTEMPTS
Career: 5, vs Morris Brown (1/29/02)
2001-02: 5, vs Morris Brown (1/29/02)

3-PT. FG MADE
Career: 0
2000-01: 0

3-PT. FG ATTEMPTS
Career: 0
2001-02: 0

FT MADE
Career: 6, at Tennessee State (11/16/01)
2001-02: 6, at Tennessee State (11/16/01)

FT ATTEMPTS
Career: 6, at Tennessee State (11/16/01)
2001-02: 6, at Tennessee State (11/16/01)

ASSISTS
Career: 0
2001-02: 0

STEALS
Career: 0
2001-02: 0

MINUTES PLAYED
Career: 9, at New Mexico State (1/10/02)
2001-02: 9, at New Mexico State (1/10/02)

Miscellaneous	Career
Double Figure Scoring Games	2
Double Figure Rebound Games	0
Double-Doubles	0
Games Led MT in Scoring	0
Games Led MT in Rebounding	0
Games With 20+ Points	0

32 Eboni Kirby

Kirby 2001-02 Game-by-Game

	DATE	GS	MIN	FG-A	3FG-A	FT-A	O-D-T	PF	A	TO	BLK	S	PTS
Tennessee State	11/16/01		5	2-6	0-0	6-6	1-0-1	0	0	0	0	0	10
Georgia	11/20/01					DNP							
CINCINNATI	11/24/01		3	0-1	0-0	0-0	0-2-2	0	0	1	0	0	0
Austin Peay	11/27/01		5	0-0	0-0	0-0	0-0-0	0	0	0	0	0	0
OLE MISS	12/01/01					DNP							
UT MARTIN	12/05/01		2	0-0	0-0	0-0	0-0-0	1	0	0	0	0	0
TENNESSEE TECH	12/09/01					DNP							
Lipscomb	12/14/01		2	0-0	0-0	0-0	0-1-1	2	0	1	0	0	0
KANSAS STATE	12/17/01					DNP							
HOUSTON	12/20/01					DNP							
Xavier	12/23/01					DNP							
NEW ORLEANS	12/29/01		1	0-1	0-0	0-0	1-1-2	0	0	0	0	0	0
Memphis	01/02/02					DNP							
FLA. INTERN	01/05/02					DNP							
New Mexico State	01/10/02		9	0-2	0-0	2-2	0-0-0	0	1	1	0	0	2
Louisiana-Lafayette	01/12/02		11	2-2	0-0	0-0	0-1-1	1	0	2	0	0	4
WESTERN KENTUCKY						DNP							
NORTH TEXAS						DNP							
Arkansas State						DNP							
Arkansas-Little Rock	01/26/02		2	0-0	0-0	0-0	0-1-1	1	0	0	0	0	0
MORRIS BROWN	01/29/02		8	5-5	0-0	0-0	1-3-4	1	0	1	0	0	10
Florida International						DNP							
ARKANSAS STATE						DNP							
ARKANSAS-LITTLE ROCK	02/09/02		5	1-1	0-0	2-3	3-0-3	0	0	0	0	0	4
SOUTH ALABAMA													
Denver													
Western Kentucky													
TOTALS		11/0	53	10-18	0-0	10-11	6-9-15	6	1	6	0	0	30

2001-02 (FRESHMAN)
Forward who will see action in the frontcourt as the season progresses ... Scored 10 points in just five minutes of action in first collegiate game at Tennessee State (11/16) ... Had two rebounds in three minutes against Cincinnati (11/24) ... Played five minutes in first half at Austin Peay (11/27) ... Played a career high nine minutes against New Mexico State (1/5) and scored two points ... Went a perfect 5-5 and scored 10 points against Morris Brown (1/29).

KIRBY CAREER STATISTICS

YEAR	GP-GS	MIN	FG-A	PCT	3FG-A	PCT	FT-A	PCT	O-D-TOT	AVG	PF	A	TO	BLK	ST	PTS	AVG
2001-02	11-0	53	10-18	.556	0-0	.000	10-11	.909	6-9-12	1.4	6	1	6	0	1	30	2.7

KIRBY CAREER CONFERENCE STATISTICS

YEAR (CONF)	GP-GS	MIN	FG-A	PCT	3FG-A	PCT	FT-A	PCT	O-D-TOT	AVG	PF	A	TO	BLK	ST	PTS	AVG
2001-02 (SBC)	5-0	28	3-6	.500	0-0	.000	4-5	.800	4-3-7	1.4	2	1	3	0	1	10	2.0

Season/Career Highs

POINTS
Career: 10, vs. Morris Brown (1/29/02)
2001-02: 10, vs. Morris Brown (1/29/02)

REBOUNDS
Career: 5, at Austin Peay (11/27/01)
2001-02: 5, at Austin Peay (11/27/01)

FG MADE
Career: 5, vs. Morris Brown (1/29/02)
2001-02: 5, vs. Morris Brown (1/29/02)

FG ATTEMPTS
Career: 8, vs. FIU (01/05/02)
2001-02: 8, vs. FIU (01/05/02)

3-PT. FG MADE
Career: 0
2000-01: 0

3-PT. FG ATTEMPTS
Career: 1, vs. UT Martin (12/05/01)
2001-02: 1, vs. UT Martin (12/05/01)

FT MADE
Career: 2, at Austin Peay (11/27/01)
2001-02: 2, at Austin Peay (11/27/01)

FT ATTEMPTS
Career: 2, 2x, last at Lipscomb (12/14/01)
2001-02: 2, 2x, last at Lipscomb (12/14/01)

ASSISTS
Career: 0
2001-02: 0

STEALS
Career: 1, 2X last vs. FIU (01/05/02)
2001-02: 1, 2X last vs. FIU (01/05/02)

MINUTES PLAYED
Career: 20, vs FIU (01/05/02)
2001-02: 20, vs FIU (01/05/02)

Miscellaneous	Career
Double Figure Scoring Games	1
Double Figure Rebound Games	0
Double-Doubles	0
Games Led MT in Scoring	0
Games Led MT in Rebounding	1
Games With 20+ Points	0

34 Renee Hall

Hall 2001-02 Game-by-Game

	DATE	GS	MIN	FG-A	3FG-A	FT-A	O-D-T	PF	A	TO	BLK	S	PTS
Tennessee State	11/16/01		9	0-0	0-0	0-0	0-0-0	1	0	0	0	0	0
Georgia	11/20/01					DNP							
CINCINNATI	11/24/01		6	3-3	0-0	0-0	0-1-1	1	0	1	0	1	6
Austin Peay	11/27/01		13	2-4	0-0	2-2	2-3-5	3	0	2	0	0	6
OLE MISS	12/01/01					DNP							
UT MARTIN	12/05/01		7	0-1	0-1	0-0	0-0-0	3	0	1	1	0	0
TENNESSEE TECH	12/09/01					DNP							
Lipscomb	12/14/01		4	1-2	0-0	1-2	0-0-0	3	0	1	0	0	3
KANSAS STATE	12/17/01					DNP							
HOUSTON	12/20/01					DNP							
Xavier	12/23/01		5	1-1	0-0	0-0	1-0-1	1	0	1	0	0	2
NEW ORLEANS	12/29/01		5	0-0	0-0	0-0	0-1-1	2	0	0	0	0	0
Memphis	01/02/02					DNP							
FLA. INTERN	01/05/02		20	4-8	0-0	0-0	0-3-0	2	0	0	3	1	8
New Mexico State	01/10/02		10	1-5	0-0	0-0	2-1-2	1	0	2	0	0	2
Louisiana-Lafayette	01/12/02		8	2-3	0-0	1-5	2-0-2	1	0	0	0	0	5
WESTERN KENTUCKY	01/17/02		16	3-4	0-0	0-0	2-7-9	1	1	0	1	0	6
NORTH TEXAS	01/19/02		5	0-0	0-0	0-0	0-2-2	1	0	0	0	0	0
Arkansas State	01/24/02		2	0-1	0-0	0-0	0-0-0	1	0	1	0	0	0
Arkansas-Little Rock	01/26/02		4	0-0	0-0	1-2	0-1-1	1	0	0	0	0	1
MORRIS BROWN	01/29/02		11	5-7	0-0	0-1	0-101	0	0	0	0	0	10
Florida International	02/02/02		7	0-2	0-0	0-0	0-0-0	2	0	0	0	0	0
ARKANSAS STATE	02/07/02		3	0-0	0-0	0-0	0-0-0	0	0	0	0	0	0
ARKANSAS-LITTLE ROCK	02/09/02		10	2-3	0-0	1-2	2-0-2	0	0	0	0	0	5
SOUTH ALABAMA													
Denver													
Western Kentucky													
Totals		18/0	145	24-44	0-1	6-14	11-20-31	24	1	12	2	2	54

2001-02 (FRESHMAN)
Forward who will have to fight for playing time all season ... Played nine minutes in first collegiate game at Tennessee State (11/16) ... Had six points in only six minutes on 3-of-3 shooting versus Cincinnati (11/24) ... Scored six points and tied for team-high with five rebounds at Austin Peay (11/27) ... Netted three points in four minutes at Lipscomb (12/14) ... Scored two points on putback in five minutes at Xavier (12/23) ... Scored a career high eight points and played a career high 20 minutes against FIU (1/5) ... Hall came off the bench and pulled down a career-high nine rebounds. Hall, who equaled WKU's Kristina Covington for game-high honors, had a previous best of five boards earlier this year against Austin Peay ... Scored in double figures, with 10 points, for the first time as a Lady Raider against Morris Brown (1/29).

HALL CAREER STATISTICS

YEAR	GP-GS	MIN	FG-A	PCT	3FG-A	PCT	FT-A	PCT	O-D-TOT	AVG	PF	A	TO	BLK	ST	PTS	AVG
2001-02	18-0	145	24-44	.545	0-1	.000	6-14	.429	11-20-31	1.7	24	1	12	2	2	54	3.0

HALL CAREER CONFERENCE STATISTICS

YEAR (CONF)	GP-GS	MIN	FG-A	PCT	3FG-A	PCT	FT-A	PCT	O-D-TOT	AVG	PF	A	TO	BLK	ST	PTS	AVG
2001-02 (SBC)	11-0	90	12-26	.462	0-0	.000	3-9	.333	8-15-23	2.1	12	1	6	1	1	27	2.5

Season/Career Highs

POINTS
Career: 37, 2x, last at Western Kentucky (02/01/01)
2001-02: 31, vs. Ole Miss (12/01/01)

REBOUNDS
Career: 17, at Louisiana Tech (02/15/01)
2001-02: 10, 3x, last vs. Kansas State (12/17/01)

FG MADE
Career: 13, vs. Tennessee State (02/23/99)
2001-02: 9, 2x, last at Lipscomb (12/14/01)

FG ATTEMPTS
Career: 22, at Indiana (03/14/01)
2001-02: 20, vs. Western Kentucky (1/17/02)

3-PT. FG MADE
Career: 3, 7x, last vs. Ole Miss (12/01/01)
2001-02: 3, vs. Ole Miss (12/01/01)

3-PT. FG ATTEMPTS
Career: 7, 2x, last vs. Ole Miss (12/01/01)
2001-02: 7, vs. Ole Miss (12/01/01)

FT MADE
Career: 15, vs North Texas (01/19/02)
2001-02: 15, vs North Texas (01/19/02)

FT ATTEMPTS
Career: 18, vs North Texas (01/19/02)
2001-02: 18, vs North Texas (01/19/02)

ASSISTS
Career: 7, vs Arkansas-Little Rock (01/08/01)
2001-02: 6, 2X, last at UALR (1/26/02)

STEALS
Career: 5, vs. Arkansas-Little Rock (01/08/01)
2001-02: 4, 2x, last at Memphis (01/02/02)

MINUTES PLAYED
Career: 41, at Georgia (11/20/01)
2001-02: 41, at Georgia (11/20/01)

Miscellaneous	Career
Double Figure Scoring Games	93
Double Figure Rebound Games	13
Double-Doubles	13
Games Led MT in Scoring	72
Games Led MT in Rebounding	32
Games With 20+ Points	38
Games With 30+ Points	7

35 Jamie Thomatis

Thomatis 2001-02 Game-by-Game

	DATE	GS	MIN	FG-A	3FG-A	FT-A	O-D-T	PF	A	TO	BLK	S	PTS
Tennessee State	11/16/01	*	21	7-11	0-2	2-2	4-3-7	2	0	3	0	2	16
Georgia	11/20/01	*	41	7-12	2-4	8-10	0-3-3	2	4	7	1	1	24
CINCINNATI	11/24/01	*	24	8-14	2-4	0-0	0-1-1	4	1	5	0	3	18
Austin Peay	11/27/01	*	18	4-5	1-2	4-4	0-3-3	3	2	3	0	0	13
OLE MISS	12/01/01	*	34	9-18	3-7	10-10	2-8-10	0	2	1	1	2	31
UT MARTIN	12/05/01	*	33	5-9	1-1	10-12	3-2-5	4	4	3	0	3	21
TENNESSEE TECH	12/09/01	*	35	7-16	1-4	0-3	6-4-10	4	1	5	2	0	15
Lipscomb	12/14/01	*	29	9-11	1-2	0-0	2-1-3	2	1	1	2	3	19
KANSAS STATE	12/17/01	*	29	6-15	1-4	2-2	5-5-10	2	1	4	0	2	15
HOUSTON	12/20/01	*	35	6-16	0-4	2-2	5-2-7	2	2	3	2	2	14
Xavier	12/23/01	*	29	5-14	2-3	8-8	1-5-6	3	5	2	0	4	20
NEW ORLEANS	12/29/01	*	26	7-10	1-2	4-7	2-4-6	3	5	0	0	2	19
Memphis	01/02/02	*	39	6-13	0-2	4-4	2-3-5	3	2	5	1	4	16
FLA. INTERN	01/05/02	*	30	9-14	1-3	1-2	0-5-5	3	3	2	0	3	20
New Mexico State	01/10/02	*	25	8-11	1-1	2-5	5-2-7	3	6	3	0	0	19
Louisiana-Lafayette	01/12/02		20	4-6	2-2	0-0	0-6-6	2	1	3	0	1	10
WESTERN KENTUCKY	01/17/02	*	36	8-20	0-4	4-4	2-5-7	2	3	2	2	2	20
NORTH TEXAS	01/19/02	*	35	4-13	0-1	15-18	4-9-13	2	2	2	0	3	24
Arkansas State	01/24/02	*	26	5-9	1-2	10-10	1-6-7	3	0	2	1	0	21
Arkansas-Little Rock	01/26/02	*	26	6-10	1-4	7-8	2-6-8	1	6	5	1	2	20
MORRIS BROWN	01/29/02	*	13	2-2	0-0	1-1	0-1-1	1	2	0	0	2	5
Florida International	02/02/02	*	31	7-15	0-3	5-6	1-4-5	4	2	4	1	1	19
ARKANSAS STATE	02/07/02	*	31	3-9	1-2	4-4	4-2-6	3	6	8	0	3	11
ARKANSAS-LITTLE ROCK	02/09/02	*	23	6-11	0-1	6-6	2-7-9	3	2	3	0	3	18
SOUTH ALABAMA													
Denver													
Western Kentucky													
TOTALS		24/23	689	148-284	22-66	109-128	53-97-150	61	63	76	14	48	427

2001-02 (SENIOR)
MT's leading returning scorer and rebounder from last season ... Named Preseason All-Conference ... Scored 16 points, eight in each half, on 7-of-11 shooting in season-opener at Tennessee State (11/16) ... Poured in game-high 24 points on 7-of-12 shooting in overtime loss at 16th-ranked Georgia (11/20) ... Had team-high 18 points in two-point loss to Cincinnati (11/24), missing potential game-winning three-pointer at buzzer ... Scored 13 points in just 18 minutes at Austin Peay (11/27) ... Tallied season-highs with 31 points and 10 rebounds, both game-highs, in 10-point win over Ole Miss (12/1) ... Named Sun Belt Player of the Week for December 3 after averaging 22.0 points in wins over Austin Peay and Ole Miss ... Netted 21 points, including 10-of-12 free throws, and five rebounds against UT Martin (12/5) ... Had second double-double in three contests with 15 points and 10 boards versus Tennessee Tech (12/9) ... Scored 19 points on 9-of-11 shooting at Lipscomb (12/14), 15 after halftime ... Tallied third double-double in last five games with 15 points and 10 rebounds versus Kansas State (12/17) ... Scored 14 points and grabbed seven boards versus Houston (12/20) ... Netted 20 points and six rebounds and added five assists, including perfect 8-for-8 from foul line, in win at Xavier (12/23) ... Tallied 19 points, 17 in second half, with six rebounds in conference opener against New Orleans (12/29) ... Scored 16 points with five rebounds in overtime win at Memphis (1/2) ... With one made free throw against FIU (15), Thomatis tied Tawanya Mucker for second place on the all-time list at Middle Tennessee ... Had 19 points and six assists against New Mexico State (1/10) ... Didn't start for the first time in the season against ULL (1/12) but still managed to score 10 points ... Thomatis collected her 600th career rebound when she pulled down her second carom of the game against Western Kentucky (1/17) in the first half.

THOMATIS CAREER STATISTICS

YEAR	GP-GS	MIN	FG-A	PCT	3FG-A	PCT	FT-A	PCT	O-D-TOT	AVG	PF	A	TO	BLK	ST	PTS	AVG
1998-99	28-1	536	149-238	.626	0-2	.000	92-117	.786	52-79-131	4.7	59	26	45	8	29	390	13.9
1999-00	25-14	705	162-299	.542	13-29	.448	78-102	.765	51-101-152	6.1	57	59	72	14	48	415	16.6
2000-01	30-30	924	222-417	.532	34-76	.447	161-196	.821	73-152-225	7.5	99	83	104	10	56	639	21.3
2001-02	24-23	689	148-284	.521	22-66	.333	109-128	.852	53-97-150	6.3	61	63	76	14	48	427	17.8
Totals	**108-79**	**2854**	**681-1238**	**.550**	**69-173**	**.398**	**440-543**	**.810**	**229-429-658**	**6.0**	**276**	**230**	**297**	**46**	**181**	**1871**	**17.3**

THOMATIS CAREER CONFERENCE STATISTICS

YEAR (CONF)	GP-GS	MIN	FG-A	PCT	3FG-A	PCT	FT-A	PCT	O-D-TOT	AVG	PF	A	TO	BLK	ST	PTS	AVG
1998-99 (OVC)	18-1	370	112-172	.651	0-1	.000	55-71	.775	36-54-90	5.0	44	19	32	7	26	279	15.5
1999-00 (OVC)	14-4	361	103-174	.592	7-13	.538	32-45	.711	28-47-75	5.4	38	37	40	7	25	245	17.5
2000-01 (SBC)	16-16	500	103-208	.495	18-41	.439	95-115	.826	37-80-117	7.3	52	42	54	4	32	319	19.9
2001-02 (SBC)	11-10	309	67-128	.523	8-27	.296	58-70	.829	23-56-79	7.2	29	36	34	5	20	200	18.2
Totals	**60-31**	**1540**	**385-682**	**.564**	**34-82**	**.414**	**240-301**	**.797**	**124-239-355**	**5.9**	**163**	**141**	**160**	**23**	**103**	**1043**	**17.3**

Season/Career Highs

POINTS
Career: 9, vs. UT Martin (12/05/01)
2001-02: 9, vs. UT Martin (12/05/01)

REBOUNDS
Career: 6, vs Morris Brown (1/29/02)
2001-02: 6, vs Morris Brown (1/29/02)

FG MADE
Career: 4, vs. Cincinnati (11/24/01)
2001-02: 4, vs. Cincinnati (11/24/01)

FG ATTEMPTS
Career: 5, vs. Cincinnati (11/24/01)
2001-02: 5, vs. Cincinnati (11/24/01)

3-PT. FG MADE
Career: 0
2000-01: 0

3-PT. FG ATTEMPTS
Career: 0
2001-02: 0

FT MADE
Career: 3, vs. UT Martin (12/05/01)
2001-02: 3, vs. UT Martin (12/05/01)

FT ATTEMPTS
Career: 4, at Austin Peay (11/27/01)
2001-02: 4, at Austin Peay (11/27/01)

ASSISTS
Career: 1, at Austin Peay (11/27/01)
2001-02: 1, at Austin Peay (11/27/01)

STEALS
Career: 1, 3x, last vs. New Orleans (12/29/01)
2001-02: 1, 3x, last vs. New Orleans (12/29/01)

MINUTES PLAYED
Career: 15, vs. Cincinnati (11/24/01)
2001-02: 15, vs. Cincinnati (11/24/01)

Miscellaneous	Career
Double Figure Scoring Games	0
Double Figure Rebound Games	0
Double-Doubles	0
Games Led MT in Scoring	0
Games Led MT in Rebounding	0
Games With 20+ Points	0

42 Jessica Schlueter

Schlueter 2001-02 Game-by-Game

	DATE	GS	MIN	FG-A	3FG-A	FT-A	O-D-T	PF	A	TO	BLK	S	PTS
Tennessee State	11/16/01		9	0-2	0-0	0-0	0-2-2	3	0	0	2	1	0
Georgia	11/20/01					DNP							
CINCINNATI	11/24/01		15	4-5	0-0	0-0	1-1-2	1	0	0	0	0	8
Austin Peay	11/27/01		12	2-3	0-0	1-4	1-2-3	2	1	1	0	0	5
OLE MISS	12/01/01		4	1-1	0-0	0-0	1-0-1	0	0	0	0	0	2
UT MARTIN	12/05/01	*	13	3-4	0-0	3-3	2-0-2	1	0	0	1	0	9
TENNESSEE TECH	12/09/01		8	1-2	0-0	0-0	0-1-1	0	0	2	0	0	2
Lipscomb	12/14/01		14	1-3	0-0	0-0	0-1-1	2	0	2	1	1	2
KANSAS STATE	12/17/01		5	0-3	0-0	0-0	0-2-2	0	0	0	1	0	0
HOUSTON	12/20/01		2	0-0	0-0	0-0	0-0-0	0	0	0	0	0	0
Xavier	12/23/01		5	0-0	0-0	0-0	0-0-0	0	0	0	1	0	0
NEW ORLEANS	12/29/01		7	1-1	0-0	0-0	0-1-1	2	0	0	1	1	2
Memphis	01/02/02					DNP							
FLA. INTERN	01/05/02		6	0-1	0-0	0-0	0-2-2	0	0	0	0	0	0
New Mexico State	01/10/02		1	0-0	0-0	0-0	0-0-0	0	0	0	0	0	0
Louisiana-Lafayette	01/12/02		4	0-2	0-0	0-0	1-3-4	1	0	0	0	0	0
WESTERN KENTUCKY						DNP							
NORTH TEXAS	01/19/02		3	0-0	0-0	1-2	0-0-0	0	0	0	0	0	1
Arkansas State						DNP							
Arkansas-Little Rock	01/26/02		3	0-1	0-0	0-0	0-2-2	1	0	0	0	0	0
MORRIS BROWN	01/29/02		8	1-3	0-0	1-2	2-4-6	0	3	0	0	0	3
Florida International						DNP							
ARKANSAS STATE						DNP							
ARKANSAS-LITTLE ROCK	02/09/02		2	1-2	0-0	1-2	1-0-1	1	0	0	0	0	3
SOUTH ALABAMA													
Denver													
Western Kentucky													
TOTALS		18/1	121	15-33	0-0	7-13	9-21-30	14	1	5	7	3	37

2001-02 (FRESHMAN)
Forward/Center who adds depth and needed size to the Lady Raider frontline ... Played nine minutes in first collegiate game at Tennessee State (11/16) ... Had terrific game against Cincinnati (11/24), playing season-high 15 minutes and scoring eight points on 4-of-5 shooting ... Scored five points and had three rebounds in 12 minutes at Austin Peay (11/27) ... Gave Lady Raiders lead for good in second half with only points of game in win over Ole Miss (12/1) ... Drew first collegiate start versus UT Martin (12/5), scoring career-high nine points ... Had two rebounds in five minutes against Kansas State (12/17) ... Only saw six minutes of playing time against FIU (1/5).

SCHLUETER CAREER STATISTICS

YEAR	GP-GS	MIN	FG-A	PCT	3FG-A	PCT	FT-A	PCT	O-D-TOT	AVG	PF	A	TO	BLK	ST	PTS	AVG
2001-02	18-1	121	15-33	.455	0-0	.000	7-13	.538	9-21-30	1.7	14	1	5	7	3	37	2.1

SCHLUETER CAREER CONFERENCE STATISTICS

YEAR (CONF)	GP-GS	MIN	FG-A	PCT	3FG-A	PCT	FT-A	PCT	O-D-TOT	AVG	PF	A	TO	BLK	ST	PTS	AVG
2001-02 (SBC)	7-0	26	2-7	.286	0-0	.000	2-4	.500	2-8-10	1.4	5	0	0	1	1	6	.90

Season/Career Highs

POINTS
Career: 26, vs. Eastern Kentucky (02/03/00)
2001-02: 16, vs. Ole Miss (12/01/01)

REBOUNDS
Career: 12, 2x, last at Murray State (01/27/00)
2001-02: 10, at Georgia (11/20/01)

FG MADE
Career: 10, vs. Southeast Missouri (12/04/99)
2001-02: 6, 2x, last vs. Ole Miss (12/01/01)

FG ATTEMPTS
Career: 19, at Tennessee Tech (01/15/00)
2001-02: 10, 2x, last vs. Tennessee Tech (12/09/01)

3-PT. FG MADE
Career: 1, vs. Tennessee Tech (12/09/01)
2000-01: 1, vs. Tennessee Tech (12/09/01)

3-PT. FG ATTEMPTS
Career: 1, 3x, last vs. Tennessee Tech (12/09/01)
2001-02: 1, vs. Tennessee Tech (12/09/01)

FT MADE
Career: 9, at Arkansas State (01/04/01)
2001-02: 8, at Memphis (01/02/02)

FT ATTEMPTS
Career: 11, at Arkansas State (01/04/01)
2001-02: 10, at Memphis (01/02/02)

ASSISTS
Career: 4, vs. Southeast Missouri (02/29/00)
2001-02: 2, 4x, last vs. New Orleans (12/29/01)

STEALS
Career: 3, 6x, last vs. Louisiana-Lafayette (03/01/01)
2001-02: 2, 2x, last at Georgia (11/20/01)

MINUTES PLAYED
Career: 33, vs. Tennessee Tech (01/14/98)
2001-02: 38, at Georgia (11/20/01)

Miscellaneous	Career
Double Figure Scoring Games	53
Double Figure Rebound Games	10
Double-Doubles	7
Games Led MT in Scoring	16
Games Led MT in Rebounding	35
Games With 20+ Points	5

52 Joanne Aluka

Aluka 2001-02 Game-by-Game

	DATE	GS	MIN	FG-A	3FG-A	FT-A	O-D-T	PF	A	TO	BLK	S	PTS
Tennessee State	11/16/01		16	1-5	0-0	2-2	2-4-6	0	2	1	0	2	4
Georgia	11/20/01	*	38	3-9	0-0	2-5	4-6-10	2	1	4	1	2	8
CINCINNATI	11/24/01	*	22	2-6	0-0	6-8	2-4-6	2	0	2	0	1	10
Austin Peay	11/27/01	*	18	6-8	0-0	1-2	2-1-3	3	2	3	2	1	13
OLE MISS	12/01/01	*	31	6-10	0-0	4-4	1-4-5	3	1	1	0	0	16
UT MARTIN	12/05/01				DNP-INJURED								
TENNESSEE TECH	12/09/01	*	29	3-10	1-1	1-1	3-1-4	1	1	2	1	0	8
Lipscomb	12/14/01				DNP-INJURED								
KANSAS STATE	12/17/01		19	0-3	0-0	1-2	1-3-4	0	0	0	0	0	1
HOUSTON	12/20/01		16	3-7	0-0	2-5	3-1-4	1	0	3	1	0	8
Xavier	12/23/01		18	2-4	0-0	0-0	0-0-0	2	2	2	0	0	4
NEW ORLEANS	12/29/01		17	2-5	0-0	3-4	1-4-5	1	2	1	0	0	7
Memphis	01/02/02	*	36	3-6	0-0	8-10	1-3-4	3	1	1	0	1	14
FLA. INTERN	01/05/02	*	15	3-7	0-0	1-1	1-1-2	4	1	2	0	0	7
New Mexico State	01/10/02	*	4	1-2	0-0	0-0	0-1-1	0	1	0	0	0	2
Louisiana-Lafayette					DNP-INJURED								
WESTERN KENTUCKY					DNP-INJURED								
NORTH TEXAS	01/19/02		13	2-3	0-0	1-2	2-4-6	4	0	2	0	0	13
Arkansas State	01/24/02		9	0-2	0-0	2-2	4-3-7	1	1	1	0	0	2
Arkansas-Little Rock	01/26/02		16	1-3	0-0	1-2	1-1-2	1	1	1	0	1	3
MORRIS BROWN	01/29/02		5	1-6	0-0	0-0	2-2-4	2	0	0	0	0	2
Florida International					DNP								
ARKANSAS STATE	02/07/02		15	3-5	0-0	1-1	1-2-3	2	1	0	0	0	7
ARKANSAS-LITTLE ROCK	02/09/02	*	17	4-12	0-1	1-2	4-3-7	4	2	2	0	0	9
SOUTH ALABAMA													
Denver													
Western Kentucky													
TOTALS		19/9	354	46-113	1-2	37-53	35-48-83	36	19	28	5	8	130

2001-02 (SENIOR)
Team's field goal percentage leader for two straight seasons ... Missed only second start in last 57 games in season-opener at Tennessee State (11/16), coming off bench to score four points and grab six rebounds ... Drew start at 16th-ranked Georgia (11/20), scoring eight points and grabbing team-high 10 rebounds in overtime defeat ... Had first double-digit scoring game of season versus Cincinnati (11/24), scoring 10 points and grabbing six rebounds ... Scored 13 points on 6-of-8 shooting at Austin Peay (11/27) ... Became 15th member of Millennium Club with 16 points against Ole Miss (12/1) ... Missed game against UT Martin (12/5) because of slight stress fracture in lower right leg ... Had eight points and four boards in return to lineup versus Tennessee Tech (12/9) ... Grabbed four rebounds in 19 minutes versus Kansas State (12/17) ... Scored eight points with four rebounds versus Houston (12/20) ... Scored seven points with five rebounds in just 17 minutes in conference opener versus New Orleans (12/29) ... Netted 14 points, including eight free throws, in overtime victory at Memphis (1/2) ... Scored seven points and had four rebounds against FIU (1/5) ... Only saw four minutes of action after aggervating the shin splints in her legs against New Mexico State (1/10).

ALUKA CAREER STATISTICS

YEAR	GP-GS	MIN	FG-A	PCT	3FG-A	PCT	FT-A	PCT	O-D-TOT	AVG	PF	A	TO	BLK	ST	PTS	AVG
1997-98	30-11	648	114-254	.449	0-0	.000	58-112	.518	83-96-179	6.0	82	22	63	8	22	286	9.5
1999-00	29-27	694	132-241	.548	0-1	.000	55-96	.573	81-103-184	6.3	87	28	69	3	26	319	11.0
2000-01	30-29	765	135-248	.544	0-1	.000	80-138	.580	84-111-195	6.5	87	24	78	4	31	350	11.7
2001-02	19-9	354	46-113	.407	1-2	.500	37-53	.698	35-48-83	4.4	36	19	28	5	8	130	6.8
Totals	**108-76**	**2425**	**424-850**	**.498**	**1-4**	**.250**	**222-389**	**.570**	**282-355-637**	**5.8**	**292**	**92**	**238**	**20**	**87**	**1087**	**10.0**

ALUKA CAREER CONFERENCE STATISTICS

YEAR (CONF)	GP-GS	MIN	FG-A	PCT	3FG-A	PCT	FT-A	PCT	O-D-TOT	AVG	PF	A	TO	BLK	ST	PTS	AVG
1997-98 (OVC)	18-10	406	82-171	.480	0-0	.000	30-62	.484	51-63-114	6.3	48	15	36	5	18	194	10.8
1999-00 (OVC)	18-17	451	97-166	.584	0-1	.000	47-72	.653	61-64-125	6.9	54	16	45	2	18	241	13.4
2000-01 (SBC)	16-15	397	75-132	.568	0-0	.000	48-76	.632	52-48-100	6.3	51	9	43	2	16	198	12.4
2001-02 (SBC)	8-3	106	16-39	.410	0-0	.000	10-14	.714	14-19-33	4.1	17	9	9	0	1	42	5.3
Totals	**60-45**	**1360**	**273-508**	**.537**	**0-1**	**.000**	**135-225**	**.600**	**178-194-372**	**6.2**	**170**	**49**	**133**	**9**	**53**	**675**	**11.2**

2001-02 TEAM STATS

RECORD	OVERALL	HOME	AWAY	NEUTRAL
ALL GAMES	14-10	6-7	8-3	0-0
CONFERENCE	6-5	3-3	3-2	0-0
NON-CONFERENCE	8-5	3-4	5-1	0-0

					TOTAL			3-PTS						REBOUNDS											
##	Player	GP	GS	Min	Avg	FG	FGA	Pct	3FG	FGA	Pct	FT	FTA	Pct	Off	Def	Tot	Avg	PF	FO	A	TO	Blk	Stl	Pts	Avg
35	THOMATIS, Jamie	24	23	689	28.7	148	284	.521	22	66	.333	109	128	.852	53	97	150	6.3	61	0	63	76	14	48	427	17.8
	Conference-Only...	11	10	309	28.1	67	128	.523	8	27	.296	58	70	.829	23	56	79	7.2	29	0	36	34	5	20	200	18.2
23	HOLMES, Patrice	24	24	623	26.0	118	240	.492	20	71	.282	43	58	.741	47	86	133	5.5	51	1	49	63	11	41	299	12.5
	Conference-Only...	11	11	304	27.6	59	123	.480	10	36	.278	24	32	.750	24	33	57	5.2	26	0	26	27	4	24	152	13.8
12	JUSTICE, Jennifer	24	14	464	19.3	80	163	.491	0	3	.000	30	43	.698	27	77	104	4.3	41	0	25	45	26	29	190	7.9
	Conference-Only...	11	8	226	20.5	42	82	.512	0	2	.000	22	30	.733	10	37	47	4.3	23	0	8	20	14	15	106	9.6
05	MCCLINIC, Keisha	23	15	589	25.6	56	161	.348	21	75	.280	27	34	.794	44	51	95	4.1	39	0	39	50	2	48	160	7.0
	Conference-Only...	11	5	246	22.4	19	64	.297	9	31	.290	14	17	.824	15	18	33	3.0	22	0	19	22	0	16	61	5.5
52	ALUKA, Joanne	19	9	354	18.6	46	113	.407	1	2	.500	37	53	.698	35	48	83	4.4	36	0	19	28	5	8	130	6.8
	Conference-Only...	8	3	106	13.3	16	39	.410	0	1	.000	10	14	.714	14	19	33	4.1	17	0	9	9	0	1	42	5.3
22	FISHER, Tiffany	21	8	359	17.1	47	113	.416	19	39	.487	12	18	.667	21	39	60	2.9	20	0	30	34	10	13	125	6.0
	Conference-Only...	11	6	246	22.4	31	74	.419	12	24	.500	9	11	.818	13	26	39	3.5	15	0	17	22	7	10	83	7.5
10	PENTTILA, Paula	24	20	710	29.6	36	120	.300	19	71	.268	21	28	.750	7	52	59	2.5	38	0	62	62	4	27	112	4.7
	Conference-Only...	11	9	318	28.9	15	47	.319	8	25	.320	7	10	.700	1	28	29	2.6	21	0	26	22	2	15	45	4.1
24	BAILEY, Cartia	1	0	4	4.0	2	3	.667	0	0	.000	0	0	.000	1	1	2	2.0	1	0	0	1	0	0	4	4.0
	Conference-Only...	0	0	0	0.0	0	0	.000	0	0	.000	0	0	.000	0	0	0	0.0	0	0	0	0	0	0	0	0.0
11	MCCLURE, Jessica	23	5	444	19.3	24	70	.343	3	9	.333	27	41	.659	10	47	57	2.5	43	1	53	53	2	30	78	3.4
	Conference-Only...	10	2	151	15.1	7	23	.304	2	4	.500	6	9	.667	3	10	13	1.3	20	1	12	11	0	14	22	2.2
34	HALL, Renee	18	0	145	8.1	24	44	.545	0	1	.000	6	14	.429	11	20	31	1.7	24	0	1	12	2	2	54	3.0
	Conference-Only...	11	0	90	8.2	12	26	.462	0	0	.000	3	9	.333	8	15	23	2.1	12	0	1	6	1	1	27	2.5
13	PARVIAINEN, Mia	20	1	204	10.2	24	55	.436	8	26	.308	0	2	.000	5	22	27	1.4	14	0	5	26	9	6	56	2.8
	Conference-Only...	11	1	107	9.7	16	32	.500	3	11	.273	0	1	.000	1	11	12	1.1	9	0	2	16	6	4	35	3.2
00	GRAY, Ciara	12	0	116	9.7	13	32	.406	3	14	.214	4	8	.500	1	10	11	0.9	9	0	6	16	3	7	33	2.8
	Conference-Only...	5	0	43	8.6	5	12	.417	1	6	.167	3	6	.500	0	4	4	0.8	3	0	2	8	2	4	14	2.8
32	KIRBY, Eboni	11	0	53	4.8	10	18	.556	0	0	.000	10	11	.909	6	9	15	1.4	6	0	1	6	0	1	30	2.7
	Conference-Only...	5	0	28	5.6	3	6	.500	0	0	.000	4	5	.800	4	3	7	1.4	2	0	1	3	0	1	10	2.0
42	SCHLUETER, Jessica	18	1	121	6.7	15	33	.455	0	0	.000	7	13	.538	9	21	30	1.7	14	0	1	5	7	3	37	2.1
	Conference-Only...	7	0	26	3.7	2	7	.286	0	0	.000	2	4	.500	2	8	10	1.4	5	0	0	0	1	1	6	0.9
TM	TEAM.....														37	47	84	3.7	0			13				
	Conference-Only...														16	17	33	3.3	0			6				
	Total.....	24				643	1449	.444	116	377	.308	333	451	.738	314	627	941	39.2	397	2	354	490	95	263	1735	72.3
	Conference-Only...	11				294	663	.443	53	167	.317	162	218	.743	134	285	419	38.1	204	1	159	206	42	126	803	73.0
	Opponents.....	24				596	1468	.406	119	364	.327	273	398	.686	318	549	867	36.1	384	-	302	491	76	252	1584	66.0
	Conference-Only...	11				277	680	.407	60	159	.377	144	209	.689	163	267	430	39.1	173	2	138	218	34	103	758	68.9

SCORE BY PERIODS:	1st	2nd	OT	Total
Middle Tennessee	821	885	29	1735
Opponents	719	829	36	1584

DEADBALL REBOUNDS:	OFF	DEF	TOTAL
Middle Tennessee	53	2	55
Opponents	52	6	58

TEAM STATISTICS	MT	OPP
SCORING	1735	1584
Points per game	72.3	66.0
Scoring margin	+6.3	-
FIELD GOALS-ATT	643-1449	596-1468
Field goal pct	.444	.406
3 POINT FG-ATT	116-377	119-364
3-point FG pct	.308	.327
3-pt FG made per game	4.8	5.0
FREE THROWS-ATT	333-451	273-398
Free throw pct	.738	.686
REBOUNDS	941	867
Rebounds per game	39.2	36.1
Rebounding margin	+3.1	-
ASSISTS	354	302
Assists per game	14.8	12.6
TURNOVERS	490	491
Turnovers per game	20.4	20.5
Turnover margin	+0.0	-
Assist/turnover ratio	0.7	0.6
STEALS	263	252
Steals per game	11.0	10.5
BLOCKS	95	76
Blocks per game	4.0	3.2
WINNING STREAK	2	-
Home win streak	3	-
ATTENDANCE	8866	11204
Home games-Avg/Game	13-682	11-1019
Neutral site-Avg/Game	-	0-0

SCORE BY PERIODS:	1st	2nd	OT	Total
Middle Tennessee	821	885	29	1735
Opponents	719	829	36	1584

2001-02 RESULTS/LEADERS

RECORD	OVERALL	HOME	AWAY	NEUTRAL
ALL GAMES	14-10	6-7	8-3	0-0
CONFERENCE	6-5	3-3	3-2	0-0
NON-CONFERENCE	8-5	3-4	5-1	0-0

DATE	TIME	OPPONENT		SCORE		ATTEND	HIGH POINTS	HIGH REBOUNDS
11/16/00	5:30 PM	at Tennessee State	W	77-57		2958	(16) Thomatis, Jamie	(7) Thomatis, Jamie (7) Holmes, Patrice
11/20/01	6 PM	at Georgia		72-77 (OT)	L	2156	(24) Thomatis, Jamie	(10) Aluka, Joanne
11/24/01	2 PM	CINCINNATI		63-65	L	2270	(18) Thomatis, Jamie	(7) McClinic, Keisha
11/27/01	7 PM	at Austin Peay	W	78-69		400	(13) Thomatis, Jamie (13) Aluka, Joanne (13) McClinic, Keisha	(5) Holmes, Patrice (5) Hall, Renee
12/01/01	2 PM	OLE MISS	W	74-64		652	(31) Thomatis, Jamie	(10) Thomatis, Jamie
12/05/01	7 PM	UT MARTIN	W	73-55		408	(21) Thomatis, Jamie	(11) Justice, Jennifer
12/09/01	7 PM	TENNESSEE TECH		64-68 (OT)	L	898	(15) Thomatis, Jamie	(10) Thomatis, Jamie
12/14/01	7 PM	Lipscomb	W	75-63		412	(19) Thomatis, Jamie	(8) Holmes, Patrice
12/17/01	7 PM	KANSAS STATE		53-54	L	586	(15) Thomatis, Jamie	(10) Thomatis, Jamie
12/20/01	7 PM	HOUSTON		63-75	L	389	(14) Thomatis, Jamie (14) Holmes, Patrice	(7) Thomatis, Jamie (7) Justice, Jennifer
12/23/01	1PM	at Xavier	W	68-60		1213	(23) Holmes, Patrice	(8) Holmes, Patrice
12/29/01	1PM	*NEW ORLEANS	W	77-54		308	(26) Holmes, Patrice	(8) Holmes, Patrice
01/02/02	5PM	at Memphis	W	82-80 (OT)		1424	(19) Fisher, Tiffany	(7) Fisher, Tiffany
01/05/02	2PM	*FLORIDA INTERNATIONAL		72-82	L	602	(20) Thomatis, Jamie	(6) McClinic, Keisha
01/10/02	8PM	* at New Mexico State		67-88	L	679	(19) Thomatis, Jamie	(7) Thomatis, Jamie
01/12/02	1PM	*at Louisiana-Lafayette	W	75-63		265	(19) Justice, Jennifer	(8) McClinic, Keisha
01/17/02	7PM	*WESTERN KENTUCKY		66-71	L	517	(20) Thomatis, Jamie	(9) Hall, Renee
01/19/02	7 PM	*North Texas		72-74	L	619	(23) Thomatis, Jamie	(13) Thomatis, Jamie
01/24/02	7:05 PM	*at Arkansas State	W	80-68		1201	(21) Thomatis, Jamie	(7) Thomatis, Jamie (7) Aluka, Joanne
1/26/02	7PM	at Arkansas-Little Rock	W	79-60		182	(23) Holmes, Patrice	(8) Thomatis, Jamie
1/29/02	6PM	MORRIS BROWN	W	90-39		361	(15) Holmes, Patrice	(8) McClinic, Keisha
02/02/02	1PM	at Florida International		55-71	L	314	(19) Thomatis, Jamie	(5) Thomatis, Jamie (5) Justice, Jennifer
02/07/02	7PM	ARKANSAS STATE	W	79-64		547	(16) McClinic, Keisha	(7) Justice, Jennifer
02/09/02	7PM	ARKANSAS LITTLE ROCK	W	81-63		709	(18) Thomatis, Jamie	(9) Thomatis, Jamie (9) Fisher, Tiffany

* - Sun Belt Conference game
All game times Central Time

2001-02 GAME-BY-GAME

				TOTAL			3-PTRS						REBOUNDS										
Opponent	Date	Score	W/L	FG	FGA	Pct	3FG	FGA	Pct	FT	FTA	Pct	Off	Def	Tot	Avg	PF	A	TO	Blk	Stl	Pts	Avg
AT TENNESSEE STATE	11/16/01	77-57	W	30	79	.380	0	13	.000	17	20	.850	19	36	55	55.0	20	14	28	4	20	77	77.0
AT #16 GEORGIA	11/20/01	72-77	LOT	26	67	.388	6	26	.231	14	20	.700	18	25	43	49.0	15	15	24	4	7	72	74.5
CINCINNATI	11/24/01	63-65	L	25	51	.490	5	10	.500	8	12	.667	5	23	28	42.0	14	17	15	3	12	63	70.7
AT AUSTIN PEAY	11/27/01	78-69	W	24	49	.490	5	15	.333	25	33	.758	10	29	39	41.2	23	15	19	6	9	78	72.5
OLE MISS	12/01/01	74-64	W	26	62	.419	5	19	.263	17	20	.850	9	30	39	40.8	12	10	16	1	6	74	72.8
UT MARTIN	12/05/01	73-55	W	23	47	.489	1	7	.143	26	30	.867	15	24	39	40.5	18	15	28	4	16	73	72.8
TENNESSEE TECH	12/09/01	64-68	LOT	26	68	.382	10	29	.345	2	6	.333	20	26	46	41.3	16	16	20	6	2	64	71.6
AT LIPSCOMB	12/14/01	75-63	W	30	49	.612	5	10	.500	10	19	.526	8	29	37	40.8	14	16	30	10	10	75	72.0
KANSAS STATE	12/17/01	53-54	L	18	62	.290	4	18	.222	13	15	.867	15	24	39	40.6	13	7	17	1	9	53	69.9
HOUSTON	12/20/01	63-75	L	26	61	.426	5	17	.294	6	13	.462	13	22	35	40.0	9	13	21	8	14	63	69.2
AT XAVIER	12/23/01	68-60	W	26	57	.456	6	15	.400	10	13	.769	10	20	30	39.1	13	17	18	3	8	68	69.1
NEW ORLEANS	12/29/01	77-54	W	27	62	.435	6	22	.273	17	25	.680	14	24	38	39.0	15	18	13	3	17	77	69.8
AT MEMPHIS	01/02/02	82-80	WOT	27	53	.509	8	17	.471	20	25	.800	13	18	31	38.4	16	16	28	2	11	82	70.7
FLORIDA INTERNATIONAL	01/05/02	72-82	L	29	64	.453	3	12	.250	11	12	.917	8	26	34	38.1	24	20	19	1	9	72	70.8
AT NEW MEXICO STATE	01/10/02	67-88	L	27	68	.397	7	25	.280	6	12	.500	17	20	37	38.0	14	18	19	4	5	67	70.5
AT LOUISIANA-LAFAYETTE	1/12/02	75-63	W	27	55	.491	6	13	.462	15	22	.682	11	29	40	38.1	21	8	24	1	13	75	70.8
WKU	1/17/02	66-71	L	26	63	.413	2	13	.154	12	14	.857	10	34	44	38.5	20	13	21	9	8	66	70.5
NT	1/19/02	72-74	L	22	63	.349	3	11	.273	25	33	.758	15	30	45	38.8	23	8	17	4	14	72	70.6
AT ARKANSAS STATE	1/24/02	80-68	W	27	55	.491	7	12	.583	19	24	.792	13	23	36	38.7	19	12	18	5	11	80	71.1
AT ARKANSAS-LITTLE ROCK	1/26/02	79-60	W	29	54	.537	7	14	.500	14	19	.737	10	30	40	38.8	15	19	21	2	13	79	71.5
MORRIS BROWN COLLEGE	1/29/02	90-39	W	42	81	.519	3	14	.214	3	7	.429	25	36	61	39.8	10	24	20	1	13	90	72.4
AT FLORIDA INTERNATIONAL	02/02/02	55-71	L	22	57	.386	3	15	.200	8	11	.727	6	18	24	39.1	14	8	17	2	8	55	71.6
ASU	2/7/02	79-64	W	26	55	.473	6	16	.375	21	24	.875	9	21	30	38.7	17	17	18	4	20	79	71.9
UALR	2/9/02	81-63	W	32	67	.478	3	14	.214	14	22	.636	21	30	51	39.2	22	18	19	7	8	81	72.3
MIDDLE TENNESSEE		1735		643	1449	.444	116	377	.308	333	451	.738	314	627	941	39.2	397	354	490	95	263	1735	72.3
OPPONENTS		1584		596	1468	.406	119	364	.327	273	398	.686	318	549	867	36.1	384	302	491	76	252	1584	66.0

GAMES PLAYED: 24
POINTS/GAME: 72.3
FG PCT: 44.4
3FG PCT: 30.8
FT PCT: 73.8

REBOUNDS/GAME: 39.2
ASSISTS/GAME: 14.8
TURNOVERS/GAME: 20.4
ASSIST/TURNOVER RATIO: 0.7
STEALS/GAME: 11.0
BLOCKS/GAME: 4.0

2001-02 MISCELLANEOUS STATS

Tips Controlled
Opponents 12
Middle Tennessee 12

Games Led MT in Scoring
Thomatis 17
Holmes 5
Aluka 1
Fisher 1
McClinic 2
Justice 1

Games Led MT in Rebounding
Thomatis 11
Holmes 6
Justice 4
Aluka 2
Fisher 2
Hall 2
McClinic 3

Games Led in Assists
McClure 8
Thomatis 7
Holmes 4
Penttila 5
Justice 2
McClinic 2

Double Figure Scoring Games
Thomatis 23
Holmes 16
McClinic 6
Aluka 4
Justice 9
Fisher 4
Kirby 2
Hall 1

20-Point Games
Thomatis 9
Holmes 4

30-Point Games
Thomatis 1

Double Figure Rebound Games
Thomatis 4
Aluka 1
Justice 1

Double-Doubles
Thomatis 4
Justice 1

Bench Scoring
Opponents 408
Middle Tennessee 519
Fisher 61
McClure 57
Justice 54
Aluka 43
Schlueter 28
Hall 57
Gray 33
Parviainen 52
Penttila 19
McClinic 58
Kirby 30
Bailey 4
Thomatis 10

Scored MT's First Points
Holmes 7
Thomatis 9
Aluka 1
Justice 3
McClinic 1
Fisher 2

How MT Scored First Points
Lay-up 16
Short Jumper 6
Three-pointer 1
Free Throw 1

First Sub
McClure 8
Justice 4
Aluka 3
Parviainen 1
Penttila 1
Fisher 1
McClinic 4

Free Throws Last Four Minutes
Team 83-98
Aluka 1-1
Fisher 4-7
Gray 1-2
Hall 2-2
Holmes 11-13
Justice 6-7
McClinic 4-4
McClure 13-17
Penttila 3-4
Thomatis 40-41

Charges Drawn
McClinic 2
Gray 1

Old Fashioned Three-Point Play
Aluka 6-8
Holmes 3-7
Kirby 2-2
McClinic 3-3
Thomatis 5-7
Justice 1-2
Penttila 1-1
Schlueter 1-1
McClure 1-1
Fisher 0-1
Mia Parviainen 0-1

Four-Point Play
Team 0

Shot Clock Violations
Opponents 13
Middle Tennessee 8

Lane Violations
Opponents 8
Middle Tennessee 7

Technical Foul Free Throws
Team 8-8
Oppponents 0-0

Record by Starting Lineup
Thomatis, Holmes, McClinic, Justice, McClure 1-0
Thomatis, Holmes, McClinic, Aluka, McClure 0-1
Thomatis, Holmes, McClinic, Aluka, Penttila 3-3
Thomatis, Holmes, Penttila, Fisher, Schlueter 1-0
Thomatis, Holmes, McClinic, Penttila, Justice 2-2
Thomatis, Holmes, Penttila, McClure, Justice 1-0
Thomatis, Holmes, McClinic, McClure, Aluka 0-1
Justice, Parviainen, McClinic, Pentila, Holmes 1-0
Thomatis, Holmes, McClinic, Justice, Pentilla 0-1
Thomatis, Holmes, Penttila, Fisher, Justice 4-2

Middle Tennessee's Record When ...
Controlling the Tip 7-6
Opponents Controls Tip 7-4
Scoring First 9-3
Opponents Scores First 5-7
Leading at Half 10-4
Trailing at Half 4-7
Tied at Half 0-0
Leading with 5:00 Left 14-2
Trailing with 5:00 Left 0-8
Tied with 5:00 Left 1-1

MT Outrebounds Opponent 11-4
MT is Outrebounded 3-6
Rebounds are Even 0-0
MT Commits More Turnovers 7-5
Opponents Commits More Turnovers 6-3
Turnovers Are Same 1-2
MT Has More FT Attempts 11-4
Opponent Has More FT Attempts 3-4
FT Attempts are Same 0-0

MT Shoots 50 Percent or Better 4-0
MT Shoots Less Than 50 Percent 10-10
Opponent Shoots 50 Percent or Better 1-1
Opponent Shoots Less Than 50 Percent 13-10
MT Shoots Better Than Opponent 11-2
Opponent Shoots Better Than MT 1-6

MT Bench Outscores Opponent 9-4
Opponent Bench Outscores MT 5-6
Bench Points Are Even 0-0

MT Scores Less Than 70 1-7
MT Scores Between 70-79 9-3
MT Scores Between 80-89 3-0
MT Scores Between 90-99 1-0

Opponent Scores Less Than 70 13-3
Opponent Scores Between 70-79 0-5
Opponent Scores Between 80-89 1-2
Opponent Scores Between 90-99 0-0

On Sunday 1-1
On Monday 0-1
On Tuesday 2-1
On Wednesday 2-0
On Thursday 2-3
On Friday 2-0
On Saturday 5-4

In November 2-2
In December 5-3
In January 5-4
In February 2-1
In March 0-0

2001-02 BOX SCORES

EXHIBITION ONE
MT 79, Life University 59
November 1, 2001 ● 6 p.m. ● Murfreesboro, Tenn.

LIFE UNIVERSITY

Player		fg-a	3fg-a	ft-a	reb	pf	pts	a	to	bk	s	min
Corbitt, Takela	*	7-13	3-4	0-0	1-2-3	3	17	4	5	0	5	32
Sneed, Melissa	*	1-5	1-2	0-0	0-0-0	1	3	1	3	0	1	35
Jenkins, Fantasy	*	1-5	0-0	2-2	0-2-2	5	4	2	1	0	1	18
Stevenson, Meisha	*	6-14	0-0	0-0	1-5-6	1	12	1	2	0	2	29
Knutson, Jessica	*	5-7	2-2	0-0	1-2-3	1	12	1	0	0	1	32
Robinson, Courtney		3-6	0-0	0-3	2-1-3	1	6	0	0	0	0	12
Bull, Paula		1-2	0-0	0-0	1-2-3	1	2	2	2	1	0	22
Taylor, Latashia		0-1	0-0	0-0	0-0-0	0	0	0	1	0	1	3
Kirkendall, Erica		0-0	0-0	0-0	0-1-1	0	0	2	3	0	0	12
Washington, Tabatha		1-3	1-1	0-0	0-1-1	2	3	0	1	0	0	5
TEAM					0-3-3				1			
Totals.....		25-56	7-9	2-5	25	15	59	13	19	1	11	200

Deadball Rebounds: 0
FG%: 1st: 14-29 (48.3) 2nd: 11-27 (40.7) Game: 25-56 (44.6)
3-FG%: 1st: 4-6 (66.7) 2nd: 3-3 (100) Game: 7-9 (77.8)
FT%: 1st: 0-1 (0.0) 2nd: 2-4 (50.0) Game: 2-5 (40.0)

MIDDLE TENNESSEE

Player		fg-a	3fg-a	ft-a	reb	pf	pts	a	to	bk	s	min
McClinic, Keisha	*	5-9	3-6	0-0	2-3-5	0	13	2	1	0	0	14
McClure, Jessica	*	0-2	0-0	0-0	0-2-2	0	0	5	1	0	2	19
Justice, Jennifer	*	3-8	0-0	2-2	2-3-5	2	8	1	2	1	1	16
Holmes, Patrice	*	2-4	1-1	4-4	1-2-3	1	9	4	4	0	0	21
Aluka, Joanne	*	4-6	0-0	1-2	2-1-3	1	9	1	2	0	0	17
Gray, Ciara		3-3	0-0	0-0	1-1-2	0	6	0	0	0	1	12
Penttila, Paula		1-2	0-1	0-0	0-2-2	1	2	5	1	1	1	14
Parviainen, Mia		2-5	2-5	0-0	1-0-1	0	6	0	0	0	0	11
Fisher, Tiffany		2-5	2-2	0-0	1-3-4	1	6	2	2	0	1	18
Bailey, Cartia		1-5	0-2	0-4	0-0-0	0	2	0	1	0	1	14
Kirby, Eboni		2-6	0-0	2-3	4-2-6	1	6	0	1	0	1	14
Hall, Renee		4-5	0-0	0-0	1-3-4	2	8	0	1	0	0	18
Schlueter, Jessica		2-3	0-0	0-0	1-2-3	3	4	0	1	2	2	12
TEAM					0-3-3							
Totals.....		31-63	8-17	9-15	43	12	79	20	17	4	10	200

Deadball Rebounds: 3
FG%: 1st: 17-32 (53.1) 2nd: 14-31 (45.2) Game: 31-63 (49.2)
3-FG%: 1st: 5-12 (41.7) 2nd: 3-5 (60.0) Game: 8-17 (47.1)
FT%: 1st: 4-4 (100) 2nd: 5-11 (45.5) Game: 9-15 (60.0)

Officials: Roger Cross, Ernest Jones, Tony Brewer
Technical Fouls: Life University - None. MT - None.
Attendance: 503
Halftime Score: MT 43, Life University 32.

GAME ONE
MT 77, Tennessee State 57
November 16, 2001 ● 5:30 p.m. ● Nashville, Tenn.

MIDDLE TENNESSEE (1-0)

Player		fg-a	3fg-a	ft-a	reb	pf	pts	a	to	bk	s	min
McClinic, Keisha	*	3-9	0-4	0-0	0-2-2	1	6	0	2	0	2	19
McClure, Jessica	*	3-5	0-0	2-2	0-3-3	3	8	5	5	1	2	17
Justice, Jennifer	*	2-7	0-0	0-0	2-4-6	0	4	0	2	0	3	15
Holmes, Patrice	*	4-7	0-1	2-3	2-5-7	2	10	0	5	0	3	22
Thomatis, Jamie	*	7-11	0-2	2-2	4-3-7	2	16	0	3	0	2	21
Gray, Ciara		3-7	0-2	0-0	0-2-2	2	6	0	2	0	2	16
Penttila, Paula		1-8	0-3	3-5	2-0-2	3	5	3	3	0	1	21
Parviainen, Mia		1-2	0-0	0-0	2-1-3	1	2	0	2	1	0	11
Fisher, Tiffany		1-7	0-1	0-0	0-1-1	1	2	4	2	0	2	15
Bailey, Cartia		2-3	0-0	0-0	1-1-2	1	4	0	1	0	0	4
Kirby, Eboni		2-6	0-0	6-6	1-0-1	0	10	0	0	0	0	5
Hall, Renee		0-0	0-0	0-0	0-0-0	1	0	0	0	0	0	9
Schlueter, Jessica		0-2	0-0	0-0	0-2-2	3	0	0	0	2	1	9
Aluka, Joanne		1-5	0-0	2-2	2-4-6	0	4	2	1	0	2	16
TEAM					3-8-11							
Totals.....		30-79	0-13	17-20	55	20	77	14	28	4	20	200

Deadball Rebounds: 0
FG%: 1st: 12-38 (31.6) 2nd: 18-41 (43.9) Game: 30-79 (38.0)
3-FG%: 1st: 0-6 (0.0) 2nd: 0-7 (0.0) Game: 0-13 (0.0)
FT%: 1st: 12-14 (85.7) 2nd: 5-6 (83.3) Game: 17-20 (85.0)

TENNESSEE STATE (0-1)

Player		fg-a	3fg-a	ft-a	reb	pf	pts	a	to	bk	s	min
Powe, Kasheena	*	0-5	0-4	0-0	1-2-3	1	0	0	3	1	0	20
Anderson, Zekaya	*	0-1	0-1	0-0	0-0-0	1	0	1	3	0	0	15
Cross, Clarissa	*	2-8	0-2	2-4	3-3-6	0	6	0	10	1	4	26
Wright, Shavonda	*	2-3	0-0	0-0	0-2-2	0	4	0	1	1	0	12
Thomas, LaRissa	*	5-14	0-0	2-3	4-11-15	2	12	3	3	0	1	36
Fletcher, Quanecia		3-14	0-3	3-4	4-1-5	2	9	1	2	0	0	22
Johnson, Tristin		4-4	0-0	2-5	0-7-7	4	10	1	4	1	1	20
Harris, Markeice		4-10	0-4	0-0	0-3-3	1	8	0	4	0	1	20
Clay, LaToya		1-2	0-0	0-0	1-1-2	1	2	1	1	0	0	7
Gordon, Sabrina		1-3	0-0	4-5	1-1-2	2	6	1	2	2	0	10
Johnson, Alexis		0-3	0-0	0-0	1-1-2	0	0	1	0	0	0	9
Tibbs, Amanda		0-1	0-0	0-0	0-0-0	0	0	0	0	0	1	3
TEAM					1-1-2							
Totals.....		22-68	0-14	13-21	49	14	57	9	33	6	8	200

Deadball Rebounds: 2
FG%: 1st: 9-25 (36.0) 2nd: 13-43 (30.2) Game: 22-68 (32.4)
3-FG%: 1st: 0-4 (0.0) 2nd: 0-10 (0.0) Game: 0-14 (0.0)
FT%: 1st: 6-7 (85.7) 2nd: 7-14 (50.0) Game: 13-21 (61.9)

Officials: Del Brantley, Roger Cross, Tony Brewer
Technical Fouls: Tennessee State - None. MT - None.
Attendance: 2958
Halftime Score: MT 36, Tennessee State 24.

GAME THREE
Cincinnati 65, MT 63
November 24, 2001 ● 2 p.m. ● Murfreesboro, Tenn.

CINCINNATI (3-0)

Player		fg-a	3fg-a	ft-a	reb	pf	pts	a	to	bk	s	min
Merrill, Debbie	*	9-18	0-0	1-3	4-5-9	5	19	2	1	2	2	32
Sharp, K.B.	*	1-3	0-1	5-7	0-2-2	1	7	2	3	0	3	40
Young, Brittani	*	0-1	0-0	0-0	2-3-5	1	0	2	1	0	1	33
King, Valerie	*	5-15	3-7	2-2	0-3-3	2	15	3	3	0	0	29
Douglass, Tammy	*	5-6	0-0	3-4	2-7-9	3	13	2	3	1	1	23
Dozier, Merelenea		1-5	1-5	0-0	0-0-0	0	3	1	0	0	0	7
Alexander, Carolyn		0-2	0-1	0-0	2-0-2	0	0	1	1	0	0	9
Wilder, Laura		3-6	0-0	2-6	5-3-8	0	8	1	2	0	1	23
Knoch, Leslie		0-2	0-2	0-0	0-0-0	0	0	1	0	0	0	4
TEAM					0-1-1			1				
Totals.....		24-58	4-16	13-22	39	12	65	15	15	3	8	200

Deadball Rebounds: 3
FG%: 1st: 12-33 (36.4) 2nd: 12-25 (48.0) Game: 24-58 (41.4)
3-FG%: 1st: 2-10 (20.0) 2nd: 2-6 (33.3) Game: 4-16 (25.0)
FT%: 1st: 6-10 (60.0) 2nd: 7-12 (58.3) Game: 13-22 (59.1)

MIDDLE TENNESSEE (1-2)

Player		fg-a	3fg-a	ft-a	reb	pf	pts	a	to	bk	s	min
McClinic, Keisha	*	2-6	0-1	0-0	2-5-7	2	4	4	0	0	4	25
Penttila, Paula	*	1-3	1-2	1-2	0-3-3	1	4	4	2	1	0	33
Holmes, Patrice	*	2-3	1-1	1-2	0-1-1	1	6	0	2	0	2	23
Thomatis, Jamie	*	8-14	2-4	0-0	0-1-1	4	18	1	5	0	3	24
Aluka, Joanne	*	2-6	0-0	6-8	2-4-6	2	10	0	2	0	1	22
Gray, Ciara		0-0	0-0	0-0	0-0-0	0	0	0	0	0	0	2
McClure, Jessica		1-3	0-0	0-0	0-0-0	2	2	5	2	0	1	24
Justice, Jennifer		1-5	0-0	0-0	0-2-2	0	2	0	0	1	0	10
Fisher, Tiffany		1-2	1-2	0-0	0-2-2	0	3	3	0	1	0	13
Kirby, Eboni		0-1	0-0	0-0	0-2-2	0	0	0	1	0	0	3
Hall, Renee		3-3	0-0	0-0	0-1-1	1	6	0	1	0	1	6
Schlueter, Jessica		4-5	0-0	0-0	1-1-2	1	8	0	0	0	0	15
TEAM					0-1-1							
Totals.....		25-51	5-10	8-12	28	14	63	17	15	3	12	200

Deadball Rebounds: 2
FG%: 1st: 9-23 (39.1) 2nd: 16-28 (57.1) Game: 25-51 (49.0)
3-FG%: 1st: 3-5 (60.0) 2nd: 2-5 (40.0) Game: 5-10 (50.0)
FT%: 1st: 6-8 (75.0) 2nd: 2-4 (50.0) Game: 8-12 (66.7)

Officials: Ron Swofford, Jim Tracy, Reggie Williams
Technical Fouls: Cincinnati Bearcats - None. MT - None.
Attendance: 2270
Halftime Score: Cincinnati 32, MT 27.

EXHIBITION TWO
MT 91, West Alabama 50
November 11, 2001 ● 3 p.m. ● Murfreesboro, Tenn.

WEST ALABAMA

Player		fg-a	3fg-a	ft-a	reb	pf	pts	a	to	bk	s	min
Hearn, Thelma	*	3-7	0-1	2-4	3-4-7	3	8	1	8	1	2	32
Cooper, Kim	*	3-7	0-0	0-2	3-4-7	1	6	0	2	1	2	26
Pete, CaMeshia	*	4-6	0-0	0-0	4-3-7	2	8	1	2	2	2	26
Jones, Nikki	*	0-5	0-1	0-2	0-3-3	4	0	0	2	0	1	17
Weber, Lori	*	5-11	1-3	2-2	0-0-0	2	13	2	4	0	1	25
Largen, Briget		0-0	0-0	0-0	0-0-0	0	0	0	0	0	0	2
Park, Kala		0-0	0-0	0-0	0-0-0	3	0	0	1	0	0	8
Barnes, Heidi		1-3	0-0	0-2	1-1-2	1	2	0	1	0	0	14
Goodwin, Jennifer		0-1	0-0	0-0	0-0-0	0	0	0	1	0	0	3
King, Summer		0-0	0-0	0-0	0-0-0	1	0	0	1	0	0	6
Evans, Tausha		2-9	0-2	5-7	1-0-1	3	9	2	6	0	4	28
Raiford, Fran		0-0	0-0	0-0	0-0-0	0	0	0	1	0	0	7
Stovall, Sally		1-1	0-0	2-3	0-1-1	2	4	0	0	0	1	6
TEAM					3-1-4							
Totals.....		19-50	1-7	11-22	32	22	50	6	29	4	13	200

Deadball Rebounds: 3
FG%: 1st: 12-31 (38.7) [redacted]
[redacted] 1st: 0-3 (0.0) [redacted]
[redacted] 1st: 6-13 (46[redacted]

[redacted]LE TENNES[redacted]

[redacted]ic, Keisha *
[redacted]re, Jessica *
[redacted]s, Patrice *
[redacted]tis, Jamie *
[redacted] Joanne *
[redacted] Ciara
[redacted]a, Paula
[redacted], Jennifer
[redacted]inen, Mia
[redacted] Tiffany
[redacted] Eboni
[redacted]enee
[redacted]ter, Jessica
[redacted]
[redacted]..... [redacted]
[redacted]all Rebounds: [redacted]
[redacted] 1st: 11-25 ([redacted]
[redacted] 1st: 3-10 ([redacted]
[redacted] 1st: 12-14 ([redacted]

[redacted]ls: Wilson Rose[redacted]nd, [redacted] Kessler, [redacted]
[redacted]ical Fouls: Wes[redacted]abama - No[redacted] MT [redacted]on
[redacted]ance: 284
[redacted]e Score: MT 3[redacted]es[redacted]am[redacted]0.

GAME TWO
#16 Georgia 77, MT 72 (OT)
November 20, 2001 ● 7 p.m. ET ● Athens, Ga.

MIDDLE TENNESSEE (1-1)

Player		fg-a	3fg-a	ft-a	reb	pf	pts	a	to	bk	s	min
McClinic, Keisha	*	1-13	1-7	1-2	5-4-9	2	4	2	3	0	3	41
McClure, Jessica	*	1-3	0-0	0-0	1-0-1	2	2	3	1	0	0	14
Holmes, Patrice	*	10-20	2-9	1-1	3-6-9	1	23	2	3	0	1	40
Thomatis, Jamie	*	7-12	2-4	8-10	0-3-3	2	24	4	7	1	1	41
Aluka, Joanne	*	3-9	0-0	2-5	4-6-10	2	8	1	4	1	2	38
Penttila, Paula		3-8	1-6	2-2	1-1-2	3	9	2	3	0	0	37
Justice, Jennifer		1-2	0-0	0-0	0-2-2	3	2	0	1	2	0	11
Fisher, Tiffany		0-0	0-0	0-0	1-0-1	0	0	1	1	0	0	3
TEAM					3-3-6				1			
Totals.....		26-67	6-26	14-20	43	15	72	15	24	4	7	225

Deadball Rebounds: 3
FG%: 1st: 10-32 (31.3) 2nd: 12-29 (41.4) OT: 4-6 (66.7) Game: 26-67 (38.8)
3-FG%: 1st: 3-9 (33.3) 2nd: 2-14 (14.3) OT: 1-3 (33.3) Game: 6-26 (23.1)
FT%: 1st: 7-10 (70.0) 2nd: 6-8 (75.0) OT: 1-2 (50.0) Game: 14-20 (70.0)

#16 GEORGIA (2-0)

[redacted]

GAME FOUR
MT 78, Austin Peay 69
November 27, 2001 ● 7 p.m. ● Clarksville, Tenn.

MIDDLE TENNESSEE (2-2)

Player		fg-a	3fg-a	ft-a	reb	pf	pts	a	to	bk	s	min
Holmes, Patrice	*	1-3	1-2	3-4	0-5-5	5	6	1	1	2	0	18
Thomatis, Jamie	*	4-5	1-2	4-4	0-3-3	3	13	2	3	0	0	18
Aluka, Joanne	*	6-8	0-0	1-2	2-1-3	3	13	2	3	2	1	18
McClinic, Keisha	*	3-7	2-4	5-5	4-0-4	2	13	2	1	0	3	24
Penttila, Paula	*	2-4	1-3	2-2	0-3-3	1	7	6	1	0	3	25
Gray, Ciara		1-2	0-1	1-2	0-0-0	0	3	0	0	1	1	13
McClure, Jessica		0-1	0-0	6-8	1-3-4	2	6	1	3	0	1	16
Justice, Jennifer		2-7	0-0	0-0	0-2-2	1	4	0	1	0	0	12
Parviainen, Mia		0-2	0-2	0-0	0-2-2	1	0	0	0	0	0	7
Fisher, Tiffany		1-3	0-1	0-0	0-3-3	0	2	0	3	1	0	19
Kirby, Eboni		0-0	0-0	0-0	0-0-0	0	0	0	0	0	0	5
Hall, Renee		2-4	0-0	2-2	2-3-5	3	6	0	2	0	0	13
Schlueter, Jessica		2-3	0-0	1-4	1-2-3	2	5	1	1	0	0	12
TEAM					0-2-2							
Totals.....		24-49	5-15	25-33	39	23	78	15	19	6	9	200

Deadball Rebounds: 4
FG%: 1st: 13-29 (44.8) [redacted]
[redacted] 1st: 4-12 (33[redacted]
[redacted] 1st: 3-4 (75.0[redacted]

[redacted]IN PEAY (2-[redacted]

[redacted]ead, Brooke *
[redacted]Jessica *
[redacted], Gerlonda *
[redacted]z, Kelly *
[redacted] Paige *
[redacted] Cassandra
[redacted]rd, Tiffany
[redacted] Gina
[redacted]an, Ashley
[redacted], Tanesha
[redacted]
[redacted]..... [redacted]
[redacted]all Rebounds: [redacted]
[redacted] 1st: 7-27 ([redacted]
[redacted] 1st: 2-8 (25.0[redacted]
[redacted] 1st: 6-8 (75.0[redacted]

[redacted]ls: Jay Asher, [redacted]
[redacted]ical Fouls: MT - [redacted]ne. [redacted]in [redacted]y - [redacted]e.
[redacted]ance: 400
[redacted]e Score: MT 3[redacted]ust[redacted]ay [redacted]

2001-02 BOX SCORES

GAME FIVE
MT 74, Ole Miss 64
December 1, 2001 ● 2 p.m. ● Murfreesboro, Tenn.

OLE MISS (4-2)

Player		fg-a	3fg-a	ft-a	reb	pf	pts	a	to	bk	s	min
Wright, Sherika	*	6-15	0-0	1-2	2-2-4	4	13	8	6	0	2	34
Kelly, Ally	*	4-10	2-6	3-4	0-3-3	3	13	2	3	0	3	35
Kirk, Von	*	3-7	1-4	0-0	1-1-2	3	7	1	2	0	1	27
Watts, Amber	*	1-2	0-0	0-0	1-1-2	2	2	0	1	0	0	14
Inmon, Tywanna	*	3-8	2-3	1-1	0-6-6	4	9	2	2	0	2	21
Gist, Tenisha		0-2	0-1	2-2	0-1-1	0	2	0	0	0	0	9
Brown, Carletta		0-0	0-0	0-0	0-0-0	0	0	0	1	0	0	6
Moton, TaShondrea		0-1	0-1	0-0	0-1-1	1	0	0	0	0	0	5
Madewell, Kayla		2-8	2-7	0-0	1-6-7	0	6	0	1	0	0	14
Henley, Leah		1-2	1-2	0-0	0-2-2	1	3	1	0	0	0	9
Jackson, Saundra		4-7	0-0	1-1	1-4-5	2	9	0	5	1	1	26
TEAM					2-2-4				1			
Totals.....		24-62	8-24	8-10	37	20	64	14	22	1	9	200

Deadball Rebounds: 2

FG%:	1st: 14-28 (50.0)	2nd: 10-34 (29.4)	Game: 24-62 (38.7)
3-FG%:	1st: 5-9 (55.6)	2nd: 3-15 (20.0)	Game: 8-24 (33.3)
FT%:	1st: 4-5 (80.0)	2nd: 4-5 (80.0)	Game: 8-10 (80.0)

MIDDLE TENNESSEE (3-2)

Player		fg-a	3fg-a	ft-a	reb	pf	pts	a	to	bk	s	min
McClinic, Keisha	*	1-5	0-2	0-0	2-2-4	1	2	0	4	0	0	22
Penttila, Paula	*	1-5	1-4	0-0	0-3-3	3	3	1	6	0	1	25
Holmes, Patrice	*	3-12	0-3	0-1	1-3-4	4	6	3	1	0	1	27
Thomatis, Jamie	*	9-18	3-7	10-10	2-8-10	0	31	2	1	1	2	34
Aluka, Joanne	*	6-10	0-0	4-4	1-4-5	3	16	1	1	0	0	31
McClure, Jessica		2-4	0-0	3-4	1-4-5	0	7	3	1	0	1	30
Justice, Jennifer		2-3	0-0	0-0	1-1-2	0	4	0	0	0	0	11
Parviainen, Mia		1-4	1-3	0-1	0-1-1	1	3	0	0	0	1	14
Fisher, Tiffany		0-0	0-0	0-0	0-0-0	0	0	0	1	0	0	2
Schlueter, Jessica		1-1	0-0	0-0	1-0-1	0	2	0	0	0	0	4
TEAM					0-4-4				1			
Totals.....		26-62	5-19	17-20	39	12	74	10	16	1	6	200

Deadball Rebounds: 1

FG%:	1st: 14-32 (43.8)	2nd: 12-30 (40.0)	Game: 26-62 (41.9)
3-FG%:	1st: 3-9 (33.3)	2nd: 2-10 (20.0)	Game: 5-19 (26.3)
FT%:	1st: 3-4 (75.0)	2nd: 14-16 (87.5)	Game: 17-20 (85.0)

Officials: Robert Rodriguez, Tony Brewer, Robin Orr
Technical Fouls: Ole Miss - None. MT - None.
Attendance: 652
Halftime Score: Ole Miss 37, MT 34.

GAME SEVEN
Tennessee Tech 68, MT 64 (OT)
December 9, 2001 ● 2 p.m. ● Murfreesboro, Tenn.

TENNESSEE TECH (5-3)

Player		fg-a	3fg-a	ft-a	reb	pf	pts	a	to	bk	s	min
Bird, Leah	*	6-14	1-3	4-4	3-7-10	1	17	0	0	0	2	41
Garrett, Misty	*	4-8	1-5	1-2	2-1-3	2	10	2	4	0	2	37
Wilhelm, Jennifer	*	4-9	4-5	2-2	0-6-6	3	14	2	1	0	3	39
Clark, Allison	*	3-10	2-6	1-2	0-2-2	1	9	1	1	0	1	43
Holt, Janet	*	4-12	2-3	3-5	4-6-10	2	13	6	1	1	3	44
Alexander, Tynisha		1-2	0-0	0-0	0-0-0	0	2	1	0	0	0	12
Hartsfield, Wendi		0-2	0-0	0-0	0-0-0	0	0	0	1	0	0	4
York, Molly		0-0	0-0	0-0	0-1-1	0	0	0	0	0	0	1
Brown, Andrea		1-5	1-5	0-0	1-0-1	1	3	0	0	0	0	4
TEAM					6-2-8				2			
Totals.....		23-62	11-27	11-15	41	10	68	12	10	1	11	225

Deadball Rebounds: 1

FG%:	1st: 10-28 (35.7)	2nd: 10-28 (35.7)	OT: 3-6 (50.0)	Game: 23-62 (37.1)
3-FG%:	1st: 2-7 (28.6)	2nd: 6-15 (40.0)	OT: 3-5 (60.0)	Game: 11-27 (37.1)
FT%:	1st: 4-5 (80.0)	2nd: 2-4 (50.0)	OT: 5-6 (83.3)	Game: 11-15 (73.3)

MIDDLE TENNESSEE (4-3)

Player		fg-a	3fg-a	ft-a	reb	pf	pts	a	to	bk	s	min
McClinic, Keisha	*	5-12	2-7	0-0	3-4-7	3	12	3	1	1	1	37
Penttila, Paula	*	3-9	2-7	0-0	1-2-3	2	8	5	2	0	1	43
Holmes, Patrice	*	3-9	2-6	0-0	5-4-9	2	8	0	2	1	0	20
Thomatis, Jamie	*	7-16	1-4	0-3	6-4-10	4	15	1	5	2	0	35
Aluka, Joanne	*	3-10	1-1	1-1	3-1-4	1	8	1	2	1	0	29
McClure, Jessica		1-5	1-2	1-2	0-5-5	2	4	5	3	0	0	26
Justice, Jennifer		2-3	0-0	0-0	1-3-4	2	4	1	1	1	0	17
Parviainen, Mia		1-2	1-2	0-0	0-0-0	0	3	0	1	0	0	10
Schlueter, Jessica		1-2	0-0	0-0	0-1-2	0	2	0	2	0	0	8
TEAM					1-2-3				1			
Totals.....		26-68	10-29	2-6	46	16	64	16	20	6	2	225

Deadball Rebounds: 1

FG%:	1st: 10-30 (33.3)	2nd: 12-26 (46.2)	OT: 4-12 (33.3)	Game: 26-68 (38.2)
3-FG%:	1st: 4-13 (30.8)	2nd: 4-9 (44.4)	OT: 2-7 (28.6)	Game: 10-29 (34.5)
FT%:	1st: 1-5 (20.0)	2nd: 1-1 (100.0)	OT: 0-0 (0.0)	Game: 2-6 (33.3)

Officials: Jon Stigliano, Mary Day, Keith Summer
Technical Fouls: Tennessee Tech - None. MT - None.
Attendance: 898
Halftime Score: Tennessee Tech 26, MT 25.

GAME NINE
Kansas State 54, MT 53
December 17, 2001 ● 7 p.m. ● Murfreesboro, Tenn.

KANSAS STATE (9-1)

Player		fg-a	3fg-a	ft-a	reb	pf	pts	a	to	bk	s	min
Ohlde, Nicole	*	6-10	0-0	2-3	0-6-6	2	14	1	9	5	1	37
Koehn, Laurie	*	7-17	3-11	0-0	0-6-6	1	17	2	3	0	2	40
Domenico, Chelsea	*	0-1	0-1	0-1	0-2-2	2	0	1	4	0	4	24
Mahoney, Megan	*	2-3	1-1	0-0	0-3-3	1	5	2	4	0	3	23
Wecker, Kendra	*	3-7	0-1	6-7	1-5-6	4	12	2	2	0	1	30
Armstrong, Andrea		0-1	0-1	0-0	0-1-1	0	0	0	0	0	0	2
Booker, Shalondra		1-1	0-0	0-0	0-0-0	1	2	0	0	0	0	7
Rethman, Kristin		0-2	0-2	0-1	0-0-0	1	0	1	0	0	0	18
Hanson, Kari		0-1	0-1	0-0	1-1-2	0	0	2	1	0	0	7
Madden, Brie		2-4	0-0	0-0	1-5-6	2	4	0	0	2	0	12
TEAM					2-1-3							
Totals.....		21-47	4-18	8-12	35	14	54	11	23	7	11	200

Deadball Rebounds: 1

FG%:	1st: 10-27 (37.0)	2nd: 11-20 (55.0)	Game: 21-47 (44.7)
3-FG%:	1st: 1-11 (9.1)	2nd: 3-7 (42.9)	Game: 4-18 (22.2)
FT%:	1st: 3-4 (75.0)	2nd: 5-8 (62.5)	Game: 8-12 (66.7)

MIDDLE TENNESSEE (5-4)

Player		fg-a	3fg-a	ft-a	reb	pf	pts	a	to	bk	s	min
McClinic, Keisha	*	3-9	2-5	4-4	4-1-5	2	12	1	2	0	2	35
Penttila, Paula	*	3-10	1-6	1-1	0-2-2	1	8	1	1	0	0	34
Justice, Jennifer	*	1-6	0-0	0-0	0-4-4	1	2	0	2	0	4	26
Holmes, Patrice	*	4-12	0-2	4-4	4-2-6	4	12	3	3	0	1	29
Thomatis, Jamie	*	6-15	1-4	2-2	5-5-10	2	15	1	4	0	2	29
Gray, Ciara		0-0	0-0	0-0	0-1-1	1	0	0	0	0	0	4
McClure, Jessica		1-4	0-1	1-2	0-2-2	2	3	1	4	0	0	19
Schlueter, Jessica		0-3	0-0	0-0	0-2-2	0	0	0	0	1	0	5
Aluka, Joanne		0-3	0-0	1-2	1-3-4	0	1	0	0	0	0	19
TEAM					1-2-3				1			
Totals.....		18-62	4-18	13-15	39	13	53	7	17	1	9	200

Deadball Rebounds: 1

FG%:	1st: 11-35 (31.4)	2nd: 7-27 (25.9)	Game: 18-62 (29.0)
3-FG%:	1st: 2-9 (22.2)	2nd: 2-9 (22.2)	Game: 4-18 (22.2)
FT%:	1st: 4-5 (80.0)	2nd: 9-10 (90.0)	Game: 13-15 (86.7)

Officials: Bernard Scott, Mary Day, Keith Summer
Technical Fouls: Kansas State - None. MT - None.
Attendance: 586
Halftime Score: MT 28, Kansas State 24.

GAME SIX
MT 73, UT Martin 55
December 5, 2001 ● 7 p.m. ● Murfreesboro, Tenn.

UT MARTIN (1-6)

Player		fg-a	3fg-a	ft-a	reb	pf	pts	a	to	bk	s	min
Webb, Tracy	*	1-4	0-0	0-1	3-0-3	2	2	2	1	0	1	27
Barker, T.J.	*	2-2	2-2	2-2	1-0-1	3	8	1	5	0	1	22
Watson, Amy	*	6-13	1-2	2-2	1-2-3	1	15	2	7	0	3	29
Lannom, Jenny	*	2-6	0-0	2-2	0-1-1	4	6	0	2	0	1	24
Pendleton, Kelly	*	2-6	1-3	2-2	1-3-4	2	7	4	1	0	3	29
Page, Danielle		0-5	0-3	0-0	0-0-0	2	0	0	1	0	1	18
Brundige, Tiffany		0-1	0-1	0-0	0-0-0	1	0	0	1	0	1	3
Dunning, Erika		2-4	1-2	0-0	1-0-1	2	5	0	0	0	2	12
Morrow, LaShanta		3-5	0-0	0-3	2-0-2	3	6	0	1	0	0	11
Miller, Jody		2-4	1-1	1-2	0-0-0	2	6	0	4	1	6	15
Morgan, Randi		0-0	0-0	0-0	0-1-1	0	0	0	0	0	0	3
Young, Julie		0-0	0-0	0-0	0-1-1	1	0	1	0	0	0	7
TEAM					3-3-6							
Totals.....		20-50	6-14	9-14	23	23	55	10	23	1	19	200

Deadball Rebounds: 0

FG%:	1st: 11-23 (47.8)	2nd: 9-27 (33.3)	Game: 20-50 (40.0)
3-FG%:	1st: 2-6 (33.3)	2nd: 4-8 (50.0)	Game: 6-14 (42.9)
[redacted]	1st: 0-0 (0.0)	[redacted]	[redacted]

[redacted]

MIDDLE TENNESSEE (5-5)

Player		fg-a	3fg-a	ft-a	reb	pf	pts	a	to	bk	s	min
[redacted]												

[redacted]

GAME EIGHT
MT 75, Lipscomb 63
December 14, 2001 ● 7 p.m. ● Nashville, Tenn.

MIDDLE TENNESSEE (5-3)

Player		fg-a	3fg-a	ft-a	reb	pf	pts	a	to	bk	s	min
McClinic, Keisha	*	6-9	0-1	1-4	2-2-4	0	13	1	2	0	1	25
Penttila, Paula	*	3-5	3-4	0-0	0-2-2	1	9	2	7	0	2	22
Justice, Jennifer	*	6-10	0-0	3-5	2-5-7	0	15	6	5	2	3	31
Holmes, Patrice	*	2-2	0-0	2-2	1-7-8	1	6	2	3	2	0	20
Thomatis, Jamie	*	9-11	1-2	0-0	2-1-3	2	19	1	1	2	3	29
Gray, Ciara		1-1	1-1	0-0	0-1-1	0	3	0	2	0	0	13
McClure, Jessica		0-2	0-0	2-3	1-5-6	2	2	2	3	1	0	18
Parviainen, Mia		0-3	0-2	0-0	0-3-3	0	0	1	2	2	0	12
Fisher, Tiffany		1-1	0-0	1-3	0-0-0	1	3	1	1	0	0	10
Kirby, Eboni		0-0	0-0	0-0	0-1-1	2	0	0	1	0	0	2
Hall, Renee		1-2	0-0	1-2	0-0-0	3	3	0	1	0	0	4
Schlueter, Jessica		1-3	0-0	0-0	0-1-1	2	2	0	2	1	1	14
TEAM					0-1-1							
Totals.....		30-49	5-10	10-19	37	14	75	16	30	10	10	200

Deadball Rebounds: 11

FG%:	1st: 15-24 (62.5)	2nd: 15-25 (60.0)	Game: 30-49 (61.2)
3-FG%:	1st: 3-6 (50.0)	2nd: 2-4 (50.0)	Game: 5-10 (50.0)
[redacted]	1st: 4-8 (50.0)	[redacted]	[redacted]

[redacted]

GAME TEN
Houston 75, MT 63
December 20, 2001 ● 7 p.m. ● Murfreesboro, Tenn.

HOUSTON (8-2)

Player		fg-a	3fg-a	ft-a	reb	pf	pts	a	to	bk	s	min
Muoneke, Valerie	*	4-10	0-0	0-0	2-4-6	4	8	0	1	1	1	25
Bush, Shondra	*	5-14	0-2	3-3	0-2-2	2	13	4	3	1	6	35
Jones, Chandi	*	10-16	2-4	0-1	0-6-6	2	22	1	5	0	0	40
Curl, Angela	*	1-8	1-3	2-2	0-1-1	2	5	1	3	0	1	29
Oliver, Nicole	*	4-7	0-0	1-1	3-7-10	2	9	1	5	1	2	40
Pastner, Courtney		4-4	4-4	0-0	0-2-2	1	12	3	3	0	0	18
Harris, Kiemona		3-4	0-0	0-0	3-0-3	0	6	0	2	0	0	13
TEAM					3-3-6							
Totals.....		31-63	7-13	6-7	36	13	75	10	22	3	10	200

Deadball Rebounds: 0

FG%:	1st: 18-33 (54.5)	2nd: 13-30 (43.3)	Game: 31-63 (49.2)
3-FG%:	1st: 3-4 (75.0)	2nd: 4-9 (44.4)	Game: 7-13 (53.8)
FT%:	1st: 1-2 (50.0)	2nd: 5-5 (100.0)	Game: 6-7 (85.7)

MIDDLE TENNESSEE (5-5)

Player		fg-a	3fg-a	ft-a	reb	pf	pts	a	to	bk	s	min
[redacted]												

[redacted]

2001-02 BOX SCORES

GAME ELEVEN

MT 68, Xavier 60

December 23, 2001 ● 2 p.m. ET ● Cincinnati, Ohio

MIDDLE TENNESSEE (6-5)

Player		fg-a	3fg-a	ft-a	reb	pf	pts	a	to	bk	s	min
Penttila, Paula	*	0-5	0-4	0-0	0-1-1	0	0	3	1	0	0	39
McClure, Jessica	*	3-7	0-0	1-3	1-5-6	2	7	3	5	0	2	32
Holmes, Patrice	*	10-14	2-4	1-2	2-6-8	1	23	3	4	0	2	31
Justice, Jennifer	*	2-7	0-0	0-0	1-1-2	4	4	1	1	2	0	24
Thomatis, Jamie	*	5-14	2-3	8-8	1-5-6	3	20	5	2	0	4	29
Gray, Ciara		1-2	1-2	0-0	0-0-0	0	3	0	1	0	0	6
Parviainen, Mia		2-3	1-2	0-0	2-0-2	0	5	0	1	0	0	11
Hall, Renee		1-1	0-0	0-0	1-0-1	1	2	0	1	0	0	5
Schlueter, Jessica		0-0	0-0	0-0	0-0-0	0	0	0	0	1	0	5
Aluka, Joanne		2-4	0-1	0-0	0-0-0	2	4	2	2	0	0	18
TEAM					2-2-4							
Totals.....		26-57	6-16	10-13	30	13	68	17	18	3	8	200

Deadball Rebounds: 0

FG%:	1st: 11-23 (47.8)	2nd: 15-34 (44.1)	Game: 26-57 (45.6)
3-FG%:	1st: 4-9 (44.4)	2nd: 2-7 (28.6)	Game: 6-16 (37.5)
FT%:	1st: 3-4 (75.0)	2nd: 7-9 (77.8)	Game: 10-13 (76.9)

XAVIER (4-7)

Player		fg-a	3fg-a	ft-a	reb	pf	pts	a	to	bk	s	min
Kreager, Kate	*	4-6	0-0	0-0	2-5-7	4	8	2	4	0	0	19
Henderson, Alexis	*	5-13	0-0	3-7	4-3-7	1	13	0	1	0	0	37
Waugh, Amy	*	6-9	3-6	5-5	0-4-4	3	20	3	4	0	3	36
Piipari, Reetta	*	5-14	1-7	0-0	1-4-5	2	11	3	6	0	1	37
Bell, Shavon	*	1-5	0-2	0-0	3-4-7	1	2	3	2	0	6	26
Cuncic, Ashleigh		1-4	1-3	0-0	1-0-1	1	3	1	0	0	0	20
Yukes, Colleen		0-0	0-0	0-0	0-0-0	0	0	1	0	0	3	
Wells, Nikki		0-0	0-0	1-2	0-1-1	0	1	0	0	0	0	2
Sarajlija, Aida		1-2	0-0	0-0	0-0-0	1	2	0	3	1	0	20
TEAM					1-2-3							
Totals.....		23-53	5-18	9-14	35	13	60	12	21	1	10	200

Deadball Rebounds: 4

FG%:	1st: 12-24 (50.0)	2nd: 11-29 (37.9)	Game: 23-53 (43.4)
3-FG%:	1st: 4-9 (44.4)	2nd: 1-9 (11.1)	Game: 5-18 (27.8)
FT%:	1st: 6-9 (66.7)	2nd: 3-5 (60.0)	Game: 9-14 (64.3)

Officials: Dennis DeMayo, Lisa Mattingly, Bev Roberts
Technical Fouls: Middle Tennessee - None. Xavier - None.
Attendance: 1213
Halftime Score: Xavier 34, MT 29.

GAME THIRTEEN

MT 82, Memphis 80 (OT)

January 2, 2002 ● 5 p.m. ● Memphis, Tenn.

MIDDLE TENNESSEE (8-5)

Player		fg-a	3fg-a	ft-a	reb	pf	pts	a	to	bk	s	min
McClinic, Keisha	*	2-4	2-3	0-0	0-0-0	0	6	2	3	0	2	30
Penttila, Paula	*	0-2	0-1	0-0	1-1-2	0	0	2	3	0	0	20
Holmes, Patrice	*	5-8	1-3	1-1	1-1-2	1	12	3	3	1	1	29
Thomatis, Jamie	*	6-13	0-2	4-4	2-3-5	3	16	2	5	1	4	39
Aluka, Joanne	*	3-6	0-0	8-10	1-3-4	3	14	1	1	0	1	36
McClure, Jessica		2-5	0-0	4-4	0-3-3	4	8	3	4	0	2	29
Justice, Jennifer		3-3	0-0	1-2	1-1-2	4	7	1	5	0	0	15
Parviainen, Mia		0-0	0-0	0-0	0-0-0	0	0	0	1	0	0	0
Fisher, Tiffany		6-12	5-8	2-4	4-3-7	1	19	2	1	0	1	27
Kirby, Eboni		0-0	0-0	0-0	0-0-0	0	0	0	0	0	0	0+
TEAM					3-3-6				1			
Totals.....		27-53	8-17	20-25	31	16	82	16	27	2	11	225

Deadball Rebounds: 2

FG%:	1st: 15-27 (55.6)	2nd: 11-24 (45.8)	Game: 27-53 (50.9)
3-FG%:	1st: 6-12 (50.0)	2nd: 2-5 (40.0)	Game: 8-17 (47.1)
FT%:	1st: 3-4 (75.0)	2nd: 10-13 (76.9)	Game: 20-25 (80.0)

Swilley, Princess	*	3-6	0-0	0-1	0-0-0	2	6	3	1	0	1	19
Kelly, Ally	*	1-1	1-1	0-1	0-3-3	2	3	5	5	0	7	39
Watts, Amber	*	2-7	0-3	0-0	3-2-5	4	4	8	6	0	1	38
Abraham, Melissa	*	6-9	0-0	0-0	8-4-12	4	12	1	2	3	4	24
Hamp, Shannon	*	11-17	0-0	4-7	1-1-2	3	26	1	5	0	1	34
Crawford, Victoria		2-4	1-2	0-0	0-0-0	2	5	0	2	0	1	10
Cansdale, Elizabeth		4-7	1-2	1-2	1-2-3	1	10	1	1	0	0	20
Brown, Carletta		1-2	0-1	0-0	1-0-1	0	2	0	0	0	0	5
Rogers, Tamika		2-6	0-2	3-4	0-0-0	0	7	4	1	0	2	23
Moton, TaShondrea		0-0	0-0	0-0	0-0-0	0	0	0	0	0	0	2
Hart, Kaneshi		2-2	0-0	1-2	0-0-0	1	5	0	0	0	0	11
TEAM					1-1-2							
Totals.....		34-61	3-11	9-17	28	19	80	23	23	3	17	225

Deadball Rebounds: 5

FG%:	1st: 15-25 (60.0)	2nd: 16-29 (55.2)	Game: 34-61 (55.7)
3-FG%:	1st: 2-6 (33.3)	2nd: 1-4 (25.0)	Game: 3-11 (27.3)
FT%:	1st: 6-8 (75.0)	2nd: 2-6 (33.3)	Game: 9-17 (52.9)

Officials: Connie Pardue, Bill Franklin, Don Williams
Technical Fouls: MT - None. Memphis - None.
Attendance: 1424
Halftime Score: MT 39, Memphis 38.

GAME FIFTEEN

New Mexico ST 88, MT 67

January 10, 2002 ● 8 p.m. ● Las Cruces, NM

MIDDLE TENNESSEE (8-7, 1-3 SBC)

Player		fg-a	3fg-a	ft-a	reb	pf	pts	a	to	bk	s	min
MCCLINIC, Keisha*	1-8	0-2	0-0	2-4-6	2	2	2	1	0	1	26	
PENTTILA, Paula	*	2-8	2-6	1-2	1-3-4	3	7	1	2	0	0	34
HOLMES, Patrice	*	2-10	0-7	0-0	1-2-3	2	4	4	1	0	2	23
THOMATIS, Jamie	*	8-11	1-1	2-5	5-2-7	3	19	6	3	0	0	25
ALUKA, Joanne	*	1-2	0-0	0-0	0-1-1	0	2	1	0	0	0	4
GRAY, Ciara		0-1	0-1	0-0	0-0-0	0	0	1	1	0	0	4
MCCLURE, Jessica		1-3	1-1	0-0	0-0-0	2	3	1	0	0	1	13
JUSTICE, Jennifer		0-2	0-0	1-2	1-1-2	1	1	0	1	0	0	6
PARVIAINEN, Mia		7-10	1-3	0-1	0-3-3	0	15	0	4	4	0	25
FISHER, Tiffany		4-6	2-4	0-0	3-3-6	0	10	1	3	0	1	20
KIRBY, Eboni		0-2	0-0	2-2	0-0-0	0	2	1	1	0	0	9
HALL, Renee		1-5	0-0	0-0	2-1-3	1	2	0	2	0	0	10
SCHLUETER, Jess		0-0	0-0	0-0	0-0-0	0	0	0	0	0	0	1
TEAM								2		2		
Totals.....		27-68	7-25	6-12	17-20-37	14	67	18	19	4	5	200

Deadball Rebounds: 4

FG%:	1st: 15-32 (46.9)	2nd: 12-36 (33.3)	Game: 27-68 (39.7)
3-FG%:	1st: 3-10 (30.0)	2nd: 4-15 (26.7)	Game: 7-25 (28.0)
FT%:	1st: 2-2 (100.0)	2nd: 4-10 (40.0)	Game: 6-12 (50.0)

New Mexico State (8-7, 3-2 SBC)

Player		fg-a	3fg-a	ft-a	reb	pf	pts	a	to	bk	s	min
MAYNES, Melanie	*	3-8	1-2	0-0	3-2-5	1	7	1	5	0	1	33
MOORE, Princess*	5-9	0-1	8-10	0-5-5	3	18	6	2	0	0	31	
SANCHEZ, Mari	*	3-4	2-3	0-0	0-3-3	2	8	5	1	0	2	37
CLIFT, Amanda	*	0-0	00	0-0	0-0-0	0	0	0	0	0	0	3
ARVIZU, Darci	*	3-5	1-1	0-0	0-2-2	3	7	0	2	0	0	22
TOMPKINS,Mic		1-3	0-1	0-0	0-0-0	0	2	0	1	0	0	3
STOJKOVIC, Ivana		5-7	0-0	1-2	2-3-5	2	11	1	3	1	2	25
DIMITROVA, Jenia		6-8	6-7	0-0	0-2-2	0	18	2	2	0	1	13
GARRETT, Sinna		6-11	3-7	2-2	2-3-5	2	17	7	2	1	2	33
DICKSON, Kristy		0-0	0-0	0-0	0-0-0	0	0	0	0	1	0	0
TEAM									4	4		
Totals.....		32-55	13-22	11-14	7-24-31	13	88	22	18	3	8	200

Deadball Rebounds: 4

FG%:	1st: 15-25 (60.0)	2nd: 17-30 (56.7)	Game: 32-55 (58.2)
3-FG%:	1st: 4-7 (57.1)	2nd: 9-15 (60.0)	Game: 13-22 (59.1)
FT%:	1st: 6-7 (85.7.0)	2nd: 5-7 (71.4.0)	Game: 11-14 (78.6)

Score by Periods	1st	2nd	Total
Middle Tennessee	35	32	67
New Mexico State	40	48	88

13 three pointers made by NMSU a school record

GAME TWELVE

MT 77, New Orleans 54

December 29, 2001 ● 1 p.m. ● Murfreesboro, Tenn.

NEW ORLEANS (3-9, 0-1)

Player		fg-a	3fg-a	ft-a	reb	pf	pts	a	to	bk	s	min
Tyler, Jamie	*	1-3	0-0	0-0	0-1-1	3	2	1	1	0	1	18
White, Yolanda	*	6-13	2-5	2-3	5-4-9	4	16	2	2	0	3	35
Adams, Amanda	*	1-2	0-0	0-0	0-1-1	1	2	1	7	0	0	15
Dunham, Jessica	*	1-11	0-5	0-0	2-6-8	2	2	1	1	0	0	28
Markey, Joevone	*	3-7	0-0	0-0	3-2-5	4	6	0	0	1	1	20
Smiri, Jasmine		4-9	2-6	0-0	0-1-1	2	10	0	2	0	0	15
Ruddy, Lora		0-0	0-0	4-5	0-5-5	1	4	3	3	1	0	22
Griffee, Susan		5-6	2-2	0-0	1-5-6	0	12	3	3	0	0	25
Campbell, Kim		0-0	0-0	0-0	0-0-0	0	0	0	1	0	1	6
Schlief, Kimberly		0-3	0-0	0-1	1-0-1	0	0	0	0	0	0	14
Tommaney, Cathy		0-2	0-0	0-0	0-0-0	0	0	0	1	0	0	2
TEAM					1-2-3				2			
Totals.....		21-56	6-18	6-9	40	17	54	11	23	2	6	200

Deadball Rebounds: 0

FG%:	1st: 11-27 (40.7)	2nd: 10-29 (34.5)	Game: 21-56 (37.5)
3-FG%:	1st: 3-10 (30.0)	2nd: 3-8 (37.5)	Game: 6-18 (33.3)
FT%:	1st: 2-4 (50.0)	2nd: 4-5 (80.0)	Game: 6-9 (66.7)

[redacted]LE TENNESS[redacted] ([redacted] 1-[redacted]

[redacted]ic, Keisha	*	[redacted]			1[redacted]2							
[redacted]a, Paula	*	[redacted]			0[redacted]4							
[redacted], Jennifer	*	[redacted]			3[redacted]5							
[redacted]s, Patrice	*	[redacted]			5[redacted]8							
[redacted]tis, Jamie	*	[redacted]			2[redacted]6							
[redacted] Ciara					0[redacted]0							
[redacted]re, Jessica					0[redacted]0							
[redacted]inen, Mia					0[redacted]0							
[redacted] Tiffany					0[redacted]1							
[redacted] Eboni					1[redacted]2							
[redacted]enee					0[redacted]1							
[redacted]ter, Jessica					0[redacted]1							
[redacted] Joanne					1[redacted]5							
					1[redacted]8							
[redacted].....	[redacted]	[redacted]2	[redacted]	1[redacted]5	[redacted]	[redacted]	[redacted]	[redacted]	13	[redacted]	[redacted]	17

[redacted]all Rebounds: [redacted]

[redacted]	1st: 10-23 ([redacted]	[redacted]d: [redacted]9 ([redacted]	[redacted]me: [redacted]62 ([redacted]3.5)
[redacted]:	1st: 3-7 (42.[redacted]	[redacted]d: [redacted]5 (20[redacted]	[redacted]me: 6[redacted]2 ([redacted]7.3)
	1st: 10-16 (6[redacted]	[redacted]d: [redacted] (77.[redacted]	[redacted]me: 1[redacted]2 ([redacted]58.0)

[redacted]ls: Jeffrey Stron[redacted]n, [redacted]shi[redacted] Scot[redacted]arnby
[redacted]ical Fouls: New [redacted]ean[redacted]on[redacted] MT - [redacted]ne
[redacted]ance: 308
[redacted]e Score: MT 3[redacted] New [redacted]ans [redacted]

GAME FOURTEEN

FIU 82, MT 72

January 5, 2002 ● 2 p.m. ● Murfreesboro, Tenn.

FLORIDA INTERNATIONAL (12-4, 3-0)

Player		fg-a	3fg-a	ft-a	reb	pf	pts	a	to	bk	s	min
Slavtcheva, G.	*	6-15	2-4	10-14	3-3-6	3	24	2	6	1	0	38
Heller, Anita	*	3-7	0-0	4-4	0-3-3	0	10	5	5	1	2	37
Shafer, Mandy	*	3-7	3-7	0-0	0-3-3	1	9	3	1	0	0	23
Cotton, Cormisha	*	4-18	0-0	10-12	4-7-11	2	18	0	1	0	2	37
Moody, Cheryl	*	4-11	0-1	3-3	6-6-12	4	11	1	2	0	1	39
Cinite, Dace		3-5	0-0	4-4	4-4-8	3	10	1	2	1	3	22
Mesa, Silvia		0-1	0-0	0-0	0-1-1	1	0	0	1	0	0	4
TEAM								1		1		
Totals.....		23-64	5-12	31-37	18-27-45	14	82	12	18	3	8	200

Deadball Rebounds: 3

FG%	1st 10-30 (33.3)	2nd 13-34 (38.2)	Game: 23-64 (35.9)
3-FG%	1st 5-10 (50.0)	2nd 0-2 (0.0)	Game: 5-12 (41.7)
F T %	1st 12-13 (92.3)	2nd19-24 (79.2)	Game: 31-37 (83.8)

Middle Tennessee (8-6,1-1)

Player		fg-a	3fg-a	ft-a	reb	pf	pts	a	to	bk	s	min
[redacted]ic, Keisha	*	[redacted]			2[redacted]6							
[redacted], Jessica	*	[redacted]			2[redacted]4							
[redacted]s, Patrice	*	[redacted]			1[redacted]5							
[redacted]tis, Jamie	*	[redacted]			0[redacted]5							
[redacted], Joanne	*	[redacted]			1[redacted]2							
[redacted]a, Paula					0[redacted]2							
[redacted], Jennifer					0[redacted]1							
[redacted]nen, Mia					0[redacted]0							
[redacted] Tiffany					0[redacted]1							
[redacted]Renee					0[redacted]3							
[redacted]eter, Jessica					0[redacted]2							
					2[redacted]8							
[redacted].....	[redacted]	[redacted]4	[redacted]	1[redacted]	28-[redacted]	[redacted]	34	[redacted]4	[redacted]	20	[redacted]	[redacted]

[redacted]all Rebounds: [redacted]

[redacted]	1st: 17-31 ([redacted]8)	[redacted] 2nd: [redacted]2-33 ([redacted]6.4	[redacted]me: 2[redacted]6 ([redacted]45.3)
[redacted]	1st: 3-8 (37[redacted]	[redacted] 2nd: [redacted]-4 ([redacted]	[redacted]me: 3[redacted]2 ([redacted]5.0)
	1st: 4-5 (8[redacted]	[redacted] 2nd: [redacted]-7 ([redacted]	[redacted]me: 1[redacted]12 ([redacted]917)

[redacted]ls: Jon Stigliano[redacted]elic[redacted]nte[redacted] John[redacted]etcher
[redacted]ical fouls: Flor[redacted]nti[redacted]on[redacted]None. [redacted]Middle [redacted]nnessee - [redacted]ne
[redacted]ance: 602
[redacted]e Score: MT 4[redacted] FIU [redacted]

GAME SIXTEEN

MT 75 , Louisiana-Lafayette 63

January 12, 2002 ● 1 p.m. ● Lafayette, La

Middle Tennessee 9-7, 2-2 SBC

Player		fg-a	3fg-a	ft-a	reb	pf	pts	a	to	bk	s	min
JUSTICE, Jennifer	f	7-10	0-0	5-6	0-2-2	3	19	0	4	0	3	21
PARVIAINEN, Mia	f	2-4	0-0	0-0	0-2-2	2	4	1	5	1	3	16
MCCLINIC, Keisha	g	1-7	0-1	4-4	5-3-8	3	6	1	2	0	2	24
PENTTILA, Paula	g	0-3	0-2	0-0	0-3-3	3	0	4	2	0	1	25
HOLMES, Patrice	g	3-6	1-2	1-2	0-2-2	1	8	1	2	0	0	25
GRAY, Ciara		2-5	1-3	2-3	0-3-3	2	7	0	2	0	1	16
MCCLURE, Jessica		0-0	0-0	0-0	1-1-2	1	0	0	0	0	2	10
FISHER, Tiffany		4-7	2-3	2-2	1-2-3	1	12	0	2	0	0	20
KIRBY, Eboni		2-2	0-0	0-0	0-1-1	1	4	0	2	0	0	11
HALL, Renee		2-3	0-0	1-5	2-0-2	1	5	0	0	0	0	8
THOMATIS, Jamie		4-6	2-2	0-0	0-6-6	2	10	1	3	0	1	20
SCHLUETER, Jessica		0-2	0-0	0-0	1-3-4	1	0	0	0	0	0	4
TEAM								1	1	2		
Totals.....		27-55	6-13	15-22	11-29-40	21	75	8	24	1	13	200

Deadball Rebounds: 4

FG%:	1st: 16-29 (55.2)	2nd: 11-26 (42.3)	Game: 27-55 (49.1)
3-FG%:	1st: 2-5 (40.0)	2nd: 4-8 (60.0)	Game: 6-13 (46.2)
	1st: 7-8 (87.5	[redacted]d: 8[redacted] (57[redacted]	[redacted]me: 1[redacted]22 ([redacted]58.7)

[redacted]ana-Lafayette 5-[redacted]1-5[redacted]

[redacted]Y, Sarah	f	[redacted]		[redacted]	[redacted]3[redacted]8							
[redacted].S, DeLesha	f	[redacted]		[redacted]	[redacted]2[redacted]7							
[redacted]MS, Brooke	c	[redacted]		[redacted]	1[redacted]4							
[redacted]N, Charlotte	g	[redacted]		[redacted]	0[redacted]2							
[redacted]S, Breanna	g	[redacted]		[redacted]	0[redacted]1							
[redacted]ER, Carrie				[redacted]	0[redacted]0							
[redacted]KOVA, Anna				[redacted]	1[redacted]1							
[redacted]ON, Bernette				[redacted]	1[redacted]1							
[redacted], Alanna				[redacted]	1[redacted]1							
[redacted].....	[redacted]	[redacted]0	[redacted]	[redacted]9	1[redacted]0 - [redacted]8	[redacted]	68	[redacted]	[redacted]	[redacted]	48	

[redacted]all Rebounds: 4

[redacted]	1st: 10-32 (3[redacted]	[redacted]d: [redacted]28 ([redacted]	[redacted]me: 2[redacted]50 ([redacted]1.7)
[redacted]:	1st: 2-4 (50.0	[redacted]d: [redacted] (28.[redacted]	[redacted]me: 4[redacted]1 ([redacted].4)
	1st: 1-7 (14.3	[redacted]d: 8[redacted]2 (66[redacted]	[redacted]me: 9[redacted]9 ([redacted]7.4)

[redacted]y Periods [redacted]
[redacted] Tennessee
[redacted]na-Lafayette
[redacted]essica McClure e[redacted]d [redacted] gran[redacted]tent[redacted] fo[redacted]

2001-02 BOX SCORES

GAME SEVENTEEN
WKU 71, MT 66
JANUARY 17, 2002 ● 7 p.m. CT ● Murfreesboro, TN

WKU (10-6, 4-1)

Player	fg-a	3fg-a	ft-a	reb	pf	pts	a	to	bk	s	min
POWERS, Natalie *	7-17	2-4	6-8	2-2-4	1	22	2	2	1	2	39
LOGSDON, Leslie *	5-10	2-3	2-2	1-4-5	2	14	1	1	0	0	26
COVINGTON, Kristina*	6-11	3-7	3-4	2-7-9	4	18	3	4	0	6	36
WHITAKER, Camryn*	2-11	0-2	3-7	2-1-3	3	7	4	6	0	3	34
DIGGINS, Tiffiany *	2-7	0-0	0-2	2-6-8	2	4	1	2	3	1	22
JOHNSON, LaVonda	0-1	0-0	0-0	0-0-0	0	0	1	1	0	0	5
FORD, Elisha	0-2	0-1	0-1	2-1-3	0	0	1	0	0	0	6
TRUITT, Jamie	0-0	0-0	0-0	0-1-1	0	0	0	1	0	0	4
REESE,Shala	1-2	0-0	0-0	1-2-3	2	2	0	1	1	1	13
LINEBERRY, Leah	1-3	0-0	2-2	0-2-2	0	4	0	0	0	1	15
TEAM				1-3-4							
Totals.....	24-64	7-17	16-26	13-29-42	14	71	13	18	5	14	200

Deadball Rebounds: 3
FG%: 1st: 11-35 (45.2) 2nd: 13-29 (44.8) Game: 24-64 (37.5)
3-FG%: 1st: 3-9 (33.3) 2nd: 4-8 (50.0) Game: 7-17 (41.2)
FT%: 1st: 5-8 (62.5) 2nd: 11-18 (61.1) Game: 16-26 (61.5)

Middle Tennessee 9-8, (2-3)

Player	fg-a	3fg-a	ft-a	reb	pf	pts	a	to	bk	s	min
MCCLINIC, Keisha *	1-4	1-3	0-0	1-1-2	3	3	0	2	0	0	19
PENTTILA, Paula *	2-7	0-2	2-2	0-5-5	2	6	2	0	1	0	30
JUSTICE, Jennifer *	4-10	0-0	2-2	1-5-6	3	10	0	2	2	1	26
HOLMES, Patrice *	3-8	1-3	3-4	3-2-5	4	10	1	6	1	3	23
THOMATIS, Jamie *	8-20	0-4	4-4	2-5-7	2	20	3	2	2	2	36
MCCLURE, Jessica	0-4	0-0	1-2	0-3-3	5	1	4	4	0	1	22
PARVIAINEN, Mia	1-2	0-1	0-0	0-1-1	0	2	0	1	1	0	2
FISHER, Tiffany	4-4	0-0	0-0	0-4-4	0	8	2	4	1	1	26
HALL, Renee	3-4	0-0	0-0	2-7-9	1	6	1	0	1	0	16
TEAM				1-1-2							
Totals.....	26-63	2-13	12-14	10-34-44	20	66	13	21	9	8	200

Deadball Rebounds: 3
FG%: 1st: 14-31 (45.2) 2nd: 12-32 (37.5) Game: 26-63 (41.3)
3-FG%: 1st: 1-3 (33.3) 2nd: 1-10 (10.0) Game: 2-13 (15.4)
FT%: 1st: 5-6 (83.3) 2nd: 7-8 (87.5) Game: 12-14 (85.7)

Officials: Kevin Malthaner, Laura Morris, Bill Wiggins
Technical fouls: WKU-None. Middle Tennessee-None.
Attendance: 517

Score by Periods	1st	2nd	Total
WKU	30	41	71
Middle Tennessee	34	32	66

GAME NINETEEN
MT 80, Ark. State 68
JANUARY 24, 2002 ● 7:05 p.m. CT ● Jonesboro, AR

VISITORS: Middle Tennessee 10-9, 3-4 SBC

Player	fg-a	3fg-a	ft-a	reb	pf	pts	a	to	bk	s	min
JUSTICE, Jennifer f	7-11	0-0	0-2	1-1-2	3	14	2	0	3	4	30
THOMATIS, Jamie f	5-9	1-2	10-10	1-6-7	3	21	0	2	1	0	26
PENTTILA, Paula g	3-5	1-3	1-2	0-2-2	1	8	4	3	0	3	40
FISHER, Tiffany g	1-6	1-1	3-4	0-2-2	3	6	2	3	1	0	29
HOLMES, Patrice g	7-11	2-3	3-4	4-3-7	4	19	2	5	0	0	27
MCCLINIC, Keisha	3-6	2-3	0-0	0-0-0	3	8	0	3	0	3	18
MCCLURE, Jessica	0-3	0-0	0-0	0-0-0	0	0	0	0	0	0	6
PARVIAINEN, Mia	1-1	0-0	0-0	0-1-1	0	2	1	0	0	1	13
HALL, Renee	0-1	0-0	0-0	0-0-0	1	0	0	1	0	0	2
ALUKA, Joanne	0-2	0-0	2-2	4-3-7	1	2	1	1	0	0	9
TEAM				3-5-8							
Totals.....	27-55	7-12	19-24	13-23-36	19	80	12	18	5	11	200

Deadball Rebounds: 3
FG%: 1st: 14-27 (51.9) 2nd: 13-28 (46.4) Game: 27-55 (49.1)
3-FG%: 1st: 2-3 (66.6) 2nd: 5-9 (55.6 Game: 7-12 (58.3)
FT%: 1st: 1-2 (50.0) 2nd: 18-22 (81.8) Game: 19-24 (79.2)

HOME TEAM: Arkansas State 7-12, 2-5 SBC

Player	fg-a	3fg-a	ft-a	reb	pf	pts	a	to	bk	s	min
McKEIRNAN, Jolie f	5-9	0-0	3-8	6-5-11	3	13	1	3	0	1	35
TUCKER, Chiquita c	5-12	0-0	3-4	2-4-6	4	13	0	2	2	2	26
LOWMAN, Casie g	5-13	2-5	0-0	2-0-2	2	12	5	3	0	5	36
ABRAHAM, Amber g	2-7	0-4	0-0	2-1-3	3	4	0	2	0	1	35
SMITH, Rae-Anne g	8-23	1-6	1-1	3-1-4	3	18	2	3	0	1	38
REID, Tasha	0-1	0-0	0-0	0-0-0	2	0	0	4	0	0	11
HUMPHRIES, Z	1-4	0-0	6-8	4-1-5	0	8	1	0	1	1	11
SHELBY, Brooke	0-2	0-0	0-0	1-2-3	1	0	1	1	0	0	8
TEAM				5-3-8							
Totals.....	26-71	3-15	13-21	25-17-42	18	68	10	18	3	11	200

Deadball Rebounds: 5
FG%: 1st: 10-32 (31.3) 2nd: 16-39 (41.1) Game: 26-71 (36.6)
3-FG%: 1st: 2-7 (28.6) 2nd: 1-8 (12.5) Game: 3-15 (20.0)
FT%: 1st: 10-13 (76.9) 2nd: 3-8 (37.5) Game: 13-21 (61.9)

Officials: Doug Knight, Kathy Ayers, Scott Starkey
Technical fouls: Middle Tennessee-None. Arkansas State-None.
Attendance: 1201

Score by Periods	1st	2nd	Total
Middle Tennessee	31	49	80
Arkansas State	32	36	68

GAME TWENTY-ONE
MT 90, Morris Brown 39
JANUARY 29, 2002 ● 6:00 p.m. CT ●Murfreesboro, TN

VISITORS: Morris Brown College 3-15

Player	fg-a	3fg-a	ft-a	reb	pf	pts	a	to	bk	s	min
FRENCH, Christin *	3-6	0-1	1-2	1-1-2	2	7	1	2	0	3	32
WATFORD, Tiffany *	3-10	0-0	0-0	0-0-0	0	6	0	5	0	0	27
PITTMAN, keisha *	1-11	0-0	0-1	3-2-5	2	2	0	4	0	2	34
THOMAS, Tawanna*	5-18	0-0	4-4	1-1-2	2	14	1	4	0	0	30
SHERMAN, LaTonya*	0-4	0-0	0-0	2-9-11	0	0	1	2	6	3	33
FRAZIER, Samantha	1-2	0-0	0-0	0-0-0	1	2	1	4	0	0	18
WILCOXSON, Jennifer	3-9	2-5	0-0	0-3-3	3	8	0	2	0	0	26
TEAM				2-0-2				3			
Totals.....	16-60	2-6	5-7	9-16-25	10	39	4	26	6	8	200

Deadball Rebounds: 1
FG%: 1st: 10-26 (38.5) 2nd: 6-34 (17.6) Game: 16-60 (26.7)
3-FG%: 1st: 2-4 (50.0) 2nd: 0-2 (0.0) Game: 2-6 (33.3)
FT%: 1st: 2-3 (66.7) 2nd: 3-4 (75.0) Game: 5-7 (71.4)

HOME TEAM: Middle Tennessee 12-9

Player	fg-a	3fg-a	ft-a	reb	pf	pts	a	to	bk	s	min
PENTTILA, Paula *	0-3	0-2	0-0	0-2-2	1	0	3	3	0	2	26
JUSTICE, Jennifer *	7-11	0-0	0-1	4-2-6	0	14	2	2	0	1	16
FISHER, Tiffany *	6-12	1-3	0-0	3-4-7	0	13	2	2	0	0	18
HOLMES, Patrice *	7-12	0-1	1-2	2-6-8	0	15	3	4	0	3	15
THOMATIS, Jamie *	2-2	0-0	1-1	0-1-1	1	5	2	0	0	2	13
GRAY, Ciara	2-8	0-2	0-0	1-2-3	3	4	4	3	0	0	19
MCCLINIC, Keisha	2-5	0-1	0-0	3-5-8	2	4	2	2	1	3	23
MCCLURE, Jessica	2-3	0-1	0-0	2-2-4	0	4	4	1	0	1	21
PARVIAINEN, Mia	2-4	2-4	0-0	0-2-2	0	6	2	2	0	1	17
KIRBY, Eboni	5-5	0-0	0-0	1-3-4	1	10	0	1	0	0	8
HALL, Renee	5-7	0-0	0-1	0-1-1	0	10	0	0	0	0	11
SCHLUETER, Jessica	1-3	0-0	1-2	2-4-6	0	3	0	0	0	0	8
ALUKA, Joanne	1-6	0-0	0-0	2-2-4	2	2	0	0	0	0	5
TEAM				5-0-5							
Totals.....	42-81	3-14	3-7	25-36-61	10	90	24	20	1	13	200

Officials: Park Van Nest, Jim Tracy, Donald Gilmore
Technical fouls: Morris Brown College-None. Middle Tennessee-None.
Attendance: 361

Score by Periods	1st	2nd	Total
Morris Brown College	24	15	39
Middle Tennessee	48	42	90

GAME EIGHTEEN
North Texas 74, MT 72
JANUARY 19, 2002 ● 7 p.m. CT ● Murfreesboro, TN

VISITORS: NT 11-6, 5-2

Player	fg-a	3fg-a	ft-a	reb	pf	pts	a	to	bk	s	min
THOMAS, Nicole *	6-13	1-5	3-3	1-2-3	3	16	0	2	0	0	21
READES, Rosalyn *	2-4	0-0	2-3	3-4-7	3	6	1	3	0	3	28
GRISMAN, V. *	1-2	0-0	0-0	0-3-3	0	2	0	0	1	0	11
MITCHELL, Jalie *	7-13	1-2	6-6	0-2-2	0	21	2	3	1	1	40
STEPHENSON, S *	6-16	1-2	2-3	4-3-7	3	15	0	2	0	0	24
BLANTON, Kim	2-10	0-0	1-3	4-4-8	1	5	0	1	0	0	20
BROUSSARD, Yogi	0-1	0-1	0-0	1-2-3	2	0	2	1	0	1	8
TROUT, Heather	0-2	0-1	0-0	0-1-1	4	0	2	3	1	1	15
LEWIS, Angel	1-2	0-0	1-1	0-0-0	1	3	0	0	0	0	7
HASKIN, Karolyn	1-4	0-0	0-0	0-1-1	3	2	0	0	0	0	8
LEE, Karen	1-3	0-0	2-4	2-2-4	3	4	0	2	0	0	18
TEAM				2-5-7							
Totals.....	27-70	3-11	17-23	17-29-46	23	74	7	17	3	6	200

Deadball Rebounds: 2
FG%: 1st: 14-34 (41.2) 2nd: 13-36 (36.1) Game: 27-70 (38.6)
3-FG%: 1st: 2-5 (40.0) 2nd: 1-6 (16.7) Game: 3-11 (27.3)
[redacted]

[redacted] **TEAM: Middle [redacted] 9-[redacted] 2-4**

[redacted]
[redacted]

[redacted] **all Rebounds:**
[redacted]

[redacted]: Julie May, Ch[redacted] Eric[redacted]
[redacted]cal fouls: NT-No[redacted] M[redacted] Te[redacted]
[redacted]ance: 619
[redacted]by Periods
[redacted] Tennessee

GAME TWENTY
MT 79, UALR 60
JANUARY 26, 2002 ● 7:00 p.m. CT ● Little Rock, AR

VISITORS: Middle Tennessee 11-9, 4-4 SBC

Player	fg-a	3fg-a	ft-a	reb	pf	pts	a	to	bk	s	min
PENTTILA, Paula *	3-7	2-4	0-0	0-1-1	3	8	1	2	0	2	29
JUSTICE, Jennifer *	1-5	0-0	0-0	0-4-4	1	2	1	2	1	0	16
FISHER, Tiffany *	4-8	1-2	0-0	2-4-6	1	9	3	2	0	1	25
HOLMES, Patrice *	9-12	2-2	3-5	2-5-7	2	23	3	2	0	4	28
THOMATIS, Jamie *	6-10	1-4	7-8	2-6-8	1	20	6	5	1	2	26
GRAY, Ciara	2-3	0-1	0-0	0-0-0	0	4	0	1	0	1	6
MCCLINIC, Keisha	0-1	0-0	0-0	2-2-4	1	0	2	4	0	1	15
MCCLURE, Jessica	0-0	0-0	2-2	0-1-1	1	2	2	1	0	1	16
PARVIAINEN, Mia	3-4	1-1	0-0	1-2-3	1	7	0	1	0	0	14
KIRBY, Eboni	0-0	0-0	0-0	0-1-1	1	0	0	0	0	0	2
HALL, Renee	0-0	0-0	1-2	0-1-1	1	1	0	0	0	0	4
SCHLUETER, Jessica	0-1	0-0	0-0	0-2-2	1	0	0	0	0	0	3
ALUKA, Joanne	1-3	0-0	1-2	1-1-2	1	3	1	1	0	1	16
TEAM											
Totals.....	29-54	7-14	14-19	10-30-40	15	79	19	21	2	13	200

Deadball Rebounds: 2
[redacted]

[redacted] **TEAM: Arkans[redacted] Lit[redacted]ock [redacted]-14, [redacted] SBC**

[redacted]
[redacted]

[redacted] **all Rebounds:**
[redacted]

[redacted]: Eric Koch, Mi[redacted]iggs [redacted]an[redacted] Dar[redacted]
[redacted]cal fouls: Middle [redacted]ne[redacted]-No[redacted] Ar[redacted]sas-Lit[redacted] Rock-R[redacted]OKS,
[redacted]s; CASH, Alicia; [redacted]AM[redacted]
[redacted]ance: 182
[redacted]by Periods
[redacted] Tennessee
[redacted]as-Little Rock

GAME TWENTY-TWO
FIU 71, MT 55
FEBRUARY 2, 2002 ● 1:00 p.m. CT ●Miami,FL

VISITORS: Middle Tennessee 12-10, 4-5 SBC

Player	fg-a	3fg-a	ft-a	reb	pf	pts	a	to	bk	s	min
JUSTICE, Jennifer f	4-10	0-2	0-0	1-4-5	2	8	0	2	0	1	26
FISHER, Tiffany f	1-8	1-2	0-0	2-2-4	2	3	2	1	1	1	27
THOMATIS, Jamie c	7-15	0-3	5-6	1-4-5	4	19	2	4	1	1	31
PENTTILA, Paula g	0-0	0-0	2-2	0-3-3	0	2	2	3	0	2	35
HOLMES, Patrice g	5-10	0-1	0-1	2-3-5	2	10	1	4	0	2	33
MCCLINIC, Keisha	3-6	1-4	1-2	0-1-1	0	8	1	2	0	1	25
PARVIAINEN, Mia	2-6	1-3	0-0	0-1-1	2	5	0	1	0	0	16
HALL, Renee	0-2	0-0	0-0	0-0-0	2	0	0	0	0	0	7
Totals.....	22-57	3-15	8-11	6-18-24	14	55	8	17	2	8	200

Deadball Rebounds: 0
FG%: 1st: 13-33 (39.4) 2nd: 9-24 (37.5) Game: 22-57 (38.6)
3-FG%: 1st: 1-7 (14.3) 2nd: 2-8 (25.0) Game: 3-15 (20.0)
FT%: 1st: 3-3 (100) 2nd: 5-8 (62.5) Game: 8-11 (72.7)

HOME TEAM: Florida International 18-05, 9-1 SBC

Player	fg-a	3fg-a	ft-a	reb	pf	pts	a	to	bk	s	min
SLAVTCHEVA, G f	[redacted]	[redacted]	[redacted]	[redacted]	[redacted]	[redacted]	[redacted]	[redacted]	[redacted]	[redacted]	[redacted]
[redacted]Y, Cheryl f	[redacted]	[redacted]	[redacted]	2-[redacted]16	[redacted]	[redacted]	[redacted]	[redacted]	[redacted]	[redacted]	[redacted]
[redacted]ON, Cormishac [redacted]	[redacted]	[redacted]	[redacted]	5-[redacted]8	[redacted]	[redacted]	[redacted]	[redacted]	[redacted]	[redacted]	[redacted]
[redacted]eniz g	[redacted]	[redacted]	[redacted]	0-[redacted]1	[redacted]	[redacted]	[redacted]	[redacted]	[redacted]	[redacted]	[redacted]
[redacted]R, Mandy g [redacted]	[redacted]	[redacted]	[redacted]	0-[redacted]8	[redacted]	[redacted]	[redacted]	[redacted]	[redacted]	[redacted]	[redacted]
[redacted], Dace [redacted]	[redacted]	[redacted]	[redacted]	3-[redacted]4	[redacted]	[redacted]	[redacted]	[redacted]	[redacted]	[redacted]	[redacted]
[redacted]R, Anita [redacted]	[redacted]	[redacted]	[redacted]	1-[redacted]1	[redacted]	[redacted]	[redacted]	[redacted]	[redacted]	[redacted]	[redacted]
[redacted] Silvia [redacted]	[redacted]	[redacted]	[redacted]	2-[redacted]8	[redacted]	[redacted]	[redacted]	[redacted]	[redacted]	[redacted]	[redacted]
[redacted]	[redacted]	[redacted]	[redacted]	3-[redacted]4	[redacted]	[redacted]	[redacted]	[redacted]	[redacted]	[redacted]	[redacted]
[redacted]..... [redacted]	[redacted]	[redacted]	[redacted]	[redacted]516-[redacted]-4[redacted]	[redacted]	[redacted]	[redacted]	[redacted]	[redacted]	[redacted]	[redacted]

[redacted] **all Rebounds:**
[redacted]

[redacted]s: Doug William[redacted]elly[redacted]nso[redacted] Matt[redacted]er
[redacted]cal fouls: Middle [redacted]ne[redacted]-TH[redacted]MAT[redacted] Dan[redacted]e [redacted]orida
[redacted]tional-None.
[redacted]ance: 314
[redacted]by Periods [redacted]st [redacted] 2nd [redacted] Total
[redacted] Tennessee [redacted]0 [redacted] 2[redacted] [redacted] 5[redacted]
[redacted] International [redacted]4 [redacted] 3[redacted] [redacted] 7[redacted]

2001-02 BOX SCORES

GAME TWENTY-THREE
MT 79, ASU 64
FEBRUARY 7, 2002 ● 7 p.m. CT ● Murfreesboro, TN
VISITORS: ASU 9-14, 3-7 SBC

Player	fg-a	3fg-a	ft-a	reb	pf	pts	a	to	bk	s	min
LOWMAN, Casie *	3-5	1-2	0-0	1-1-2	5	7	4	7	0	3	34
ABRAHAM, Amber *	3-7	2-4	0-0	0-4-4	0	8	3	5	0	0	34
HUMPHRIES, Z *	1-3	0-0	0-0	2-4-6	2	2	3	2	1	0	18
SMITH, Rae-Anne *	10-19	3-4	2-2	3-2-5	2	25	1	6	1	3	36
McKEIRNAN, Jolie *	5-13	0-1	2-2	3-4-7	3	12	1	3	0	1	34
REID, Tasha	0-3	0-2	0-0	0-3-3	1	0	0	2	0	0	15
TUCKER, Chiquita	2-5	0-0	4-5	1-4-5	4	8	2	1	1	2	21
Joanie Robideaux	0-0	0-0	0-0	0-0-0	0	0	0	0	0	0	0+
SHELBY, Brooke	1-1	0-0	0-0	0-0-0	0	2	1	1	0	0	8
TEAM				1-1-2							
Totals.....	25-56	6-13	8-9	11-23-34	17	64	15	27	3	9	200

Deadball Rebounds: 0

FG%:	1st: 12-25 (48.0)	2nd: 13-31(41.9)	Game: 25-56 (44.6)
3-FG%:	1st: 3-7 (42.9)	2nd: 3-6 (50.0)	Game: 6-13 (46.2)
FT%:	1st: 6-7 (85.7)	2nd: 2-2 (100)	Game: 8-9 (88.9)

HOME TEAM: Middle Tennessee 13-10, 5-5 SBC

Player	fg-a	3fg-a	ft-a	reb	pf	pts	a	to	bk	s	min
PENTTILA, Paula *	0-2	0-2	1-2	0-1-1	3	1	2	1	0	3	24
JUSTICE, Jennifer *	5-8	0-0	5-6	0-7-7	2	15	1	2	3	2	26
FISHER, Tiffany *	4-7	1-1	0-0	1-2-3	0	9	2	1	1	2	21
HOLMES, Patrice *	5-12	0-3	4-4	0-4-4	2	14	0	2	0	4	28
THOMATIS, Jamie *	3-9	1-2	4-4	4-2-6	3	11	6	8	0	3	31
MCCLINIC, Keisha	5-9	3-6	3-3	0-0-0	2	16	3	2	0	1	22
MCCLURE, Jessica	1-1	1-1	3-4	0-2-2	1	6	2	0	0	5	19
PARVIAINEN, Mia	0-2	0-1	0-0	0-0-0	2	0	0	2	0	0	11
HALL, Renee	0-0	0-0	0-0	0-0-0	0	0	0	0	0	0	3
ALUKA, Joanne	3-5	0-0	1-1	1-2-3	2	7	1	0	0	0	15
TEAM				3-1-4							
Totals.....	26-55	6-16	21-24	9-21-30	17	79	17	18	4	20	200

Deadball Rebounds: 0

FG%:	1st: 11-24 (45.8)	2nd: 15-31(48.4)	Game: 26-55 (47.3)
3-FG%:	1st: 3-7 (42.9)	2nd: 3-9 (33.3)	Game: 6-16 (37.5)
FT%:	1st: 7-8 (87.5)	2nd: 14-16 (87.5)	Game: 21-24 (87.5)

Officials: Glen Dixon, Eddie Kessler, Mark Halsell
Technical fouls: ASU-None. Middle Tennessee-None.
Attendance: 547

Score by Periods	1st	2nd	Total
ASU	33	31	64
Middle Tennessee	32	47	79

GAME TWENTY-FOUR
MT 81, UALR 63
FEBRUARY 9, 2002 ● 7 p.m. CT ● Murfreesboro, TN
VISITORS: UALR 6-17, 0-11 SBC

Player	fg-a	3fg-a	ft-a	reb	pf	pts	a	to	bk	s	min
BROOKS, Eplunus *	6-11	0-0	0-3	1-4-5	5	12	0	0	1	3	21
CASSIDY, Darci *	4-14	1-5	11-12	0-2-2	1	20	2	4	0	4	36
DUNSETH, Oliva *	1-6	0-2	0-1	0-2-2	0	2	2	2	0	0	25
STRONG, Shemeka*	3-8	0-0	6-8	2-1-3	1	12	1	5	2	1	39
KENNEDY, Asten *	4-8	0-0	0-1	2-6-8	3	8	0	2	0	2	25
CASH, Alicia	1-5	1-3	0-0	2-2-4	3	3	1	0	0	1	19
BECCA BEOUGHER	1-3	0-0	1-1	2-1-3	1	3	0	1	0	0	9
SINDELAR, Brenda	1-4	0-0	1-2	5-2-7	2	3	0	1	0	0	26
TEAM				3-1-4				1			
Totals.....	21-59	2-10	19-28	17-21-38	16	63	6	16	3	11	200

Deadball Rebounds: 2

FG%:	1st: 7-25 (28.0)	2nd: 14-34(41.2)	Game: 21-59 (35.6)
3-FG%:	1st: 1-5 (20.0)	2nd: 1-5 (20.0)	Game: 2-10 (20.0)
FT%:	1st: 3-6 (50.0)	2nd: 16-22 (72.7)	Game: 19-28 (67.9)

HOME TEAM: Middle Tennessee 14-10, 6-5 SBC

Player	fg-a	3fg-a	ft-a	reb	pf	pts	a	to	bk	s	min
MCCLURE, Jessica*	0-1	0-0	0-0	0-0-0	3	0	2	1	0	0	18
FISHER, Tiffany *	3-6	1-3	0-0	4-5-9	3	7	2	2	2	2	23
HOLMES, Patrice *	5-13	0-3	1-2	4-2-6	2	11	7	2	2	1	36
THOMATIS, Jamie *	6-11	0-1	6-6	2-7-9	3	18	2	3	0	3	23
ALUKA, Joanne *	4-12	0-1	1-2	4-3-7	4	9	2	2	0	0	17
GRAY, Ciara	1-1	0-0	1-3	0-1-1	0	3	0	1	1	1	9
MCCLINIC, Keisha	2-5	1-2	0-0	0-1-1	3	5	2	1	0	0	12
PENTTILA, Paula	2-4	1-2	0-0	0-2-2	1	5	0	5	0	0	19
JUSTICE, Jennifer	5-6	0-0	1-2	1-5-6	2	11	1	2	2	0	21
PARVIAINEN, Mia	0-2	0-2	0-0	0-1-1	0	0	0	0	0	0	5
KIRBY, Eboni	1-1	0-0	2-3	3-0-3	0	4	0	0	0	1	5
HALL, Renee	2-3	0-0	1-2	2-0-2	0	5	0	0	0	0	10
SCHLUETER, Jessica	1-2	0-0	1-2	1-0-1	1	3	0	0	0	0	2
TEAM				3-0-3							
Totals.....	32-67	3-14	14-22	21-30-51	22	81	18	19	7	8	200

Deadball Rebounds: 1

FG%:	1st: 19-42 (45.2)	2nd: 13-25(52.0)	Game: 32-67 (52.0)
3-FG%:	1st: 2-10 (20.0)	2nd: 1-4 (25.0)	Game: 3-14 (21.4)
FT%:	1st: 9-12 (75.0)	2nd: 5-10 (50.0)	Game: 14-22 (63.6)

Officials: Amy Bonner, Tony Brewer, Erica Bradley
Technical fouls: UALR-None. Middle Tennessee-None.
Attendance: 709

Score by Periods	1st	2nd	Total
UALR	18	45	63
Middle Tennessee	49	32	81