MIDDLE TENNESSEE
2005-06 WOMEN'S BASKETBALL

Overall 6-4, Sun Belt 0-0
Back-to-Back Sun Belt Tournament Champions - Two Years in a Row Second Round NCAA Tournament

2005-06 SCHEDULE/RESULTS

DATE	OPPONENT	TIME/RESULTS
N. 18	at Chattanooga	L, 66-76
N. 22	**Houston**	**W, 62-35**
N. 25	**%Georgia Southern**	**W, 80-58**
N. 26	**%Eastern Kentucky**	**W, 77-66**
N. 30	**#17 Georgia**	**L,72-90**
D. 2	at South Dakota State	W, 79-72
D. 4	at North Dakota State	L, 58-65
D. 8	**Georgia State**	**W, 69-51**
D. 17	&vs Penn State	W, 79-65
D. 18	&UAB	L, 69-71
D. 21	**Tennessee Tech**	**7 PM**
D. 28	at Austin Peay	7 PM
J. 2	at Virginia	3 PM
J. 8	***Western Kentucky**	**2 PM**
J. 12	*at Arkansas State	7:05 PM
J. 14	*at Arkansas-Little Rock	7 PM
J. 18	***South Alabama**	**5 PM**
J. 21	***Troy**	**7 PM**
J. 26	***Louisina-Lafayette**	**5 PM**
J. 28	*at New Orleans	TBA
F. 2	***Florida International**	**7 PM**
F. 8	*at North Texas	5 PM
F. 11	***Denver**	**7 PM**
F. 16	***Arkansas State**	**7 PM**
F. 18	***Arkansas-Little Rock**	**7 PM**
F. 25	*at Western Kentucky	3:30 PM
F. 27	*at Florida International	TBA
Mar. 2-7	Sun Belt Tournament	TBA

%Middle Tennessee Classic
&UAB Tournament
*Sun Belt Conference Game
All Times are Central Time

GIVENS CONTINUES IMPRESSIVE RUN: Junior guard Chrissy Givens is ranked sixth in the nation in points per game, averaging 21.7 points per game. The Monroe, Louisiana native has scored 20 or more points in seven out of her last eight games. She is also ranked 11th in the country in steals with 3.9 steals per game.

ABNEY HAS CAREER GAME: Freshman point guard Johnna Abney scored a career-high 11 points against UAB. She was 3-of-4 from the three-point line playing a career-high 35 minutes. Abney has also hit at least one three-pointer in the last four games. She is also a perfect 6-for-6 from the charity stripe.

WITH ORR WITH OUT ORR: Sophomore Starr Orr has made an impressive splash in her first two games of the season. Orr had to sit out the fall semester and became eligible when the Blue Raiders played Penn State on December 18. In her first two games, Orr is averaging 5.5 points per game and is 5-of-6 from the charity stripe. Last season, Orr played in 20 games and averaged just 0.9 points per game. With the addition of Orr, Middle Tennessee is averaging four more points and two more rebounds per game with her in the lineup.

Middle Tennessee (6-4)
vs
Tennessee Tech (7-2)

Game No. 11 Dec. 21, 2005
Murphy Center

Tip-off: 7 PM
Radio: WMTS, 88.3
Play-by-Play: David Reed
Online: GoBlueRaiders.com
Television: None
For the Record: Middle Tennessee leads the series 38-29.
A Look Ahead: Middle Tennessee travels to Clarksville to take on Austin Peay on December 28.

MEET THE COACHES.....

Rick Insell (Middle Tennessee):
First Year - 6-4 at Middle Tennessee

Bill Worrell (Tennessee Tech)
20th Year - 392-182 at Tennessee Tech

A QUICK LOOK AT BLUE RAIDER BASKETBALL

No.	Name	Pos.	Ht.	Cl.	Hometown	HS/JC/Transfer	Notes
1	Monique Martin	G	5-11	So.	Thomson, Ga.	Thomson	Career-high 15 points against EKU
2	Johnna Abney	G	5-4	Fr.	Mt. Vernon, Ky.	Rockcastle HS	Career-high 11 points against UAB
3	LaCondra Mason	G	5-9	Fr.	Chattanooga, Tenn.	Chattanooga Christian	Three blocks against South Dakota State
4	Krystle Horton	F	6-2	Jr.	Murfreesboro, Tenn.	Riverdale	Scored season-high 26 points against SDSU
12	Starr Orr	G	5-8	So.	Danville, Ala.	Speake	Played in first game of season against Penn St.
14	Latoya Barclay	G	5-4	So.	Harvest, Ala.	Sparkman	Career-high 11 points against Penn State
21	Tia Stovall	F	6-1	Sr.	Estill Springs, Tenn.	Franklin Co.	Named to UAB Blazer All-Tournament Team
22	Chrissy Givens	G	5-10	Jr.	Monroe, La.	Ouachita	Ranked sixth in the nation in points per game
31	Lakira Boyd	F	6-2	So.	Memphis, Tenn.	Kirby	Has started the last three games
43	Brittany Pittman	F	6-2	Fr.	Lexington, Ky.	Tates Creek	Two blocks against North Dakota State

Head Coach: Rick Insell
Assistant Coaches: Myra Fishback, Allison Clark, Kevin McMillan
Director of Basketball Operations: Tom Hodges

A LOOK AT THE SUN BELT

East Division

	Sun Belt			Overall		
	W	L	PCT.	W	L	PCT.
Western Kentucky	0	0	.000	9	1	.900
UALR	0	0	.000	7	3	.700
Middle Tennessee	0	0	.000	6	4	.600
Arkansas State	0	0	.000	5	5	.500
FIU	0	0	.000	4	4	.500

West Division

	Sun Belt			Overall		
	W	L	PCT.	W	L	PCT.
Louisiana-Lafayette	0	0	.000	8	2	.800
North Texas	0	0	.000	7	2	.778
Troy	0	0	.000	4	3	.571
Denver	0	0	.000	4	5	.444
South Alabama	0	0	.000	4	5	.444
New Orleans	0	0	.000	2	7	.222

GENERAL INFORMATION

Location	Murfreesboro, Tenn.
Enrollment	22,554
Founded	1911
Nickname	Blue Raiders
Colors	Royal Blue and White
President	Dr. Sidney A. McPhee
Director of Athletics	Chris Massaro
Associate Athletic Director	Diane Turnham
Athletics Phone	615/898-2450
Web Site	GoBlueRaiders.com
Conference	Sun Belt
Home Court	Murphy Center

MEDIA RELATIONS

Director	Mark Owens
Assistant	Tony Stinnett
Assistant/WBB Contact	Denise Gideon
Assistant	Jo Jo Freeman
Gideon's e-mail	dgideon@mtsu.edu
Gideon's Office Phone	615/904-8115
Gideon's Cell Phone	615/631-9523
Media Relations Fax	615/898-5626
Press Row	615/898-2807

COACHING STAFF

Head Coach	Rick Insell
Alma Mater	Middle Tennessee, 1977
Record at MT	First Year
Career Record	First Year
Basketball Office Phone	615/898-2968
Assistant Coach	Myra Fishback
Assistant Coach	Allison Clark
Assistant Coach	Kevin McMillan
Dir. of Basketball Operations	Tom Hodges

TEAM INFORMATION

2004-05 Record	24-9
2004-05 SBC Rec./Finish	11-3/3rd East
2003-04 Postseason	NCAA/2nd Rnd.
Letterwinners Returning/Lost	6/3
Starters Returning/Lost	3/2

STOVALL STREAK: Senior Tia Stovall has an impressive streak going. The Estil Springs, Tenn., native has scored in double figures in her last six games. She has also scored 20 or more points in two of her last three games. In the last four games, Stovall has played all 40 minutes for Middle Tennessee.

STORRIED HISTORY WITH TTU: Middle Tennessee matches up with former OVC rival Tennessee Tech on Wednesday. The Blue Raiders and Golden Eagles have a storied rivalry that dates back to 1973. Middle Tennessee holds a 38-29 advantage but Tennessee Tech won the meeting last season 52-50 in Cookeville. At home, Middle Tennessee is 20-10 against Tennessee Tech. The two squads have played in four overtime games, with the Blue Raiders being on the losing side of each. Prior to Tennessee Tech's win last season, the Blue Raiders had won the last two meetings.

WEEKEND TOURNEY: Middle Tennessee went 1-1 at the UAB Blazer Tournament. The Blue Raiders opened the tourney with a 79-65 win over Big 10 powerhouse Penn State. In the championship game, the Blue Raiders dropped a heartbreaker 71-69 to host UAB. Against Penn State, the Blue Raiders had just 14 turnovers but were plagued by miscues against UAB committing a season-high 27. Middle Tennessee is 3-1 in regular season tournaments this season.

HOME ATTENDANCE FIGURES MAKE WAVES: In the first five games of the season, the Blue Raiders are averaging 2,201 fans per game. Middle Tennessee is currently ranked third in attendance in the conference behind Western Kentucky and Arkansas-Little Rock. The Lady Toppers lead the league averaging 2,852 fans per game, with the Trojans following with 2,710. The five-game attendance mark to start the season is almost a 300 percent increase from 2004-05, in which the Blue Raiders averaged 616.2 after five games. In the first four years after Middle Tennessee joined the Sun Belt, the Blue Raiders averaged approximately 160 fans per game after the first five games.

INSELL'S HS SUCCESS: Rick Insell built a dynasty at Shelbyville Central High School, where he guided the Golden Eaglettes to a record 10 TSSAA Class AAA state championships and two USA Today National Championships (1989, 1991) as he compiled a sparkling 775-148 worksheet during his 28-year tenure. Insell was named USA Today National High School Coach of the Year in 1989 and 1991, and he also has been named Converse National High School Coach of the Year on two occasions (1990, 1992).

By the Numbers

MT	Stat	TTU
71.1	Points	73.2
35.2	Rebounds	35.0
11.6	Assists	14.3
12.5	Steals	6.3
2.0	Blocks	1.8
42.6	Field Goal Percentage	44.1
25.7	3-Point Percentage	35.3
70.7	Free Throw Percentage	77.8
17.8	Turnovers	16.0

MT's Largest.....

Lead	27
Deficit	20
Margin of victory	27
Margin of defeat	18
Halftime lead	16
Halftime deficit	13
Deficit in win	0
Halftime deficit in win	0
Lead in loss	15
Haftime lead in loss	10

TOP 10 RECRUITING CLASS IN NATION: Its official. Middle Tennessee women's basketball's 2006 recruiting class has been deemed the 10th best recruiting class in the country according to Blue Star Report. Middle Tennessee Head Coach Rick Insell got scholarship agreements from guards Jackie Pickel and Chelsia Lymon as well as forwards KeKe Stewart, Angelique Burtts and Brandi Brown. In the Blue Star rankings, Stewart, from Oak Ridge High School, is ranked 13th among the top 100 high school players in the country. Pickel, Insell's first commitment, from Bradley Central High School, was ranked No. 60.

HOSTING THE TOURNEY: The Sun Belt will be coming to Middle Tennessee this March as the Blue Raiders will be hosting the Sun Belt Basketball Championships March 2-7 in the Murphy Center.



Rick Insell is beginning his first season at the helm of the Middle Tennessee women's basketball program. He is the seventh coach in the program's 30-year history.

The legendary Insell, a 1977 graduate of Middle Tennessee, built a dynasty at nearby Shelbyville Central High School, where he guided the Golden Eaglettes to a record 10 TSSAA Class AAA state championships and two USA Today National Championships (1989, 1991) as he compiled a sparkling 775-148 worksheet during his 28-year tenure. Insell was named USA Today National High School Coach of the Year in 1989 and 1991, and he also has been named Converse National High School Coach of the Year on two occasions (1990, 1992).

Insell called the women's basketball position at Middle Tennessee his "dream job."

"Dreams do come true," Insell said. "It's something you think about. I'm a coach and it's all I've ever done, from elementary to junior high to junior pro, AAU, and high school. To be able to come on board at Middle Tennessee, a Division I school, that's a dream come true, not only for me but for all of the high school coaches and junior high coaches across the country and it says if you stay in there long enough and dream big enough, one day it will eventually happen."

Insell said Middle Tennessee will be a pressing basketball team on defense and force the issue, and he added that the Blue Raiders would back down from no one on the recruiting trail.

"We are going after the best players in the state of Tennessee every year," Insell said. "If Tennessee or Vanderbilt is after them then Middle Tennessee is going to be after them, too. We will recruit alongside of them. We are not going to be intimidated, nor will we back down because they are in the Southeastern Conference. We are Division I and they are Division I. We are going to use all of our contacts."

A name synonymous with high school girl's basketball in Tennessee, Insell's teams hold the Tennessee state records for consecutive wins with 110, consecutive state titles with four (1989-1992), most state championships for a coach with 10 (1986, 1989, 1990, 1991, 1992, 1995, 2000, 2001, 2003, and 2004), and his 1990 Golden Eaglette squad was named the Tennessee Sports Hall of Fame Team of the Year, the first high school team so honored.

Under Insell's guidance, Shelbyville Central High School won 23 district championships 16 regional championships and appeared in the Class AAA state championship game a remarkable 15 times, winning 10. Insell developed six Tennessee Class AAA Miss Basketball Award recipients, 15 high school All-Americans and 57 of his players have received either athletic or academic scholarships to continue their careers at the collegiate level.

While Insell built a basketball dynasty at Shelbyville, he also made sure his players got the job done in the classroom. His teams received the TSSAA Distinguished Award for Academic Success from 1989-2000, an award based on team GPA. The lowest cumulative GPA at Shelbyville during that stretch was 3.4 and the highest was 3.98.

Additionally, Insell's Shelbyville team received a special invitation to the Oval Office by President George Bush for academic and athletic achievement and his teams were also honored in the United States Senate and House of Representatives and the Tennessee State House and Senate and by two Tennessee governors.

Insell is married to Deb and the couple have three sons, Tom, Kyle, and Matt.

INSELL'S INS AND OUTS

Appeared on *Dateline* on December 26, 2004. The program produced a one hour segment on Insell, focusing on him and his Shelbyville Eaglettes. The program was shown internationally.

March 22, 2003, Rick Insell was inducted into the Tennessee Secondary School Athletic Association Hall of Fame.

Insell and his Shelbyville Eaglettes received a special invitation to the Oval Office by President George Bush for academic and athletic achievement.

In 1989, ESPN did a feature story on the Shelbyville Eaglettes that aired nationally several times. The story won the National Television Journalism Award later that year. It was the first of several stories ESPN did on Insell and his team.

In 1992, Rick Insell was named Head Coach of the Girls High School All-American Game and from 1992-96 he was a member of the All-American Selection Committee. He became the chairman of the All-American Selection Committee in 1996 and began serving as an advisor in 1999.

Insell was named to the Women's Basketball Coaches Association (WBCA) Board of Directors as High School Representative in 2001.

ASSISTANT COACHES

Allison Clark

Myra Fishback

Kevin McMillan

Tom Hodges



#1 Monique Martin • Sophomore • Guard • Thomson, Ga.

2005-06 GAME HIGHS

Points **15**
vs Eastern Kentucky (11/26/05)

Rebounds **6**
vs Georgia State (12/08/05)

FG Made **5**
2x, last vs Eastern Kentucky (11/26/05)

FG Attempts **16**
vs Houston (11/22/05)

3-pt. Made **1**
4x, last at North Dakota State (12/04/05)

3-pt . Attempts **5**
vs Houston (11/22/05)

FT Made **6**
vs Georgia Southern (11/25/05)

FT Attempts **10**
vs Georgia Southern (11/25/05)

Assists **2**
vs Georgia State (12/08/05)

Steals **2**
vs South Dakota State (12/02/05)

Minutes Played **23**
vs Georgia (11/30/05)

2005-06 GAME-BY-GAME

	FG-A	3FG-A	FT-A	R	A	TO	B	S	PTS
at Chattanooga*	3-10	1-3	0-1	4	0	1	0	1	7
HOUSTON	5-16	0-5	1-1	3	1	3	1	1	11
GA SOUTHERN	3-9	1-3	6-10	3	0	4	0	1	13
EKU	5-10	0-1	5-9	5	0	4	0	0	15
#17 GEORGIA*	2-12	1-4	0-0	3	1	3	0	1	5
at South Dakota St	2-7	0-1	0-0	1	0	0	0	2	4
at North Dakota St	1-2	1-1	0-0	1	0	0	0	0	3
GEORGIA STATE	1-7	0-3	1-2	6	2	1	1	1	3
vs Penn State	1-4	0-0	3-4	2	0	1	0	2	5
at UAB	0-2	0-1	0-0	0	0	0	0	0	0

CAREER HIGHS

Points **15**
vs Eastern Kentucky (11/26/05)

Rebounds **6**
vs Georgia State (12/08/05)

FG Made **5**
2x, last vs Eastern Kentucky (11/26/05)

FG Attempts **16**
vs Houston (11/22/05)

3-pt. Made **1**
4x, last at North Dakota State (12/04/05)

3-pt . Attempts **5**
vs Houston (11/22/05)

FT Made **6**
vs Georgia Southern (11/25/05)

FT Attempts **10**
vs Georgia Southern (11/25/05)

Assists **2**
vs Georgia State (12/08/05)

Steals **1**
4x, last vs Georgia (11/30/05)

Minutes Played **23**
vs Georgia (11/30/05)

Miscellaneous
Double Figure Scoring 3
Double Figure Rebounding 0
Double-Doubles 0
Games Led MT in Scoring 0
Games Led MT in Rebounding 0
Games With 20+ Points 0

NOTES.....

Notched a career-high 15 points against Eastern Kentucky ... Played a career-high 23 minutes against Georgia ... Had a career-high two steals against South Dakota State ... Collected a career-high six rebounds and two assists against Georgia State.

MARTIN CAREER STATISTICS

YEAR	GP-GS	MIN	FG-A	PCT	3FG-A	PCT	FT-A	PCT	O-D-TOT	AVG	PF	A	TO	BLK	ST	PTS	AVG
2005-06	10-2	138	23-79	.291	4-22	.182	16-27	.593	13-15-28	2.8	19	4	17	2	9	66	6.6
TOTAL	**10-2**	**138**	**23-79**	**.291**	**4-22**	**.182**	**16-27**	**.593**	**13-15-28**	**2.8**	**19**	**4**	**17**	**2**	**9**	**66**	**6.6**

#2 Johnna Abney • Freshman • Guard • Mt. Vernon, Ky.

2005-06 GAME HIGHS

Points **11**
at UAB (12/19/05)

Rebounds **3**
vs Houston (11/22/05)

FG Made **4**
at UAB (12/19/05)

FG Attempts **10**
vs Georgia State (12/08/05)

3-pt. Made **3**
2x, last at UAB (12/19/05)

3-pt . Attempts **10**
vs Georgia State (12/08/05)

FT Made **2**
3x, last at South Dakota State (12/02/05)

FT Attempts **2**
3x, last at South Dakota State (12/02/05)

Assists **2**
4x, last vs South Dakota State (12/02/05)

Steals **2**
3x, last vs Georgia (11/30/05)

Minutes Played **35**
at UAB (12/19/05)

2005-06 GAME-BY-GAME

	FG-A	3FG-A	FT-A	R	A	TO	B	S	PTS
at Chattanooga	3-4	2-3	0-0	0	1	3	0	1	8
HOUSTON*	1-7	1-6	2-2	3	2	0	0	2	5
GA SOUTHERN*	3-7	3-7	0-0	0	2	1	0	2	9
EKU*	0-2	0-1	0-0	1	1	5	0	0	0
#17 GEORGIA*	1-2	1-2	2-2	2	2	2	0	2	5
at South Dakota St*	0-1	0-1	2-2	1	2	2	0	1	2
at North Dakota St*	1-5	1-5	0-0	0	3	1	0	1	3
GEORGIA STATE*	2-10	2-10	0-0	0	1	0	0	1	6
vs Penn State*	1-4	1-4	0-0	1	0	1	0	0	3
at UAB*	4-5	3-4	0-0	2	0	3	0	1	11

CAREER HIGHS

Points **11**
at UAB (12/19/05)

Rebounds **3**
vs Houston (11/22/05)

FG Made **4**
at UAB (12/19/05)

FG Attempts **10**
vs Georgia State (12/08/05)

3-pt. Made **3**
2x, last at UAB (12/19/05)

3-pt . Attempts **10**
vs Georgia State (12/08/05)

FT Made **2**
3x, last vs South Dakota State (12/02/05)

FT Attempts **2**
3x, last at South Dakota State (12/02/05)

Assists **2**
4x, last vs South Dakota State (12/02/05)

Steals **2**
3x, last vs Georgia (11/30/05)

Minutes Played **35**
at UAB (12/19/05)

Miscellaneous
Double Figure Scoring 1
Double Figure Rebounding 0
Double-Doubles 0
Games Led MT in Scoring 0
Games Led MT in Rebounding 0
Games With 20+ Points 0

NOTES.....

Has connected on all six of her free throw attempts ... Attempted a career-high 10 three-pointers against Georgia State ... Scored a career-high 11 points against UAB and also played a career-high 35 minutes.

ABNEY CAREER STATISTICS

YEAR	GP-GS	MIN	FG-A	PCT	3FG-A	PCT	FT-A	PCT	O-D-TOT	AVG	PF	A	TO	BLK	ST	PTS	AVG
2005-06	10-10	242	16-47	.340	14-43	.326	6-6	1.000	2-8-10	1.0	32	14	18	0	11	52	5.2
TOTAL	**10-10**	**242**	**16-47**	**.340**	**14-43**	**.326**	**6-6**	**1.000**	**2-8-10**	**1.0**	**32**	**14**	**18**	**0**	**11**	**52**	**5.2**

#3 LaCondra Mason • Freshman • Guard • Chattanooga, Tenn.

2005-06 GAME HIGHS

Points **11**
vs Georgia Southern (11/25/05)

Rebounds **6**
2x, last at South Dakota State (12/02/05)

FG Made **4**
vs Georgia Southern (11/25/05)

FG Attempts **8**
2x, last vs Georgia State (12/08/05)

3-pt. Made **3**
vs Georgia Southern (11/25/05)

3-pt . Attempts **5**
2x, last vs Georgia State (12/08/05)

FT Made **2**
2x, last at South Dakota State (12/02/05)

FT Attempts **4**
at South Dakota State (12/02/05)

Assists **3**
vs Georgia Southern (11/25/05)

Steals **3**
2x, last at North Dakota State (12/04/05)

Minutes Played **34**
at North Dakota State (12/04/05)

2005-06 GAME-BY-GAME

	FG-A	3FG-A	FT-A	R	A	TO	B	S	PTS
at Chattanooga	2-6	1-2	0-2	4	0	2	1	1	5
HOUSTON*	1-8	0-5	2-2	6	1	0	0	1	4
GA SOUTHERN*	4-7	3-4	0-0	4	3	3	0	3	11
EKU*	1-4	1-4	0-2	0	2	0	0	0	3
#17 GEORGIA	2-3	1-2	1-1	2	0	4	0	0	6
at South Dakota St*	2-3	1-1	2-4	6	1	2	3	1	7
at North Dakota St*	1-6	0-2	1-1	4	1	1	1	3	3
GEORGIA STATE*	3-8	1-5	0-0	3	2	1	1	1	7
vs Penn State*	1-1	1-1	0-0	0	1	1	0	0	3
at UAB*	1-1	0-0	0-0	1	1	1	0	1	2

CAREER HIGHS

Points **11**
vs Georgia Southern (11/25/05)

Rebounds **6**
2x, last at South Dakota State (12/02/05)

FG Made **4**
vs Georgia Southern (11/25/05)

FG Attempts **8**
2x, last vs Georgia State (12/08/05)

3-pt. Made **3**
vs Georgia Southern (11/25/05)

3-pt . Attempts **5**
2x, last vs Georgia State (12/08/05)

FT Made **2**
2x, last at South Dakota State (12/02/05)

FT Attempts **4**
at South Dakota State (12/02/05)

Assists **3**
vs Georgia Southern (11/25/05)

Steals **3**
2x, last at North Dakota State (12/04/05)

Minutes Played **34**
at North Dakota State (12/04/05)

Miscellaneous
Double Figure Scoring 1
Double Figure Rebounding 0
Double-Doubles 0
Games Led MT in Scoring 0
Games Led MT in Rebounding 0
Games With 20+ Points 0

NOTES.....

Notched a career-high 11 points against Georgia Southern ... Notched a career-high three blocks against South Dakota State.

MASON CAREER STATISTICS

YEAR	GP-GS	MIN	FG-A	PCT	3FG-A	PCT	FT-A	PCT	O-D-TOT	AVG	PF	A	TO	BLK	ST	PTS	AVG
2005-06	10-8	232	18-47	.383	9-26	.346	6-12	.500	9-21-30	3.0	26	12	15	6	11	51	5.1
TOTAL	**10-8**	**232**	**18-47**	**.383**	**9-26**	**.346**	**6-12**	**.500**	**9-21-30**	**3.0**	**26**	**12**	**15**	**6**	**11**	**51**	**5.1**

#4 Krystle Horton • Junior • Forward • Murfreesboro, Tenn.

2005-06 GAME HIGHS

Points **26**
at South Dakota State (12/02/05)

Rebounds **7**
3x, last at South Dakota State (12/02/05)

FG Made **9**
at South Dakota State (12/02/05)

FG Attempts **14**
at South Dakota State (12/02/05)

3-pt. Made **0**

3-pt . Attempts **0**

FT Made **8**
at South Dakota State (12/02/05)

FT Attempts **9**
at South Dakota State (12/02/05)

Assists **2**
vs Houston (11/22/05)

Steals **3**
2x, last at South Dakota State (12/02/05)

Minutes Played **39**
at South Dakota State (12/02/05)

2005-06 GAME-BY-GAME

	FG-A	3FG-A	FT-A	R	A	TO	B	S	PTS
at Chattanooga*	5-13	0-0	4-4	5	1	2	0	3	14
HOUSTON*	5-7	0-0	3-4	7	2	1	0	2	13
GA SOUTHERN*	6-12	0-0	0-0	1	0	1	0	1	12
EKU*	8-9	0-0	2-2	4	0	1	1	2	18
#17 GEORGIA*	4-6	0-0	1-2	7	1	3	0	1	9
at South Dakota St*	9-14	0-0	8-9	7	0	4	0	3	26
at North Dakota St*	3-7	0-0	0-2	5	0	3	0	1	6
vs Penn State	2-7	0-0	5-6	6	0	3	0	2	9
at UAB	4-7	0-0	2-4	3	0	2	0	1	10

CAREER HIGHS

Points **29**
Norfolk State (11/29/03)

Rebounds **10**
8x, last vs Austin Peay (12/21/04)

FG Made **12**
2x, last at FIU (02/07/04)

FG Attempts **18**
South Alabama (01/22/04)

3-pt. Made **1**
2x, last vs Louisiana-Lafayette (01/27/05)

3-pt . Attempts **2**
vs Denver (03/08/04)

FT Made **8**
at South Dakota State (12/02/05)

FT Attempts **9**
4x, last at South Dakota State (12/02/05)

Assists **4**
4x, last vs Louisiana-Lafayette (03/08/05)

Steals **7**
vs New Mexico State (01/29/05)

Minutes Played **41**
2x, last Western Kentucky (02/05/04)

Miscellaneous
Double Figure Scoring 52
Double Figure Rebounding 8
Double-Doubles 8
Games Led MT in Scoring 18
Games Led MT in Rebounding 17
Games With 20+ Points 6

NOTES.....

Scored in double figures in five of six games to start the season ... Registered a season-high 26 points against South Dakota State ... Missed the first game of her career against Georgia State due to an injury ... Returned to the line-up against Penn State but came off the bench.

HORTON CAREER STATISTICS

YEAR	GP-GS	MIN	FG-A	PCT	3FG-A	PCT	FT-A	PCT	O-D-TOT	AVG	PF	A	TO	BLK	ST	PTS	AVG
2003-04	32-31	1051	200-355	.563	1-12	.083	80-115	.696	81-101-182	5.7	71	38	87	13	35	481	15.0
2004-05	33-29	1006	158-306	.516	2-6	.333	56-104	.538	85-94-179	5.4	80	50	101	16	68	374	11.3
2005-06	9-7	277	46-82	.561	0-0	.000	25-33	.758	22-23-45	5.0	31	4	20	1	16	117	13.0
TOTAL	**74-67**	**2334**	**404-743**	**.544**	**3-18**	**.167**	**161-252**	**.639**	**188-218-406**	**5.5**	**182**	**92**	**208**	**30**	**119**	**972**	**13.1**



#12 Starr Orr • Sophomore • Guard • Danville, Ala.

2005-06 GAME-BY-GAME

	FG-A	3FG-A	FT-A	R	A	TO	B	S	PTS
vs Penn State	2-8	0-1	2-2	3	0	0	0	2	6
at UAB	1-5	0-4	3-4	2	1	1	0	0	5

2005-06 GAME HIGHS

Points 6
vs Penn State (12/18/05)

Rebounds 3
vs Penn State (12/18/05)

FG Made 2
vs Penn State (12/18/05)

FG Attempts 8
vs Penn State (12/18/05)

3-pt. Made 0

3-pt . Attempts 4
at UAB (12/19/05)

FT Made 3
vs Penn State (12/18/05)

FT Attempts 4
vs Penn State (12/18/05)

Assists 1
at UAB (12/19/05)

Steals 2
vs Penn State (12/18/05)

Minutes Played 21
vs Penn State (12/18/05)

Miscellaneous
Double Figure Scoring 0
Double Figure Rebounding 0
Double-Doubles 0
Games Led MT in Scoring 0
Games Led MT in Rebounding 0
Games With 20+ Points 0

CAREER HIGHS

Points 12
vs Florida Atlantic (11/19/04)

Rebounds 9
vs Denver (02/10/05)

FG Made 5
vs Florida Atlantic ((11/19/05)

FG Attempts 9
vs Florida Atlantic (11/19/04)

3-pt. Made 0

3-pt. Attempts 1
3x, last at Tennessee Tech (12/18/04)

FT Made 5
vs New Mexico State (01/29/05)

FT Attempts 6
vs New Mexico State (01/29/05)

Assists 3
2x, last vs New Mexico State (01/29/05)

Steals 3
3x, last at New Orleans (01/20/05)

Minutes Played 27
vs Denver (02/10/05)

Miscellaneous
Double Figure Scoring 2
Double Figure Rebounding 0
Double-Doubles 0
Games Led MT in Scoring 0
Games Led MT in Rebounding 2
Games With 20+ Points 0

NOTES.....

Made her return to the court against Penn State after having to sit out the first eight games of the year ... Scored six points and was 2-of-2 from the free throw line against Penn State.

ORR CAREER STATISTICS

YEAR	GP-GS	MIN	FG-A	PCT	3FG-A	PCT	FT-A	PCT	O-D-TOT	AVG	PF	A	TO	BLK	ST	PTS	AVG
2004-05	31-5	457	34-76	.447	0-3	.000	20-30	.667	22-43-65	2.1	39	21	24	1	20	88	2.8
2005-06	2-0	38	3-13	.231	0-5	.000	5-6	.833	2-3-5	2.5	6	1	1	0	2	11	5.5
TOTAL	**33-5**	**495**	**37-89**	**.416**	**0-8**	**.000**	**25-36**	**.694**	**24-46-70**	**2.1**	**45**	**22**	**25**	**1**	**22**	**99**	**3.0**

#14 Latoya Barclay • Sophomore • Guard • Harvest, Ala.

2005-06 GAME HIGHS

Points **11**
vs Penn State (12/18/05)

Rebounds **3**
vs Eastern Kentucky (11/26/05)

FG Made **2**
2x, last vs Penn State (12/18/05)

FG Attempts **6**
at North Dakota State (12/04/05)

3-pt. Made **1**
3x, last vs Penn State (12/18/05)

3-pt . Attempts **4**
at North Dakota State (12/04/05)

FT Made **6**
vs Penn State (12/18/05)

FT Attempts **6**
vs Penn State (12/18/05)

Assists **3**
vs Eastern Kentucky (11/26/05)

Steals **2**
vs Eastern Kentucky (11/26/05)

Minutes Played **29**
at Chattanooga (11/18/05)

2005-06 GAME-BY-GAME

	FG-A	3FG-A	FT-A	R	A	TO	B	S	PTS
at Chattanooga	2-5	0-3	1-1	1	1	3	0	1	5
HOUSTON	0-1	0-1	0-0	0	0	1	1	0	0
GA SOUTHERN	0-2	0-1	0-0	0	1	2	1	1	0
EKU	0-1	0-0	0-0	3	3	0	0	2	0
#17 GEORGIA	1-3	0-1	0-0	0	1	2	0	1	2
at South Dakota St	0-1	0-0	0-0	1	0	0	0	0	0
at North Dakota St	1-6	1-4	0-0	1	2	0	0	0	3
GEORGIA STATE	1-3	1-3	0-0	0	2	0	0	1	3
vs Penn State	2-4	1-3	6-6	2	0	0	0	0	11
at UAB	1-4	0-2	0-0	2	0	1	0	1	2

CAREER HIGHS

Points **11**
vs Penn State (12/18/05)

Rebounds **3**
4x, last vs Florida International (02/26/05)

FG Made **2**
2x, last at Houston (11/28/04)

FG Attempts **8**
vs South Florida (11/12/04)

3-pt. Made **1**
4x, last vs Penn State (12/18/05)

3-pt. Attempts **4**
at North Dakota State (12/04/05)

FT Made **6**
vs Penn State (12/18/05)

FT Attempts **6**
vs Penn State (12/18/05)

Assists **3**
vs Eastern Kentucky (11/26/05)

Steals **2**
4x, last vs Eastern Kentucky (11/26/05))

Minutes Played **41**
vs South Florida (11/12/04)

NOTES.....

Scored a career-high 11 points against Penn State and was also 6-of-6 from the free throw line.

BARCLAY CAREER STATISTICS

YEAR	GP-GS	MIN	FG-A	PCT	3FG-A	PCT	FT-A	PCT	O-D-TOT	AVG	PF	A	TO	BLK	ST	PTS	AVG
2004-05	20-0	142	6-30	.200	1-9	.111	4-5	.800	6-15-21	1.1	20	9	24	0	8	17	0.9
2005-06	10-0	159	8-30	.267	3-18	.167	7-7	1.000	4-6-10	1.0	22	11	9	1	7	26	2.6
TOTAL	**30-0**	**301**	**14-60**	**.233**	**4-27**	**.148**	**11-12**	**.917**	**10-21-31**	**1.0**	**42**	**20**	**33**	**1**	**15**	**43**	**1.4**

#21 Tia Stovall • Senior • Forward • Estill Springs, Tenn.

2005-06 GAME HIGHS

Points **21**
2x, last vs Penn State (12/18/05)

Rebounds **10**
2x, last at North Dakota State (12/04/05)

FG Made **9**
vs Georgia State (12/08/05)

FG Attempts **20**
vs Penn State (12/18/05)

3-pt. Made **0**

3-pt . Attempts **0**

FT Made **6**
at South Dakota State (12/02/05)

FT Attempts **8**
at South Dakota State (12/02/05)

Assists **4**
vs Georgia State (12/08/05)

Steals **4**
3x, last vs Penn State (12/18/05)

Minutes Played **40**
3x, last vs Penn State (12/18/05)

2005-06 GAME-BY-GAME

	FG-A	3FG-A	FT-A	R	A	TO	B	S	PTS
at Chattanooga*	2-5	0-0	3-4	9	0	0	0	1	7
HOUSTON*	5-7	0-0	3-4	5	2	2	0	0	13
GA SOUTHERN*	3-5	0-0	0-1	6	2	0	0	2	6
EKU*	2-10	0-0	5-6	10	0	2	0	2	9
#17 GEORGIA*	5-9	0-0	3-4	1	2	3	0	1	13
at South Dakota St*	3-8	0-0	6-8	5	2	6	1	1	12
at North Dakota St*	7-11	0-0	1-2	10	0	3	2	2	15
GEORGIA STATE*	9-11	0-0	3-5	8	4	1	0	4	21
vs Penn State*	8-20	0-0	5-6	8	3	0	3	4	21
at UAB*	3-8	0-0	4-6	9	2	6	0	4	10

CAREER HIGHS

Points **28**
South Florida (11/12/04)

Rebounds **12**
Western Kentucky (02/04/04)

FG Made **11**
2x, last vs South Florida (11/12/04)

FG Attempts **18**
South Florida (11/12/04)

3-pt. Attempts **1**
7x, last vs Xavier (01/16/05)

FT Made **11**
Alabama (01/08/04)

FT Attempts **17**
Alabama (01/08/04)

Assists **5**
2x, last vs Arkansas State (02/19/04)

Steals **5**
5x las vs New Orleans (03/04/05)

Minutes Played **42**
2x last at North Texas (03/06/05)

Miscellaneous
Double Figure Scoring 61
Double Figure Rebounding 7
Double-Doubles 4
Games Led MT in Scoring 20
Games Led MT in Rebounding 24
Games with 20+ Points 11

NOTES.....

Had her sixth double figure rebounding game against EKU ... Scored in double figures in seven of 10 games ... Recorded her first double-double of the season with 15 points and 10 rebounds against North Dakota State ... Tied season-high with 21 points against Penn State ... Named to the UAB Blazer All-Tournament Team.

STOVALL CAREER STATISTICS

YEAR	GP-GS	MIN	FG-A	PCT	3FG-A	PCT	FT-A	PCT	O-D-TOT	AVG	PF	A	TO	BLK	ST	PTS	AVG
2002-03	20-11	522	104-182	.571	1-4	.250	58-89	.652	50-73-123	6.2	62	37	46	19	32	267	13.4
2003-04	32-26	931	113-248	.456	0-3	.000	115-163	.706	59-116-175	5.5	96	65	111	34	42	341	10.7
2004-05	33-33	994	173-333	.520	0-5	.000	89-154	.578	77-111-188	5.7	94	58	91	23	66	435	13.2
2005-06	10-10	330	47-94	.500	0-0	.000	33-46	.717	29-42-71	7.1	34	17	23	6	21	127	12.7
TOTAL	**95-80**	**2777**	**437-857**	**.510**	**1-12**	**.083**	**295-452**	**.653**	**215-342-557**	**5.9**	**286**	**177**	**271**	**82**	**161**	**1170**	**12.3**

#22 Chrissy Givens • Junior • Guard • Monroe, La.

2005-06 GAME HIGHS

Points **30**
vs Eastern Kentucky (11/26/05)

Rebounds **15**
at Chattanooga (11/18/05)

FG Made **12**
vs Eastern Kentucky (11/26/05)

FG Attempts **27**
vs Chattanooga (11/18/05)

3-pt. Made **2**
2x, last at North Dakota State (12/04/05)

3-pt . Attempts **11**
at Chattanooga (11/18/05)

FT Made **7**
2x, last at South Dakota State (12/02/05)

FT Attempts **11**
at North Dakota State (12/04/05)

Assists **8**
vs Penn State (12/18/05)

Steals **9**
vs Eastern Kentucky (11/26/05)

Minutes Played **40**
7x, last at UAB (12/19/05)

2005-06 GAME-BY-GAME

	FG-A	3FG-A	FT-A	R	A	TO	B	S	PTS
at Chattanooga*	7-27	1-11	3-3	15	7	7	0	1	18
HOUSTON*	3-12	0-2	2-2	7	3	6	0	6	8
GA SOUTHERN*	7-14	2-4	7-10	9	3	2	0	5	23
EKU*	12-22	0-1	6-9	8	3	1	0	9	30
#17 GEORGIA*	10-22	0-1	4-6	9	4	5	0	3	24
at South Dakota St*	10-18	1-3	6-8	4	5	4	0	4	27
at North Dakota St*	7-18	2-4	7-11	7	7	4	0	2	23
GEORGIA STATE*	8-18	0-3	4-6	7	4	3	1	4	20
vs Penn State*	6-12	0-0	7-12	8	8	1	0	4	19
at UAB*	10-11	1-1	4-5	9	4	11	0	1	25

CAREER HIGHS

Points **30**
vs Eastern Kentucky (11/26/05)

Rebounds **15**
at Chattanooga (11/18/05)

FG Made **12**
vs Eastern Kentucky (11/26/05)

FG Attempts **27**
at Chattanooga (11/18/05)

3-pt. Made **2**
2x, last at North Dakota State (12/04/05)

3-pt. Attempts **11**
at Chattanooga (11/18/05)

FT Made **7**
2x, last at North Dakota State (12/04/05)

FT Attempts **17**
at Florida International (02/07/05)

Assists **8**
vs Penn State (12/18/05)

Steals **9**
vs Eastern Kentucky (11/26/05)

Minutes Played **40**
9x, last at UAB (12/19/05)

Miscellaneous

Double Figure Scoring 67
Double Figure Rebounding 6
Double-Doubles 4
Games Led MT in Scoring 24
Games Led MT in Rebounding 25
Games with 20+ Points 7
Games with 30+ Points 1

NOTES.....

Givens scored a career-high 30 points against Eastern Kentucky ... She also snatched a career-high nine steals against EKU which ties the school record for steals in a game ... Has scored 20 or more points in seven of last eight games ... Named to the UAB Blazer All-Tournament Team.

GIVENS CAREER STATISTICS

YEAR	GP-GS	MIN	FG-A	PCT	3FG-A	PCT	FT-A	PCT	O-D-TOT	AVG	PF	A	TO	BLK	ST	PTS	AVG
2003-04	27-0	472	48-86	.558	0-1	.000	26-32	.813	16-68-84	3.1	35	32	52	4	23	122	4.5
2004-05	33-33	1099	145-295	.492	1-12	.083	67-88	.761	63-119-182	5.5	69	100	110	2	67	358	10.8
2005-06	10-10	392	80-174	.460	7-30	.233	50-72	.694	19-64-83	8.3	27	48	44	1	39	217	21.7
TOTAL	**70-43**	**1963**	**273-555**	**.492**	**8-43**	**.186**	**143-192**	**.745**	**98-251-349**	**5.0**	**131**	**180**	**206**	**7**	**129**	**697**	**10.0**

#31 Lakira Boyd • Sophomore • Forward • Memphis, Tenn.

2005-06 GAME HIGHS

Points 9
vs Georgia State (12/08/05)

Rebounds 6
vs Georgia State (12/08/05)

FG Made 4
2x, last vs Georgia State (12/08/05)

FG Attempts 8
vs Georgia State (12/08/05)

3-pt. Made 0

3-pt . Attempts 0

FT Made 4
vs Georgia (11/30/05)

FT Attempts 5
vs Georgia (11/30/05)

Assists 1
vs Houston (11/22/05)

Steals 2
2x, last vs Georgia State (12/08/05)

Minutes Played 33
vs Georgia State (12/08/05)

2005-06 GAME-BY-GAME

	FG-A	3FG-A	FT-A	R	A	TO	B	S	PTS
at Chattanooga	0-0	0-0	2-4	3	0	0	1	0	2
HOUSTON	4-6	0-0	0-0	5	1	3	0	2	8
GA SOUTHERN	1-2	0-0	2-2	2	2	0	0	0	4
EKU	1-1	0-0	0-0	1	0	3	0	1	2
#17 GEORGIA	2-3	0-0	4-5	5	0	2	0	0	8
at South Dakota St	0-0	0-0	1-2	4	1	1	0	1	1
at North Dakota St	0-2	0-0	0-0	2	0	1	0	0	0
GEORGIA STATE*	4-8	0-0	1-2	6	0	3	0	2	9
vs Penn State*	0-0	0-0	2-2	0	0	4	0	1	2
at UAB*	1-3	0-0	2-2	1	0	0	0	0	4

CAREER HIGHS

Points 11
vs Xavier (01/06/05)

Rebounds 6
vs Georgia State (12/08/05)

FG Made 5
vs Xavier (01/06/05)

FG Attempts 9
vs Denver (02/10/05)

3-pt. Made 1
2x, last at Western Kentucky (02/24/05)

3-pt. Attempts 2
at North Texas (03/06/05)

FT Made 5
vs New Orleans (03/04/05)

FT Attempts 6
vs New Orleans (03/04/05)

Assists 4
vs Arkansas-Little Rock (01/13/05)

Steals 2
3x, last vs Georgia State (12/08/05)

Minutes Played 33
vs Georgia State (12/08/05)

Miscellaneous
Double Figure Scoring 1
Double Figure Rebounding 0
Double-Doubles 0
Games Led MT in Scoring 0
Games Led MT in Rebounding 1
Games With 20+ Points 0

NOTES.....

Hit a season-high four free throws against Georgia ... First career start against Georgia Southern ... Season high nine points against Georgia Southern, also grabbed a career-high six rebounds.

BOYD CAREER STATISTICS

YEAR	GP-GS	MIN	FG-A	PCT	3FG-A	PCT	FT-A	PCT	O-D-TOT	AVG	PF	A	TO	BLK	ST	PTS	AVG
2004-05	32-0	488	43-107	.402	2-14	.143	26-31	.839	25-48-73	2.3	36	27	48	7	11	114	3.6
2005-06	10-3	164	13-25	.520	0-0	.000	14-19	.737	15-14-29	2.9	21	4	17	1	7	40	4.0
TOTAL	**42-3**	**652**	**56-132**	**.424**	**2-14**	**.143**	**40-50**	**.800**	**40-62-102**	**2.4**	**57**	**31**	**65**	**8**	**18**	**154**	**3.7**

#43 Brittany Pittman • Freshman • Forward • Lexington, Ky.

2005-06 GAME HIGHS

Points 2
2x, last at North Dakota State (12/04/05)

Rebounds 5
vs Houston (11/22/05)

FG Made 1
at North Dakota State (12/04/05)

FG Attempts 4
at North Dakota State (12/04/05)

3-pt. Made 0

3-pt . Attempts 0

FT Made 2
vs Georgia Southern (11/25/05)

FT Attempts 4
vs Georgia Southern (11/25/05)

Assists 1
vs Georgia Southern (11/25/05)

Steals 2
vs Houston (11/22/05)

Minutes Played 8
vs Houston (11/22/05)

2005-06 GAME-BY-GAME

	FG-A	3FG-A	FT-A	R	A	TO	B	S	PTS
HOUSTON	0-2	0-0	0-0	5	0	2	0	2	0
GA SOUTHERN	0-1	0-0	2-4	2	1	0	0	0	2
at North Dakota St	1-4	0-0	0-0	2	0	0	2	0	2
GEORGIA STATE	0-1	0-0	0-0	1	0	1	0	0	0
vs Penn State	0-0	0-0	0-0	0	0	0	0	0	0

CAREER HIGHS

Points 2
2x, last at North Dakota State (12/04/05)

Rebounds 5
vs Houston (11/22/05)

FG Made 1
at North Dakota State (12/04/05)

FG Attempts 4
at North Dakota State (12/04/05)

3-pt. Made 0

3-pt . Attempts 0

FT Made 2
vs Georgia Southern (11/25/05)

FT Attempts 4
vs Georgia Southern (11/25/05)

Assists 1
vs Georgia Southern (11/25/05)

Steals 2
vs Houston (11/22/05)

Minutes Played 8
vs Houston (11/22/05)

Miscellaneous
Double Figure Scoring 0
Double Figure Rebounding 0
Double-Doubles 0
Games Led MT in Scoring 0
Games Led MT in Rebounding 0
Games With 20+ Points 0

NOTES.....

Posted a career-high two blocks against North Dakota State.

PITTMAN CAREER STATISTICS

YEAR	GP-GS	MIN	FG-A	PCT	3FG-A	PCT	FT-A	PCT	O-D-TOT	AVG	PF	A	TO	BLK	ST	PTS	AVG
2005-06	5-0	28	1-8	.125	0-0	.000	2-4	.500	8-2-10	2.0	5	1	3	2	2	4	0.8
TOTAL	**5-0**	**28**	**1-8**	**.125**	**0-0**	**.000**	**2-4**	**.500**	**8-2-10**	**2.0**	**5**	**1**	**3**	**2**	**2**	**4**	**0.8**

2005-06 MISCELLANEOUS STATS

Tips Controlled
Middle Tennessee 6
Opponents 4

Games Led MT in Scoring
Chrissy Givens 7
Tia Stovall 3
Krystle Horton 1

Games Led MT in Rebounding
Chrissy Givens 5
Tia Stovall 5
Krystle Horton 2

Games Led in Assists
Chrissy Givens 10
Tia Stovall 1
LaCondra Mason 1

Double Figure Scoring Games
Chrissy Givens 9
Tia Stovall 7
Krystle Horton 6
Monique Martin 2
LaCondra Mason 1
Latoya Barclay 1
Johnna Abney 1

20-Point Games
Chrissy Givens 7
Tia Stovall 2
Krystle Horton 1

30-Point Games
Chrissy Givens 1

Double Figure Rebound Games
Tia Stovall 2
Chrissy Givens 1

Doubles-Doubles
Chrissy Givens 1
Tia Stovall 1

Bench Scoring
MT 150
Opponent 150

Scored MT's First Points
Chrissy Givens 4
Tia Stovall 3
Krystle Horton 2
Johnna Abney 1

How MT Scored First Points
Lay-up 4
Free Throws 3
Jumper 2
3-Point 1

First Subs
Latoya Barclay 4
Monique Martin 4
Lakira Boyd 2

Free Throws Last Four Minutes
Chrissy Givens 18-22
Tia Stovall 7-9
Brittany Pittman 2-2
Johnna Abney 2-2
Monique Martin 1-2
LaCondra Mason 1-1

Charges Drawn
Tia Stovall 4
Lakira Boyd 2
Latoya Barclay 2
Monique Martin 1
Krystle Horton 1
Johnna Abney 1

Old Fashion Three-Point Play
Chrissy Givens 3-4
Tia Stovall 3-3
Monique Martin 1-1
LaCondra Mason 1-1
Starr Orr 1-1
Krystle Horton 1-2

Shot Clock Violations
Middle Tennessee 9
Opponents 2

Lane Violations
Middle Tennessee 4
Opponents 3

Technical Foul Free Throws
Middle Tennessee 2-2
Opponents 0-0

Record by Starting Lineup
Stovall, Givens, Horton, Mason, Abney 4-1
Stovall, Givens, Mason, Abney, Boyd 2-1
Stovall, Givens, Horton, Martin, Abney 0-2

Middle Tennessee's Record When
Controlling the Tip 4-2
Opponents Control the Tip 2-2
Scoring First 3-3
Opponents Score First 3-1
Leading at Half 6-1
Trailing at Half 0-2
Tied at Half 0-1
Leading with 5:00 Left 6-2
Trailing with 5:00 Left 0-2
Tied with 5:00 Left 0-0

MT Outrebounds Opponent 3-2
MT is Outrebounded 3-2
Rebounds are Even 0-0
MT Commits More Turnovers 0-2
Opponents Commit More Turnovers 6-2
Turnovers are the Same 0-0
MT Has More FT Attempts 4-2
Opponent Has More FT Attempts 2-2
FT Attempts Are the Same 0-0

MT Shoots 50 percent or Better 2-0
MT Shoots Less Than 50 Percent 4-4
Opponents Shoot 50 Percent Or Better 1-3
Opponent Shoots Less Than 50 Percent 5-1
Opponent Shoots Better Than MT 0-4

MT Bench Outscores Opponent 2-2
Opponent Bench Outscores MT 4-2
Bench Points Are Even 0-0

MT Scores Less Than 70 2-3
MT Scores Between 70-79 3-1
MT Scores Between 80-89 1-0
MT Scores Between 90-99 0-0

Opponent Scores Less Than 70 5-1
Opponent Scores Between 70-79 1-2
Opponent Scores Between 80-89 0-0
Opponent Scores Between 90-99 0-1

On Sunday 1-1
On Monday 0-1
On Tuesday 1-0
On Wednesday 0-1
On Thursday 1-0
On Friday 2-1
On Saturday 1-0

In November 3-2
In December 3-2

GAME 1, November 18, 2005

MIDDLE TENNESSEE 66
CHATTANOOGA 77

MT (76)	FG	3FG	FT	R	F	TP	A	T	B	S	MIN
Horton*	5-13	0-0	4-4	5	4	14	1	2	0	3	35
Stovall*	2-5	0-0	3-4	9	4	7	0	0	0	1	37
Martin*	3-10	1-3	0-1	4	4	7	0	1	0	1	12
Abney*	3-4	2-3	0-0	0	5	8	1	3	0	1	20
Givens*	7-27	1-11	3-3	15	3	18	7	7	0	1	39
Mason	2-6	1-2	0-2	4	3	5	0	2	1	1	29
Barclay	2-5	0-3	1-1	1	3	5	1	3	0	1	20
Boyd	0-0	0-0	2-4	3	1	2	0	0	1	0	8
TEAM				1							
Totals	**24-70**	**5-22**	**13-19**	**42**	**27**	**66**	**10**	**18**	**2**	**9**	**200**

FG% (34.3) 3-Pt. FG% (22.7) F Throw %(68.4)

UTC (76)	FG	3FG	FT	R	F	TP	A	T	B	S	MIN
Roberson*	10-13	0-0	1-1	13	3	21	0	3	0	2	35
Brown*	4-9	3-6	4-4	7	3	15	0	2	0	1	32
Hall*	1-6	0-2	4-5	1	2	6	5	6	0	2	28
Mattison*	4-7	0-0	8-13	8	2	16	5	4	0	0	35
Anderson*	5-9	0-2	3-6	8	5	13	6	4	2	1	37
McCoy	0-0	0-0	0-0	0	0	0	0	1	0	0	2
Hand	0-4	0-3	0-0	1	1	0	3	2	0	0	10
Mohr	0-0	0-0	0-0	0	0	0	0	1	0	0	4
Moore	1-2	1-1	0-0	1	0	3	0	1	0	0	5
Spann	1-1	0-0	0-0	1	1	2	0	0	0	0	9
Ogan	0-0	0-0	0-0	0	1	0	0	1	0	0	3
Totals	**26-51**	**4-14**	**20-29**	**40**	**18**	**76**	**19**	**25**	**2**	**6**	**200**

TOTAL FG% (51.0) 3-Pt. FG% (28.6) F Throw %(69.0)

Officials: Alicia Walker, Stacey Rymer, Sheryl Ball

Technical fouls: Middle Tennessee-None. Chattanooga-None.

Attendance: 1544

Score by Periods	1st	2nd	Total
Middle Tennessee	28	38	66
Chattanooga	28	48	76

GAME 4, November 26, 2005

MIDDLE TENNESSEE 77
EASTERN KENTUCKY 66

EKU (66)	FG	3FG	FT	R	F	TP	A	T	B	S	MIN
Cazee*	4-9	3-6	2-2	4	4	13	1	3	0	1	27
Shelton*	4-6	1-1	8-8	2	5	17	4	9	0	0	30
Arnold*	0-5	0-1	0-1	0	1	0	3	2	0	0	21
Jenkins*	5-8	0-0	1-3	8	2	11	2	2	0	0	22
Hala'ap'api*	3-5	0-0	0-2	6	3	6	0	1	1	0	19
Pierre	3-6	0-0	2-2	4	0	8	0	0	0	1	20
Wood	0-0	0-0	0-0	1	0	0	0	0	0	0	4
Patterson	0-0	0-0	0-1	0	0	0	0	0	0	0	3
Thiem	2-7	1-2	3-5	4	3	8	1	2	0	3	24
Dunn	0-1	0-0	0-0	1	2	0	0	2	1	1	7
Bowers	0-0	0-0	0-0	0	1	0	0	0	0	0	5
Dubbert	0-0	0-0	1-2	1	2	1	0	1	0	0	6
Johnson	1-3	0-0	0-0	2	2	2	1	3	0	1	12
TEAM				4							
Totals	**22-50**	**5-10**	**17-26**	**37**	**25**	**66**	**12**	**25**	**2**	**7**	**200**

TOTAL FG% (44.0) 3-Pt. FG% (50.0) F Throw %(65.4)

MT (77)	FG	3FG	FT	R	F	TP	A	T	B	S	MIN
Abney*	0-2	0-1	0-0	1	4	0	1	5	0	0	18
Mason*	1-4	1-4	0-2	0	4	3	2	0	0	0	20
Horton*	8-9	0-0	2-2	4	3	18	0	1	1	2	35
Stovall*	2-10	0-0	5-6	10	3	9	0	2	0	2	35
Givens*	12-22	0-1	6-9	8	2	30	3	1	0	9	40
Martin	5-10	0-1	5-9	5	3	15	0	4	0	0	20
Barclay	0-1	0-0	0-0	3	3	0	3	0	0	2	22
Boyd	1-1	0-0	0-0	1	1	2	0	3	0	1	10
TEAM				3							
Totals	**29-59**	**1-7**	**18-28**	**35**	**23**	**77**	**9**	**16**	**1**	**16**	**200**

TOTAL FG% (49.2) 3-Pt. FG% (14.3) F Throw % (64.3)

Officials: Robin Ensminger, Troy Winders, Fred Lerma

Technical fouls: Eastern Kentucky-None. Middle Tennessee-None.

Attendance: 1126

Score by Periods	1st	2nd	Total
Eastern Kentucky	29	37	66
Middle Tennessee	39	38	77

GAME 2, November 22, 2005

MIDDLE TENNESSEE 62
HOUSTON 35

UH (35)	FG	3FG	FT	R	F	TP	A	T	B	S	MIN
Fryters*	2-5	0-0	2-3	8	2	6	0	5	0	0	27
Gibson*	0-4	0-0	5-6	1	3	5	2	9	0	0	24
Hawkins*	4-11	0-4	2-4	3	3	10	0	3	1	2	31
Meyers*	2-4	0-0	0-4	5	3	4	2	3	0	4	37
McKinney*	2-2	0-0	0-0	4	3	4	0	0	0	0	22
Steele	1-1	0-0	1-2	2	0	3	0	2	0	0	10
Creel	0-0	0-0	1-2	3	2	1	0	1	0	0	11
Glover	0-2	0-2	0-0	4	3	0	0	3	0	0	16
Moore	1-10	0-6	0-0	2	0	2	3	3	0	0	22
TEAM					2						
Totals	**12-39**	**0-12**	**11-21**	**34**	**19**	**35**	**7**	**29**	**1**	**6**	**200**

TOTAL FG%(30.8) 3-Pt. FG%(0.0) F Throw %(52.4)

MT (62)	FG	3FG	FT	R	F	TP	A	T	B	S	MIN
Abney*	1-7	1-6	2-2	3	2	5	2	0	0	2	30
Mason*	1-8	0-5	2-2	6	1	4	1	0	0	1	24
Horton*	5-7	0-0	3-4	7	3	13	2	1	0	2	30
Stovall*	5-7	0-0	3-4	5	4	13	2	2	0	0	19
Givens*	3-12	0-2	2-2	7	1	8	3	6	0	6	40
Martin	5-16	0-5	1-1	3	1	11	1	3	1	1	16
Barclay	0-1	0-1	0-0	0	2	0	1	1	0	0	10
Boyd	4-6	0-0	0-0	5	4	8	1	3	0	2	23
Pittman	0-2	0-0	0-0	5	2	0	0	2	0	2	8
TEAM				3				1			
Totals	**24-66**	**1-19**	**13-15**	**44**	**20**	**62**	**13**	**19**	**1**	**16**	**200**

TOTAL FG% (36.4) 3-Pt. FG% (5.3) F Throw % (86.7)

Officials: Ernie Solis, Issac Johnson, Erica Bradley

Technical fouls: Houston-None. Middle Tennessee-None.

Attendance: 2622

Score by Periods	1st	2nd	Total
Houston	19	16	35
Middle Tennessee	29	33	62

GAME 5, November 30, 2005

MIDDLE TENNESSEE 72
GEORGIA 90

UGA (90)	FG	3FG	FT	R	F	TP	A	T	B	S	MIN
Baker*	9-16	0-0	5-5	6	4	23	4	3	0	9	41
Hardick*	6-9	1-1	0-0	4	4	13	3	7	0	1	28
Chambers*	1-4	0-2	0-0	3	4	2	2	1	0	2	25
Darrah*	10-16	1-4	3-5	7	2	24	4	1	0	1	40
Kendrick*	7-10	2-3	3-4	3	3	19	4	5	0	4	38
Bostice	4-8	0-0	1-4	11	1	9	0	1	1	2	28
TEAM								1			
Totals	**37-63**	**4-10**	**12-18**	**34**	**18**	**90**	**17**	**19**	**1**	**19**	**200**

TOTAL FG% (58.7) 3-Pt. FG%(40.0) F Throw %(66.7)

MT (72)	FG	3FG	FT	R	F	TP	A	T	B	S	MIN
Martin*	2-12	1-4	0-0	3	1	5	1	3	0	1	23
Abney*	1-2	1-2	2-2	2	1	5	2	2	0	2	24
Horton*	4-6	0-0	1-2	7	4	9	1	3	0	1	32
Stovall*	5-9	0-0	3-4	1	2	13	2	3	0	1	21
Givens*	10-22	0-1	4-6	9	3	24	4	5	0	3	40
Mason	2-3	1-2	1-1	2	3	6	0	4	0	0	18
Barclay	1-3	0-1	0-0	0	0	2	1	2	0	1	16
Boyd	2-3	0-0	4-5	5	4	8	0	2	0	0	26
TEAM				2							
Totals	**27-60**	**3-10**	**15-20**	**31**	**18**	**72**	**11**	**24**	**0**	**9**	**200**

TOTAL FG% (45.0) 3-Pt. FG% (30.0) F Throw % (75.0)

Officials: Jeff Caudle, Amy Bonner, Jacob Asher

Technical fouls: Georgia-None. Middle Tennessee-None.

Attendance: 3725

Score by Periods	1st	2nd	Total
#17 Georgia	42	48	90
Middle Tennessee	36	36	72

GAME 3, November 25, 2005

MIDDLE TENNESSEE 80
GEORGIA SOUTHERN 58

GSU (58)	FG	3FG	FT	R	F	TP	A	T	B	S	MIN
Lee*	2-5	0-2	1-2	3	1	5	0	3	0	1	29
Brown*	7-12	1-2	0-0	2	2	15	0	3	0	2	19
Waterman*	1-4	0-0	2-2	6	1	4	1	2	0	1	26
Atwood*	0-7	0-0	4-6	5	2	4	0	3	0	0	24
Newton*	3-9	0-0	2-5	10	3	8	2	0	2	1	26
Dubose	1-2	1-1	0-0	4	2	3	1	4	0	0	18
Henry	1-2	0-0	0-0	7	4	2	0	1	0	0	14
Spoon	0-2	0-0	0-0	4	0	0	0	0	0	0	8
Hilbert	1-3	0-0	0-0	0	2	2	0	1	0	1	10
Melson	6-10	0-3	1-1	2	1	13	1	6	1	0	17
Daley	0-2	0-0	2-2	1	4	2	1	0	1	0	9
TEAM				4							
Totals	**22-58**	**2-8**	**12-18**	**48**	**22**	**58**	**6**	**23**	**4**	**6**	**200**

TOTAL FG% (37.9) 3-Pt. FG% (25.0) F Throw % (66.7)

MT (80)	FG	3FG	FT	R	F	TP	A	T	B	S	MIN
Abney*	3-7	3-7	0-0	0	1	9	2	1	0	2	25
Mason*	4-7	3-4	0-0	4	3	11	3	3	0	3	28
Horton*	6-12	0-0	0-0	1	4	12	0	1	0	1	25
Stovall*	3-5	0-0	0-1	6	3	6	2	0	0	2	26
Givens*	7-14	2-4	7-10	9	1	23	3	2	0	5	34
Martin	3-9	1-3	6-10	3	1	13	0	4	0	1	18
Barclay	0-2	0-1	0-0	0	2	0	1	2	1	1	15
Boyd	1-2	0-0	2-2	2	3	4	2	0	0	0	23
Pittman	0-1	0-0	2-4	2	1	2	1	0	0	0	6
TEAM				3				2			
Totals	**27-59**	**9-19**	**17-27**	**30**	**19**	**80**	**14**	**15**	**1**	**15**	**200**

TOTAL FG% (45.8) 3-Pt. FG% (47.4) F Throw % (63.0)

Officials: Robin Ensminger, Troy Winders, Cole Womack

Technical fouls: Georgia Southern-None. Middle Tennessee-None.

Attendance: 2025

Score by Periods	1st	2nd	Total
Georgia Southern	21	37	58
Middle Tennessee	39	41	80

GAME 6, December 2, 2005

MIDDLE TENNESSEE 79
SOUTH DAKOTA STATE 72

MT (79)	FG	3FG	FT	R	F	TP	A	T	B	S	MIN
Horton*	9-14	0-0	8-9	7	2	26	0	4	0	3	39
Stovall*	3-8	0-0	6-8	5	4	12	2	6	1	1	32
Abney*	0-1	0-1	2-2	1	4	2	2	2	0	1	31
Mason*	2-3	1-1	2-4	6	3	7	1	2	3	1	28
Givens*	10-18	1-3	6-8	4	3	27	5	4	0	4	40
Martin	2-7	0-1	0-0	1	4	4	0	0	0	2	11
Barclay	0-1	0-0	0-0	1	1	0	0	0	0	0	10
Boyd	0-0	0-0	1-2	4	2	1	1	1	0	1	9
TEAM				3							
Totals	**26-52**	**2-6**	**25-33**	**32**	**23**	**79**	**11**	**19**	**4**	**13**	**200**

TOTAL FG% (50.0) 3-Pt. FG% (33.3) F Throw % (75.8)

SDSU (72)	FG	3FG	FT	R	F	TP	A	T	B	S	MIN
Vogel*	5-14	1-3	8-9	4	4	19	2	4	0	1	32
Warkenthien*	4-6	3-5	2-2	4	4	13	1	0	0	0	24
Gilbert*	3-8	0-0	4-6	6	3	10	2	2	0	2	27
Verdegan*	5-7	1-1	2-3	7	2	13	3	4	0	0	31
Sieler*	2-9	0-5	0-0	5	4	4	3	3	0	0	25
Carda	0-2	0-1	0-1	5	3	0	0	1	1	0	10
Meier	1-2	1-1	2-2	2	1	5	0	3	0	2	9
Oistad	0-0	0-0	0-1	0	0	0	1	1	0	1	8
Meckley	2-6	0-2	4-4	2	2	8	2	0	0	0	13
Muckenhirn	0-4	0-2	0-0	2	1	0	0	4	0	2	15
Grimsrud	0-1	0-0	0-0	3	0	0	1	0	0	0	6
TEAM				1							
Totals	**22-59**	**6-20**	**22-28**	**41**	**24**	**72**	**15**	**22**	**1**	**8**	**200**

TOTAL FG% (37.3) 3-Pt. FG% (30.0) F Throw % (78.6)

Officials: Scott Doberstein, Ben Franson, Jeff Sylliaasen

Technical fouls: Middle Tennessee-None. South Dakota St-None.

Attendance: 1812

Score by Periods	1st	2nd	Total
Middle Tennessee	34	45	79
South Dakota State	29	43	72

GAME 7, December 4, 2005

MIDDLE TENNESSEE 58
NORTH DAKOTA STATE 65

MT (58)	FG	3FG	FT	R	F	TP	A	T	B	S	MIN
Horton*	3-7	0-0	0-2	5	4	6	0	3	0	1	26
Stovall*	7-11	0-0	1-2	10	3	15	0	3	2	2	40
Abney*	1-5	1-5	0-0	0	5	3	3	1	0	1	19
Mason*	1-6	0-2	1-1	4	4	3	1	1	1	3	34
Givens*	7-18	2-4	7-11	7	4	23	7	4	0	2	39
Martin*	1-2	1-1	0-0	1	2	3	0	0	0	0	7
Barclay*	1-6	1-4	0-0	1	3	3	2	0	0	0	21
Boyd	0-2	0-0	0-0	2	0	0	0	1	0	0	7
Pittman	1-4	0-0	0-0	2	0	2	0	0	2	0	7
TEAM				2				3			
Totals	**22-61**	**5-16**	**9-16**	**34**	**25**	**58**	**13**	**16**	**5**	**9**	**200**

TOTAL FG% (36.1) 3-Pt. FG% (38.5) F Throw % (56.3)

NDSU (65)	FG	3FG	FT	R	F	TP	A	T	B	S	MIN
Dahlen*	0-3	0-1	6-6	6	4	6	1	2	0	0	35
Heintzelman*	5-10	1-2	0-0	6	3	11	3	3	0	0	22
Gibbs*	1-3	0-0	1-2	6	3	3	0	3	3	1	30
Lorenz*	7-16	1-2	6-9	11	3	21	6	4	0	3	37
Bue*	5-9	0-0	3-4	7	1	13	4	2	0	0	25
Dahlen	0-0	0-0	0-0	0	0	0	0	0	0	0	1
Penley	0-0	0-0	0-0	0	0	0	0	0	0	0	1
Ellison	2-3	0-1	2-2	0	3	6	2	3	0	0	13
Slyt	0-2	0-1	1-2	1	0	1	0	1	0	0	12
Sonstelie	1-3	0-2	2-4	3	0	4	0	3	0	1	24
TEAM				1							
Totals	**21-49**	**2-9**	**21-29**	**41**	**17**	**65**	**16**	**21**	**3**	**5**	**200**

TOTAL FG% (42.9) 3-Pt. FG% (22.2) F Throw % (72.4)

Officials: Doug Knight, Jeff Hamre, Keith Kusler

Technical fouls: Middle Tennessee-None. North Dakota St-None.

Attendance: 2072

Score by Periods	1st	2nd	Total
Middle Tennessee	17	41	58
North Dakota State	30	35	65

GAME 8, December 8, 2005

MIDDLE TENNESSEE 69
GEORGIA STATE 51

GSU (51)	FG	3FG	FT	R	F	TP	A	T	B	S	MIN
Smith*	1-4	0-0	0-1	5	2	2	0	1	1	0	25
Ro-Jensen*	2-7	1-4	0-0	5	5	5	5	6	0	4	29
Strickland*	2-3	0-1	2-2	1	0	6	2	3	0	0	20
Rucker*	3-3	0-0	1-2	3	1	7	0	5	0	2	38
Thomas*	6-13	0-2	1-2	2	3	13	2	1	1	0	29
Hollins	5-9	0-1	0-2	7	2	10	1	3	2	1	24
Monroe	1-4	0-0	0-0	1	0	2	0	0	0	0	7
Head	0-2	0-0	0-0	1	1	0	0	1	0	0	8
Richmond	0-2	0-1	6-7	3	1	6	0	2	0	0	18
Gilbert	0-1	0-0	0-0	1	0	0	0	1	0	0	2
TEAM				7							
Totals	**20-48**	**1-9**	**10-16**	**36**	**15**	**51**	**10**	**23**	**4**	**7**	**200**

TOTAL FG% (41.7) 3-Pt. FG% (11.1) F Throw % (62.5)

MT (69)	FG	3FG	FT	R	F	TP	A	T	B	S	MIN
Abney*	2-10	2-10	0-0	0	3	6	1	0	0	1	26
Mason*	3-8	1-5	0-0	3	2	7	2	1	1	1	25
Stovall*	9-11	0-0	3-5	8	3	21	4	1	0	4	40
Givens*	8-18	0-3	4-6	7	3	20	4	3	1	4	40
Boyd*	4-8	0-0	1-2	6	2	9	0	3	0	2	33
Martin	1-7	0-3	1-2	6	0	3	2	1	1	1	15
Barclay	1-3	1-3	0-0	0	3	3	2	0	0	1	14
Pittman	0-1	0-0	0-0	1	2	0	0	1	0	0	7
TEAM				6							
Totals	**28-66**	**4-24**	**9-15**	**37**	**18**	**69**	**15**	**10**	**3**	**14**	**200**

TOTAL FG% (42.4) 3-Pt. FG% (16.0) F Throw % (60.0)

Officials: Metta Roberts, Troy Winders, Dawn Marsh

Technical fouls: Georgia State-None. Middle Tennessee-None.

Attendance: 1508

Score by Periods	1st	2nd	Total
Georgia State	27	24	51
Middle Tennessee	43	26	69

GAME 9, December 18, 2005

MIDDLE TENNESSEE 79
PENN STATE 65

MT (79)	FG	3FG	FT	R	F	TP	A	T	B	S	MIN
Stovall*	8-20	0-0	5-6	8	4	21	3	0	3	4	40
Boyd*	0-0	0-0	2-2	0	4	2	0	4	0	1	13
Abney*	1-4	1-4	0-0	1	4	3	0	1	0	0	14
Mason*	1-1	1-1	0-0	0	1	3	1	1	0	0	7
Givens*	6-12	0-0	7-12	8	4	19	8	1	0	4	40
Martin	1-4	0-0	3-4	2	2	5	0	1	0	2	12
Horton	2-7	0-0	5-6	6	4	9	0	3	0	2	27
Orr	2-8	0-1	2-2	3	4	6	0	0	0	2	21
Barclay	2-4	1-3	6-6	2	3	11	0	0	0	0	26
Pittman	0-0	0-0	0-0	0	0	0	0	0	0	0	0+
TEAM				5				3			
Totals	**23-60**	**3-9**	**30-38**	**35**	**30**	**79**	**12**	**14**	**3**	**15**	**200**

TOTAL FG% (38.3) 3-Pt. FG% (33.3) F Throw % (78.9)

PSU (65)	FG	3FG	FT	R	F	TP	A	T	B	S	MIN
Brown*	3-5	0-0	4-5	1	5	10	0	4	4	0	21
Vynuchalova*	0-1	0-0	1-2	1	1	1	0	1	2	1	15
O'Rourke*	1-4	0-0	7-8	0	5	9	4	5	0	1	35
Squire*	3-8	1-2	12-12	5	4	19	0	6	0	0	38
Gissendanner*	6-8	0-0	0-0	3	5	12	1	1	1	0	22
Williams	2-7	0-0	2-3	3	3	6	0	0	0	0	24
Molinaro	2-2	0-0	1-2	5	3	5	2	0	0	0	20
Mark	0-0	0-0	0-0	2	2	0	0	3	0	0	4
Renfro	1-3	0-0	1-2	2	1	3	0	3	2	0	21
Team				7							
Totals	**18-38**	**1-2**	**28-34**	**29**	**29**	**65**	**7**	**23**	**9**	**2**	**200**

TOTAL FG% (47.4) 3-Pt. FG% (50.0) F Throw % (82.4)

Officials: Mary Day, Terri Maddock, Erica Bradley

Technical fouls: Middle Tennessee-None. Penn State-Team.

Attendance: 527

Score by Periods	1st	2nd	Total
Middle Tennessee	33	46	79
Penn State	34	31	65

GAME 10, December 19, 2005

MIDDLE TENNESSEE 69
UAB 71

MT (69)	FG	3FG	FT	R	F	TP	A	T	B	S	MIN
Stovall*	3-8	0-0	4-6	9	4	10	2	6	0	4	40
Boyd*	1-3	0-0	2-2	1	0	4	0	0	0	0	12
Abney*	4-5	3-4	0-0	2	3	11	0	3	0	1	35
Mason*	1-1	0-0	0-0	1	2	2	1	1	0	1	19
Givens*	10-11	1-1	4-5	9	3	25	4	11	0	1	40
Martin	0-2	0-1	0-0	0	1	0	0	0	0	0	4
Horton	4-7	0-0	2-4	3	3	10	0	2	0	1	28
Orr	1-5	0-4	3-4	2	2	5	1	1	0	0	17
Barclay	1-4	0-2	0-0	2	2	2	0	1	0	1	5
TEAM				3				2			
Totals	**25-46**	**4-12**	**15-21**	**32**	**20**	**69**	**8**	**27**	**0**	**9**	**200**

TOTAL FG% (54.3) 3-Pt. FG% (33.3) F Throw % (71.4)

UAB (71)	FG	3FG	FT	R	F	TP	A	T	B	S	MIN
Larry*	3-4	1-1	1-4	5	3	8	1	2	0	0	26
Moore*	2-2	0-0	0-0	0	4	4	0	1	0	1	9
McFadden*	5-16	1-1	5-6	5	1	16	2	1	0	1	36
Murray*	1-4	0-2	0-1	0	1	2	0	3	0	3	13
Jones*	4-9	0-2	0-0	1	0	8	2	4	0	2	28
Guzman	7-10	1-2	8-10	2	2	23	5	5	0	2	35
Berry	2-4	0-0	2-2	4	3	6	0	2	0	2	25
Ingram	2-6	0-0	0-0	5	3	4	0	1	0	1	28
TEAM				3							
Totals	**26-55**	**3-8**	**16-23**	**25**	**17**	**71**	**10**	**19**	**0**	**12**	**200**

TOTAL FG% (47.3) 3-Pt. FG% (37.5) F Throw % (69.6)

Officials: Wesley Dean, Doug Cloud, Leslie Claybrook

Technical fouls: Middle Tennessee-None. UAB-None.

Attendance: 523

Score by Periods	1st	2nd	Total
Middle Tennessee	44	25	69
UAB	34	37	71

THE STAT CREW SYSTEM
Middle Tennessee Combined Team Statistics (as of Dec 21, 2005)
All games

RECORD:	OVERALL	HOME	AWAY	NEUTRAL
ALL GAMES.....	(6-4)	(4-1)	(1-3)	(1-0)
CONFERENCE.....	(0-0)	(0-0)	(0-0)	(0-0)
NON-CONFERENCE.....	(6-4)	(4-1)	(1-3)	(1-0)

				---TOTAL---			---3-PTS---				----REBOUNDS----										
##	Player	GP-GS	Min--Avg	FG-FGA	Pct	3FG-FGA	Pct	FT-FTA	Pct	Off	Def	Tot	Avg	PF	FO	A	TO	Blk	Stl	Pts	Avg
22	Givens, Chrissy....	10-10	392 39.2	80-174	.460	7-30	.233	50-72	.694	19	64	83	8.3	27	0	48	44	1	39	217	21.7
04	Horton, Krystle....	9-7	277 30.8	46-82	.561	0-0	.000	25-33	.758	22	23	45	5.0	31	0	4	20	1	16	117	13.0
21	Stovall, Tia.....	10-10	330 33.0	47-94	.500	0-0	.000	33-46	.717	29	42	71	7.1	34	0	17	23	6	21	127	12.7
01	Martin, Monique....	10-2	138 13.8	23-79	.291	4-22	.182	16-27	.593	13	15	28	2.8	19	0	4	17	2	9	66	6.6
12	Orr, Starr.....	2-0	38 19.0	3-13	.231	0-5	.000	5-6	.833	2	3	5	2.5	6	0	1	1	0	2	11	5.5
02	Abney, Johnna.....	10-10	242 24.2	16-47	.340	14-43	.326	6-6	1.000	2	8	10	1.0	32	2	14	18	0	11	52	5.2
03	Mason, LaCondra....	10-8	232 23.2	18-47	.383	9-26	.346	6-12	.500	9	21	30	3.0	26	0	12	15	6	11	51	5.1
31	Boyd, Lakira.....	10-3	164 16.4	13-25	.520	0-0	.000	14-19	.737	15	14	29	2.9	21	0	4	17	1	7	40	4.0
14	Barclay, Latoya....	10-0	159 15.9	8-30	.267	3-18	.167	7-7	1.000	4	6	10	1.0	22	0	11	9	1	7	26	2.6
43	Pittman, Brittany..	5-0	28 5.6	1-8	.125	0-0	.000	2-4	.500	8	2	10	2.0	5	0	1	3	2	2	4	0.8
	TEAM.....									19	12	31	3.1	0			11				
	Total.....	10	2000	255-599	.426	37-144	.257	164-232	.707	142	210	352	35.2	223	2	116	178	20	125	711	71.1
	Opponents.....	10	2000	226-510	.443	28-102	.275	169-242	.698	126	239	365	36.5	204	-	119	229	27	78	649	64.9

TEAM STATISTICS	MT	OPP
SCORING.....	711	649
Points per game.....	71.1	64.9
Scoring margin.....	+6.2	-
FIELD GOALS-ATT.....	255-599	226-510
Field goal pct.....	.426	.443
3 POINT FG-ATT.....	37-144	28-102
3-point FG pct.....	.257	.275
3-pt FG made per game..	3.7	2.8
FREE THROWS-ATT.....	164-232	169-242
Free throw pct.....	.707	.698
REBOUNDS.....	352	365
Rebounds per game.....	35.2	36.5
Rebounding margin.....	-1.3	-
ASSISTS.....	116	119
Assists per game.....	11.6	11.9
TURNOVERS.....	178	229
Turnovers per game.....	17.8	22.9
Turnover margin.....	+5.1	-
Assist/turnover ratio..	0.7	0.5
STEALS.....	125	78
Steals per game.....	12.5	7.8
BLOCKS.....	20	27
Blocks per game.....	2.0	2.7
WINNING STREAK.....	0	-
Home win streak.....	1	-
ATTENDANCE.....	11006	6478
Home games-Avg/Game....	5-2201	4-1488
Neutral site-Avg/Game..	-	1-527

SCORE BY PERIODS:	1st	2nd		Total
Middle Tennessee.....	342	369	-	711
Opponents.....	293	356	-	649

DATE	OPPONENT	W/L	SCORE	ATTEND
11/18/05	at Chattanooga	L	66-76	1544
11/22/05	HOUSTON	W	62-35	2622
11/25/05	GEORGIA SOUTHERN	W	80-58	2025
11/26/05	EASTERN KENTUCKY	W	77-66	1126
11/30/05	#17 GEORGIA	L	72-90	3725
12/2/05	at South Dakota State	W	79-72	1812
12/04/05	at North Dakota State	L	58-65	2072
12/08/05	GEORGIA STATE	W	69-51	1508
12/18/05	vs Penn State	W	79-65	527
12/19/05	at UAB	L	69-71	523

THE STAT CREW SYSTEM
Middle Tennessee Game-by-Game Highs (as of Dec 21, 2005)
All games

Opponent	Date	Score	WL	POINTS	REBOUNDS	ASSISTS	STEALS	BLOCKED SHOTS
at Chattanooga	11/18/05	66-76	L	18-Givens, Chris	15-Givens, Chris	7-Givens, Chris	3-Horton, Kryst	1-Boyd, Lakira Mason, LaCond
HOUSTON	11/22/05	62-35	W	13-Stovall, Tia Horton, Kryst	7-Horton, Kryst Givens, Chris	3-Givens, Chris	6-Givens, Chris	1-Martin, Moniq
GEORGIA SOUTHERN	11/25/05	80-58	W	23-Givens, Chris	9-Givens, Chris	3-Givens, Chris Mason, LaCond	5-Givens, Chris	1-Barclay, Lato
EASTERN KENTUCKY	11/26/05	77-66	W	30-Givens, Chris	10-Stovall, Tia	3-Givens, Chris Barclay, Lato	9-Givens, Chris	1-Horton, Kryst
#17 GEORGIA	11/30/05	72-90	L	24-Givens, Chris	9-Givens, Chris	4-Givens, Chris	3-Givens, Chris	None
at South Dakota State	12/2/05	79-72	W	27-Givens, Chris	7-Horton, Kryst	5-Givens, Chris	4-Givens, Chris	3-Mason, LaCond
at North Dakota State	12/04/05	58-65	L	23-Givens, Chris	10-Stovall, Tia	7-Givens, Chris	3-Mason, LaCond	2-Pittman, Brit Stovall, Tia
GEORGIA STATE	12/08/05	69-51	W	21-Stovall, Tia	8-Stovall, Tia	4-Givens, Chris Stovall, Tia	4-Givens, Chris Stovall, Tia	1-Mason, LaCond Martin, Moniq Givens, Chris
vs Penn State	12/18/05	79-65	W	21-Stovall, Tia	8-Givens, Chris Stovall, Tia	8-Givens, Chris	4-Stovall, Tia Givens, Chris	3-Stovall, Tia
at UAB	12/19/05	69-71	L	25-Givens, Chris	9-Givens, Chris Stovall, Tia	4-Givens, Chris	4-Stovall, Tia	None

THE STAT CREW SYSTEM
Middle Tennessee Team High/Low Analysis (as of Dec 21, 2005)
All games

Middle Tennessee - TEAM GAME HIGHS

POINTS.....	80		vs Georgia Southern (11/25/05)
	79		vs Penn State (12/18/05)
	79		at South Dakota State (12/2/05)
	77		vs Eastern Kentucky (11/26/05)
	72		vs #17 Georgia (11/30/05)
FIELD GOALS MADE.....	29		vs Eastern Kentucky (11/26/05)
	28		vs Georgia State (12/08/05)
FIELD GOAL ATTEMPTS.....	70		at Chattanooga (11/18/05)
	66		vs Georgia State (12/08/05)
	66		vs Houston (11/22/05)
FIELD GOAL PERCENTAGE.....	.543	(25-46)	at UAB (12/19/05)
	.500	(26-52)	at South Dakota State (12/2/05)
3 PT FIELD GOALS MADE.....	9		vs Georgia Southern (11/25/05)
	5		at North Dakota State (12/04/05)
	5		at Chattanooga (11/18/05)
3 PT FG ATTEMPTS.....	24		vs Georgia State (12/08/05)
	22		at Chattanooga (11/18/05)
3 PT FG PERCENTAGE.....	.474	(9-19)	vs Georgia Southern (11/25/05)
	.333	(4-12)	at UAB (12/19/05)
	.333	(3-9)	vs Penn State (12/18/05)
	.333	(2-6)	at South Dakota State (12/2/05)
FREE THROWS MADE.....	30		vs Penn State (12/18/05)
	25		at South Dakota State (12/2/05)
FREE THROW ATTEMPTS.....	38		vs Penn State (12/18/05)
	33		at South Dakota State (12/2/05)
FREE THROW PERCENTAGE.....	.867	(13-15)	vs Houston (11/22/05)
	.789	(30-38)	vs Penn State (12/18/05)
REBOUNDS.....	44		vs Houston (11/22/05)
	42		at Chattanooga (11/18/05)
ASSISTS.....	15		vs Georgia State (12/08/05)
	14		vs Georgia Southern (11/25/05)
STEALS.....	16		vs Eastern Kentucky (11/26/05)
	16		vs Houston (11/22/05)
BLOCKED SHOTS.....	5		at North Dakota State (12/04/05)
	4		at South Dakota State (12/2/05)
TURNOVERS.....	27		at UAB (12/19/05)
	24		vs #17 Georgia (11/30/05)
FOULS.....	30		vs Penn State (12/18/05)
	27		at Chattanooga (11/18/05)

THE STAT CREW SYSTEM
Middle Tennessee High/Low Analysis (as of Dec 21, 2005)
All games

	Opponent - GAME HIGHS	
POINTS.....	90	vs #17 Georgia (11/30/05)
	76	at Chattanooga (11/18/05)
	72	at South Dakota State (12/2/05)
	71	at UAB (12/19/05)
	66	vs Eastern Kentucky (11/26/05)
FIELD GOALS MADE.....	37	vs #17 Georgia (11/30/05)
	26	at UAB (12/19/05)
	26	at Chattanooga (11/18/05)
FIELD GOAL ATTEMPTS.....	63	vs #17 Georgia (11/30/05)
	59	at South Dakota State (12/2/05)
FIELD GOAL PERCENTAGE.....	.587 (37-63)	vs #17 Georgia (11/30/05)
	.510 (26-51)	at Chattanooga (11/18/05)
3 PT FIELD GOALS MADE.....	6	at South Dakota State (12/2/05)
	5	vs Eastern Kentucky (11/26/05)
3 PT FG ATTEMPTS.....	20	at South Dakota State (12/2/05)
	14	at Chattanooga (11/18/05)
3 PT FG PERCENTAGE.....	.500 (5-10)	vs Eastern Kentucky (11/26/05)
	.500 (1-2)	vs Penn State (12/18/05)
FREE THROWS MADE.....	28	vs Penn State (12/18/05)
	22	at South Dakota State (12/2/05)
FREE THROW ATTEMPTS.....	34	vs Penn State (12/18/05)
	29	at North Dakota State (12/04/05)
	29	at Chattanooga (11/18/05)
FREE THROW PERCENTAGE.....	.824 (28-34)	vs Penn State (12/18/05)
	.786 (22-28)	at South Dakota State (12/2/05)
REBOUNDS.....	48	vs Georgia Southern (11/25/05)
	41	at North Dakota State (12/04/05)
	41	at South Dakota State (12/2/05)
ASSISTS.....	19	at Chattanooga (11/18/05)
	17	vs #17 Georgia (11/30/05)
STEALS.....	19	vs #17 Georgia (11/30/05)
	12	at UAB (12/19/05)
BLOCKED SHOTS.....	9	vs Penn State (12/18/05)
	4	vs Georgia State (12/08/05)
	4	vs Georgia Southern (11/25/05)
TURNOVERS.....	29	vs Houston (11/22/05)
	25	vs Eastern Kentucky (11/26/05)
	25	at Chattanooga (11/18/05)
FOULS.....	29	vs Penn State (12/18/05)
	25	vs Eastern Kentucky (11/26/05)

THE STAT CREW SYSTEM
Middle Tennessee High/Low Analysis (as of Dec 21, 2005)
All games

Middle Tennessee - GAME LOWS

POINTS.....	58		at North Dakota State (12/04/05)
	62		vs Houston (11/22/05)
	66		at Chattanooga (11/18/05)
	69		vs Georgia State (12/08/05)
	69		at UAB (12/19/05)
FIELD GOALS MADE.....	22		at North Dakota State (12/04/05)
	23		vs Penn State (12/18/05)
FIELD GOAL ATTEMPTS.....	46		at UAB (12/19/05)
	52		at South Dakota State (12/2/05)
FIELD GOAL PERCENTAGE.....	.343	(24-70)	at Chattanooga (11/18/05)
	.361	(22-61)	at North Dakota State (12/04/05)
3 PT FIELD GOALS MADE.....	1		vs Houston (11/22/05)
	1		vs Eastern Kentucky (11/26/05)
3 PT FG ATTEMPTS.....	6		at South Dakota State (12/2/05)
	7		vs Eastern Kentucky (11/26/05)
3 PT FG PERCENTAGE.....	.053	(1-19)	vs Houston (11/22/05)
	.143	(1-7)	vs Eastern Kentucky (11/26/05)
FREE THROWS MADE.....	9		at North Dakota State (12/04/05)
	9		vs Georgia State (12/08/05)
FREE THROW ATTEMPTS.....	15		vs Houston (11/22/05)
	15		vs Georgia State (12/08/05)
FREE THROW PERCENTAGE.....	.563	(9-16)	at North Dakota State (12/04/05)
	.600	(9-15)	vs Georgia State (12/08/05)
REBOUNDS.....	30		vs Georgia Southern (11/25/05)
	31		vs #17 Georgia (11/30/05)
ASSISTS.....	8		at UAB (12/19/05)
	9		vs Eastern Kentucky (11/26/05)
STEALS.....	9		at Chattanooga (11/18/05)
	9		vs #17 Georgia (11/30/05)
	9		at North Dakota State (12/04/05)
	9		at UAB (12/19/05)
BLOCKED SHOTS.....	0		vs #17 Georgia (11/30/05)
	0		at UAB (12/19/05)
TURNOVERS.....	10		vs Georgia State (12/08/05)
	14		vs Penn State (12/18/05)
FOULS.....	18		vs #17 Georgia (11/30/05)
	18		vs Georgia State (12/08/05)

THE STAT CREW SYSTEM
Middle Tennessee High/Low Analysis (as of Dec 21, 2005)
All games

Opponent - GAME LOWS

POINTS.....	35	vs Houston (11/22/05)
	51	vs Georgia State (12/08/05)
	58	vs Georgia Southern (11/25/05)
	65	at North Dakota State (12/04/05)
	65	vs Penn State (12/18/05)
FIELD GOALS MADE.....	12	vs Houston (11/22/05)
	18	vs Penn State (12/18/05)
FIELD GOAL ATTEMPTS.....	38	vs Penn State (12/18/05)
	39	vs Houston (11/22/05)
FIELD GOAL PERCENTAGE.....	.308 (12-39)	vs Houston (11/22/05)
	.373 (22-59)	at South Dakota State (12/2/05)
3 PT FIELD GOALS MADE.....	0	vs Houston (11/22/05)
	1	vs Georgia State (12/08/05)
	1	vs Penn State (12/18/05)
3 PT FG ATTEMPTS.....	2	vs Penn State (12/18/05)
	8	vs Georgia Southern (11/25/05)
	8	at UAB (12/19/05)
3 PT FG PERCENTAGE.....	.000 (0-12)	vs Houston (11/22/05)
	.111 (1-9)	vs Georgia State (12/08/05)
FREE THROWS MADE.....	10	vs Georgia State (12/08/05)
	11	vs Houston (11/22/05)
FREE THROW ATTEMPTS.....	16	vs Georgia State (12/08/05)
	18	vs Georgia Southern (11/25/05)
	18	vs #17 Georgia (11/30/05)
FREE THROW PERCENTAGE.....	.524 (11-21)	vs Houston (11/22/05)
	.625 (10-16)	vs Georgia State (12/08/05)
REBOUNDS.....	25	at UAB (12/19/05)
	29	vs Penn State (12/18/05)
ASSISTS.....	6	vs Georgia Southern (11/25/05)
	7	vs Houston (11/22/05)
	7	vs Penn State (12/18/05)
STEALS.....	2	vs Penn State (12/18/05)
	5	at North Dakota State (12/04/05)
BLOCKED SHOTS.....	0	at UAB (12/19/05)
	1	vs Houston (11/22/05)
	1	vs #17 Georgia (11/30/05)
	1	at South Dakota State (12/2/05)
TURNOVERS.....	19	vs #17 Georgia (11/30/05)
	19	at UAB (12/19/05)
FOULS.....	15	vs Georgia State (12/08/05)
	17	at North Dakota State (12/04/05)
	17	at UAB (12/19/05)

THE STAT CREW SYSTEM
Middle Tennessee Team Game-by-Game Comparison (as of Dec 21, 2005)
All games

Opponent	1st	2nd	Score	Mar	Total FG	FG Pct	3-Pointers	3FG Pct	Free Throws	FT Pct	Rebounds		Assist	TOver	Block	Steal	Fouls
Chattanooga	28/28	38/48	66-76	(10)	24-70/26-51	.343/.510	5-22/ 4-14	.227/.286	13-19/20-29	.684/.690	42/40	+2	10/19	18/25	2/2	9/6	27/18
HOUSTON	29/19	33/16	62-35	+27	24-66/12-39	.364/.308	1-19/ 0-12	.053/.000	13-15/11-21	.867/.524	44/34	+10	13/7	19/29	1/1	16/6	20/19
GEORGIA SOUTHERN	39/21	41/37	80-58	+22	27-59/22-58	.458/.379	9-19/ 2-8	.474/.250	17-27/12-18	.630/.667	30/48	(18)	14/6	15/23	1/4	15/6	19/22
EASTERN KENTUCKY	39/29	38/37	77-66	+11	29-59/22-50	.492/.440	1-7 / 5-10	.143/.500	18-28/17-26	.643/.654	35/37	(2)	9/12	16/25	1/2	16/7	23/25
#17 GEORGIA	36/42	36/48	72-90	(18)	27-60/37-63	.450/.587	3-10/ 4-10	.300/.400	15-20/12-18	.750/.667	31/34	(3)	11/17	24/19	0/1	9/19	18/18
South Dakota State	34/29	45/43	79-72	+7	26-52/22-59	.500/.373	2-6 / 6-20	.333/.300	25-33/22-28	.758/.786	32/41	(9)	11/15	19/22	4/1	13/8	23/24
North Dakota State	17/30	41/35	58-65	(7)	22-61/21-49	.361/.429	5-16/ 2-9	.313/.222	9-16/21-29	.563/.724	34/41	(7)	13/16	16/21	5/3	9/5	25/17
GEORGIA STATE	43/27	26/24	69-51	+18	28-66/20-48	.424/.417	4-24/ 1-9	.167/.111	9-15/10-16	.600/.625	37/36	+1	15/10	10/23	3/4	14/7	18/15
Penn State	33/34	46/31	79-65	+14	23-60/18-38	.383/.474	3-9 / 1-2	.333/.500	30-38/28-34	.789/.824	35/29	+6	12/7	14/23	3/9	15/2	30/29
UAB	44/34	25/37	69-71	(2)	25-46/26-55	.543/.473	4-12/ 3-8	.333/.375	15-21/16-23	.714/.696	32/25	+7	8/10	27/19	0/0	9/12	20/17

Note: Game totals are displayed in the format TEAM/OPPONENT for each category