MIDDLE TENNESSEE
2006-07 BLUE RAIDER BASKETBALL

10 Conference Championships, 6 NCAA Appearances, 2 NIT Appearances

Middle Tennessee Athletic Media Relations ● 1500 Greenland Drive ● Murfreesboro, Tenn. 37132 ● Fax (615) 898-5626
Tony Stinnett, Assistant Media Relations Director (Basketball Contact) ● (615) 904-8209 ● Email - stinnett@goblueraiders.com

2006-07 SCHEDULE/RESULTS

Overall Record: 9-11

Home:	4-4	**Neutral:**	0-3
Away:	5-4	**Sun Belt:**	5-5

November

10	at No. 25 Tennessee	L, 83-52
13	**Cumberland**	**W, 60-47**
17	vs. No. 10 Alabama &	L, 71-62
18	vs. Toledo &	L, 75-69 (OT)
20	vs. College of Charleston &	L, 64-56
27	**Belmont**	**W, 64-57**
30	**Indiana State**	**W, 65-58**

December

4	**Tennessee State**	**W, 67-56**
17	**Louisiana-Monroe ***	**L, 67-65**
20	at Austin Peay	L, 64-63 (OT)
23	at No. 18 Memphis	L, 86-46
28	**Western Kentucky ***	**L, 73-64**
31	at Florida International *	W, 60-46

January

2	at South Alabama *	W, 59-51
6	**Troy ***	**L, 71-57**
10	at Florida Atlantic *	W, 72-68
13	at New Orleans *	W, 76-67
17	**Arkansas State ***	**L, 54-51**
20	at Arkansas-Little Rock *	W, 61-60
25	at North Texas *	L, 66-53
27	**Louisiana-Lafayette ***	**7:00 PM**
29	at South Dakota State	7:00 PM

February

1	**Denver ***	**7:00 PM**
3	**South Alabama ***	**7:00 PM**
8	at Louisiana-Monroe *	7:00 PM
10	at Western Kentucky *	1:00 PM
15	**Florida International ***	**7:30 PM**
22	at Troy *	7:30 PM
24	**Florida Atlantic ***	**7:00 PM**
28	SBC Championships (First Round at Campus Sites)	TBA

March

3-6	Sun Belt Championships (Lafayette, La.)	TBA

All times are Central
Home games in bold
* - Sun Belt Conference games
& - Paradise Jam

GAME 21

MIDDLE TENNESSEE (9-11, 5-5) VS UL-LAFAYETTE (5-16, 3-8)
Saturday, Jan. 27, 2007 ● 7:00 PM ● Murfreesboro, Tenn.
Murphy Center (11, 520) ● Blue Raider Network (Dick Palmer, Andy Herzer)

Middle Tennessee Blue Raiders (9-11, 5-5)

Probable Starters			Ht.	Wt.	Cl.	PPG	RPG	APG
G	5	Kevin Kanaskie	6-2	182	So.	11.8	3.4	6.1
G	11	Nigel Johnson	6-2	185	So.	6.6	2.8	2.6
G	31	Desmond Yates	6-7	220	r-Fr.	11.4	3.4	0.6*
F	44	Kyle Young	6-10	224	r-Sr.	8.2	5.2	0.4*
C	45	Theryn Hudson	6-10	250	So.	5.7	3.8	0.6*
Off The Bench								
G	3	John Hopson	6-0	175	Fr.	0.0	0.0	0.0
G	4	Calvin O'Neil	6-4	190	So.	5.9	3.3	1.5
F	21	Dino Hair	6-9	206	r-Fr.	0.9	0.5	0.1
G	22	Darren Avery	6-4	210	r-Fr.	1.7	0.9	0.3
F	24	Tim Blue	6-9	228	r-Sr.	9.4	5.3	1.1*

*- blocked shots

Series History

Louisiana-Lafayette leads the all-time series, 6-4, including a 6-2 advantage in Sun Belt Conference games. Middle Tennessee ended a five-game losing streak to the Ragin' Cajuns with a 73-59 win in Murfreesboro last season. The series began in 1959 but was abbreviated after the 1959-60 season until the Blue Raiders became a member of the SBC in 2000-01.

Noteworthy

- Middle Tennessee's strength of schedule is No. 7 nationally entering play this week.
- Middle Tennessee will celebrate the 25th anniversary of the school's upset against Kentucky in the NCAA Regional against Louisiana-Lafayette.
- Of the nine players who have seen action this season, seven are either freshmen or sophomores.
- Sophomore point guard Kevin Kanaskie is No. 8 nationally in assists with 6.1 per game.
- Middle Tennessee's 20 SBC road wins are the most of any SBC member since the start of 2002-03.
- Desmond Yates leads all SBC freshmen in scoring (11.4) and was one of 22 frosh nationally who lead their team in scoring entering play this week.
- Sophomore guard Nigel Johnson leads the SBC in free-throw percentage at 86 percent (42-49).

Sun Belt Standings

Thru Friday, Jan. 26

EAST DIVISION

Team	Overall	Pct.	SBC	Pct.
South Alabama	14-7	.667	8-2	.800
Western Kentucky	15-7	.682	7-3	.700
Middle Tennessee	**9-11**	**.450**	**5-5**	**.500**
Fla. Atlantic	9-11	.450	5-5	.500
Troy	9-12	.429	4-6	.400
Fla. International	8-12	.400	3-7	.300

WEST DIVISION

Team	Overall	Pct.	SBC	Pct.
Arkansas State	11-10	.524	6-3	.667
Louisiana-Monroe	12-9	.571	6-3	.667
New Orleans	10-11	.477	6-4	.600
North Texas	14-6	.700	5-4	.556
UALR	9-12	.429	4-6	.400
Louisiana-Lafayette	5-16	.238	3-8	.273
Denver	3-17	.150	2-8	.200

QUICK FACTS

Location	Murfreesboro, Tenn.
Founded	1911
Enrollment	22, 863
President	Dr. Sidney McPhee
Director of Athletics	Chris Massaro
Nickname	Blue Raiders
Colors	Royal Blue & White
Affiliation	Division I
Conference	Sun Belt
Arena	Murphy Center
Capacity	11,520

Basketball Staff

Head Coach	Kermit Davis
Alma Mater	Mississippi State/1982
Career Record	148-111 (9th Season)
Record at MT	77-61 (5th Season)
Assistant Coach	Artie Pepelea
Assistant Coach	Al Pinkins
Assistant Coach	Thomas Johnson
Graduate Assistant	Dan Weisse
Athletic Trainer	Drew Shea
MBB Secretary	Cathy Vaughn
Office Phone	(615) 898-2916

Media Relations

MBB Contact	Tony Stinnett
Office	(615) 904-8209
Cell	(615) 631-9521
Fax	(615) 898-5626
Email	stinnett@goblueraiders.com
Press Row	(615) 898-2117

History

Seasons of basketball	84th
First season	1913-14
All-time record	976-919
NCAA Tournament Appearances	6/2-6
Last Appearance	1989
NIT Appearances	2/2-2
Last Appearance	1988

Blue Bits

MT's All-Time Record	976-919 (.515)
Consecutive games with 3PT field goal	325
Consecutive games/opponent under 100	201
100-Point games in MT history	64
100-Point games under Davis	0
Record vs. Top 25 teams under Davis	0-7
MT's record from 1913-30	73-37 (.664)
MT's record from 1931-40	49-80 (.380)
MT's record from 1941-50	69-68 (.504)
MT's record from 1951-60	103-145 (.415)
MT's record from 1961-70	101-133 (.432)
MT's record from 1971-80	162-105 (.607)
MT's record from 1981-90	178-120 (.597)
MT's record from 1991-00	146-135 (.520)
MT's record from 2001-Present	96-97 (.497)

Closer look at Louisiana-Lafayette

Louisiana-Lafayette is 5-16 overall, 3-8 in the SBC West entering its game against Middle Tennessee. The Ragin' Cajuns have lost four of their last five; however, their scoring margin in those contests is five points per contest, including three setbacks of four points or less. Louisiana-Lafayette is led by David Dees (18.5 ppg) and Alphonso Williams (18.2), while freshman Elijah Millsap is averaging 11 points per contest. The remainder of the Ragin' Cajun roster is supplying just 18.3 points per game as the squad is averaging 66 points an outing. Louisiana-Lafayette is shooting 42 percent from the field but has been particularly cold from 3-point range, where it is shooting just 28.8 percent.

Statistical comparison

MT	Stat	ULL
61.1	Points	66.0
32.4	Rebounds	36.8
9.7	Offensive Rebounds	14.0
12.7	Assists	10.8
4.3	Steals	4.7
3.0	Blocks	2.9
.447	Field Goal Percentage	.417
.336	3-Point FG Percentage	.288
.681	Free Throw Percentage	.662
17.3	Free Throw Attempts	20.3
14.8	Turnovers	15.6

Middle Tennessee set to celebrate 25th anniversary of 1982 upset of Kentucky

Middle Tennessee will celebrate the 25th anniversary of the 1982 Blue Raiders' 50-44 upset of Kentucky when it plays Louisiana-Lafayette Saturday. The 1981-82 Blue Raiders won the OVC and advanced into the Mideast Regional at Vanderbilt where it pulled the upset. While the 1982 players will be highlighted, more than 50 former Blue Raiders are expected to return in all. A pregame reception for all former Blue Raiders will begin at 5:30 p.m. at Dance Studio A inside Murphy Center. All players will be honored at halftime with a special salute to the 1982 squad, which is expected to include four starters and as many as seven players returning for the event. A post-game autograph session will take place with the 1982 players and the current Blue Raiders. A commemorative poster will be provided to the first 1,000 autograph seekers. The 1982 Blue Raiders will be guests of Head Coach Kermit Davis during the team's Saturday morning practice. Following practice members of the squad are expected to meet and greet the current squad.

1982 Mideast Regional

MIDDLE TENNESSEE 50
KENTUCKY 44

MT	FG	3FG	FT	REB	F	TP	A	T	B	S	MIN
34 Hailey *	1-5	NA	0-0	6	2	2	3	1	5	0	35
44 Beck *	4-7	NA	6-9	10	1	14	0	2	0	0	40
22 Harris *	3-6	NA	0-0	9	2	6	1	1	1	1	35
10 Perry *	4-10	NA	1-5	1	0	9	3	3	0	0	40
30 Campbell *	8-16	NA	3-3	7	2	19	1	3	2	1	38
32 Dorsey	0-1	NA	0-1	1	0	0	0	0	0	0	7
50 Perry	0-0	NA	0-0	1	0	0	0	0	0	0	5
TEAM				1							
Totals	**20-45**		**10-18**	**36**	**7**	**50**	**8**	**10**	**8**	**2**	**200**
FG	**1st (12-27) 44.4**		**2nd (8-18) 44.4**				**Game (44.4)**				
FT	**1st (6-6) 1.000**		**2nd (4-12) 33.3**				**Game (55.6)**				

UK	FG	3FG	FT	REB	F	TP	A	T	B	S	MIN
32 Hord *	2-16	NA	2-2	6	3	6	2	3	0	0	39
34 Verderber *	1-2	NA	0-0	5	4	2	1	0	0	0	25
54 Turpin *	4-9	NA	0-0	5	3	8	0	2	4	1	23
10 Minniefield *	4-11	NA	0-0	3	2	8	4	0	0	0	40
20 Master *	4-8	NA	0-0	0	1	1	8	2	1	0	24
11 Beal	2-2	NA	0-0	0	1	1	4	1	1	0	16
33 Heitz	0-1	NA	0-0	2	0	0	0	0	0	0	3
40 McKinley	0-1	NA	0-0	0	1	0	0	0	0	0	2
44 Hurt	4-6	NA	0-0	0	5	8	0	0	0	0	28
TEAM				4							
Totals	**21-56**		**2-2**	**27**	**20**	**44**	**10**	**7**	**4**	**2**	**200**
FG	**1st (14-33) 42.4**		**2nd (7-23) .30.4**				**Game (37.5)**				
FT	**1st (2-2) 1.000**		**2nd (0-0) .000**				**Game (1.000)**				

Officials: John Dabrow, John Clougherty, Gordon Birk
Technical fouls: None

Score by Periods	1st	2nd	Total
Middle Tennessee	30	20	50
Kentucky	30	14	44

Winning with consistency

Middle Tennessee is one of only two current Sun Belt Conference members to enjoy winning seasons in each of the last four seasons. The only other school to do so is Western Kentucky. They are also the only current conference members to go .500 or better in SBC play in each of the last four years.

Blue Raiders at Murphy Center

Middle Tennessee will be playing its 479th game inside the Murphy Center against Louisiana-Lafayette Saturday and the Blue Raiders enjoyed tremendous success in the facility since it opened in 1972. The Blue Raiders are 353-125 for a 74 percent winning clip at Murphy Center. They are 43-19 (69 percent) at home under Head Coach Kermit Davis. The Blue Raiders have won 18 Sun Belt Conference games at the Murphy Center under Davis. The Blue Raiders have enjoyed 31 winning seasons out of the 34 played at Murphy Center, including 22 of the last 23.

Media Information

Kermit Davis Call-in Show

The Kermit Davis Call-In Show can be heard each Monday night from 7 to 8 p.m. on WNFN 106.7 FM "The Fan" and WGNS-1450 AM. The number to call and talk with coach Davis is 1-866-RAIDERS. Dick Palmer is the host. Coach Davis' call-in show takes place each Monday through Feb. 26. The show takes place at Bluesboro on the Square in Murfreesboro. Following are the dates for Kermit Davis Live: Jan. 30, Feb. 5, Feb. 12, Feb. 19, Feb. 26.

Kermit Davis TV Show

The Kermit Davis television show is aired each week on CSS, CSN49, and Fox College Sports- CSS Regional. Kermit Davis and host Chip Walters will review the previous week with commentary and highlights, as well as preview the week ahead. Following is the time and day when the show airs: Sunday at 10:30 p.m. on Comcast, Ch. 18 (locally), Monday at 6:30 a.m. on CSS, Monday at 7:30 p.m. on Comcast 49, and Wednesday at 3 p.m. on CSS.

Pregame Interviews

Middle Tennessee players will not be available for any media activities on the day of the game at home or away; however, head coach Kermit Davis will be available for five minutes following the team's gameday preparation practice. Media are suggested to contact Tony Stinnett in advance to arrange this interview.

Postgame Interviews

The Middle Tennessee locker room is closed at home and on the road. Requested Blue Raider basketball players will be made available for postgame interviews in the media room at all home games following a 10-minute cooling off period. Head Coach Kermit Davis will conduct his postgame radio show at press row and then he will be brought to the media room.

Blue Raider Radio Network

Middle Tennessee basketball games can be heard live on the Blue Raider Radio Network on 106.7-FM "The Fan", WMOT-89.5 FM, and WGNS - 1450 AM. Dick Palmer serves as the play-by-play announcer, while Andy Herzer (former Middle Tennessee assistant coach) will provide color analysis at home. Games can also be heard on the internet at GoBlueRaiders.com.

Tracking the Blue Raiders...

Opponent	Big Lead	Big Deficit	Best Run	Opp. Run	Record
at Tennessee	2	31	10-2	14-4	0-1
Cumberland	13	6	12-1	9-0	1-1
vs. Alabama	3	12	11-5	21-9	1-2
vs. Toledo	20	6	27-10	22-2	1-3
vs. College of Charleston	2	10	7-2	12-6	1-4
Belmont	7	16	15-0	23-7	2-4
Indiana State	11	4	11-1	5-0	3-4
Tennessee State	13	6	14-5	15-2	4-4
Louisiana-Monroe	10	7	16-6	13-0	4-5 (0-1)
at Austin Peay	12	3	15-4	18-3	4-6
at Memphis	0	42	6-2	14-0	4-7
Western Kentucky	1	13	8-2	15-3	4-8 (0-2)
at Florida International	19	0	21-11	3-0	5-8 (1-2)
at South Alabama	8	11	20-5	13-3	6-8 (2-2)
Troy	8	14	8-0	22-3	6-9 (2-3)
at Florida Atlantic	14	6	17-4	12-4	7-9 (3-3)
at New Orleans	11	1	11-1	7-0	8-9 (4-3)
Arkansas State	2	9	9-2	9-2	8-10 (4-4)
at Arkansas-Little Rock	18	1	20-6	22-5	9-10 (5-4)
at North Texas	0	15	11-3	14-4	9-11 (5-5)
Louisiana-Lafayette					
at South Dakota State					
Denver					
South Alabama					
at Louisiana-Monroe					
at Western Kentucky					
Florida International					
at Troy					
Florida Atlantic					
SBC Championships					

Blue Raiders enjoy SBC success under Davis

After struggling in their first two years as a member of the Sun Belt the Blue Raiders have found success in the league under fifth-year Head Coach Kermit Davis. In fact, Middle Tennessee has the third-best winning percentage (56 percent) and is tied for the third-most wins among current SBC members since the start of the 2002-03 season - Davis' first leading the Blue Raiders. Western Kentucky (54) and Louisiana-Lafayette (52) are the only SBC members with more league wins than Middle Tennessee during this stretch. Middle Tennessee earned its 42nd SBC win under Davis against UALR (01/20/07). Prior to Davis' hiring, Middle Tennessee had seven SBC wins in the two previous seasons combined.

League record of SBC members since 2002-03 season (including SBC Tourn.)

1.	Western Kentucky	54-21
2.	Louisiana-Lafayette	52-28
3.	**Middle Tennessee**	**42-33**
3.	South Alabama	42-34
5.	UALR	39-34
5.	Denver	39-39
7.	New Orleans	38-39
8.	Arkansas State	30-40
9.	North Texas	26-46
10.	Florida International	16-56
11.	Troy	11-16
12.	Louisiana-Monroe	6-3
13.	Florida Atlantic	5-5

Blue Raiders among SBC's best winning away from home

One of the biggest reasons for Middle Tennessee's turn-around in the Sun Belt has been its ability to win on the road. Prior to Kermit Davis' hiring in 2002, Middle Tennessee was 2-17 on the road in SBC games but the Blue Raiders have 20 SBC road wins since - the most road wins of any SBC member during his four-plus seasons leading the program. The Blue Raiders are one of three league teams with winning road records since 2002-03 with South Alabama and Western Kentucky being the other two.

League road record of SBC members since 2002-03 season

1.	**Middle Tennessee**	**20-16**
2.	South Alabama	18-16
3.	Louisiana-Lafayette	17-17
4.	Western Kentucky	15-14
5.	UALR	14-18
6.	Arkansas State	11-22
7.	North Texas	10-24
7.	Denver	10-27
7.	New Orleans	10-25
10.	Florida Atlantic	2-3
10.	Troy	2-9
10.	Florida International	2-31
13.	Louisiana-Monroe	1-3

Kermit Davis File

In his fifth season at Middle Tennessee, Kermit Davis has established himself as one of the most successful men's basketball coaches in program history, and he's done so while rebuilding a program that had fallen on hard times. Prior to Davis' hiring in April, 2002, Middle Tennessee had endured losing seasons in three of the four previous years - and was one season removed from a 5-22 campaign, the worst in school history. The Blue Raiders have registered four straight winning seasons under Davis, making him only one of two of the 19 Middle Tennessee men's basketball coaches to start his Blue Raider career with four straight winning campaigns. The other was Bruce Stewart. The Blue Raiders' game against Indiana State (11/30/06) was Davis' 125th at Middle Tennessee. Davis' record after 125 games at Middle Tennessee was 71-54, making him the second-winningest coach in program history after 125 games. Davis is fourth on the all-time Middle Tennessee wins list with 77.

ACCOMPLISHMENTS

- 1989 Big Sky Regular Season/Tourney Champs/NCAA Regional appearance
- 1989 Big Sky Coach of the Year
- 1990 Big Sky Regular Season/Tourney Champs/NCAA Regional appearance
- 1990 Big Sky Coach of the Year
- 1994 No. 4 final ranking at Chipola
- 2000 SEC Championship/Sweet 16
- 2003 Sun Belt Coach of the Year

COACHING STOPS

1983-84	Mississippi State
1985-86	Southwest Mississippi CC
1987-90	Idaho
1991	Texas A&M
1992-94	Chipola JC
1995-96	Utah State
1997	Idaho
1998-02	LSU
2003-present	Middle Tennessee

NOTEWORTHY

- Youngest junior college coach in the country at Southwest JC at age 24
- Youngest Division I head coach in the nation at Idaho at age 28
- Tabbed coach of the year three times in seven seasons as a Division I head coach

Kermit Davis vs ...

Alabama	0-2
Alabama State	2-0
Arkansas	0-3
Arkansas-Little Rock	3-6
Arkansas State	7-2
Auburn	0-2
Austin Peay	2-3
Boise State	4-3
Baylor	1-1
Belmont	3-0
Brooklyn College	1-0
Cal Poly	0-1
Cal State-Fullerton	1-0
Centenary	2-0
Chattanooga	1-1
Christian Brothers	1-0
Cincinnati	0-1
College of Charleston	0-1
Covenant College	1-0
Cumberland	1-0
Delaware	1-0
Denver	3-3
East Carolina	0-1
Eastern Michigan	0-1
Eastern Oregon State	1-0
Eastern Washington	6-0
Florida Atlantic	2-0
Florida International	9-0
Freed-Hardeman	1-0
Gonzaga	2-1
Hawaii-Hilo	1-0
Houston	0-2
Idaho State	6-0
Indiana State	1-1
IP-Fort Wayne	3-0
IUPUI	1-0
Kansas	0-1
Kansas State	0-1
Kennesaw State	1-0
Kent State	1-1
Lambuth	1-0
Lewis-Clark State	1-0
Liberty	0-1
Long Beach State	1-0
Louisiana-Lafayette	1-5
Louisiana-Monroe	0-1
Louisville	0-2
Memphis	0-2
Mercer	1-0
Mississippi Valley State	1-1
Montana	4-1
Montana State	4-1
Murray State	0-2
Nebraska	2-0
Nevada	2-4
New Mexico State	3-3
New Orleans	4-1
North Texas	5-2
Northern Arizona	4-0
Oklahoma	0-1
Pacific	0-1
Portland	1-0
Portland State	2-0
Purdue	0-2
Rice	0-3
Robert Morris	0-1
St. Martin's	1-0
Sam Houston State	1-0
Simon Fraser	3-0
SMU	0-2
South Alabama	3-4
South Carolina State	1-0
South Dakota State	1-0
Southern Utah	2-1
Southwest Missouri State	0-1
TCU	0-2
Tennessee	1-0
Tennessee State	3-0
Tennessee Tech	0-2
Tennessee Wesleyan	2-0
Texas	0-2
Texas College	1-0
Texas Southern	1-1
Texas Tech	2-1
Toledo	1-1
Troy	0-2
UC-Irvine	1-0
UC-San Diego	1-0
UC-Santa Barbara	0-1
UNC-Greensboro	0-1
UNLV	0-1
Utah State	1-3
UT Martin	1-0
Villanova	0-1
VCU	1-1
Western Montana	1-0
Western Kentucky	4-7
Washington	0-1
Washington State	3-1
Weber State	3-1
Whitman	1-0
Whitworth	1-0
Willamette	1-0
Wyoming	1-1
Totals	**148-111**

Kermit Davis Head Coaching Stops ...

Season	School	Record
1984-85	Southwest Miss. CC	17-9
1985-86	Southwest Miss. CC	22-11
1988-89	Idaho	25-6
1989-90	Idaho	25-6
1990-91	Texas A&M	8-21
1993-94	Chipola JC	27-5
1996-97	Idaho	13-17
2002-03	Middle Tennessee	16-14
2003-04	Middle Tennessee	17-12
2004-05	Middle Tennessee	19-12
2005-06	Middle Tennessee	16-12
2006-07	Middle Tennessee	9-11
Totals	**11th season**	**214-136**
Div. I	**9th season**	**148-111**
MT	**5th season**	**77-61**

MIDDLE TENNESSEE UNDER DAVIS

	Overall	06-07
Overall Record	77-61	9-11
Home	43-19	4-4
Away	26-34	5-4
Neutral	8-8	0-3
vs. Sun Belt	42-33	5-5
Home	18-14	0-4
Away	20-15	5-1
Tourney	4-4	0-0
Nonconference	36-28	4-6
Home	25-4	4-0
Away	6-19	0-3
Neutral	5-5	0-3
In Overtime	4-6	0-2
Leading at the Half	59-11	6-3
Leading with 5:00 Left	67-12	9-3
vs. Ranked Opponents	0-7	0-3
In Televised Games	10-13	1-2
MT Shoots >50%	27-5	4-1
MT Shoots <50%	49-54	4-10
Opponent Shoots >50%	4-21	0-2
Opponent Shoots <50%	73-38	9-9
MT Outshoots Opp.	64-4	9-2
MT Outrebounds Opp.	59-25	7-4
Opp. Outrebounds MT	16-31	2-7
MT Attempts More FTs	54-13	5-3
Opp. Attempts More FTs	20-47	4-7
In November	10-11	3-4
In December	20-16	2-4
In January	22-19	4-3
In February	20-9	0-0
In March	5-5	0-0
In April	0-0	0-0
Final Margin 10 or less.	42-36	6-7
Final Margin > 20 points	15-8	0-2
MT Scores < 60 points	3-21	1-6
MT Scores 60+ points	23-28	6-5
MT Scores 70+ points	27-9	2-0
MT Scores 80+ points	17-1	0-0
MT Scores 90+ points	7-0	0-0
MT Scores 100+ points	0-0	0-0

Davis among leaders

Kermit Davis joined Bruce Stewart as the only head coaches in program history to begin their Blue Raider careers with four straight winning seasons in 2005-06. Davis moved into fourth on the Blue Raider career wins list with his 77th victory at UALR (01/20/07). Davis moved into fifth on the career wins list against Tennessee State (12/04/06) with his 72nd career victory earlier this season. He is seven wins shy of tying Randy Wiel for third on the all-time Blue Raider list. Jimmy Earle is the program's all-time winningest coach with 164 wins. Davis also is third in winning percentage (.558) among Blue Raider men's basketball coaches with a minimum of 50 games coached, trailing only Jimmy Earle (.614), and Bruce Stewart (.648).

Davis produces second-best wins mark after 125 games

Kermit Davis earned a win in his 125th game leading the Blue Raider program to give him a 71-54 mark. That record is the second-most wins for a Blue Raider coach in his first 125 games. Bruce Stewart won 83 of the first 125 games he coached at Middle Tennessee to top the list, while Jimmy Earle's 69 wins after 125 games is third most.

MT All-Time Coaching Leaders

By Wins

1.	Jimmy Earle	(1970-79)	164-103
2.	Bruce Stewart	(1985-91)	141-76
3.	Randy Wiel	(1997-02)	84-90
4.	**Kermit Davis Jr.**	**(2003 -)**	**77-61**
4.	Charles Greer	(1950-56)	76-104
6.	Stan Simpson	(1980-84)	71-66
7.	David Farrar	(1992-96)	61-73
8.	Ed Diddle Jr.	(1956-62)	56-80
9.	Frank Faulkinberry	(1927-33)	48-42
10.	Ken Trickey	(1966-69)	45-54
11.	Alfred Miles	(1914-15; 1923-24)	27-6
12.	Bill Stokes	(1963-65)	26-43
13.	E.W. Midgett	(1940-42)	25-35
14.	E.K. Patty	(1947-48)	24-20
15.	Guy Stephenson	(1925-26)	15-11
15.	Johnny Floyd	(1936-39)	15-34
17.	Charles Murphy	(1949)	11-12
18.	E.M. Waller	(1934-35)	7-13
19.	O.L. Freeman	(1946)	4-0

By Winning Percentage (Minimum 50 games coached)

1.	Bruce Stewart	(217 games)	.648
2.	Jimmy Earle	(267 games)	.614
3.	**Kermit Davis Jr.**	**(138 games)**	**.558**
4.	Frank Faulkinberry	(90 games)	.534
5.	Stan Simpson	(137 games)	.518
6.	Randy Wiel	(174 games)	.483
7.	Ken Trickey	(99 games)	.455
7.	David Farrar	(134 games)	.455
9.	Charles Greer	(180 games)	.422
10.	E.W. Midgett	(60 games)	.417
11.	Ed Diddle Jr.	(136 games)	.412
12.	Bill Stokes	(69 games)	.377

Strength of schedule among toughest in nation

Middle Tennessee enters play this week with the nation's seventh-toughest strength of schedule, according to The RPI Report. The No. 7 ranking is best among SBC members, followed by Louisiana-Lafayette (26), and Western Kentucky (48). Middle Tennessee is second among SBC members in RPI with a 136, behind Western Kentucky's 76. The Blue Raiders have faced three Top 25 teams this season in Tennessee, Memphis, and Alabama. Middle Tennessee is one of four league members ranked in the top half of the country's Division I men's basketball teams in regard to RPI. The other three are Western Kentucky (76), South Alabama (145), and North Texas (162).

2006-07 The RPI Report

RPI	School	Schedule Strength
76.	Western Kentucky	48
136.	**Middle Tennessee**	**7**
145.	South Alabama	149
162.	North Texas	256
193.	Louisiana-Monroe	242
195.	Florida Atlantic	135
215.	Arkansas State	193
219.	UALR	141
224.	New Orleans	298
248.	Troy	196
264.	Florida International	204
292.	Louisiana-Lafayette	26
334.	Denver	329

Loving the New Year

Middle Tennessee has won three of its last five and the Blue Raiders have been particularly hot since the start of the New Year. The Blue Raiders are 4-3 in the month of January this season and they are 22-19 all-time in January under fifth-year Head Coach Kermit Davis.

2006-07 SBC Statistics

Through games of Tuesday, Jan. 23

Team

	All	SBC
Scoring	13th (61.5)	13th (62.8)
Scoring Defense	1st (64.1)	1st (61.9)
Scoring Margin	8th (-2.6)	5th (+0.9)
Field Goal %	6th (.451)	6th (.455)
Field Goal % Def.	2nd (.428)	2nd (.417)
Free Throw %	6th (.687)	1st (.762)
3-Pt. Field Goal %	10th (.337)	7th (.366)
3-Pt. Field Goal % Def.	7th (.357)	9th (.385)
Rebounding Margin	5th (+0.9)	4th (+2.4)
Assists	8th (12.8)	5th (13.7)
Assist/Turnover Ratio	7th (0.87)	7th (0.96)
Steals	13th (4.3)	12th (4.33)
Blocks	5th (3.00)	5th (3.22)

Individual

	All	SBC
Scoring		
Desmond Yates	23rd (11.8)	16th (14.4)
Kevin Kanaskie	24th (11.7)	NA
Rebounds		
Tim Blue	17th (5.3)	t18th (5.6)
Kyle Young	19th (5.2)	t18th (5.6)
Field Goal Percentage		
Kyle Young	1st (.611)	1st (.635)
Desmond Yates	4th (.537)	4th (.557)
Tim Blue	15th (.474)	NA
3-Point Field Goal Percentage		
Kevin Kanaskie	15th (.384)	NA
Desmond Yates	NA	2nd (.563)
Free-Throw Percentage		
Nigel Johnson	1st (.857)	1st (.871)
Kevin Kanaskie	11th (.753)	5th (.795)
Desmond Yates	NA	9th (.767)
3-Point Field Goals Made		
Kevin Kanaskie	12th (2.00)	12th (2.22)
Assists		
Kevin Kanaskie	1st (6.26)	1st (6.78)
Nigel Johnson	NA	15th (3.00)
Assist/Turnover Ratio		
Kevin Kanaskie	3rd (1.95)	3rd (1.97)
Nigel Johnson	NA	15th (1.08)
Steals		
Blocks		
Tim Blue	3rd (1.12)	6th (1.05)

No cupcakes on this schedule

Middle Tennessee's No. 7 strength of schedule ranking is accentuated by the fact that eight of its nine Division I non-conference opponents have winning records and the only one that doesn't - Tennessee State - is 10-10 overall. Furthermore, three of the nine non-conference opponents currently lead their respective conference or division within the conference. The teams leading their conferences are Memphis (USA), Toledo (MAC-West), and Austin Peay (Ohio Valley). The combined overall record of Middle Tennessee's nine Division I non-conference opponents is 115-60 for a winning percentage of 65.7.

Records of Middle Tennessee's non-conference opponents

Team	Record
Alabama	15-4
Memphis	16-3
Tennessee	14-6
Belmont	13-8
Coll. of Charleston	14-7
Indiana State	11-8
Austin Peay	12-6
Toledo	10-8
Tennessee State	10-10
Overall Record	**115-60**

Blue Raiders getting it done on the road

Middle Tennessee set the school record for consecutive conference road wins with its sixth straight in a 61-60 win at UALR (01/20/07). Interestingly, the win streak began at UALR last February. The Blue Raiders, who have won nine of their last 10 SBC road games dating to last season, broke the previous school record of five consecutive road wins by the 1974-75 squad. The Blue Raiders saw their impressive SBC road streak end in a 66-53 loss at North Texas (01/25/07). The five conference road wins are tops among NCAA Division I men's basketball teams.

Frosh leading Blue Raiders

Middle Tennessee freshman guard/forward Desmond Yates has proven to be an impact player during his rookie year in the Sun Belt Conference and he also is in elite company when it comes to national freshmen. Yates, who is averaging 11.4 ppg., was one of 22 freshmen nationally who lead their team in scoring entering play this week. Yates also leads all SBC freshmen in scoring both in all games and SBC games only. He is averaging 13.3 points in league games. Yates has turned in 12 double figure scoring games this season and he has led the Blue Raiders in scoring a team-high seven times. He ranks fourth in the SBC in field goal percentage (88-164, 53.7). Yates has scored double figures in 12 of the team's last 15 games and he is averaging 15.5 points and 5.0 rebounds over the last four games. Yates has scored 21 or more in a game three times this season, including his career high of 23 twice (vs. Belmont and Arkansas State).

SBC's Freshmen Scoring Leaders Entering Play Week of Jan. 22

Player	School	Avg.
1. Desmond Yates	**MT**	**11.9**
2. Elijah Millsap	ULL	11.0
3. Tyler Bullock	DU	10.9
4. Brandon Roberts	ULM	10.5
5. Ryan Wedel	ASU	10.0

Youth is being served at Middle Tennessee

Middle Tennessee's future is extremely bright considering seven of the nine players who have seen action are either freshmen or sophomores; however, the present is in good shape, as well, as the youthful Blue Raiders are 5-5 in SBC play and contending for a fifth-straight winning season. The Blue Raiders are the youngest team in the SBC with Louisiana-Lafayette next with five freshmen and one sophomore. The Ragin's Cajuns start two freshmen, two juniors, and one senior, while the Blue Raiders start four sophomores and bring three freshman off the bench. Middle Tennessee's two leading scorers are a freshman (Desmond Yates, 11.4 ppg) and a sophomore (Kevin Kanaskie, 11.8 ppg). Additionally, sophomores Calvin O'Neil, Nigel Johnson and Theryn Hudson have seen action in every game, while freshman Darren Avery has played in 19 of 20. Another freshman, Dino Hair, has played in 15 of 20 games. The seven underclassmen are responsible for 71 percent of the scoring, 66 percent of the rebounding, and 73 percent of the team's minutes so far this season.

Kanaskie among nation's elite

Sophomore point guard Kevin Kanaskie is ranked eighth nationally in assists with 6.1 per game, which ranks first in the SBC. His 6.3 assists per game against SBC opponents also leads the league. Kanaskie dished out a career-high 12 assists with only three turnovers in 38 minutes at Florida Atlantic. The 12 assists were the most by a Blue Raider since Gerald Harris had 13, Feb. 13, 1989 - a span of 475 games. The 12 assists also are 11th most by a Blue Raider in a single game. Kanaskie has had eight assists or more in a game seven times this season and he has led the Blue Raiders in that category in 18 of the 20 games played. His current 6.1 per game average would rank third on the single-season list at Middle Tennessee if the season ended today.

MT's Top 5 single-season assists leaders

1.	8.8	Duane Washington	1986-87
2.	6.7	Gerald Harris	1988-89
3.	**6.1**	**Kevin Kanaskie**	**2006-07**
4.	6.0	James Johnson	1985-86
5.	5.8	Duane Washington	1985-86

Kanaskie emerging as team MVP

Kevin Kanaskie has been solid running the point for Middle Tennessee; however, his all-around play will garner All-SBC consideration. He is second on the team in scoring (11.8 ppg) and his 23 steals are most on the squad. Factor in his 6.1 assists per game and Kanaskie is responsible for 358 of Middle Tennessee's 1,222 points - which is 29.3 percent of the team's total offense. His 13 double-figure scoring games this season are tied for the team lead. He keyed Middle Tennessee's win against Indiana State by scoring 15 of his 17 points in the second half while establishing career highs for points (17), field goals made (6), and 3-point field goals made (3). Kanaskie established a new career high for points with 20 against Louisiana-Monroe. He tallied a career-high five 3-pointers against Troy. He collected his first career double double with a career-high 12 assists and 19 points at Florida Atlantic.

Hudson's development has been key

The consistent progress of 6-10 center Theryn Hudson not only has earned him extended playing time but also has earned him starts in four straight games and five of six. The sophomore has paid dividends. Hudson is averaging 7.3 points and 5.5 rebounds, while averaging 17.5 minutes in his last four games - all starts. Hudson is shooting 62 percent (26-42) against SBC opponents.

Yates turning up performances

Freshman standout Desmond Yates has been solid for the Blue Raiders all season but he's taken his game to an even higher level in recent weeks. The Somerville, Tenn., native is averaging 15.5 points, 5.0 rebounds, shooting 57 percent (20-35) from the field, 63 percent from 3-point (5-8), and 90 percent (17-19) from the free-throw line during the last four games. Yates, who is averaging 13.3 points per contest in SBC games, has been Middle Tennessee's most consistent player during a stretch that covers his last 10 games. He is averaging 15.2 points over his last five games, 14.4 points over his last seven, and 13.2 over the last 10 games. With Yates leading the way, Middle Tennessee has won five of its last eight`.

Hudson, Young prove double trouble

The emergence of sophomore center Theryn Hudson and the strong play and leadership of senior Kyle Young proved to be a dangerous combination inside as the two 6-foot-10 post players combined to lead Middle Tennessee to a road sweep of Florida Atlantic and New Orleans (Jan. 10-13). The duo combined to average a double-double with 21 points and 10.5 rebounds in the two games, while shooting a sizzling 19-of-27 from the field for 70 percent. Young averaged 12.5 points and 4.5 rebounds, while shooting 71 percent from the field (12-17). Hudson had his best two-game stretch of the season on the road swing, averaging 8.5 points and 6.0 rebounds.

Blue Raiders taking advantage of charity

Middle Tennessee ranks sixth overall in the SBC in free-throw percentage with a 68.1 percent showing from the line; however, the Blue Raiders have been lights out from the charity stripe since league play began. Middle Tennessee is shooting 74.1 percent (123-166) from the line against SBC opponents which is tied with Western Kentucky for first among league members in SBC games only. Freshman standout Desmond

NUMEROLOGY

1

Middle Tennessee is first in the SBC in scoring defense, allowing just 64.2 points per game.

4

Consecutive winning seasons under Kermit Davis.

6-1

Blue Raiders' record when holding opponent's to 58 points or less.

7

Middle Tennessee's strength of schedule is ranked ninth nationally by The RPI Report entering play this week.

8

Point guard Kevin Kanaskie ranks eighth nationally in assists per game (6.1), which is first in the SBC. He has led the Blue Raiders in assists in 18 of 20 games.

13

Desmond Yates has 13 double-figure scoring games, which leads Middle Tennessee.

20

SBC road wins under Kermit Davis, which are the most of any league member since 2002-03.

24

Blue Raiders are 24-1 under Kermit Davis when scoring 80 or more points.

63-4

Middle Tennessee's record under Davis when the Blue Raiders outshoot their opponent.

72.7

First-half shooting percentage against Toledo, which is the third-best in school history for a half.

107

Career games for senior forward Kyle Young.

201

Consecutive games without allowing opponent to score 100 points.

214

Career wins for Kermit Davis as head coach.

325

Consecutive games Middle Tennessee has made at least one 3-point field goal.

Yates was 15-of-16 from the line against New Orleans. The 15 free throws made are the third-most in a single game by a Blue Raider. Sophomore Nigel Johnson leads the Sun Belt in free-throw percentage at 85.7 percent (42-49) and Kevin Kanaskie is ninth at 76.4 (68-89). In SBC games only, Johnson is first (87.1), Kanaskie is fourth (81.3), and Yates is ninth (77.4). The Blue Raiders shot 75.4 percent (43-57) from the line in its two-game road sweep at Florida Atlantic and New Orleans. Johnson's current percentage would rank fourth on the Middle Tennessee single-season list; however, he needs 17 more successful attempts from the line in order to qualify.

Blue Raiders enjoy best game beyond arc

Middle Tennessee entered its game against Troy ranked 11th in the SBC in 3-point shooting percentage (.311) and last in made attempts; however, the Blue Raiders were knocking down the long ball against Troy when they connected on a season-high 10 3-pointers to better its previous high of eight set against Louisiana-Monroe on Dec. 17. The 10 3-pointers were also the most by a Blue Raider team since hitting 10 against Louisiana-Lafayette Jan. 28, 2006 - a span of 25 games.

Shooting touch nothing new for Young

Kyle Young, who tied the Paradise Jam record for shooting percentage in three games (72.7 percent), is second in the Sun Belt in field goal percentage through 20 games with a 58.5 percentage (69-of-118). Young entered the 2006-07 season fifth on the career field goal percentage list at Middle Tennessee with a mark of 56.8 and has seen that rise to 57.2 percent (286-of-500), which is currently fourth on the career list at Middle Tennessee. Young shot 65.2 percent from the field in 2005-06, which was third on the single-season list at Middle Tennessee. The only player in school history ever to shoot higher than Young in a single season is Warren Kidd, who shot 70 percent from the field in 1990-91, and 66.4 in 1991-92.

MT's Top 5 career field goal percentage

1.	.664	Warren Kidd	1990-93
2.	.592	Jerry Beck	1978-82
3.	.574	Bob Martin	1976-78
4.	**.572**	**Kyle Young**	**2002-Present**
5.	.569	Quincy Vance	1988-92

Young ties record in 'Paradise'

Middle Tennessee senior forward Kyle Young proved to be one of the most accurate shooters ever to play in the Paradise Jam Tournament during the team's stay at St. Thomas, Virgin Islands. Young was 16-of-22 from the field for a 72.7 field-goal percentage, which equaled the Paradise Jam Tournament record for best field-goal percentage by an individual in a minimum of three games. Young tied the mark set by Eastern Kentucky's Alonzo Hird (16-of-22) during the 2005 event. Young was 4-of-5 from the field against then No. 10 Alabama, 5-of-7 against Toledo, and 7-of-10 against College of Charleston.

Young has been constant for Blue Raiders

Kyle Young has been a fixture in the Middle Tennessee lineup throughout his Blue Raider career and his consistency and durability have placed him on the program's career Top 10 list for games played and games started. Young has played in 107 career games, which ties Chris Harris for 10th on the list. Young's 79 career starts are 10th on the career list and three shy of tying Robert Taylor for ninth on the all-time list with 82.

Young blocking opponents' path

With one block against UALR, Kyle Young has eight on the season and 52 for his career, which is fifth on the career list. Tommy Gunn is fourth with 54. Young is just the sixth player in the Blue Raiders' 84-year history to register 50 or more blocks in a career.

Blue Raiders sign four during early period

Kermit Davis announced the signing of four players during the NCAA Early Signing Period in November. The four signees include Antwaun Boyd, 6-2 guard at Anderson High School in Anderson, Ind.; Broderick Gilchrist, 6-0 guard at Hamilton High in Memphis, Tenn.; Keith Dodd, 6-9 foward at Bradley Central in Cleveland, Tenn.; and Uriah Hethington, a 6-8 foward at Okaloosa-Walton Junior College. The Blue Raiders also have guard Demetrius Green sitting out the 2006-07 season.

All-SBC

2006-07 SBC Preseason Coaches Poll
First-place votes in parenthesis
East Division

1. Western Kentucky (9) 73
2. South Alabama (2) 60
3. **Middle Tennessee 55**
4. Troy 41
5. Florida International 23
6. Florida Atlantic (1) 21

West Division

1. UALR (3) 73
T2. New Orleans (5) 70
T2. North Texas (4) 70
T4. Arkansas State 51
T4. Denver (1) 51
6. Louisiana-Lafayette 28
7. Louisiana-Monroe 21

2006-07 All-SBC Preseason Team

First Team

Rashad Jones-Jennings, UALR, Sr., F
Isaac Wells, Arkansas State, Jr., F
DaShawn Walker, Denver, Sr., G
Kendrick Davis, North Texas, Sr., G
Courtney Lee, Western Kentucky, Jr., G/F

Second Team

Antonio Porch, Denver, Sr., F
Adam Vogelsberg, Middle Tennessee, Sr., G
Calvin Watson, North Texas, Sr., G
Cedric Jackson, Troy, Sr., F
Demetric Bennett, South Alabama, Jr., G

Third Team

Lekheythan Malone, UALR, So., F
Yual Banks, Arkansas State, Sr., G
Alex Galindo, Florida International, So., F
Johwen Villegas, Florida International, Sr., G
Carlos Smith, South Alabama, Sr., G

Preseason Player of the Year

Courtney Lee, Western Kentucky, Jr., G/F

2006-07 Middle Tennessee Basketball Trends

Overall Record	9-11, 5-5
When the Blue Raiders ...	**... they are**
Play day games	2-5
Play night games	7-6
Lead at halftime	6-3
Trail at halftime	3-8
Tied at halftime	0-0
Lead with 5:00 remaining	9-3
Trail with 5:00 remaining	0-8
Tied with 5:00 remaining	0-0
In overtime	0-2
Shoot better from field than opponent	9-2
Shoot worse from field than opponent	0-9
Shoot same from field as opponent	0-0
Shoot better from 3-point than opponent	7-1
Shoot worse from 3-point than opponent	2-10
Shoot same from 3-point as opponent	0-0
Shoot better from line than opponent	4-4
Shoot worse from line than opponent	5-7
Shoot same from line as opponent	0-0
Outrebound opponent	7-4
Are outrebounded by opponent	2-7
Are even in rebounds with opponent	0-0
Have more offensive rebounds than opponent	4-4
Have fewer offensive rebounds than opponent	5-7
Have the same number of offensive rebounds	0-0
Have more defensive rebounds than opponent	9-4
Have fewer defensive rebounds than opponent	0-7
Have the same number of defensive rebounds	0-0
Have more assists than opponent	6-6
Have fewer assists than opponent	2-4
Have same number of assists	1-1
Commit fewer turnovers than opponent	2-5
Commit more turnovers than opponent	6-6
Commit the same number of turnovers	1-0
Bench outscores opponent's	3-6
Bench is outscored by opponent's	6-5
Bench points are even	0-0
Shoot 50 percent or better	4-1
Shoot less than 50 percent	5-10
Allow opponent to shoot 50 percent or better	0-2
Hold opponent to below 50 percent	9-9

Points Scored/Allowed Summary

Record When Scoring		Record When Allowing
0-1	**40-49**	2-0
1-5	**50-59**	4-1
6-5	**60-69**	3-4
2-0	**70-79**	0-4
0-0	**80-89**	0-2
0-0	**90-99**	0-0
0-0	**100+**	0-0

Record When Margin Is ...

1 (pt.)	2	3	4	5	6
1-1	0-1	0-1	1-0	0-0	0-1
7	**8**	**9**	**10-15**	**16-20**	**20+**
2-0	1-1	1-2	3-2	0-0	0-2

Record By Month

Nov.	Dec.	Jan.	Feb.	March
3-4	2-4	4-3	0-0	0-0

Record By Day of the Week

Sun.	Mon.	Tue.	Wed.	Thurs.	Fri.	Sat.
1-1	3-1	1-0	1-2	1-2	0-2	2-3

Starters/Non-Starters Production Summary

	Starters Total/%Team	Bench Total/% Team
Minutes	2872/70.9	1178/29.1
Points	892/73.0	330/27.0
Rebounds	398/61.4	250/38.6

Miscellaneous Statistics

		Games	Double Figure Scoring	20-Pt. Games	Double Figure Reb(Ast)	Double Doubles
4	O'Neil	20	4	0	0	0
5	Kanaskie	20	13	1	1 (ast)	1
11	Johnson	20	5	0	0	0
15	Vogelsberg	1	0	0	0	0
21	Hair	15	0	0	0	0
22	Avery	19	0	0	0	0
24	Blue	20	9	0	2	1
31	Yates	20	12	3	0	0
44	Young	20	8	0	0	0
45	Hudson	20	3	0	0	0

Starting Lineups

Kanaskie, O'Neil, Yates, Blue, Young	3-1
Kanaskie, O'Neil, Johnson, Blue, Yates	2-1
Kanaskie, Johnson, Blue, Yates, Young	1-2
Kanaskie, O'Neil, Johnson, Young, Hudson	2-4
Kanaskie, O'Neil, Hair, Yates, Hudson	1-0
Kanaskie, Avery, Yates, Blue, Young	0-1
Kanaskie, O'Neil, Yates, Blue, Hudson	0-1
Kanaskie, Johnson, Yates, Young, Hudson	0-1

TEAM HIGHS AND LOWS

MIDDLE TENNESSEE HIGHS

POINTS	76	at New Orleans (01/13/07)
FG MADE	28	vs. Toledo (11/18/06)
FG ATT.	59	vs. Alabama (11/17/06)
FG PCT	.619 (26-42)	at Florida Atlantic (01/10/07)
3FG MADE	10	vs. Troy (01/06/07)
3FG ATTEMPTS	25	vs. Troy (01/06/07)
3FG PCT	.500 (4-8)	at New Orleans (01/13/07)
FT MADE	23	vs. Cumberland (11/13/06)
FT ATT.	30	vs. Cumberland (11/13/06)
FT PCT.	.923 (12-13)	at South Alabama (01/02/07)
REBOUNDS	43	at South Alabama (01/02/07)
ASSISTS	18	vs. Louisiana-Monroe (12/17/06)
STEALS	9	vs. Arkansas State (01/17/07)
BLOCKS	6	at Tennessee (11/10/06)
TURNOVERS	22	at Tennessee (11/10/06)
FOULS	27	at Tennessee (11/10/06)

OPPONENT HIGHS

POINTS	86	at Memphis (12/23/06)
FG MADE	31	at Memphis (12/23/06)
FG ATT.	62	at Tennessee (11/10/06)
FG PCT.	.554 (31-56)	at Memphis (12/23/06)
3FG MADE	13	vs. Toledo (11/18/06)
3FG ATT.	31	vs. Toledo (11/18/06)
3FG PCT.	.571 (8-14)	vs. Arkansas State (01/17/07)
FT MADE	20	2X (last 01/25/07)
FT ATT.	33	at Florida Atlantic (01/10/07)
FT PCT.	1.000 (6-6)	vs. Cumberland (11/13/06)
REBOUNDS	44	at Tennessee (11/10/06)
ASSISTS	20	at Memphis (12/23/06)
STEALS	11	4X (last 01/02/07)
BLOCKS	9	at New Orleans (01/13/07)
TURNOVERS	20	vs. Toledo (11/18/06)
FOULS	24	at Tennessee (11/10/06)

MIDDLE TENNESSEE LOWS

POINTS	46	at Memphis (12/23/06)
FG MADE	16	vs. Cumberland (11/13/06)
FG ATT.	41	vs. Cumberland (11/13/06)
FG PCT	.347 (17-49)	at Tennessee (11/10/06)
3FG MADE	1	at Memphis (12/23/06)
3FG ATTEMPTS	6	at Florida Atlantic (01/10/07)
3FG PCT	.111 (1-9)	at Memphis (12/23/06)
FT MADE	4	vs. College of Charleston (11/20/06)
FT ATT.	5	2X (last 01/06/07)
FT PCT.	.462 (6-13)	vs. Arkansas State (01/17/07)
REBOUNDS	21	vs. Western Kentucky (12/28/06)
ASSISTS	9	2X (last 01/25/07)
STEALS	1	vs. Alabama (11/17/06)
BLOCKS	0	vs. Western Kentucky (12/28/06)
TURNOVERS	5	vs. Alabama (11/17/06)
FOULS	13	2X (last 12/17/06)

OPPONENT LOWS

POINTS	43	at Florida International (12/31/06)
FG MADE	13	at Florida International (12/31/06)
FG ATT.	42	vs. Arkansas State (01/17/07)
FG PCT.	.245 (13-53)	at Florida International (12/31/06)
3FG MADE	3	2X (last 12/31/06)
3FG ATT.	13	vs. Western Kentucky (12/28/06)
3FG PCT.	.167 (3-18)	vs. Austin Peay (12/20/06)
FT MADE	6	vs. Cumberland (11/13/06)
FT ATT.	6	vs. Cumberland (11/13/06)
FT PCT.	.333 (3-9)	at South Alabama (01/02/07)
REBOUNDS	22	at South Alabama (01/02/07)
ASSISTS	4	at Florida International (12/31/06)
STEALS	2	vs. Alabama (11/17/06)
BLOCKS	0	vs. Toledo (11/18/06)
TURNOVERS	6	vs. Alabama (11/17/06)
FOULS	10	at UALR (01/20/07)

The Last Time a Blue Raider ...

Scored 30+ Points
Mike Dean (30) vs. Arkansas State (1/15/04)
Scored 40+ Points
Milton Dean (41) vs. Southeast Missouri (1/14/94)
Grabbed 15+ Rebounds
Lee Nosse vs. New Mexico State (15) (1/10/02)
Grabbed 20+ Rebounds
Napoleon Rhodes vs. UNC-Greensboro (20) (11/30/02)
Made 5+ Three-pointers
Kevin Kanaskie vs. Troy (5-9) (01/06/07)
Tallied 10+ Assists
Kevin Kanaskie vs. Florida Atlantic (12) (01/10/07)
Had a Double-Double
Kevin Kanaskie vs. Florida Atlantic (19 points, 12 assists) (01/10/07)

The Last Time the Blue Raiders ...

Scored 100+ Points
vs. Bryan College (115-59) (11/17/01)
Allowed 100+ Points
vs. Tennessee Tech (108-104) (2/12/00)
Scored 50 or Less Points
at Memphis (46) (12/23/06)
Held a Team Under 50 Points
vs. Florida International (46) (12/31/07)
Shot Better Than 55%
vs. Florida Atlantic (.619) (26-42) (01/10/07)
Held Opponent Under 40%
vs. New Orleans (.365) (19-52) (01/13/07)
Beat an Opponent by 20+ Points
vs. New Orleans (21) (01/26/06)
Had 45+ Rebounds
vs. South Dakota State (46) (02/13/06)

GAME-BY-GAME LEADERS

Opponent	Result	Points	Rebounds	Assists	Steals	Blocks
at Tennessee	L, 83-52	Kanaskie (13)	O'Neil (8)	Kanaskie (6)	Johnson (2)	Blue (3)
Cumberland	W, 60-57	O'Neil (14)	O'Neil (6)	Kanaskie (6)	Kanaskie (3)	Blue (2)
vs. Alabama	L, 71-62	Blue (13)	Johnson (7)	Kanaskie (5)	O'Neil (1)	Blue (2)
vs. Toledo	L, 75-69 (OT)	Blue (14)	Three with (4)	Kanaskie (5)	Johnson (5)	Hudson (1)
vs. College of Charleston	L, 64-56	Young (16)	O'Neil (8)	Three with (4)	Johnson (2)	Three with (1)
Belmont	W, 64-57	Yates (23)	Young (8)	Kanaskie (5)	Kanaskie (3)	Yates, Young (1)
Indiana State	W, 65-58	Kanaskie (17)	Blue (11)	Kanaskie (5)	O'Neil (2)	Hudson (1)
Tennessee State	W, 67-56	Blue (19)	Three with (7)	Kanaskie (8)	Four with (1)	Yates (1)
Louisiana-Monroe	L, 67-65	Kanaskie (20)	Young (10)	Kanaskie (6)	Kanskie (3)	Blue (3)
at Austin Peay	L, 64-63 (OT)	Kanaskie (17)	Young (9)	Kanaskie (6)	Kanaskie (2)	Yates (2)
at Memphis	L, 86-46	Yates (12)	Blue, Hudson (5)	Kanaskie (8)	Hudson (2)	Two with (1)
Western Kentucky	L, 73-64	Johnson (14)	Blue (4)	Kanaskie (6)	O'Neil (2)	0
at Fla. International	W, 60-46	Kanaskie, Yates (13)	Young (9)	Kanaskie (8)	Kanaskie (2)	Hudson (2)
at South Alabama	W, 59-51	Kanaskie, Yates (12)	Blue (10)	Kanaskie (4)	O'Neil, Johnson (1)	Blue (2)
Troy	L, 71-57	Kanaskie (17)	Blue (8)	Kanaskie (8)	Yates (2)	Three with (1)
at Fla. Atlantic	W, 72-68	Kanaskie (19)	Kanaskie, Young (5)	Kanaskie (12)	O'Neil (2)	Young (2)
at New Orleans	W, 76-67	Yates (21)	Hudson (8)	O'Neil (3)	Kanaskie, Yates (1)	Yates (2)
Arkansas State	L, 54-51	Yates (23)	Hudson, Yates (6)	Kanaskie (9)	Hudson (3)	Hudson, Yates (1)
at UALR	W, 61-60	Yates (15)	Yates, Young (6)	Kanaskie (6)	Three with (1)	Three with (1)
at North Texas	L, 66-53	Blue (16)	Blue, Young (5)	Johnson (4)	Three with (1)	Blue (2)
Louisiana-Lafayette						
at South Dakota St.						
Denver						
South Alabama						
at Louisiana-Monroe						
at Western Kentucky						
Fla. International						
at Troy						
Fla. Atlantic						
SBC Championships						

INDIVIDUAL SUPERLATIVES

POINTS	23	Yates	2X (last 01/17/07)
FIELD GOALS MADE	9	Yates	2X (last 01/17/07)
FIELD GOALS ATT	16	Yates	vs. Belmont (11/27/06)
FG PCT (min 5 made)	1.000 (6-of-6)	Young	at Florida Atlantic (01/10/07)
3 PT FG MADE	5	Kanaskie	vs. Troy (01/06/07)
3 PT FG ATTEMPTS	9	Kanaskie	2X (last 01/17/07)
3 PT FG PCT (min 3 made)	.800 (4-5)	Yates	vs. Arkansas State (01/17/07)
FT MADE	15	Yates	at New Orleans (01/13/07)
FT ATT	16	Yates	at New Orleans (01/13/07)
FT PCT (min 5 made)	1.000 (7-of-7)	Kanaskie	at South Alabama (01/02/07)
REBOUNDS	11	Blue	vs. Indiana State (11/30/06)
ASSISTS	12	Kanaskie	at Florida Atlantic (01/10/07)
STEALS	5	Johnson	vs. Toledo (11/18/06)
BLOCKED SHOTS	3	Blue	2X, at Tennessee (11/10/06); vs. Louisiana-Monroe (12/17/06)

GAME-BY-GAME STATISTICS

Team	Score	1st-2nd-(OT)	FG-FGA	Pct.	3PT-A	Pct.	FT-A	Pct.	O	D	Tot.	Pf-Dq	A	TO	BL	ST	Backcourt	Frontcourt	Bench
MT	52	27-25	17-49	.347	2-11	.182	16-25	.640	11	22	33	27-3	12	22	6	3	29	23	11
at Tennessee	83	45-38	30-62	.484	6-16	.375	17-25	.680	16	28	44	24-0	18	14	3	11	46	36	42
MT	60	30-30	16-41	.390	5-14	.357	23-30	.767	11	25	36	15-0	11	19	3	6	29	31	22
Cumberland	47	29-18	18-51	.353	5-19	.263	6-6	1.000	8	18	26	22-1	10	18	4	9	41	6	12
MT	62	31-31	25-59	.424	4-14	.286	8-16	.500	11	21	32	21-0	9	5	4	1	33	29	22
vs. Alabama	71	38-33	25-51	.490	5-16	.313	16-25	.640	8	28	36	17-1	12	6	3	2	42	29	13
MT	69	39-23 (7)	28-48	.583	3-10	.300	10-17	.588	4	20	24	25-1	14	21	2	7	35	34	18
vs. Toledo	75	21-41 (13)	21-51	.412	13-31	.419	20-23	.870	11	17	28	22-0	13	20	0	8	46	29	8
MT	56	21-35	24-52	.462	4-15	.267	4-5	.800	5	22	27	24-1	14	17	3	4	28	28	10
at Coll. of Charleston	64	23-41	21-45	.467	7-18	.389	15-24	.625	7	24	31	12-0	12	14	3	7	47	17	14
MT	64	24-40	23-52	.442	5-13	.385	13-21	.619	13	23	36	13-0	13	10	2	6	48	16	12
Belmont	57	27-30	20-52	.385	6-20	.300	11-14	.786	10	21	31	18-0	9	11	1	5	34	23	16
MT	65	22-43	25-50	.500	5-11	.455	10-16	.625	9	25	34	18-0	10	13	1	3	39	26	6
Indiana State	58	23-35	20-50	.400	4-19	.211	14-22	.636	10	20	30	18-1	6	11	2	5	41	17	16
MT	67	35-21	27-53	.509	4-12	.333	9-16	.563	15	23	38	18-0	14	13	1	4	34	33	14
Tennessee State	56	35-21	17-43	.395	8-22	.364	14-20	.700	7	16	23	18-0	10	13	1	7	39	17	5
MT	65	30-37	23-55	.418	8-20	.400	11-12	.917	17	18	35	13-0	18	21	5	8	45	20	9
Louisiana-Monroe	67	25-40	24-50	.480	9-19	.474	10-13	.769	9	16	25	16-0	16	17	1	11	56	11	30
MT	63	31-25 (7)	24-49	.490	5-14	.357	10-14	.714	11	26	37	23-0	11	21	4	4	36	27	12
at Austin Peay	64	26-30 (8)	25-60	.417	3-18	.167	11-22	.500	17	17	34	17-0	11	11	2	9	24	40	12
MT	46	28-18	18-55	.462	1-9	.167	9-19	.474	7	17	24	16-0	12	11	2	5	20	26	22
at Memphis	86	51-35	31-56	.621	12-27	.444	12-16	.750	8	35	43	16-0	20	12	7	8	67	19	42
MT	64	24-40	20-42	.476	2-11	.182	22-28	.786	6	13	19	20-1	12	11	0	3	36	28	25
Western Kentucky	73	31-42	24-44	.545	7-13	.538	18-21	.857	7	21	28	21-0	10	14	3	5	55	18	36
MT	60	26-34	23-49	.469	5-12	.417	9-12	.750	8	32	40	26-1	13	18	6	3	31	29	15
at Fla. International	46	15-31	13-53	.245	3-17	.176	17-32	.531	15	21	36	16-0	4	11	2	11	23	23	16
MT	59	27-32	22-48	.462	3-14	.214	12-13	.923	10	33	43	15-0	11	17	2	2	29	30	14
at South Alabama	51	23-28	20-55	.364	8-25	.320	3-9	.333	6	16	22	17-1	14	7	2	11	30	21	22
MT	57	33-24	21-57	.368	10-25	.400	5-5	1.000	7	19	26	16-0	15	12	3	5	28	29	9
Troy	71	27-44	24-53	.453	9-21	.429	14-18	.778	11	29	40	10-0	7	14	3	7	45	26	16
MT	72	29-43	26-42	.619	3-6	.500	17-23	.739	3	23	26	24-0	15	16	3	4	37	35	12
at Fla. Atlantic	68	32-36	21-53	.396	7-21	.333	19-33	.576	15	18	33	21-0	13	12	1	5	37	31	26
MT	76	36-40	23-50	.460	4-8	500	26-34	.765	13	26	39	20-1	11	13	5	2	25	51	32
at New Orleans	67	31-36	19-52	.365	9-25	.360	20-24	.833	9	18	27	25-0	11	10	9	7	58	9	5
MT	51	24-30	20-54	.370	5-15	.333	6-13	.462	13	19	32	14-0	14	12	2	9	6	45	27
Arkansas State	54	23-28	20-42	.476	8-14	.571	6-10	.600	6	24	30	15-1	10	17	4	8	33	21	12
MT	61	32-29	26-51	.510	5-12	.417	4-8	.500	8	20	28	21-1	15	9	3	3	23	38	17
at UALR	60	25-35	23-49	.469	5-14	.357	9-21	.429	11	18	29	10-0	17	13	4	5	20	40	10
MT	53	22-31	19-51	.373	4-13	.308	11-19	.579	11	26	37	26-2	9	15	3	3	24	29	21
at North Texas	66	27-39	19-45	.422	8-18	.444	20-32	.625	7	25	32	20-0	10	10	3	5	45	21	18
MT																			
Louisiana-Lafayette																			
MT																			
at S. Dakota State																			
MT																			
Denver																			
MT																			
South Alabama																			
MT																			
at Louisiana-Monroe																			
MT																			
at Western Kentucky																			
MT																			
Fla. International																			
MT																			
at Troy																			
MT																			
Fla. Atlantic																			

INDIVIDUAL SEASON HIGHS

Player	Points	Rebounds	Field Goals	FG Attempts
Avery	9, at Florida International (12/31/06)	4, at Memphis (12/23/06)	3, 2X (last 12/31/06)	5, 2X (last 12/31/06)
Blue	19, vs. Tennessee State (12/04/06)	11, vs. Indiana State (11/30/06)	7, 4X (last 01/25/07)	14, vs. Tennessee State (12/04/06)
Hair	5, at North Texas (01/25/07)	3, at North Texas (01/25/07)	2, 2X (last 01/25/07)	3, at North Texas (01/25/07)
Hudson	12, vs. Cumberland (11/13/06)	8, 2X (last 01/13/07)	5, 2X (last 01/20/07)	11, at Memphis (12/23/06)
Johnson	14, vs. Western Kentucky (12/28/06)	7, 2X (last 11/27/06)	4, 3X (last 01/25/07)	11, vs. Alabama (11/17/06)
Kanaskie	20, vs. Louisiana-Monroe (12/17/06)	7, at South Alabama (01/02/07)	6, 2X (last 12/17/06)	13, 2X (last 01/17/07)
O'Neil	14, vs. Cumberland (11/13/06)	8, vs. Coll. of Charleston (11/20/06)	5, at UALR (01/20/07)	9, at New Orleans (01/13/07)
Vogelsberg	0	0	0	0
Yates	23, 2X (last 01/17/07)	7, at New Orleans (01/13/07)	9, 2X (last 01/17/07)	16, vs. Belmont (11/27/06)
Young	16, vs. Coll. of Charleston (11/20/06)	8, vs. Belmont (11/27/06)	7, vs. Coll. of Charleston (11/20/06)	11, at New Orleans (01/13/07)

Player	3-pt. FG	3-pt. FG Att.	Free Throws	FT Attempts
Avery	3, at Florida International (12/31/06)	4, at Florida International (12/31/06)	1, at Tennessee (11/10/06)	4, at Tennessee (11/10/06)
Blue	1, 2X (last 01/06/07)	2, 3X (last 12/20/06)	5, vs. Tennessee State (12/04/06)	6, vs. Tennessee State (12/04/06)
Hair	0	1, at UALR (01/20/07)	1, 2X (last 01/25/07)	2, 2X (last 01/25/07)
Hudson	0	0	2, 3X (last 01/10/07)	4, 3X (last 01/10/07)
Johnson	2, 4X (last 01/25/07)	9, vs. Troy (01/06/07)	9, vs. Western Kentucky (12/28/06)	10, vs. Western Kentucky (12/28/06)
Kanaskie	5, vs. Troy (01/06/07)	9, 2X (last 01/17/07)	7, at South Alabama (01/02/07)	8, 2X (last 01/13/07)
O'Neil	2, vs. Troy (01/06/07)	5, vs. Troy (01/06/07)	4, vs. Coll. of Charleston (11/20/06)	5, vs. Cumberland (11/13/06)
Vogelsberg	0	0	0	0
Yates	4, vs. Arkansas State (01/17/07)	5, vs. Tennessee State (12/04/06)	15, at New Orleans (01/13/07)	16, at New Orleans (01/13/07)
Young	0	0	7, at Austin Peay (12/20/06)	8, at Austin Peay (12/20/06)

Player	Assists	Steals	Blocks	Minutes Played
Avery	1, 6X (last 01/25/07)	2, at Memphis (12/23/06)	0	23, at Fla. International (12/31/06)
Blue	3, 2X (last 12/17/06)	2, vs. Cumberland (11/13/06)	3, 2X (last 12/17/06)	34, vs. Louisiana-Monroe (12/17/06)
Hair	1, at Memphis (12/23/06)	1, vs. Arkansas State (01/17/07)	1, at Tennessee (11/10/06)	9, 3X (last 01/25/07)
Hudson	2, 2X (last 01/13/07)	3, vs. Arkansas State (01/17/07)	2, at Tennessee (11/10/06)	30, vs. Cumberland (11/13/06)
Johnson	5, vs. Troy (01/06/07)	5, vs. Toledo (11/18/06)	0	40, vs. Toledo (11/18/06)
Kanaskie	12, at Fla. Atlantic (01/10/07)	3, 3X (last 12/17/06)	1, 3X (last 01/10/07)	41, at Austin Peay (12/20/06)
O'Neil	4, 2X (last 11/20/06)	2, 4X (last 01/17/07)	0	40, at New Orleans (01/13/07)
Vogelsberg	0	0	1, vs. Louisiana-Monroe (12/17/06)	0
Yates	1, 3X (last 01/20/07)	2, 4X (last 01/06/07)	2, 2X (last 01/13/07)	36, at UALR (01/20/07)
Young	2, 4X (last 01/20/07)	1, 2X (last 12/20/06)	2, at Fla. Atlantic (01/10/07)	40, at Austin Peay (12/20/06)

INDIVIDUAL CAREER HIGHS

Player	Points	Rebounds	Field Goals	FG Attempts
Blue	20, vs. S. Dakota St. (02/13/06)	11, 2X (last 11/30/06)	7, 5X (last 01/25/07)	14, vs. Tennessee St. (12/04/06)
Hudson	12, 2X (last 11/13/06)	8, 2X (last 01/13/07)	5, 3X (last 01/20/07)	11, at Memphis (12/23/06)
Kanaskie	20, vs. Louisiana-Monroe (12/17/06)	7, at South Alabama (01/02/07)	6, 2X (last 12/17/06)	13, 2X (last 01/17/07)
O'Neil	14, vs. Cumberland (11/13/06)	8, 2X (last 11/20/06)	5, at UALR (01/20/07)	9, at New Orleans (01/13/07)
Vogelsberg	25, vs. S. Dakota State (0/13/06)	5, 5X (last 03/05/06)	6, 3X (last 02/23/06)	12, 2X (last 01/28/06)
Young	19, at Belmont (12/10/05)	12, 2X (last 02/04/06)	9, at Belmont (12/10/05)	13, at Belmont (12/10/05)

Player	3-Pt FG	3-Pt. FG Attempts	Free Throws	Free Throw Attempts
Blue	1, 6X (last 11/18/06)	2, 6X (last 12/20/06)	8, vs. S. Dakota State (02/13/06)	9, vs. S. Dakota State (02/13/06)
Hudson	0	0	3, vs. Freed-Hardeman (12/18/05)	4, 4X (last 01/10/07)
Kanaskie	5, vs. Troy (01/06/07)	9, 2X (last 01/17/07)	8, at New Orleans (01/13/07)	8, 2X (last 01/13/07)
O'Neil	2, vs. Troy (01/06/07)	5, vs. Troy (01/06/07)	5, 2X (last 11/13/06)	6, 2X (last 11/13/06)
Vogelsberg	6, vs. UL-Lafayette (01/28/06)	10, at Portland State (12/03/05)	13, vs. S. Dakota St. (02/13/06)	14, vs. S. Dakota St. (02/13/06)
Young	0	0	7, at Austin Peay (12/20/06)	8, at Austin Peay (12/20/06)

Player	Assists	Steals	Blocks	Minutes Played
Blue	3, 3X (last 12/17/06)	2, 4X (last 11/13/06)	3, 2X (last 12/17/06)	37, vs. S. Dakota St. (02/13/06)
Hudson	2, 2X (last 01/13/07)	3, vs. Arkansas State (01/17/06)	2, at Tennessee (11/10/06)	30, vs. Cumberland (11/30/06)
Kanaskie	12, at Fla. Atlantic (01/10/07)	4, vs. UL-Lafayette (01/28/06)	1, 3X (last 01/10/07)	41, at Austin Peay (12/20/06)
O'Neil	2, 4X (last 02/04/06)	3, 2X (last 02/11/06)	1, vs. Louisiana-Monroe (12/17/06)	40, at New Orleans (01/13/07)
Vogelsberg	4, 4X (last 02/16/06)	2, 3X (last 02/11/06)	0	35, 3X (last 02/13/06)
Young	2, 12X (last 01/20/07)	2, 5X (last 01/28/06)	3, at Belmont (12/10/05)	40, at Austin Peay (12/20/06)

Game 1 — Thompson-Boling Arena (17,798)

MIDDLE TENNESSEE 52
NO. 25 TENNESSEE 83

Nov. 10, 2006 - Knoxville, Tenn.

MT (0-1)	FG	3FG	FT	REB	F	TP	A	T	B	S	MIN
24 Blue *	5-7	1-1	0-0	2-1-3	1	11	2	5	3	0	22
31 Yates *	2-6	0-1	0-0	0-1-1	5	4	0	1	0	1	20
44 Young *	1-3	0-0	0-2	0-2-2	3	2	0	1	0	0	19
04 O'Neil *	3-7	0-0	5-6	2-6-8	3	11	0	3	0	0	29
05 Kanaskie *	3-13	1-7	6-6	1-3-4	3	13	6	5	0	0	38
11 Johnson	1-5	0-2	2-3	0-1-1	5	4	3	3	0	2	19
21 Hair	0-1	0-0	0-0	0-1-1	2	0	0	0	1	0	9
22 Avery	0-2	0-0	1-4	0-1-1	0	1	1	1	0	0	18
45 Hudson	2-5	0-0	2-4	4-4-8	5	6	0	3	2	0	26
TEAM				2-2-4							
Totals	17-49	2-11	16-25	11-22-33	27	52	12	22	6	3	200

FG 1st Half: 9-23 39.1 — 2nd Half: 8-26 30.8 — Game: 34.7
3-Pt. FG 1st Half: 1-5 20.0 — 2nd Half: 1-6 16.7 — Game: 18.2
FT 1st Half: 8-10 80.0 — 2nd Half: 8-15 53.3 — Game: 64.0

UT (1-0)	FG	3FG	FT	REB	F	TP	A	T	B	S	MIN
23 Bradshaw *	4-7	0-1	4-7	1-6-7	1	12	5	2	2	3	28
32 Crews *	2-6	0-0	1-2	0-2-2	3	5	1	2	1	1	21
02 Smith *	5-11	2-6	4-4	2-3-5	1	16	0	1	0	2	26
05 Lofton *	2-6	2-3	0-0	0-0-0	4	6	0	0	0	2	21
12 Smith *	1-5	0-0	0-0	2-0-2	3	2	2	3	0	0	20
03 Johnson	1-1	0-0	1-1	0-1-1	2	3	4	0	0	0	18
04 Chism	4-6	0-1	2-3	3-4-7	4	10	1	1	0	1	11
13 Passley	3-5	0-0	0-1	2-4-6	3	6	2	3	0	0	14
15 Howell	0-1	0-1	0-0	0-0-0	0	0	2	0	0	0	2
24 Wild	0-0	0-0	0-0	0-0-0	0	0	0	0	0	0	1
25 Tabb	5-6	2-2	1-2	1-3-4	3	13	0	1	0	2	19
30 Bosse	0-0	0-0	0-0	0-0-0	0	0	0	0	0	0	1
34 Childress	3-8	0-2	4-5	2-3-5	0	10	1	1	0	0	17
40 Daniels-M.	0-0	0-0	0-0	0-0-0	0	0	0	0	0	0	1
TEAM				3-2-5							
Totals	30-62	6-16	17-25	16-28-44	24	83	18	14	3	11	200

FG 1st Half: 15-32 46.9 — 2nd Half: 15-30 50.0 — Game: 48.4
3-Pt. FG 1st Half: 4-11 36.4 — 2nd Half: 2-5 40.0 — Game: 37.5
FT 1st Half: 11-17 64.7 — 2nd Half: 6-8 75.0 — Game 68.0

Score by Periods	1st	2nd	Total
Middle Tennessee	27	25	52
Tennessee	45	38	83

Game 2 — Thompson-Boling Arena (17,798)

CUMBERLAND 47
MIDDLE TENNESSEE 60

Nov. 13, 2006 - Murfreesboro, Tenn.

CU (2-1)	FG	3FG	FT	REB	F	TP	A	T	B	S	MIN
20 Langelier *	1-4	0-0	0-0	0-2-2	5	2	3	0	0	3	19
22 Douglas *	7-16	4-8	0-0	2-2-4	3	18	1	7	0	1	35
24 Young *	5-13	0-4	1-1	0-3-3	4	11	3	3	2	2	30
32 Silys *	1-5	0-3	0-0	2-4-6	0	2	3	0	0	1	24
42 Hampton *	1-2	0-0	0-0	0-2-2	3	2	0	4	0	0	19
02 Palmer	0-1	0-0	0-0	0-0-0	0	0	0	0	0	0	3
05 Rhodes	1-2	1-2	0-0	1-1-2	3	3	0	1	0	0	20
21 Burnett	1-2	0-0	1-1	0-0-0	0	3	0	0	0	0	5
23 Northington	0-5	0-2	4-4	2-2-4	2	4	0	1	0	2	27
44 Buford	1-1	0-0	0-0	0-2-2	2	2	0	1	2	0	18
TEAM				1-0-1				1			
Totals	18-51	5-19	6-6	8-18-26	22	47	10	18	4	9	200

FG 1st Half: 12-26 46.2 — 2nd Half: 6-25 24.0 — Game: 35.3
3-Pt. FG 1st Half: 3-10 30.0 — 2nd Half: 2-9 22.2 — Game: 26.3
FT 1st Half: 2-2 100 — 2nd Half: 4-4 100 — Game: 100

MT (1-1)	FG	3FG	FT	REB	F	TP	A	T	B	S	MIN
04 O'Neil *	4-8	1-3	5-6	2-4-6	2	14	1	1	0	0	36
05 Kanaskie *	1-8	1-4	6-8	1-3-4	4	9	6	3	0	3	34
11 Johnson *	1-4	1-4	3-4	0-3-3	3	6	2	4	0	1	22
24 Blue *	0-2	0-0	3-4	2-1-3	1	3	0	1	2	2	15
31 Yates *	2-4	2-3	0-0	1-4-5	2	6	0	5	0	0	27
22 Avery	0-0	0-0	0-0	0-1-1	0	0	0	3	0	0	7
44 Young	3-6	0-0	4-4	4-1-5	1	10	2	2	0	0	29
45 Hudson	5-9	0-0	2-4	1-4-5	2	12	0	0	1	0	30
TEAM				0-4-4							
Totals	16-41	5-14	23-30	11-25-36	15	60	11	19	3	6	200

TOTAL FG 1st Half: 8-21 38.1 — 2nd Half: 8-20 40.0 — Game: 39.0
3-Pt. FG 1st Half: 3-6 50.0 — 2nd Half: 2-8 25.0 — Game: 35.7
FT 1st Half: 11-14 78.6 — 2nd Half: 12-16 75.0 — Game: 76.7

Score by Periods	1st	2nd	Total
Cumberland	29	18	47
Middle Tennessee	30	30	60

Game 3 — Paradise Jam

MIDDLE TENNESSEE 62
NO. 10 ALABAMA 71

Nov. 17, 2006 - St. Thomas, Virgin Islands

MT (1-2)	FG	3FG	FT	REB	F	TP	A	T	B	S	MIN
44 Young *	4-5	0-0	1-2	3-2-5	3	9	1	1	1	0	29
45 Hudson *	3-5	0-0	1-2	2-3-5	2	7	0	0	0	0	15
04 O'Neil *	2-7	0-2	1-1	1-1-2	3	5	2	0	1	1	25
05 Kanaskie *	4-11	2-5	2-4	0-1-1	1	12	5	0	0	0	39
11 Johnson *	3-11	1-4	0-0	1-6-7	2	7	0	2	0	0	37
22 Avery	2-4	1-1	0-0	0-1-1	3	5	1	0	0	0	14
24 Blue	5-11	0-2	3-4	2-4-6	3	13	0	1	2	0	24
31 Yates	2-5	0-0	0-3	0-2-2	3	4	0	0	0	0	17
TEAM				2-1-3	1			1			
Totals	25-59	4-14	8-16	11-21-32	21	62	9	5	4	1	200

TOTAL FG 1st Half: 13-33 39.4 — 2nd Half: 12-26 46.2 — Game: 42.4
3-Pt. FG 1st Half: 3-7 42.9 — 2nd Half: 1-7 14.3 — Game: 28.6
FT 1st Half: 2-5 40.0 — 2nd Half: 6-11 54.5 — Game: 50.0

UA (2-0)	FG	3FG	FT	REB	F	TP	A	T	B	S	MIN
22 Steele *	5-13	3-7	7-7	1-3-4	0	20	4	2	0	1	38
35 Hendrix *	6-11	0-0	4-6	4-4-8	5	16	1	2	2	0	27
34 Coleman *	2-4	0-0	1-2	0-5-5	1	5	0	0	0	0	20
04 Hollinger *	1-4	1-3	2-5	0-2-2	3	5	3	1	0	0	27
12 Gee *	5-9	0-2	2-4	0-6-6	2	12	0	0	0	1	35
01 Riley	2-5	1-4	0-1	1-4-5	1	5	4	1	1	0	27
02 Torrance	0-0	0-0	0-0	0-0-0	0	0	0	0	0	0	6
23 Jemison	4-5	0-0	0-0	0-1-1	5	8	0	0	0	0	20
TEAM				2-3-5							
Totals	25-51	5-16	16-25	8-28-36	17	71	12	6	3	2	200

TOTAL FG 1st Half: 12-27 44.4 — 2nd Half: 13-24 54.2 — Game: 49.0
3-Pt. FG 1st Half: 2-9 22.2 — 2nd Half: 3-7 42.9 — Game: 31.3
FT 1st Half: 12-17 70.6 — 2nd Half: 4-8 50.0 — Game: 64.0

Score by Periods	1st	2nd	Total
Middle Tennessee	31	31	62
Alabama	38	33	71

Game 4 — Paradise Jam

MIDDLE TENNESSEE 69
TOLEDO 75 (OT)

Nov. 18, 2006 - St. Thomas, Virgin Islands

MT (1-3)	FG	3FG	FT	REB	F	TP	A	T	B	S	MIN
44 Young *	5-7	0-0	0-0	1-1-2	0	10	0	3	0	0	29
45 Hudson *	4-5	0-0	0-0	0-3-3	3	8	0	1	1	0	18
04 O'Neil *	3-8	0-1	1-4	1-2-3	4	7	4	3	0	0	34
05 Kanaskie *	4-6	2-3	3-4	0-2-2	5	13	5	5	0	1	30
11 Johnson *	4-5	1-1	4-5	0-4-4	3	13	3	3	0	5	40
22 Avery	0-0	0-0	0-0	0-0-0	2	0	0	1	0	1	10
24 Blue	6-9	0-2	2-4	1-3-4	4	14	1	4	1	0	28
25 Dawson	1-4	0-2	0-0	0-4-4	3	2	1	1	0	0	21
31 Yates	1-4	0-1	0-0	0-0-0	1	2	0	0	0	0	15
TEAM				1-1-2							
Totals	28-48	3-10	10-17	4-20-24	25	69	14	21	2	7	225

FG 1st Half: 16-22 72.7 — 2nd Half: 9-19 47.4 — OT: 3-7 42.9 — Game: 58.3
3-Pt. FG 1st Half: 3-4 75.0 — 2nd Half: 0-3 0.0 — OT: 0-3 0.0 — Game: 30.0
FT: 1st Half: 4-9 44.4 — 2nd Half: 5-6 83.3 — OT: 1-2 50.0 — Game 58.8

UT (1-2)	FG	3FG	FT	REB	F	TP	A	T	B	S	MIN
22 Pearl *	6-14	5-11	4-4	1-5-6	4	21	2	5	0	2	41
42 Valencia *	2-6	0-0	4-4	4-1-5	3	8	1	1	0	0	32
10 Payne *	1-7	0-3	0-1	0-0-0	3	2	4	2	0	0	36
20 Ingram *	8-14	6-11	10-12	0-2-2	3	32	4	6	0	2	41
31 Kent *	1-4	0-2	2-2	2-4-6	4	4	0	1	0	1	33
04 Chism	3-3	2-2	0-0	0-1-1	1	8	2	2	0	1	17
21 Jackson	0-1	0-0	0-0	0-1-1	3	0	0	2	0	1	12
23 Bradshaw	0-2	0-2	0-0	2-1-3	1	0	0	1	0	0	9
44 Murden	0-0	0-0	0-0	0-0-0	0	0	0	0	0	1	4
Team				2-2-4							
Totals	21-51	13-31	20-23	11-17-28	22	75	13	20	0	8	225

FG 1st Half: 6-19 31.6 — 2nd Half: 12-24 50.0 — OT: 3-8 37.5 — Game: 41.2
3-Pt. FG 1st Half: 3-10 30.0 — 2nd Half: 9-18 50.0 — OT: 1-3 33.3 — Game: 41.9
FT: 1st Half: 6-7 85.7 — 2nd Half: 8-10 80.0 — OT: 6-6 100.0 — Game 87.0

Score by Periods	1st	2nd	OT	Total
Middle Tennessee	39	23	7	69
Toledo	21	41	13	75

2006-07 Blue Raider Basketball

Game 5 — Paradise Jam

MIDDLE TENNESSEE 56
COLLEGE OF CHARLESTON 64

Nov. 20, 2006 - St. Thomas, Virgin Islands

MT (1-4)	FG	3FG	FT	REB	F	TP	A	T	B	S	MIN
44 Young *	7-10	0-0	2-2	1-2-3	1	16	0	2	1	0	31
45 Hudson *	1-3	0-0	0-0	0-1-1	4	2	0	1	1	0	14
04 O'Neil *	2-7	1-4	2-3	1-7-8	1	7	4	5	1	0	32
05 Kanaskie *	5-9	2-5	0-0	0-3-3	5	12	4	1	0	1	36
11 Johnson *	4-8	1-4	0-0	0-2-2	4	9	4	4	0	2	30
21 Hair	0-0	0-0	0-0	0-0-0	0	0	0	0	0	0	3
22 Avery	0-0	0-0	0-0	0-1-1	1	0	0	0	0	0	7
24 Blue	1-6	0-0	0-0	1-3-4	2	2	1	2	0	0	15
25 Dawson	0-3	0-1	0-0	0-2-2	3	0	1	1	0	1	16
31 Yates	4-6	0-1	0-0	1-0-1	3	8	0	1	0	0	16
TEAM				1-1-2							
Totals	24-52	4-15	4-5	5-22-27	24	56	14	17	3	4	200

FG 1st Half: 9-25 36.0 — 2nd Half: 15-27 55.6 — Game: 46.2
3-Pt. FG 1st Half: 1-6 16.7 — 2nd Half: 3-9 33.3 — Game: 26.7
FT 1st Half: 2-3 66.7 — 2nd Half: 2-2 100.0 — Game: 80.0

CofC (2-2)	FG	3FG	FT	REB	F	TP	A	T	B	S	MIN
21 Lawrence *	5-9	2-4	2-4	3-3-6	3	14	1	1	1	2	35
31 HAMMOND *	0-4	0-1	1-2	0-2-2	0	1	0	3	0	0	20
34 Diarra *	1-2	0-0	0-2	1-0-1	0	2	0	0	1	0	11
02 McCandies *	1-2	0-1	0-2	1-3-4	2	2	3	1	0	1	32
11 Draper *	8-13	5-8	10-11	0-6-6	3	31	2	4	1	1	38
04 Jackson	0-2	0-0	0-1	0-1-1	0	0	0	2	0	0	4
05 Johnson	6-9	0-1	0-0	0-1-1	3	12	3	0	0	1	29
14 Dickerson	0-0	0-0	2-2	0-1-1	0	2	0	1	0	0	7
32 White	0-4	0-3	0-0	0-4-4	1	0	3	2	0	2	24
TEAM				2-3-5							
Totals	21-45	7-18	15-24	7-24-31	12	64	12	14	3	7	200

FG 1st Half: 8-22 36.4 — 2nd Half: 13-23 56.5 — Game: 46.7
3-Pt. FG 1st Half: 5-12 41.7 — 2nd Half: 2-6 33.3 — Game: 38.9
FT 1st Half: 15-24 46.7 — 2nd Half: 13-19 68.4 — Game: 62.5

Score by Periods	1st	2nd	Total
Middle Tennessee	21	35	56
College of Charleston	23	41	64

Game 6 — Murphy Center (3,110)

BELMONT 57
MIDDLE TENNESSEE 64

Nov. 27, 2006 - Murfreesboro, Tenn.

BU (3-2)	FG	3FG	FT	REB	F	TP	A	T	B	S	MIN
4 Goodwin *	2-9	2-8	0-0	1-4-5	2	6	2	2	0	0	32
24 Hare *	6-12	1-4	4-4	0-1-1	1	17	1	3	0	1	34
30 Dotson *	3-8	3-7	0-0	0-5-5	3	9	0	0	1	1	34
40 Harris *	0-6	0-1	0-0	0-0-0	1	0	1	3	0	0	28
45 Preston *	2-6	0-0	5-8	5-1-6	3	9	1	2	0	0	20
02 Dansby	1-1	0-0	0-0	1-3-4	3	2	2	0	0	1	12
03 Belcher	0-0	0-0	0-0	0-0-0	0	0	0	0	0	0	8
20 Wicke	0-0	0-0	0-0	0-0-0	3	0	1	0	0	0	13
32 Herndon	6-10	0-0	2-2	2-5-7	2	14	1	1	0	2	19
TEAM				1-2-3							
Totals	18-51	5-19	6-6	8-18-26	22	47	10	18	4	9	200

FG 1st Half: 11-28 39.3 — 2nd Half: 9-24 37.5 — Game: 38.5
3-Pt. FG 1st Half: 3-9 33.3 — 2nd Half: 3-11 27.3 — Game: 30.0
FT 1st Half: 2-3 66.7 — 2nd Half: 9-11 81.8 — Game: 78.6

MT (2-4)	FG	3FG	FT	REB	F	TP	A	T	B	S	MIN
04 O'Neil *	2-5	0-1	0-0	1-2-3	0	4	2	2	0	1	34
05 Kanaskie *	2-9	2-4	3-6	0-2-2	1	9	5	4	0	3	37
24 Blue *	3-7	0-1	2-2	2-3-5	4	8	0	1	0	0	16
31 Yates *	9-16	1-3	4-6	1-5-6	1	23	0	2	1	1	35
44 Young *	4-7	0-0	0-3	6-2-8	3	8	2	0	1	0	38
11 Johnson	3-7	2-3	4-4	0-7-7	3	12	4	0	0	1	29
21 Hair	0-0	0-0	0-0	1-1-2	0	0	0	0	0	0	3
22 Avery	0-1	0-1	0-0	0-0-0	0	0	0	1	0	0	3
45 Hudson	0-0	0-0	0-0	1-0-1	1	0	0	0	0	0	5
TEAM				1-1-2							
Totals	16-41	5-14	23-30	11-25-36	15	60	11	19	3	6	200

TOTAL FG 1st Half: 10-28 35.7 — 2nd Half: 13-24 54.2 — Game: 44.2
3-Pt. FG 1st Half: 1-4 25.0 — 2nd Half: 4-9 44.4 — Game: 38.5
FT 1st Half: 3-7 42.9 — 2nd Half: 10-14 71.4 — Game: 61.9

Score by Periods	1st	2nd	Total
Belmont	27	30	57
Middle Tennessee	24	40	64

Game 7 — Murphy Center (3,798)

INDIANA STATE 58
MIDDLE TENNESSEE 65

Nov. 30, 2006 - Murfreesboro, Tenn.

ISU (4-2)	FG	3FG	FT	REB	F	TP	A	T	B	S	MIN
01 Moore *	4-10	0-3	8-11	0-1-1	2	16	2	2	0	1	38
25 Stinson *	5-10	2-4	0-0	0-1-1	2	12	0	1	0	0	31
34 McCoy *	1-2	0-0	0-0	0-0-0	4	2	0	2	1	0	9
35 Wurtz *	2-5	0-2	2-5	1-3-4	5	6	1	2	0	0	30
44 Tunnell *	1-5	0-2	4-4	3-8-11	2	6	1	1	1	0	28
00 Leitnaker	0-0	0-0	0-0	0-0-0	0	0	1	0	0	0	2
03 Arnold	3-5	1-2	0-0	2-3-5	1	7	0	0	0	1	18
20 Trudeau	1-4	1-4	0-0	1-1-2	1	3	0	0	0	0	17
23 Marshall	3-9	0-2	0-2	1-3-4	1	6	1	2	0	3	27
TEAM				2-0-2				1			
Totals	20-50	4-19	14-22	10-20-30	18	58	6	11	2	5	200

TOTAL FG 1st Half: 9-20 45.0 — 2nd Half: 11-30 36.7 — Game: 40.0
3-Pt. FG 1st Half: 1-5 20.0 — 2nd Half: 3-14 21.4 — Game: 21.1
FT 1st Half: 4-8 50.0 — 2nd Half: 10-14 71.4 — Game: 63.6

MT (3-4)	FG	3FG	FT	REB	F	TP	A	T	B	S	MIN
04 O'Neil *	2-4	1-1	2-4	0-3-3	4	7	1	2	0	2	21
05 Kanaskie *	6-10	3-5	2-2	0-1-1	1	17	5	3	0	0	37
24 Blue *	7-13	0-1	0-1	3-8-11	3	14	2	2	0	0	27
31 Yates *	3-7	1-2	4-5	0-1-1	0	11	0	1	0	0	26
44 Young *	5-7	0-0	0-2	3-3-6	3	10	0	1	0	0	35
11 Johnson	1-6	0-2	2-2	0-4-4	3	4	1	2	0	1	29
21 Hair	0-0	0-0	0-0	0-0-0	1	0	0	0	0	0	2
22 Avery	0-0	0-0	0-0	0-0-0	1	0	1	1	0	0	5
45 Hudson	1-3	0-0	0-0	2-4-6	2	2	0	1	1	0	18
TEAM				1-1-2							
Totals	25-50	5-11	10-16	9-25-34	18	65	10	13	1	3	200

TOTAL FG 1st Half: 10-28 35.7 — 2nd Half: 15-22 68.2 — Game: 50.0
3-Pt. FG 1st Half: 2-6 33.3 — 2nd Half: 3-5 60.0 — Game: 45.5
FT 1st Half: 0-0 0.00 — 2nd Half: 10-16 62.5 — Game: 62.5

Score by Periods	1st	2nd	Total
Indiana State	23	35	58
Middle Tennessee	22	43	65

Game 8 — Murphy Center (5,287)

TENNESSEE STATE 56
MIDDLE TENNESSEE 67

Dec. 4, 2006 - Murfreesboro, Tenn.

TSU (2-4)	FG	3FG	FT	REB	F	TP	A	T	B	S	MIN
02 ERVIN *	3-12	2-9	4-4	1-2-3	3	12	0	1	0	1	39
12 WEAVER *	8-9	5-6	0-1	0-1-1	1	21	3	1	0	2	38
25 BOHANNON *	0-1	0-0	1-2	1-2-3	1	1	3	0	0	0	28
44 TURNER *	1-4	0-0	1-2	0-3-3	4	3	1	3	0	1	32
54 MATTHEWS *	4-10	0-1	6-7	4-5-9	4	14	1	6	1	2	31
00 ARMSTRONG	0-0	0-0	1-2	0-1-1	1	1	0	0	0	0	4
05 WADDEY	0-0	0-0	0-0	0-0-0	0	0	0	0	0	0	1
24 IVY	1-7	1-6	1-2	1-1-2	4	4	2	2	0	1	26
33 SUMMERS	0-0	0-0	0-0	0-0-0	0	0	0	0	0	0	1
TEAM				0-1-1							
Totals	17-43	8-22	14-20	7-16-23	18	56	10	13	1	7	200

TOTAL FG 1st Half: 11-22 50.0 — 2nd Half: 6-21 28.6 — Game: 39.5
3-Pt. FG 1st Half: 4-8 50.0 — 2nd Half: 4-14 28.6 — Game: 36.4
FT 1st Half: 9-14 64.3 — 2nd Half: 5-6 83.3 — Game: 70.0

MT (4-4)	FG	3FG	FT	REB	F	TP	A	T	B	S	MIN
04 O'Neil *	1-3	0-0	0-0	1-6-7	2	2	1	1	0	1	32
05 Kanaskie *	1-5	1-3	2-3	0-3-3	3	5	8	3	0	1	39
24 Blue *	7-14	0-1	5-6	5-2-7	2	19	3	3	0	0	33
31 Yates *	8-14	2-5	0-0	4-2-6	4	18	0	1	1	0	24
44 Young *	4-7	0-0	1-5	1-6-7	2	9	1	1	0	0	27
11 Johnson	3-5	0-2	0-0	1-0-1	1	6	1	1	0	1	19
21 Hair	0-0	0-0	0-0	0-0-0	1	0	0	0	0	0	2
22 Avery	1-1	1-1	0-0	0-1-1	0	3	0	0	0	0	6
45 Hudson	2-4	0-0	1-2	1-1-2	3	5	0	3	0	1	18
TEAM				2-2-4							
Totals	27-53	4-12	9-16	15-23-38	18	67	14	13	1	4	200

TOTAL FG 1st Half: 16-29 55.2 — 2nd Half: 11-24 45.8 — Game: 50.9
3-Pt. FG 1st Half: 2-7 28.6 — 2nd Half: 2-5 40.0 — Game: 33.3
FT 1st Half: 2-6 33.3 — 2nd Half: 7-10 70.0 — Game: 56.3

Score by Periods	1st	2nd	Total
Tennessee State	35	21	56
Middle Tennessee	36	31	67

2006-07 Blue Raider Basketball

Game 9 — Murphy Center (3,598)

LOUISIANA-MONROE 67
MIDDLE TENNESSEE 65

Dec. 17, 2006 - Murfreesboro, Tenn.

ULM (5-6, 1-0 SBC)	FG	3FG	FT	REB	F	TP	A	T	B	S	MIN
00 Hooper *	5-11	1-4	1-1	1-3-4	2	12	5	5	1	5	36
02 Brasher *	5-9	5-7	0-0	0-5-5	3	15	2	3	0	0	33
05 Brown *	1-4	0-1	0-0	0-2-2	1	2	1	5	0	2	20
20 Nweke *	1-1	0-0	1-1	1-4-5	3	3	0	1	0	0	25
25 Roberts *	2-8	0-1	1-1	2-0-2	2	5	8	2	0	4	38
04 Meyerchick	0-0	0-0	0-0	0-0-0	0	0	0	1	0	0	0
23 Payne	9-13	3-6	6-8	2-1-3	3	27	0	0	0	0	26
33 Garrison	0-0	0-0	0-0	0-0-0	0	0	0	0	0	0	1
44 Bynum	1-3	0-0	1-2	1-1-2	2	3	0	0	0	0	14
50 Melendez	0-1	0-0	0-0	1-0-1	0	0	0	0	0	0	7
TEAM				1-0-1							
Totals	24-50	9-19	10-13	9-16-25	16	67	16	17	1	11	200

FG 1st Half: 11-24 45.8 — 2nd Half: 13-26 50.0 — Game: 48.0
3-Pt. FG 1st Half: 5-10 50.0 — 2nd Half: 4-9 44.4 — Game: 47.4
FT 1st Half: 3-4 75.0 — 2nd Half: 7-9 77.8 — Game: 76.9

MT (4-5, 0-1 SBC)	FG	3FG	FT	REB	F	TP	A	T	B	S	MIN
05 Kanaskie *	6-10	4-8	4-4	1-2-3	2	20	6	4	1	3	40
11 Johnson *	2-7	2-7	0-0	0-2-2	3	6	4	7	0	2	19
24 Blue *	3-9	0-0	2-2	5-2-7	2	8	3	3	3	1	34
31 Yates *	6-12	2-2	2-3	1-3-4	1	16	1	3	0	0	30
44 Young *	2-2	0-0	2-2	6-4-10	1	6	1	3	0	1	27
04 O'Neil	1-7	0-2	1-1	0-2-2	3	3	3	1	1	1	32
21 Hair	0-2	0-0	0-0	0-0-0	0	0	0	0	0	0	3
22 Avery	0-1	0-1	0-0	0-0-0	0	0	0	0	0	0	5
45 Hudson	3-5	0-0	0-0	2-1-3	1	6	0	0	0	0	10
TEAM			2-2-4								
Totals	23-55	8-20	11-12	17-18-35	13	65	18	21	5	8	200

FG 1st Half: 10-29 34.5 — 2nd Half: 13-50.0 — Game: 41.8
3-Pt. FG 1st Half: 5-11 45.5 — 2nd Half: 3-9 33.3 — Game: 40.0
FT 1st Half: 0-0 00.0 — 2nd Half: 11-12 91.7 — Game: 91.7

Score by Periods	1st	2nd	Total
Louisiana-Monroe	30	37	67
Middle Tennessee	21	35	56

Game 10 — Dunn Center (2,164)

MIDDLE TENNESSEE 63
AUSTIN PEAY 64 (OT)

Dec. 20, 2006 - Clarksville, Tenn.

MT (4-6)	FG	3FG	FT	REB	F	TP	A	T	B	S	MIN
24 Blue *	6-11	0-2	0-0	1-2-3	4	12	1	2	1	0	32
31 Yates *	3-5	0-1	0-0	0-3-3	3	6	0	3	2	0	17
44 Young *	2-6	0-0	7-8	3-6-9	4	11	1	0	0	1	40
05 Kanaskie *	5-10	4-7	3-6	1-5-6	2	17	6	5	0	2	41
22 Avery *	2-4	1-1	0-0	1-0-1	2	5	0	2	0	1	15
04 O'Neil	4-6	0-0	0-0	1-4-5	1	8	0	3	0	0	28
11 Johnson	0-4	0-3	0-0	0-1-1	4	0	3	3	0	0	39
21 Hair	0-0	0-0	0-0	0-0-0	0	0	0	0	0	0	2
45 Hudson	2-3	0-0	0-0	1-3-4	3	4	0	1	1	0	11
TEAM				3-2-5				2			
Totals	24-49	5-14	10-14	11-26-37	23	63	11	21	4	4	225

FG 1st Half: 12-23 52.2 — 2nd Half: 10-20 50.0 — OT: 2-6 33.3 — Game: 49.0
3-Pt. FG 1st Half: 3-9 33.3 — 2nd Half: 2-3 66.7 — OT: 0-2 0.0 — Game: 35.7
FT: 1st Half: 4-6 66.7 — 2nd Half: 3-4 75.0 — OT: 3-4 75.0 — Game 71.4

APSU (4-6)	FG	3FG	FT	REB	F	TP	A	T	B	S	MIN
02 Reed *	9-17	0-1	3-9	5-3-8	2	21	3	2	0	3	38
15 Lockett *	6-13	1-3	4-6	6-7-13	2	17	1	4	0	0	42
00 Felder *	1-2	0-0	0-0	2-0-2	1	2	1	0	1	0	13
12 Shipley *	3-11	2-6	4-4	0-1-1	3	12	0	2	0	2	29
20 Wright *	0-5	0-3	0-0	0-2-2	0	0	2	2	0	1	36
10 Fields	0-0	0-0	0-0	0-0-0	0	0	0	0	0	0	3
22 Channels	3-7	0-4	0-0	1-0-1	2	6	0	1	0	1	21
24 Duncan	2-2	0-0	0-3	1-2-3	3	4	2	0	0	2	28
32 Babington	0-1	0-1	0-0	0-0-0	2	0	2	0	0	0	8
41 Janusauskas	1-1	0-0	0-0	1-0-1	1	2	0	0	1	0	5
42 Roberson	0-1	0-0	0-0	0-0-0	1	0	0	0	0	0	2
TEAM			1-2-3								
Totals	25-60	3-18	11-22	17-17-34	17	64	11	11	2	9	225

FG 1st Half: 10-24 41.7 — 2nd Half: 12-30 40.0 — OT: 3-6 50.0 — Game: 41.7
3-Pt. FG 1st Half: 2-6 33.3 — 2nd Half: 0-8 0.0 — OT: 1-4 25.0 — Game: 16.7
FT: 1st Half: 4-10 40.0 — 2nd Half: 6-10 60.0 — OT: 1-2 50.0 — Game 50.0

Score by Periods	1st	2nd	OT	Total
Middle Tennessee	31	25	7	63
Austin Peay	26	30	8	64

Game 11 — FedEx Forum (14,525)

MIDDLE TENNESSEE 46
NO. 18 MEMPHIS 86

Dec. 23, 2006 - Memphis, Tenn.

MT (4-7)	FG	3FG	FT	REB	F	TP	A	T	B	S	MIN
24 Blue *	1-7	0-0	3-4	2-3-5	3	5	0	2	1	1	24
31 Yates *	5-9	0-2	2-2	0-0-0	2	12	0	2	0	0	28
44 Young *	1-3	0-0	1-4	1-1-2	2	3	0	0	0	0	16
05 Kanaskie *	0-8	0-5	2-2	1-2-3	2	2	8	1	0	1	39
11 Johnson *	1-6	0-1	0-0	0-0-0	1	2	0	1	0	0	24
04 O'Neil	2-4	0-0	0-0	1-0-1	2	4	1	2	0	0	17
21 Hair,	2-2	0-0	0-1	0-1-1	1	4	1	0	0	0	9
22 Avery	3-5	1-1	0-2	1-3-4	2	7	0	3	0	2	14
45 Hudson	3-11	0-0	1-4	1-4-5	1	7	2	0	1	1	29
TEAM				0-3-3							
Totals	18-55	1-9	9-19	7-17-24	16	46	12	11	2	5	200

FG 1st Half: 12-26 32.7 — 2nd Half: 6-29 20.7 — Game: 32.7
3-Pt. FG 1st Half: 1-9 11.1 — 2nd Half: 1=6 16.7 — Game: 11.1
FT: 1st Half: 4-12 33.3 — 2nd Half: 5-7 71.4 — Game 47.4

UM (9-3)	FG	3FG	FT	REB	F	TP	A	T	B	S	MIN
02 DOZIER *	4-8	0-0	3-4	0-6-6	4	11	1	1	1	0	27
32 DORSEY *	1-1	0-0	0-0	2-5-7	2	2	0	1	4	1	21
01 KEMP *	4-8	3-7	0-0	1-5-6	0	11	9	1	0	1	32
12 ANDERSON *	2-4	1-2	2-3	1-0-1	1	7	7	2	0	0	25
14 DOUGLAS-ROB. *	5-6	2-3	1-2	1-2-3	2	13	3	3	0	3	21
00 WADE	0-0	0-0	2-2	0-0-0	0	2	0	0	0	0	1
03 WILLIS	0-2	0-2	0-0	0-2-2	0	0	0	0	1	0	8
04 NILES	0-1	0-0	0-0	0-2-2	0	0	0	2	0	0	7
05 HUNT	6-10	2-6	2-2	1-1-2	1	16	0	2	0	1	24
20 MACK	6-10	4-7	2-3	2-3-5	4	18	0	0	0	1	19
42 COOPER	3-6	0-0	0-0	0-6-6	2	6	0	0	1	1	13
55 MCGRADY	0-0	0-0	0-0	0-1-1	0	0	0	0	0	0	2
TEAM				0-2-2							
Totals	31-56	12-27	12-16	8-35-43	16	86	20	12	7	8	200

FG 1st Half: 18-29 62.1 — 2nd Half: 13-27 .481 — Game: 55.4
3-Pt. FG 1st Half: 9-15 60.0 — 2nd Half: 3-12 25.0 — Game: 44.4
FT: 1st Half: 6-9 66.7 — 2nd Half: 6-7 85.7 — Game 75.0

Score by Periods	1st	2nd	Total
Middle Tennessee	28	18	46
Memphis	51	35	86

Game 12 — Murphy Center (4,828)

WESTERN KENTUCKY 73
MIDDLE TENNESSEE 64

Dec. 28, 2006 - Murfreesboro, Tenn.

WKU (10-4, 2-1)	FG	3FG	FT	REB	F	TP	A	T	B	S	MIN
33 Emerson *	0-1	0-0	0-0	1-3-4	1	0	1	2	0	0	20
40 Evans *	1-2	0-0	2-2	2-1-3	2	4	0	2	0	0	15
03 Brazelton *	4-7	1-2	5-6	0-0-0	4	14	0	2	0	0	24
05 Rogers *	1-5	0-3	0-0	0-0-0	3	2	0	1	0	1	20
32 Lee *	6-11	1-2	4-5	0-1-1	3	17	2	1	3	3	32
01 Gabou	0-0	0-0	0-0	0-0-0	0	0	0	2	0	0	3
04 Slaughter	1-3	0-0	2-2	0-4-4	2	4	1	2	0	1	23
20 Mendez-Valdez	6-8	4-5	2-2	0-0-0	3	18	5	0	0	0	19
21 Siakam	4-4	0-0	0-0	0-2-2	2	8	0	1	0	0	17
30 Jointer	1-3	1-1	3-4	3-5-8	1	6	1	1	0	0	27
TEAM				1-3-4							
Totals	24-44	7-13	18-21	7-19-26	21	73	10	14	3	5	200

FG 1st Half: 13-23 56.5 — 2nd Half: 11-21 52.4 — Game: 54.5
3-Pt. FG 1st Half: 2-5 .400 — 2nd Half: 5-8 62.5 — Game: 53.8
FT: 1st Half: 3-3 1.000 — 2nd Half: 15-18 83.3 — Game 85.7

MT (4-8, 0-2)	FG	3FG	FT	REB	F	TP	A	T	B	S	MIN
24 Blue *	7-10	0-0	1-2	2-2-4	3	15	1	2	0	0	31
31 Yates *	4-9	0-2	5-7	1-2-3	4	13	0	0	0	0	26
45 Hudson *	1-4	0-0	2-2	0-1-1	2	4	1	2	0	0	17
04 O'Neil *	0-1	0-0	0-0	0-2-2	1	0	1	4	0	2	23
05 Kanaskie *	2-7	1-5	2-2	1-2-3	4	7	6	1	0	0	37
11 Johnson	2-6	1-4	9-10	0-3-3	1	14	2	0	0	1	28
15 Vogelsberg	0-0	0-0	0-0	0-0-0	0	0	0	0	0	0	3
21 Hair	0-0	0-0	0-1	0-0-0	1	0	0	0	0	0	1
22 Avery	1-2	0-0	0-0	0-0-0	4	2	0	0	0	0	12
44 Young	3-3	0-0	3-4	2-1-3	0	9	1	1	0	0	22
TEAM				0-2-2				1			
Totals	20-42	2-11	22-28	6-15-21	20	64	12	11	0	3	200

FG 1st Half: 9-20 45.0 — 2nd Half: 11-22 50.0 — Game: 47.6
3-Pt. FG 1st Half: 0-4 0.00 — 2nd Half: 2-7 28.6 — Game: 18.2
FT: 1st Half: 6-9 66.7 — 2nd Half: 16-19 84.2 — Game: 78.6

Score by Periods	1st	2nd	Total
Western Kentucky	31	42	73
Middle Tennessee	24	40	64

Game 13 — Pharmed Arena (551)

MIDDLE TENNESSEE 60
FLORIDA INTERNATIONAL 46

Dec. 31, 2006 - Miami, Fla.

MT (5-8, 1-2 SBC)	FG	3FG	FT	REB	F	TP	A	T	B	S	MIN
05 Kanaskie *	3-9	1-5	6-6	0-3-3	2	13	8	4	0	2	38
11 Johnson *	1-5	0-1	3-3	0-4-4	2	5	4	4	0	0	26
24 Blue *	5-10	0-0	0-1	3-4-7	3	10	1	3	2	0	29
31 Yates *	6-10	1-1	0-1	0-4-4	5	13	0	2	1	1	20
44 Young *	2-4	0-0	0-0	3-6-9	4	4	0	0	1	0	27
04 O'Neil	2-4	0-1	0-0	0-2-2	3	4	0	2	0	0	23
21 Hair	0-0	0-0	0-0	0-0-0	1	0	0	0	0	0	2
22 Avery	3-5	3-4	0-0	0-3-3	3	9	0	2	0	0	23
45 Hudson	1-2	0-0	0-1	0-2-2	3	2	0	1	2	0	12
TEAM				2-4-6							
Totals	23-49	5-12	9-12	8-32-40	26	60	13	18	6	3	200

FG 1st Half: 11-29 37.9 — 2nd Half: 12-20 60.0 — Game: 46.9
3-Pt. FG 1st Half: 3-7 42.9 — 2nd Half: 2-5 40.0 — Game: 41.7
FT 1st Half: 1-1 100.0 — 2nd Half: 8-11 72.7 — Game: 75.0

FIU (6-7, 1-2 SBC)	FG	3FG	FT	REB	F	TP	A	T	B	S	MIN
00 Fuller *	2-14	1-3	1-3	2-8-10	3	6	0	3	0	3	39
02 Galindo *	3-16	1-6	4-6	5-2-7	1	11	0	1	1	3	33
03 James *	1-1	1-1	0-0	0-0-0	1	3	0	2	0	2	8
20 Villegas *	3-9	0-4	4-5	4-2-6	1	10	0	1	0	0	36
34 Bright *	0-0	0-0	0-0	0-1-1	0	0	0	0	0	0	4
05 Lora	0-5	0-3	3-5	1-2-3	4	3	2	4	0	1	23
11 Nsangou	1-1	0-0	1-4	0-0-0	0	3	1	0	0	0	9
13 Essola	2-4	0-0	3-4	1-2-3	2	7	0	0	1	1	18
30 Gacesa	1-2	0-0	1-3	0-1-1	2	3	0	0	0	0	19
33 Larson,	0-1	0-0	0-2	0-1-1	2	0	1	0	0	1	11
TEAM				2-2-4							
Totals	13-53	3-17	17-32	15-21-36	16	46	4	11	2	11	200

FG 1st Half: 6-31 19.4 — 2nd Half: 7-22 31.8 — Game: 24.5
3-Pt. FG 1st Half: 0-9 0.0 — 2nd Half: 3-8 37.5 — Game: 17.6
FT 1st Half: 3-10 30.0 — 2nd Half: 14-22 63.6 — Game: 53.1

Score by Periods	1st	2nd	Total
Middle Tennessee	26	34	60
Florida International	15	31	46

Game 14 — Mitchell Center (2,056)

MIDDLE TENNESSEE 59
SOUTH ALABAMA 51

Jan. 2, 2007 - Mobile, Ala.

MT (6-8, 2-2 SBC)	FG	3FG	FT	REB	F	TP	A	T	B	S	MIN
24 Blue *	2-5	0-0	0-0	1-9-10	1	4	1	3	2	0	30
31 Yates *	6-9	0-3	0-0	2-3-5	1	12	0	2	0	0	31
04 O'Neil *	3-7	0-2	2-2	1-4-5	2	8	1	0	0	1	26
05 Kanaskie *	2-9	1-4	7-7	0-7-7	3	12	4	6	0	0	38
11 Johnson	2-7	2-4	3-4	1-5-6	4	9	3	2	0	1	28
22 Avery	0-1	0-1	0-0	0-0-0	0	0	1	1	0	0	6
44 Young	5-8	0-0	0-0	3-3-6	1	10	1	2	0	0	31
45 Hudson	2-2	0-0	0-0	0-1-1	3	4	0	1	0	0	10
TEAM				2-1-3							
Totals	22-48	3-14	12-13	10-33-43	15	59	11	17	2	2	200

FG 1st Half: 12-26 46.2 — 2nd Half: 10-22 45.5 — Game: 45.8
3-Pt. FG 1st Half: 3-10 30.0 — 2nd Half: 0-4 0.00 — Game: 21.4
FT: 1st Half: 0-0 0.00 — 2nd Half: 12-13 92.3 — Game: 92.3

USA (7-7, 1-2 SBC)	FG	3FG	FT	REB	F	TP	A	T	B	S	MIN
13 Buboltz *	4-7	4-6	0-0	0-0-0	5	12	0	2	0	0	27
25 Little *	3-9	0-0	1-2	4-5-9	1	7	1	1	0	0	29
05 Merritt *	1-6	0-2	0-1	0-1-1	1	2	8	2	0	1	30
10 Bennett *	1-6	0-3	0-2	0-2-2	1	2	1	2	0	4	29
11 Smith *	3-9	0-4	0-0	0-1-1	3	6	3	0	0	3	31
01 Davis	1-3	0-0	2-3	1-1-2	3	4	0	0	2	0	11
04 Grigsby	3-6	1-3	0-1	0-2-2	0	7	0	0	0	0	13
14 Cowherd	3-7	3-7	0-0	1-0-1	1	9	1	0	0	3	20
24 Hooks	1-2	0-0	0-0	0-1-1	2	2	0	0	0	0	10
TEAM				0-3-3							
Totals	20-55	8-25	3-9	6-16-22	17	51	14	7	2	11	200

FG 1st Half: 9-25 36.0 — 2nd Half: 11-30 36.7 — Game: 36.4
3-Pt. FG 1st Half: 3-11 27.3 — 2nd Half: 5-14 35.7 — Game: 32.0
FT: 1st Half: 2-3 66.7 — 2nd Half: 1-6 16.7 — Game: 33.3

Score by Periods	1st	2nd	Total
Middle Tennessee	27	32	59
South Alabama	23	28	51

Game 15 — Murphy Center (3,978)

TROY 71
MIDDLE TENNESSEE 57

Jan. 6, 2007 - Murfreesboro, Tenn.

TROY (7-9, 2-3 SBC)	FG	3FG	FT	REB	F	TP	A	T	B	S	MIN
14 Sharp *	2-9	0-2	0-0	1-1-2	1	4	0	1	2	2	30
15 Bassett *	5-11	0-3	2-4	0-2-2	0	12	3	3	0	2	31
23 Ramsey *	5-9	4-8	0-0	0-3-3	3	14	1	2	0	1	20
42 Chaney *	3-6	1-1	8-10	2-4-6	2	15	0	1	1	2	27
44 Jackson *	4-7	0-0	2-2	4-6-10	2	10	1	4	0	0	30
03 Odem	1-3	0-0	0-0	0-2-2	0	2	1	1	0	0	19
11 Jonus	4-7	4-6	0-0	1-6-7	2	12	1	2	0	0	23
24 Jennings	0-1	0-1	2-2	0-1-1	0	2	0	0	0	0	20
TEAM				3-4-7							
Totals	24-53	9-21	14-18	11-29-40	10	71	7	14	3	7	200

FG 1st Half: 11-29 37.9 — 2nd Half: 13-24 54.2 — Game: 45.3
3-Pt. FG 1st Half: 1-9 11.1 — 2nd Half: 8-12 66.7 — Game: 42.9
FT: 1st Half: 4-5 80.0 — 2nd Half: 10-13 76.9 — Game: 77.8

MT (6-9, 2-3 SBC)	FG	3FG	FT	REB	F	TP	A	T	B	S	MIN
04 O'Neil *	2-9	2-5	0-0	0-1-1	1	6	1	1	0	0	33
05 Kanaskie *	5-11	5-9	2-2	1-1-2	2	17	8	5	1	1	35
11 Johnson *	1-8	1-7	2-2	0-2-2	1	5	5	2	0	1	30
24 Blue *	4-9	1-1	0-0	2-6-8	1	9	1	2	1	1	26
31 Yates *	5-10	1-1	0-0	0-3-3	4	11	0	0	1	2	26
22 Avery	0-2	0-2	0-0	0-2-2	3	0	0	1	0	0	13
44 Young	2-5	0-0	0-0	1-1-2	3	4	0	0	0	0	23
45 Hudson	2-3	0-0	1-1	1-2-3	1	5	0	1	0	0	14
TEAM				2-1-3							
Totals	21-57	10-25	5-5	7-19-26	16	57	15	12	3	5	200

FG 1st Half: 12-30 40.0 — 2nd Half: 9-27 33.3 — Game: 36.8
3-Pt. FG 1st Half: 7-15 46.7 — 2nd Half: 3-10 30.0 — Game: 40.0
FT: 1st Half: 2-2 1.000 — 2nd Half: 3-3 1.000 — Game: 100.0

Score by Periods	1st	2nd	Total
Troy	27	44	71
Middle Tennessee	33	24	57

Game 16 — FAU Arena (1,004)

MIDDLE TENNESSEE 72
FLA. ATLANTIC 68

Jan. 10, 2007 - Boca Raton, Fla.

MT (7-9, 3-3 SBC)	FG	3FG	FT	REB	F	TP	A	T	B	S	MIN
04 O'Neil *	3-5	0-0	0-0	0-2-2	4	6	1	0	0	2	31
44 Young *	6-6	0-0	1-2	0-5-5	2	13	0	1	2	0	35
45 Hudson *	4-4	0-0	2-4	0-4-4	4	10	0	0	0	0	17
05 Kanaskie *	5-9	2-3	7-8	0-5-5	3	19	12	3	1	1	38
11 Johnson *	2-5	1-3	7-8	0-0-0	4	12	2	6	0	1	25
21 Hair	0-1	0-0	0-0	0-0-0	1	0	0	0	0	0	2
22 Avery	0-0	0-0	0-0	0-0-0	0	0	0	0	0	0	1
24 Blue	3-5	0-0	0-0	0-3-3	2	6	0	3	0	0	24
31 Yates	3-7	0-0	0-1	1-2-3	4	6	0	2	0	0	27
TEAM				2-2-4				1			
Totals	26-42	3-6	17-23	3-23-26	24	72	15	16	3	4	200

FG 1st Half: 11-20 61.9 — 2nd Half: 11-27 68.2 — Game: 61.9
3-Pt. FG 1st Half: 2-4 50.0 — 2nd Half: 1-2 50.0 — Game: 50.0
FT: 1st Half: 5-10 50.0 — 2nd Half: 12-13 92.3 — Game: 73.9

FAU (7-9, 3-3 SBC)	FG	3FG	FT	REB	F	TP	A	T	B	S	MIN
00 Simmons *	0-4	0-2	2-2	1-2-3	3	2	1	1	0	0	22
32 Monroe *	5-11	0-0	7-13	4-3-7	1	17	3	1	0	2	30
02 Rice *	4-10	3-7	4-6	3-1-4	4	15	2	4	0	0	34
10 Holley *	1-4	1-2	0-0	0-0-0	2	3	1	2	0	0	19
30 Crews *	2-3	1-2	0-2	0-0-0	4	5	4	1	0	1	23
01 Cuka	0-0	0-0	0-0	0-0-0	0	0	0	0	0	0	3
04 Alarcon	1-1	1-1	0-0	0-0-0	0	3	0	0	0	0	9
11 Kone	0-2	0-0	0-2	1-2-3	3	0	0	2	0	1	9
21 Parmer	4-9	1-4	3-4	2-6-8	1	12	1	1	1	0	24
25 Graham	4-9	0-3	3-4	1-3-4	3	11	1	0	0	1	27
Team				3-1-4							
Totals	21-53	7-21	19-33	15-18-33	21	68	13	12	1	5	200

FG 1st Half: 10-26 38.5 — 2nd Half: 11-27 .407 — Game: 39.6
3-Pt. FG 1st Half: 3-9 33.3 — 2nd Half: 4-12 33.3 — Game: 33.3
FT: 1st Half: 9-11 81.8 — 2nd Half: 10-22 45.5 — Game: 57.6

Score by Periods	1st	2nd	Total
Middle Tennessee	29	43	72
Florida Atlantic	32	36	68

Game 17 — Human Performance Center (380)

MIDDLE TENNESSEE 76
NEW ORLEANS 67

Jan. 13, 2007 - New Orleans, La.

MT (8-9, 4-3 SBC)	FG	3FG	FT	REB	F	TP	A	T	B	S	MIN
04 O'Neil *	4-9	1-2	1-2	0-2-2	2	10	3	2	0	0	40
05 Kanaskie *	3-4	3-4	4-8	0-4-4	4	13	2	2	0	1	39
11 Johnson *	0-3	0-1	2-2	1-1-2	5	2	1	1	0	0	21
44 Young *	6-11	0-0	0-0	2-2-4	0	12	1	1	1	0	35
45 Hudson *	3-6	0-0	1-2	4-4-8	3	7	2	2	1	0	13
21 Hair	0-1	0-0	2-2	0-0-0	0	2	0	0	0	0	7
22 Avery	0-0	0-0	0-0	0-1-1	2	0	1	1	0	0	3
24 Blue	4-8	0-1	1-2	0-2-2	2	9	0	0	1	0	19
31 Yates	3-8	0-0	15-16	2-5-7	2	21	1	4	2	1	23
TEAM				4-5-9							
Totals	23-50	4-8	26-34	13-26-39	20	76	11	13	5	2	200
FG	**1st Half: 11-21 52.4**				**2nd Half: 12-29 41.4**					**Game: 46.0**	
3-Pt. FG	**1st Half: 2-4 50.0**				**2nd Half: 2-4 50.0**					**Game: 50.0**	
FT	**1st Half: 12-14 85.7**				**2nd Half: 14-20 70.0**					**Game: 76.5**	

UNO (8-10, 4-3)	FG	3FG	FT	REB	F	TP	A	T	B	S	MIN
01 McCalebb *	5-18	1-5	8-11	2-3-5	4	19	2	4	0	2	29
10 Parlow *	3-11	3-11	2-2	0-3-3	4	11	0	1	0	1	21
14 McNeilly *	5-11	4-5	7-7	0-3-3	2	21	5	2	0	0	40
22 Tillman *	2-3	0-0	2-2	0-4-4	4	6	2	1	6	0	22
44 Reynolds *	2-4	1-2	0-0	0-0-0	4	5	2	1	0	0	24
02 Driggs	0-2	0-2	0-0	0-0-0	1	0	0	0	0	2	15
23 Hipolito	1-1	0-0	0-0	1-0-1	0	2	0	0	0	1	8
30 Souleymane	0-1	0-0	1-2	1-2-3	4	1	0	0	2	1	21
32 Elias	1-1	0-0	0-0	0-1-1	2	2	0	1	1	0	20
Team				5-2-7							
Totals	19-52	9-25	20-24	9-18-27	25	67	11	10	9	7	200
FG	**1st Half: 9-25 36.0**				**2nd Half: 10-27 37.0**					**Game: 36.5**	
3-Pt. FG	**1st Half: 3-9 33.3**				**2nd Half: 6-16 37.5**					**Game: 36.0**	
FT	**1st Half: 10-11 90.9**				**2nd Half: 10-13 76.9**					**Game: 83.3**	

Score by Periods	1st	2nd	Total
Middle Tennessee	36	40	76
New Orleans	31	36	67

Game 18 — Murphy Center (3,605)

ARKANSAS STATE 54
MIDDLE TENNESSEE 51

Jan. 17, 2007 - Murfreesboro, Tenn.

ASU (10-10, 5-3)	FG	3FG	FT	REB	F	TP	A	T	B	S	MIN
02 Banks*	6-10	4-7	1-2	1-4-5	3	17	0	3	1	0	38
03 Jones*	1-3	0-2	2-3	0-3-3	0	4	2	3	0	1	29
11 Morgan*	0-2	0-0	0-2	0-3-3	2	0	1	2	0	2	17
40 Ajasin*	2-3	0-0	1-1	1-2-3	5	5	0	2	1	2	14
45 Wells*	6-14	2-2	2-2	1-6-7	2	16	1	3	2	2	34
10 Wedel	3-4	2-3	0-0	1-1-2	0	8	2	1	0	0	29
14 Banks	0-0	0-0	0-0	1-0-1	0	0	2	0	0	0	8
50 Little	0-1	0-0	0-0	0-0-0	0	0	0	0	0	0	3
52 Gant	2-5	0-0	0-0	1-3-4	3	4	2	2	0	1	28
Team				0-2-2				2			
Totals	20-42	8-14	6-10	6-24-30	15	54	10	18	4	8	200
FG	**1st Half: 9-21 42.9**				**2nd Half: 11-21 52.4**					**Game: 47.6**	
3-Pt. FG	**1st Half: 3-5 60.0**				**2nd Half: 5-9 55.6**					**Game: 57.1**	
FT	**1st Half: 3-3 1.000**				**2nd Half: 3-7 42.9**					**Game: 60.0**	

MT (8-10, 4-4)	FG	3FG	FT	REB	F	TP	A	T	B	S	MIN
04 O'Neil*	0-5	0-0	0-0	0-0-0	0	0	0	0	0	2	27
05 Kanaskie*	1-13	1-9	1-3	1-3-4	4	4	9	1	0	1	39
11 Johnson*	1-4	0-0	0-0	0-2-2	1	2	2	3	0	1	31
44 Young*	4-8	0-0	1-4	1-4-5	3	9	2	1	0	0	34
45 Hudson*	4-6	0-0	1-2	2-4-6	3	9	1	3	1	3	20
21 Hair	1-1	0-0	0-0	0-0-0	0	2	0	0	0	1	4
22 Avery	0-0	0-0	0-0	0-0-0	0	0	0	0	0	0	2
24 Blue	0-3	0-1	2-2	2-2-4	1	2	0	1	0	0	14
31 Yates	9-14	4-5	1-2	5-1-6	2	23	0	3	1	1	29
Team				2-3-5							
Totals	20-54	5-15	6-13	13-19-32	14	51	14	12	2	9	200
FG	**1st Half: 8-27 29.6**				**2nd Half: 12-27 44.4**					**Game: 37.0**	
3-Pt. FG	**1st Half: 3-9 33.3**				**2nd Half: 2-6 33.3**					**Game: 33.3**	
FT	**1st Half: 4-8 50.0**				**2nd Half: 2-5 40.0**					**Game: 46.2**	

Score by Periods	1st	2nd	Total
Arkansas State	24	30	54
Middle Tennessee	23	28	51

Game 19 — Stephens Center (4,108)

MIDDLE TENNESSEE 61
UALR 60

Jan. 20, 2007 - Little Rock, Ark.

MT (9-10, 5-4)	FG	3FG	FT	REB	F	TP	A	T	B	S	MIN
04 O'Neil *	5-8	1-2	0-0	0-1-1	5	11	1	0	0	0	33
05 Kanaskie *	2-6	2-4	2-5	0-3-3	3	8	6	5	0	0	32
21 Hair *	0-1	0-1	0-0	0-0-0	2	0	0	1	0	0	7
31 Yates *	7-9	1-2	0-0	2-4-6	4	15	1	3	1	1	36
45 Hudson *	5-8	0-0	0-0	2-2-4	3	10	0	0	0	1	23
11 Johnson	1-8	1-3	1-2	0-1-1	1	4	4	0	0	0	21
24 Blue	3-6	0-0	1-1	1-4-5	1	7	1	0	1	0	15
44 Young	3-5	0-0	0-0	2-4-6	2	6	2	0	1	0	33
TEAM				1-1-2							
Totals	26-51	5-12	4-8	8-20-28	21	61	15	9	3	3	200
FG	**1st Half: 14-26 53.8**				**2nd Half: 12-25 48.0**					**Game: 51.0**	
3-Pt. FG	**1st Half: 3-6 50.0**				**2nd Half: 2-6 33.3**					**Game: 41.7**	
FT	**1st Half: 1-2 50.0**				**2nd Half: 3-6 50.0**					**Game: 50.0**	

UALR (9-12, 4-6)	FG	3FG	FT	REB	F	TP	A	T	B	S	MIN
01 Eggins *	6-14	2-6	3-6	2-2-4	0	17	6	0	0	1	32
23 Malone *	1-4	0-0	0-0	0-2-2	0	2	1	3	0	2	26
24 Jones-Jennings *	6-9	0-0	3-7	4-9-13	0	15	2	1	3	1	34
03 Moore *	1-4	0-1	1-2	1-2-3	2	3	5	3	0	0	27
10 Akins *	5-8	3-5	0-0	1-0-1	2	13	0	0	0	0	32
05 Harding	0-2	0-1	0-1	0-0-0	2	0	3	2	0	1	13
13 Moss	2-2	0-0	0-0	0-1-1	1	4	0	1	0	0	11
14 Johnson	0-1	0-1	0-0	0-0-0	0	0	0	0	0	0	5
34 Ray	1-4	0-0	2-5	2-1-3	3	4	0	0	1	0	15
42 Nichols	1-1	0-0	0-0	0-1-1	0	2	0	0	0	0	5
Team				1-0-1				3			
Totals	23-49	5-14	9-21	11-18-29	10	60	17	13	4	5	200
FG	**1st Half: 11-23 47.8**				**2nd Half: 12-26 46.2**					**Game: 46.9**	
3-Pt. FG	**1st Half: 1-6 16.7**				**2nd Half: 4-8 50.0**					**Game: 35.7**	
FT	**1st Half: 2-4 50.0**				**2nd Half: 7-17 41.2**					**Game: 42.9**	

Score by Periods	1st	2nd	Total
Middle Tennessee	32	29	61
UALR	25	35	60

Game 20 — Super Pit (1,323)

MIDDLE TENNESSEE 53
NORTH TEXAS 66

Jan. 25, 2007 - Denton, Texas

MT (9-11, 5-5)	FG	3FG	FT	REB	F	TP	A	T	B	S	MIN
31 Yates *	1-4	0-1	1-1	0-1-1	5	3	0	0	1	0	18
44 Young *	0-5	0-0	2-6	4-1-5	3	2	0	2	0	0	25
45 Hudson *	1-2	0-0	1-4	1-3-4	5	3	0	1	0	0	14
05 Kanaskie *	4-12	2-6	4-4	0-4-4	2	14	2	2	0	1	39
11 Johnson *	4-10	2-4	0-0	1-3-4	2	10	4	3	0	1	35
04 O'Neil	0-2	0-2	0-0	0-2-2	4	0	2	3	0	0	20
21 Hair	2-3	0-0	1-2	2-1-3	3	5	0	1	0	0	9
22 Avery	0-1	0-0	0-0	0-1-1	2	0	1	0	0	0	15
24 Blue	7-12	0-0	2-2	1-4-5	0	16	0	3	2	1	25
TEAM				2-6-8							
Totals	19-51	4-13	11-19	11-26-37	26	53	9	15	3	3	200
FG	**1st Half: 7-24 29.2**				**2nd Half: 12-27 44.4**					**Game: 37.3**	
3-Pt. FG	**1st Half: 1-4 25.0**				**2nd Half: 3-9 33.3**					**Game: 30.8**	
FT	**1st Half: 7-9 77.8**				**2nd Half: 4-10 40.0**					**Game: 57.9**	

UNT (14-6, 5-4)	FG	3FG	FT	REB	F	TP	A	T	B	S	MIN
32 Williams *	4-8	0-0	1-1	0-3-3	4	9	2	2	1	0	17
33 Watson *	6-11	5-10	4-6	1-2-3	3	21	1	2	0	1	28
02 Wooden *	2-4	0-0	3-5	2-3-5	3	7	3	3	0	0	25
01 Bell *	1-6	0-2	0-0	0-1-1	1	2	1	1	0	1	30
12 Davis *	3-7	2-3	1-2	1-2-3	0	9	0	1	0	0	27
11 Sturns	2-3	1-2	5-8	0-2-2	1	10	3	1	0	3	15
13 Young	0-1	0-1	2-2	0-8-8	3	2	0	0	0	0	20
21 Stewart	0-3	0-0	2-3	0-2-2	3	2	0	0	2	0	27
34 Howerton	1-2	0-0	2-5	1-1-2	2	4	0	0	0	0	11
TEAM				2-1-3							
Totals	19-45	8-18	20-32	7-25-32	20	66	10	10	3	5	200
FG	**1st Half: 9-24 37.5**				**2nd Half: 10-21 47.6**					**Game: 42.2**	
3-Pt. FG	**1st Half: 3-8 37.5**				**2nd Half: 5-10 50.0**					**Game: 44.4**	
FT	**1st Half: 6-10 60.0**				**2nd Half: 14-22 63.6**					**Game: 62.5**	

Score by Periods	1st	2nd	Total
Middle Tennessee	22	31	53
North Texas	27	39	66

4 Calvin O'Neil

Season/Career Highs

POINTS
Career: 14, vs. Cumberland (11/13/06)
2006-07: 14, vs. Cumberland (11/13/06)

REBOUNDS
Career: 8, 2X (last 11/20/06)
2006-07: 8, 2X (last 11/20/06)

FG MADE
Career: 5, at UALR (01/20/07)
2006-07: 5, at UALR (last 01/20/07)

FG ATTEMPTS
Career: 9, at New Orleans (01/13/07)
2006-07: 9, at New Orleans (01/13/07)

3-PT. FG MADE
Career: 2, vs. Troy (01/06/07)
2006-07: 2. vs. Troy (01/06/07)

3-PT. FG ATTEMPTS
Career: 5, vs. Troy (01/06/07)
2006-07: 5, vs. Troy (01/06/07)

FT MADE
Career: 5, 3X (last 11/13/06)
2006-07: 5, 2X (last 11/13/06)

FT ATTEMPTS
Career: 6, 3X (last 11/13/06)
2006-07: 6, 2X (last 11/13/06)

ASSISTS
Career: 4, 2X (last 11/20/06)
2006-07: 4, 2X (last 11/20/06)

STEALS
Career: 3, 2X (last 02/11/06)
2006-07: 2, 4X (last 01/17/07)

MINUTES PLAYED
Career: 40, at New Orleans (01/13/07)
2006-07: 40, at New Orleans (01/13/07)

MISCELLANEOUS	CAREER
Double Figure Scoring Games	5
Double Figure Rebound Games	0
Double-Doubles	0
Games Led MT in Scoring	1
Games Led MT in Rebounding	4
Games With 20+ Points	0

2006-07 Game-by-Game

	DATE	GS	MIN	FG-A	3FG-A	FT-A	O-D-T	PF	A	TO	BLK	S	PTS
at Tennessee	11/10/06	*	29	3-7	0-0	5-6	2-6-8	3	0	3	0	0	11
CUMBERLAND	11/13/06	*	36	4-8	1-3	5-6	2-4-6	2	1	1	0	0	14
vs Alabama	11/17/06	*	25	2-7	0-2	1-1	1-1-2	3	2	0	1	1	5
vs Toledo	11/18/06	*	34	3-8	0-1	1-4	1-2-3	4	4	3	0	0	7
vs C.Charleston	11/20/06	*	32	2-7	1-4	2-3	1-7-8	1	4	5	1	0	7
BELMONT	11/27/06	*	34	2-5	0-1	0-0	1-2-3	0	2	2	0	1	4
INDIANA ST.	11/30/06	*	21	2-4	1-1	2-4	0-3-3	4	1	2	0	2	7
TENNESSEE ST.	12/04/06	*	32	1-3	0-0	0-0	1-6-7	2	1	1	0	1	2
LA.-MONROE	12/17/06		32	1-7	0-2	1-1	0-2-2	3	3	1	1	1	3
at Austin Peay	12/20/06		28	4-6	0-0	0-0	1-4-5	1	0	3	0	0	8
at Memphis	12/23/06		17	2-4	0-0	0-0	1-0-1	2	1	2	0	0	4
WESTERN KY.	12/28/06	*	23	0-1	0-0	0-0	0-2-2	1	1	4	0	2	0
at FIU	12/31/06		23	2-4	0-1	0-0	0-2-2	3	0	2	0	0	4
at S. Alabama	01/02/07	*	26	3-7	0-2	2-2	1-4-5	2	1	0	0	1	8
TROY	01/06/07	*	33	2-9	2-5	0-0	0-1-1	1	1	1	0	0	6
at Fla. Atlantic	01/10/07	*	31	3-5	0-0	0-0	0-2-2	4	1	0	0	2	6
at New Orleans	01/13/07	*	40	4-9	1-2	1-2	0-2-2	2	3	2	0	0	10
ARKANSAS ST.	01/17/07	*	27	0-5	0-0	0-0	0-0-0	0	0	0	0	2	0
at UALR	01/20/07	*	33	5-8	1-2	0-0	0-1-1	5	1	0	0	0	11
at North Texas	01/25/07		20	0-2	0-2	0-0	0-2-2	4	2	3	0	0	0
Totals		15	576	45-116	7-28	20-29	12-53-65	47	29	35	3	13	117

Improved play in second half of the season has been consistent with team's 5-3 record in last eight games. ... Earned starts in 15 games, including six of last seven ... Established career highs for points with 14 against Cumberland ... Established career high for field goals made (5) in win at UALR (01/20/07) ... Had solid all-around game against Tennessee in the opener with 11 points and a team-high eight rebounds, which established a new career high ... Enjoyed a strong road trip against Florida International and South Alabama, where his point total wasn't as high; however, his presence on the perimeter keyed the Blue Raiders' defensive charge in each win ... Connected on two 3-point attempts against Troy (01/06/07), which set a new career high and also was his first 3-pointer since hitting his only attempt against Indiana State (11/30/06) ... Tied his career high for field goals made (4) and attempted (9) in the win at New Orleans ... Played career-high 40 minutes at New Orleans, where he produced his fourth career double-figure scoring game with 10 ... Netted fifth career double figure scoring game with 11 at UALR.

Year	GP-GS	Min	Avg	FG-A	Pct	3FG-A	Pct	FT-A	Pct	Off-Def-Tot	Avg	PF-FO	A	TO	Blk	Stl	Pts	Avg
2005-06	21-1	217	10.3	15-50	.300	3-13	.231	11-18	.611	11-23-34	1.6	17-0	11	14	1	13	44	2.1
2006-07	20-15	576	28.8	45-116	.388	7-28	.250	20-29	.690	12-53-65	3.3	47-1	29	35	3	13	117	5.9
TOTAL	**41-16**	**793**	**19.3**	**60-166**	**.361**	**10-41**	**.244**	**31-47**	**.660**	**23-76-99**	**2.4**	**64-1**	**40**	**49**	**4**	**26**	**161**	**3.9**

5 Kevin Kanaskie

Season/Career Highs

POINTS
Career: 20, vs. La.-Monroe (12/17/06)
2006-07: 20, vs. La.-Monroe (12/17/06)

REBOUNDS
Career: 7, at South Alabama (01/02/07)
2006-07: 7, at South Alabama (01/02/07)

FG MADE
Career: 6, 2X (last 12/17/06)
2006-07: 6, 2X (last 12/17/06)

FG ATTEMPTS
Career: 13, 2X (01/17/07)
2006-07: 13, 2X (01/17/07)

3-PT. FG MADE
Career: 5, vs. Troy (01/06/07)
2006-07: 5, vs. Troy (01/06/07)

3-PT. FG ATTEMPTS
Career: 9, 2X (01/17/07)
2006-07: 9, vs. Troy (01/17/07)

FT MADE
Career: 7, at South Alabama (01/02/07)
2006-07: 7, at South Alabama (01/02/07)

FT ATTEMPTS
Career: 8, 2X (last 01/13/07)
2006-07: 8, 2X (last 01/13/07)

ASSISTS
Career: 12, at Fla. Atlantic (01/10/07)
2006-07: 12, at Fla. Atlantic (01/10/07)

STEALS
Career: 4, vs. UL-Lafayette (01/28/06)
2006-07: 3, 3X (last 12/17/06)

MINUTES PLAYED
Career: 41, at Austin Peay (12/20/06)
2006-07: 41, at Austin Peay (12/20/06)

MISCELLANEOUS	CAREER
Double Figure Scoring Games	15
Double Figure Rebound Games	0
Double-Doubles	1
Games Led MT in Scoring	10
Games Led MT in Rebounding	3
Games With 20+ Points	0

2006-07 Game-by-Game

	DATE	GS	MIN	FG-A	3FG-A	FT-A	O-D-T	PF	A	TO	BLK	S	PTS
at Tennessee	11/10/06	*	38	3-13	1-7	6-6	1-3-4	3	6	5	0	0	13
CUMBERLAND	11/13/06	*	34	1-8	1-4	6-8	1-3-4	4	6	3	0	3	9
vs Alabama	11/17/06	*	39	4-11	2-5	2-4	0-1-1	1	5	0	0	0	12
vs Toledo	11/18/06	*	30	4-6	2-3	3-4	0-2-2	5	5	5	0	1	13
vs C. Charleston	11/20/06	*	36	5-9	2-5	0-0	0-3-3	5	4	1	0	1	12
BELMONT	11/27/06	*	37	2-9	2-4	3-6	0-2-2	1	5	4	0	3	9
INDIANA ST.	11/30/06	*	37	6-10	3-5	2-2	0-1-1	1	5	3	0	0	17
TENNESSEE ST.	12/04/06	*	39	1-5	1-3	2-3	0-3-3	3	8	3	0	1	5
LA-MONROE	12/17/06	*	40	6-10	4-8	4-4	1-2-3	2	6	4	1	3	20
at Austin Peay	12/20/06	*	41	5-10	4-7	3-6	1-5-6	2	6	5	0	2	17
at Memphis	12/23/06	*	39	0-8	0-5	2-2	1-2-3	2	8	1	0	1	2
WESTERN KY.	12/28/06	*	37	2-7	1-5	2-2	1-2-3	4	6	1	0	0	7
at FIU	12/31/06	*	38	3-9	1-5	6-6	0-3-3	2	8	4	0	2	13
at S. Alabama	01/02/07	*	38	2-9	1-4	7-7	0-7-7	3	4	6	0	0	12
TROY	01/06/07	*	35	5-11	5-9	2-2	1-1-2	2	8	5	1	1	17
at Fla. Atlantic	01/10/07	*	38	5-9	2-3	7-8	0-5-5	3	12	3	1	1	19
at New Orleans	01/13/07	*	39	3-4	3-4	4-8	0-4-4	4	2	2	0	1	13
ARKANSAS ST.	01/17/07	*	39	1-13	1-9	1-3	1-3-4	4	9	1	0	1	4
at UALR	01/20/07	*	32	2-6	2-4	2-4	0-3-3	3	6	5	0	1	8
at North Texas	01/25/07	*	39	4-12	2-6	4-4	0-4-4	2	2	2	0	1	14
Totals		20	745	64-179	40-105	68-89	8-59-67	56	121	63	3	23	236

Has earned starts in 31 consecutive games dating to last season ... No. 8 nationally in assists per game with 6.1, which leads the SBC ... Ranks 24th in the SBC in scoring (11.8), which leads the team, and 11th in free throw percentage (76.4) ... Dished out career-high 12 assists in win at Florida Atlantic, which are the 11th most in a single-game in Blue Raider history, as well as the most in a game since Feb. 13, 1989 - a span of 475 games ... Current assist average of 6.1 would rank third for a single season ... Needs four assists to move into the Top 15 on the single-season list and is 14 helpers shy of moving into 15th on the career assists list ... Current 3-point field goal percentage (.381) is 13th on the single-season list ... Tallied game-high 19 points in the win at Florida Atlantic and had led the Blue Raiders in scoring 10 times ... Has scored double figures in 13 of 20 contests after tallying double figures just twice all of last season ... Has led Blue Raiders in assists in 18 of 20 games and has had eight or more six times ... Is among SBC leaders in assists, scoring, 3-point field goal percentage, 3-point field goals made, assist/turnover ratio, and free throw percentage ... Has connected on 39 percent (10-26) of 3-pointers over the last five games, averaging 11.6 points during this stretch ... Scored career-high 20 points against Louisiana-Monroe ... Averaging 37.2 minutes per game, which leads the SBC ... Played 41 minutes in overtime setback at Austin Peay ... Has played 36 minutes or more in 18 of 20 games and has played 30 minutes or more in every contest.

Year	GP-GS	Min	Avg	FG-A	Pct	3FG-A	Pct	FT-A	Pct	Off-Def-Tot	Avg	PF-FO	A	TO	Blk	Stl	Pts	Avg
2005-06	28-11	618	22.1	27-84	.321	17-52	.327	39-45	.867	9-55-64	2.3	37-0	74	36	0	26	110	3. 9
2006-07	20-20	745	37.2	64-179	.358	40-105	.381	68-89	.764	8-59-67	3.4	56-2	121	63	3	23	236	11.8
TOTAL	**48-31**	**1363**	**28.4**	**91-263**	**.346**	**57-157**	**.363**	**107-134**	**.799**	**17-114-131**	**2.7**	**93-2**	**195**	**99**	**3**	**49**	**346**	**7.2**

11 Nigel Johnson

Season/Career Highs

POINTS
Career: 14, vs. Western Ky. (12/28/06)
2006-07: 14, vs. Western Ky. (12/28/06)

REBOUNDS
Career: 7, 2X (last 11/27/06)
2006-07: 7, 2X (last 11/27/06)

FG MADE
Career: 4, 2X (last 01/25/07)
2006-07: 4. 2X (last 01/25/07)

FG ATTEMPTS
Career: 11, vs. Alabama (11/17/06)
2006-07: 11, vs. Alabama (11/17/06)

3-PT. FG MADE
Career: 2, 4X (last 01/25/07)
2006-07: 2, 4X (last 01/25/07)

3-PT. FG ATTEMPTS
Career: 7, 2X (last 01/06/07)
2006-07: 7, 2X (last 01/06/07)

FT MADE
Career: 9, vs. Western Ky. (12/28/06)
2006-07: 9, vs. Western Ky. (12/28/06)

FT ATTEMPTS
Career: 10, vs. Western Ky. (12/28/06)
2006-07: 10, vs. Western Ky. (12/28/06)

ASSISTS
Career: 5, vs. Troy (01/06/07)
2006-07: 5, vs. Troy (01/06/07)

STEALS
Career: 5, vs. Toledo (11/18/06)
2006-07: 5, vs. Toledo (11/18/06)

MINUTES PLAYED
Career: 40, vs. Toledo (11/18/06)
2006-07: 40, vs. Toledo (11/18/06)

MISCELLANEOUS	CAREER
Double Figure Scoring Games	5
Double Figure Rebound Games	0
Double-Doubles	0
Games Led MT in Scoring	0
Games Led MT in Rebounding	2
Games With 20+ Points	0

2006-07 Game-by-Game

	DATE	GS	MIN	FG-A	3FG-A	FT-A	O-D-T	PF	A	TO	BLK	S	PTS
at Tennessee	11/10/06		19	1-5	0-2	2-3	0-1-1	5	3	3	0	2	4
CUMBERLAND	11/13/06	*	22	1-4	1-4	3-4	0-3-3	3	2	4	0	1	6
vs Alabama	11/17/06	*	37	3-11	1-4	0-0	1-6-7	2	0	2	0	0	7
vs Toledo	11/18/06	*	40	4-5	1-1	4-5	0-4-4	3	3	3	0	5	13
vs C. Charleston	11/20/06	*	30	4-8	1-4	0-0	0-2-2	4	4	4	0	2	9
BELMONT	11/27/06		29	3-7	2-3	4-4	0-7-7	3	4	0	0	1	12
INDIANA ST.	11/30/06		29	1-6	0-2	2-2	0-4-4	3	1	2	0	1	4
TENNESSEE ST.	12/04/06		19	3-5	0-2	0-0	1-0-1	1	1	1	0	1	6
LA-MONROE	12/17/06	*	19	2-7	2-7	0-0	0-2-2	3	4	7	0	2	6
at Austin Peay	12/20/06		39	0-4	0-3	0-0	0-1-1	4	3	3	0	0	0
at Memphis	12/23/06	*	24	1-6	0-1	0-0	0-0-0	1	1	2	0	0	2
WESTERN KY.	12/28/06		28	2-6	1-4	9-10	0-3-3	1	2	0	0	1	14
at FIU	12/31/06	*	26	1-5	0-1	3-3	0-4-4	2	4	4	0	0	5
at S. Alabama	01/02/07	*	28	2-7	2-4	3-4	1-5-6	4	3	2	0	1	9
TROY	01/06/07	*	30	1-8	1-7	2-2	0-2-2	1	5	2	0	1	5
at Fla. Atlantic	01/10/07	*	25	2-5	1-3	7-8	0-0-0	4	2	6	0	1	12
at New Orleans	01/13/07	*	21	0-3	0-1	2-2	1-1-2	5	1	1	0	0	2
ARKANSAS ST.	01/17/07	*	31	1-4	0-0	0-0	0-2-2	1	2	3	0	1	2
at UALR	01/20/07		21	1-8	1-3	1-2	0-1-1	1	4	0	0	0	4
at North Texas	01/25/07	*	35	4-10	2-4	0-0	1-3-4	2	4	3	0	1	10
Totals		13	552	37-124	16-60	42-49	5-51-56	53	52	51	0	21	132

Sophomore transfer has seen action in all 20 games and is averaging 27.6 minutes per contest in his first season as a Blue Raider ... Leads the SBC in free-throw percentage at 85.7 percent (42-49) - which is currently sixth on the single-season list at Middle Tennessee - and is shooting 87.1 percent (27-31) from the line against SBC opponents ... Has connected on 33 of last 35 attempts overall ... Led team in scoring for first time with career-high 14 points against Western Kentucky ... Also established career highs for free throws made (9) and attempted (10) against the Hilltoppers .... Has produced five double-figure scoring games ... Tied career high for field goals made (4) and 3-point field goals made (2) at North Texas ... Totaled five steals against Toledo in Paradise Jam Tournament to set a single-game tournament record ... Has led Middle Tennessee in rebounding twice ... Career high seven rebounds against Alabama and Belmont ... Dished out career high five assists against Troy (01/06/07).

Year	GP-GS	Min	Avg	FG-A	Pct	3FG-A	Pct	FT-A	Pct	Off-Def-Tot	Avg	PF-FO	A	TO	Blk	Stl	Pts	Avg
2006-07	20-13	552	27.6	37-124	.298	16-60	.267	42-49	.857	5-51-56	2.8	53-2	52	51	0	21	132	6.6

15 Adam Vogelsberg

2006-07 Game-by-Game

DATE	GS	MIN	FG-A	3FG-A	FT-A	O-D-T	PF	A	TO	BLK	S	PTS

Season/Career Highs

POINTS
Career: 25, vs. S. Dakota St. (02/13/06)
2006-07: 0

REBOUNDS
Career: 5, 5X (last 03/05/06)
2006-07: 0

FG MADE
Career: 6, 3X (last 02/23/06)
2006-07: 0

FG ATTEMPTS
Career: 13, 2X (last 01/28/06)
2006-07: 0

3-PT. FG MADE
Career: 6, vs. UL-Lafayette (01/28/06)
2006-07: 0

3-PT. FG ATTEMPTS
Career: 10, at Portland St. (12/03/05)
2006-07: 0

FT MADE
Career: 13, vs. S. Dakota St. (02/13/06)
2006-07: 0

FT ATTEMPTS
Career: 14, vs. S. Dakota St. (02/13/06)
2006-07: 0

ASSISTS
Career: 4, 4X (last 02/16/06)
2006-07: 0

STEALS
Career: 2, 3X (last 02/11/06)
2006-07: 0

MINUTES PLAYED
Career: 35, 3X (last 02/13/06)
2006-07: 0

MISCELLANEOUS	CAREER
Double Figure Scoring Games	19
Double Figure Rebound Games	0
Double-Doubles	0
Games Led MT in Scoring	12
Games Led MT in Rebounding	2
Games With 20+ Points	3

Preseason All-Sun Belt Conference selection ... Suffered broken bones in right foot and underwent surgery two days before season opener at Tennessee ... **Will take a redshirt season in 2006-07.**

Year	GP-GS	Min	Avg	FG-A	Pct	3FG-A	Pct	FT-A	Pct	Off-Def-Tot	Avg	PF-FO	A	TO	Blk	Stl	Pts	Avg
2005-06	28-26	818	29.2	86-207	.415	68-163	.417	108-119	.908	6-60-66	2.4	63-3	47	54	0	14	348	12.4

21 Dino Hair

2006-07 Game-by-Game

	DATE	GS	MIN	FG-A	3FG-A	FT-A	O-D-T	PF	A	TO	BLK	S	PTS
at Tennessee	11/10/06		9	0-1	0-0	0-0	0-1-1	2	0	0	1	0	0
vs C. Charleston	11/20/06		3	0-0	0-0	0-0	0-0-0	0	0	0	0	0	0
BELMONT	11/27/06		3	0-0	0-0	0-0	1-1-2	0	0	0	0	0	0
INDIANA ST.	11/30/06		2	0-0	0-0	0-0	0-0-0	1	0	0	0	0	0
TENNESSEE ST.	12/04/06		2	0-0	0-0	0-0	0-0-0	1	0	0	0	0	0
LA-MONROE	12/17/06		3	0-2	0-0	0-0	0-0-0	0	0	0	0	0	0
at Austin Peay	12/20/06		2	0-0	0-0	0-0	0-0-0	0	0	0	0	0	0
at Memphis	12/23/06		9	2-2	0-0	0-1	0-1-1	1	1	0	0	0	4
WESTERN KY.	12/28/06		1	0-0	0-0	0-1	0-0-0	1	0	0	0	0	0
at FIU	12/31/06		2	0-0	0-0	0-0	0-0-0	1	0	0	0	0	0
at Fla. Atlantic	01/10/07		2	0-1	0-0	0-0	0-0-0	1	0	0	0	0	0
at New Orleans	01/13/07		7	0-1	0-0	2-2	0-0-0	0	0	0	0	0	2
ARKANSAS ST.	01/17/07		4	1-1	0-0	0-0	0-0-0	0	0	0	0	1	2
at UALR	01/20/07	*	7	0-1	0-1	0-0	0-0-0	2	0	1	0	0	0
at North Texas	01/25/07		9	2-3	0-0	1-2	2-1-3	3	0	1	0	0	5
Totals		1	65	5-12	0-1	3-6	3-4-7	13	1	2	1	1	13

Steadily progressing from ACL surgery last season ... Saw playing time increase on two game road sweep at Florida Atlantic and New Orleans and earned first career start at UALR (01/20/07) ... Has seen action in 15 games during redshirt freshman campaign and is averaging almost eight minutes per game over the last four contests ... Scored first points of college career against Memphis ... Enjoyed best all-around game at North Texas, establishing career highs for points (5), while tying career highs for field goals made (2) and minutes played (9).

Season/Career Highs

POINTS
Career: 5, at North Texas (01/25/07)
2006-07: 5, at North Texas (01/25/07)

REBOUNDS
Career: 3, at North Texas (01/25/07)
2006-07: 3, at North Texas (01/25/07)

FG MADE
Career: 2, 3X (last 01/25/07)
2006-07: 2, 3X (last 01/25/07)

FG ATTEMPTS
Career: 3, at North Texas (01/25/07)
2006-07: 3, at North Texas (01/25/07)

3-PT. FG MADE
Career: 0
2006-07: 0

3-PT. FG ATTEMPTS
Career: 1, at UALR (01/20/07)
2006-07: 1, at UALR (01/20/07)

FT MADE
Career: 1, at North Texas (01/25/07)
2006-07: 1, at North Texas (01/25/07)

FT ATTEMPTS
Career: 2, at North Texas (01/25/07)
2006-07: 2, at North Texas (01/25/07)

ASSISTS
Career: 1, at Memphis (12/23/06)
2006-07: 1, at Memphis (12/23/06)

STEALS
Career: 1, vs. Arkansas State (01/17/07)
2006-07: 1, vs. Arkansas State (01/17/07)

MINUTES PLAYED
Career: 9, 3X (last 01/27/07)
2006-07: 9, 3X (last 01/27/07)

MISCELLANEOUS	CAREER
Double Figure Scoring Games	0
Double Figure Rebound Games	0
Double-Doubles	0
Games Led MT in Scoring	0
Games Led MT in Rebounding	0
Games With 20+ Points	0

Year	GP-GS	Min	Avg	FG-A	Pct	3FG-A	Pct	FT-A	Pct	Off-Def-Tot	Avg	PF-FO	A	TO	Blk	Stl	Pts	Avg
2006-07	15-1	65	4.3	5-12	.417	0-1	.000	3-6	.500	3-4-7	0.5	13-0	1	2	1	1	13	0.9



22 Darren Avery

Season/Career Highs

POINTS
Career: 9, at Fla. International (12/31/06)
2006-07: 9, at Fl. International (12/31/06)

REBOUNDS
Career: 4, at Memphis (12/23/06)
2006-07: 4, at Memphis (12/23/06)

FG MADE
Career: 3, 2X (last 12/31/06)
2006-07: 3, 2X (last 12/31/06)

FG ATTEMPTS
Career: 5, 2X (last 12/31/06)
2006-07: 5, 2X (last 12/31/06)

3-PT. FG MADE
Career: 3, Fla. International (12/31/06)
2006-07: 3, Fla. International (12/31/06)

3-PT. FG ATTEMPTS
Career: 4,
2006-07: 4, 6X (last 12/23/06)

FT MADE
Career: 1, at Tennessee (11/10/06)
2006-07: 1, at Tennessee (11/10/06)

FT ATTEMPTS
Career: 4, at Tennessee (11/10/06)
2006-07: 4, at Tennessee (11/10/06)

ASSISTS
Career: 1, 6X (01/25/07)
2006-07: 1, 6X (01/25/07)

STEALS
Career: 2, at Memphis (12/23/06)
2006-07: 2, at Memphis (12/23/06)

MINUTES PLAYED
Career: 23, Fla. International (12/31/06)
2006-07: 23, Fla. International (12/31/06)

MISCELLANEOUS	CAREER
Double Figure Scoring Games	0
Double Figure Rebound Games	0
Double-Doubles	0
Games Led MT in Scoring	0
Games Led MT in Rebounding	0
Games With 20+ Points	0

2006-07 Game-by-Game

	DATE	GS	MIN	FG-A	3FG-A	FT-A	O-D-T	PF	A	TO	BLK	S	PTS
at Tennessee	11/10/06		18	0-2	0-0	1-4	0-1-1	0	1	1	0	0	1
CUMBERLAND	11/13/06		7	0-0	0-0	0-0	0-1-1	0	0	3	0	0	0
vs Alabama	11/17/06		14	2-4	1-1	0-0	0-1-1	3	1	0	0	0	5
vs Toledo	11/18/06		10	0-0	0-0	0-0	0-0-0	2	0	1	0	1	0
vs C. Charleston	11/20/06		7	0-0	0-0	0-0	0-1-1	1	0	0	0	0	0
BELMONT	11/27/06		3	0-1	0-1	0-0	0-0-0	0	0	1	0	0	0
INDIANA ST.	11/30/06		5	0-0	0-0	0-0	0-0-0	1	1	1	0	0	0
TENNESSEE ST.	12/04/06		6	1-1	1-1	0-0	0-1-1	0	0	0	0	0	3
LA-MONROE	12/17/06		5	0-1	0-1	0-0	0-0-0	0	0	0	0	0	0
at Austin Peay	12/20/06	*	15	2-4	1-1	0-0	1-0-1	2	0	2	0	1	5
at Memphis	12/23/06		14	3-5	1-1	0-2	1-3-4	2	0	3	0	2	7
WESTERN KY.	12/28/06		12	1-2	0-0	0-0	0-0-0	4	0	0	0	0	2
at FIU	12/31/06		23	3-5	3-4	0-0	0-3-3	3	0	2	0	0	9
at S. Alabama	01/02/07		6	0-1	0-1	0-0	0-0-0	0	1	1	0	0	0
TROY	01/06/07		13	0-2	0-2	0-0	0-2-2	3	0	1	0	0	0
at Fla. Atlantic	01/10/07		1	0-0	0-0	0-0	0-0-0	0	0	0	0	0	0
at New Orleans	01/13/07		3	0-0	0-0	0-0	0-1-1	2	1	1	0	0	0
ARKANSAS ST.	01/17/07		2	0-0	0-0	0-0	0-0-0	0	0	0	0	0	0
at North Texas	01/25/07		15	0-1	0-0	0-0	0-1-1	2	1	0	0	0	0
Totals		1	179	12-29	7-13	1-6	2-15-17	25	6	17	0	4	32

Has seen action in 19 of 20 games in his redshirt freshman season ... Enjoyed best all-around game at Florida International, establishing career highs for points (9), field goals made (3), field goals attempted (5), 3-point field goals made (3) and 3-point field goals attempted (4) ... Played career high 23 minutes at Florida International ... Logged double figures in minutes played nine times ... Earned first career start at Austin Peay.

Year	GP-GS	Min	Avg	FG-A	Pct	3FG-A	Pct	FT-A	Pct	Off-Def-Tot	Avg	PF-FO	A	TO	Blk	Stl	Pts	Avg
2006-07	19-1	179	9.4	12-29	.414	7-13	.538	1-6	.167	2-15-17	0.9	25-0	6	17	0	4	32	1.7

24 Tim Blue

2006-07 Game-by-Game

	DATE	GS	MIN	FG-A	3FG-A	FT-A	O-D-T	PF	A	TO	BLK	S	PTS
at Tennessee	11/10/06	*	22	5-7	1-1	0-0	2-1-3	1	2	5	3	0	11
CUMBERLAND	11/13/06	*	15	0-2	0-0	3-4	2-1-3	1	0	1	2	2	3
vs Alabama	11/17/06		24	5-11	0-2	3-4	2-4-6	3	0	1	2	0	13
vs Toledo	11/18/06		28	6-9	0-2	2-4	1-3-4	4	1	4	1	0	14
vs C. Charleston	11/20/06		15	1-6	0-0	0-0	1-3-4	2	1	2	0	0	2
BELMONT	11/27/06	*	16	3-7	0-1	2-2	2-3-5	4	0	1	0	0	8
INDIANA ST.	11/30/06	*	27	7-13	0-1	0-1	3-8-11	3	2	2	0	0	14
TENNESSEE ST.	12/04/06	*	33	7-14	0-1	5-6	5-2-7	2	3	3	0	0	19
LA-MONROE	12/17/06	*	34	3-9	0-0	2-2	5-2-7	2	3	3	3	1	8
at Austin Peay	12/20/06	*	32	6-11	0-2	0-0	1-2-3	4	1	2	1	0	12
at Memphis	12/23/06	*	24	1-7	0-0	3-4	2-3-5	3	0	2	1	1	5
WESTERN KY.	12/28/06	*	31	7-10	0-0	1-2	2-2-4	3	1	2	0	0	15
at FIU	12/31/06	*	29	5-10	0-0	0-1	3-4-7	3	1	3	2	0	10
at S. Alabama	01/02/07	*	30	2-5	0-0	0-0	1-9-10	1	1	3	2	0	4
TROY	01/06/07	*	26	4-9	1-1	0-0	2-6-8	1	1	2	1	1	9
at Fla. Atlantic	01/10/07		24	3-5	0-0	0-0	0-3-3	2	0	3	0	0	6
at New Orleans	1/13/07		19	4-8	0-1	1-2	0-2-2	2	0	0	1	0	9
ARKANSAS ST.	01/17/07		14	0-3	0-1	2-2	2-2-4	1	0	1	0	0	2
at UALR	01/20/07		15	3-6	0-0	1-1	1-4-5	1	1	0	1	0	7
at North Texas	01/25/07		25	7-12	0-0	2-2	1-4-5	0	0	3	2	1	16
Totals		12	483	79-164	2-13	27-37	38-68-106	43	18	43	22	6	187

Season/Career Highs

POINTS
Career: 20, vs. S. Dakota St. (02/13/06)
2006-07: 19, vs. Tennessee St. (12/04/06)

REBOUNDS
Career: 11, 2X (last 11/30/06)
2006-07: 11, vs. Indiana St. (11/30/06)

FG MADE
Career: 7, 5X (last 01/25/07)
2006-07: 7, 5X (last 01/25/07)

FG ATTEMPTS
Career: 14, vs. Tennessee St. (12/04/06)
2006-07: 14, vs. Tennessee St. (12/04/06)

3-PT. FG MADE
Career: 1, 8X (last 01/06/07)
2006-07: 1, 2X (last 01/06/07)

3-PT. FG ATTEMPTS
Career: 2, 8X (last 12/20/06)
2006-07: 2, 3X (last 12/20/06)

FT MADE
Career: 8, vs. S. Dakota St. (02/13/06)
2006-07: 5, vs. Tennessee St. (12/04/06)

FT ATTEMPTS
Career: 9, vs. S. Dakota St. (02/13/06)
2006-07: 6, vs. Tennessee St. (12/04/06)

ASSISTS
Career: 3, 4X (last 12/17/06)
2006-07: 3, 2X (12/17/06)

STEALS
Career: 2, 4X (last 11/13/06)
2006-07: 2, vs. Cumberland (11/13/06)

MINUTES PLAYED
Career: 37, vs. S. Dakota St. (02/13/06)
2006-07: 34, vs. La.-Monroe (12/17/06)

MISCELLANEOUS	CAREER
Double Figure Scoring Games	22
Double Figure Rebound Games	3
Double-Doubles	2
Games Led MT in Scoring	8
Games Led MT in Rebounding	16
Games With 20+ Points	1

Ranked among SBC leaders in field goal percentage (15th, .474), rebounding (17th, 5.3), and blocked shots (6th, 1.05) ... Went over the century mark in rebounding for the second straight year with five at North Texas ... Scored season-high 19-point performance against Tennessee State ... Tied career high of 11 rebounds in win vs. Indiana State ... Registered second career double double with 14 points and 11 rebounds in win vs. Indiana State ... Led team in rebounding for 15th time in career with eight against Troy ... Led Blue Raiders in scoring for 22nd time in career with 16 points at North Texas, which is second-highest scoring output of the season ... Tied career high with seven field goals made against North Texas ... Led team in rebounding for 16th time of career with five against North Texas.

Year	GP-GS	Min	Avg	FG-A	Pct	3FG-A	Pct	FT-A	Pct	Off-Def-Tot	Avg	PF-FO	A	TO	Blk	Stl	Pts	Avg
2005-06	28-8	567	20.3	98-227	.432	4-18	.222	61-84	.726	53-72-125	4.5	85-6	18	53	17	14	261	9.3
2006-07	20-12	483	24.2	79-164	.482	2-13	.154	27-37	.730	38-68-106	5.3	43-0	18	43	22	6	187	9.4
TOTAL	48-20	1050	21.9	177-391	.453	6-31	.194	88-121	.727	91-140-231	4.8	128-6	36	96	39	20	448	9.3



31 Desmond Yates

2006-07 Game-by-Game

	DATE	GS	MIN	FG-A	3FG-A	FT-A	O-D-T	PF	A	TO	BLK	S	PTS
at Tennessee	11/10/06	*	20	2-6	0-1	0-0	0-1-1	5	0	1	0	1	4
CUMBERLAND	11/13/06	*	27	2-4	2-3	0-0	1-4-5	2	0	5	0	0	6
vs Alabama	11/17/06		17	2-5	0-0	0-3	0-2-2	3	0	0	0	0	4
vs Toledo	11/18/06		15	1-4	0-1	0-0	0-0-0	1	0	0	0	0	2
vs C. Charleston	11/20/06		16	4-6	0-1	0-0	1-0-1	3	0	1	0	0	8
BELMONT	11/27/06	*	35	9-16	1-3	4-6	1-5-6	1	0	2	1	1	23
INDIANA ST.	11/30/06	*	26	3-7	1-2	4-5	0-1-1	0	0	1	0	0	11
TENNESSEE ST.	12/04/06	*	24	8-14	2-5	0-0	4-2-6	4	0	1	1	0	18
LA-MONROE	12/17/06	*	30	6-12	2-2	2-3	1-3-4	1	1	3	0	0	16
at Austin Peay	12/20/06	*	17	3-5	0-1	0-0	0-3-3	3	0	3	2	0	6
at Memphis	12/23/06	*	28	5-9	0-2	2-2	0-0-0	2	0	2	0	0	12
WESTERN KY.	12/28/06	*	26	4-9	0-2	5-7	1-2-3	4	0	0	0	0	13
at FIU	12/31/06	*	20	6-10	1-1	0-1	0-4-4	5	0	2	1	1	13
at S. Alabama	01/02/07	*	31	6-9	0-3	0-0	2-3-5	1	0	2	0	0	12
TROY	01/06/07	*	26	5-10	1-1	0-0	0-3-3	4	0	0	1	2	11
at Fla. Atlantic	01/10/07		27	3-7	0-0	0-1	1-2-3	4	0	2	0	0	6
at New Orleans	1/13/07		23	3-8	0-0	15-16	2-5-7	2	1	4	2	1	21
ARKANSAS ST.	01/17/07		29	9-14	4-5	1-2	5-1-6	2	0	3	1	1	23
at UALR	01/20/07	*	36	7-9	1-2	0-0	2-4-6	4	1	3	1	1	15
at North Texas	01/25/07	*	18	1-4	0-1	1-1	0-1-1	5	0	0	1	0	3
Totals		14	491	89-168	15-36	34-47	21-46-67	56	3	35	11	8	227

Season/Career Highs

POINTS
Career: 23, 2X (last 01/17/07)
2006-07: 23, 2X (last 01/17/07)

REBOUNDS
Career: 7, at New Orleans (01/13/07)
2006-07: 7, at New Orleans (01/13/07)

FG MADE
Career: 9, 2X (last 01/17/07)
2006-07: 9, 2X (last 01/17/07)

FG ATTEMPTS
Career: 16, vs. Belmont (11/27/06)
2006-07: 16, vs. Belmont (11/27/06)

3-PT. FG MADE
Career: 4, vs. Arkansas State (01/17/07)
2006-07: 4, vs. Arkansas State (01/17/07)

3-PT. FG ATTEMPTS
Career: 5, 2X (last 01/17/07)
2006-07: 5, 2X (last 01/17/07)

FT MADE
Career: 15, at New Orleans (01/13/07)
2006-07: 15, at New Orleans (01/13/07)

FT ATTEMPTS
Career: 16, at New Orleans (01/13/07)
2006-07: 16, at New Orleans (01/13/07)

BLOCKS
Career: 2, at New Orleans (01/13/07)
2006-07: 2, at New Orleans (01/13/07)

STEALS
Career: 2, vs. Troy (01/06/07)
2006-07: 2, vs. Troy (01/06/07)

MINUTES PLAYED
Career: 36, at UALR (01/20/07)
2006-07: 36, at UALR (01/20/07)

MISCELLANEOUS	CAREER
Double Figure Scoring Games	12
Double Figure Rebound Games	0
Double-Doubles	0
Games Led MT in Scoring	7
Games Led MT in Rebounding	2
Games With 20+ Points	3

Is among SBC leaders in scoring (23rd, 11.8) and field goal percentage (4th, .537) ... Leads all SBC freshmen in scoring ... One of 22 freshmen in Division I men's basketball who lead their team in scoring entering play week of Jan. 22 ... Has scored 21 or more three times ... Produced 12 double figure scoring games and has led team in scoring team-high seven times ... Averaging 15.5 points, 5.0 rebounds, and shooting 57 percent (20-35) from the field, 62.5 percent (5-8) from 3-point range, and 89.5 percent (17-19) from the free-throw line over the last four games ... Scored double figures in 11 of the last 15 games, including a game-high 21 in road win at New Orleans and career-high tying 23 points against Arkansas State ... Connected on 15 of 16 free-throw attempts against New Orleans. The 15 free throws were third-most in a single game ... Scored career best 23 points against Belmont, which is the most points in a game by a Blue Raider this season ... Has earned 14 starts in his first 20 collegiate games ... Collected career-high two steals vs. Troy (01/06/07).

Year	GP-GS	Min	Avg	FG-A	Pct	3FG-A	Pct	FT-A	Pct	Off-Def-Tot	Avg	PF-FO	A	TO	Blk	Stl	Pts	Avg
2006-07	20-14	491	24.6	89-168	.530	15-36	.417	34-47	.723	21-46-67	3.4	56-3	3	35	11	8	227	11.4

44 Kyle Young

Season/Career Highs

POINTS
Career: 19, at Belmont (12/10/05)
2006-07: 16, vs. C. Charleston (11/20/06)

REBOUNDS
Career: 12, 2X (last 02/04/06)
2006-07: 10, vs. La.-Monroe (12/17/06)

FG MADE
Career: 9, at Belmont (12/10/05)
2006-07: 7, C. Charleston (11/20/06)

FG ATTEMPTS
Career: 13, at Belmont (12/10/05)
2006-07: 11, at New Orleans (01/13/07)

3-PT. FG MADE
Career: 0
2006-07: 0

BLOCKS
Career: 3, at Belmont (12/10/05)
2006-07: 2, at New Orleans (01/13/07)

FT MADE
Career: 7, at Austin Peay (12/20/06)
2006-07: 7, at Austin Peay (12/20/06)

FT ATTEMPTS
Career: 6, at Louisville (12/20/05)
2006-07: 5, vs. Tennessee St. (12/04/06)

ASSISTS
Career: 2, 12X (last 01/20/07)
2006-07: 2, 4X (last 01/20/07)

STEALS
Career: 2, 5X (last 01/28/06)
2006-07: 1, 2X (last 12/20/06)

MINUTES PLAYED
Career: 40, at Austin Peay (12/20/06)
2006-07: 40, at Austin Peay (12/20/06)

MISCELLANEOUS	CAREER
Double Figure Scoring Games	27
Double Figure Rebound Games	7
Double-Doubles	3
Games Led MT in Scoring	2
Games Led MT in Rebounding	30

2006-07 Game-by-Game

	DATE	GS	MIN	FG-A	3FG-A	FT-A	O-D-T	PF	A	TO	BLK	S	PTS
at Tennessee	11/10/06	*	19	1-3	0-0	0-2	0-2-2	3	0	1	0	0	2
CUMBERLAND	11/13/06		29	3-6	0-0	4-4	4-1-5	1	2	2	0	0	10
vs Alabama	11/17/06	*	29	4-5	0-0	1-2	3-2-5	3	1	1	1	0	9
vs Toledo	11/18/06	*	29	5-7	0-0	0-0	1-1-2	0	0	3	0	0	10
vs C. Charleston	11/20/06	*	31	7-10	0-0	2-2	1-2-3	1	0	2	1	0	16
BELMONT	11/27/06	*	38	4-7	0-0	0-3	6-2-8	3	2	0	1	0	8
INDIANA ST.	11/30/06	*	35	5-7	0-0	0-2	3-3-6	3	0	1	0	0	10
TENNESSEE ST.	12/04/06	*	27	4-7	0-0	1-5	1-6-7	2	1	1	0	0	9
LA-MONROE	12/17/06	*	27	2-2	0-0	2-2	6-4-10	1	1	3	0	1	6
at Austin Peay	12/20/06	*	40	2-6	0-0	7-8	3-6-9	4	1	0	0	1	11
at Memphis	12/23/06	*	16	1-3	0-0	1-4	1-1-2	2	0	0	0	0	3
WESTERN KY.	12/28/06		22	3-3	0-0	3-4	2-1-3	0	1	1	0	0	9
at FIU	12/31/06	*	27	2-4	0-0	0-0	3-6-9	4	0	0	1	0	4
at S. Alabama	01/02/07		31	5-8	0-0	0-0	3-3-6	1	1	2	0	0	10
TROY	01/06/07		23	2-5	0-0	0-0	1-1-2	3	0	0	0	0	4
at Fla. Atlantic	01/10/07	*	35	6-6	0-0	1-2	0-5-5	2	0	1	2	0	13
at New Orleans	1/13/07	*	35	6-11	0-0	0-0	2-2-4	0	1	1	1	0	12
ARKANSAS ST.	01/17/07	*	34	4-8	0-0	1-4	1-4-5	3	2	1	0	0	9
at UALR	01/20/07		33	3-5	0-0	0-0	2-4-6	2	2	0	1	0	6
at North Texas	01/25/07	*	25	0-5	0-0	2-6	4-1-5	3	0	2	0	0	2
Totals		15	585	69-118	0-0	25-50	47-57-104	41	15	22	8	2	163

Leads Sun Belt Conference in field goal percentage (.585) and also leads the league in that category in SBC games only (.579) .... Also among SBC leaders in rebounding, both overall and in SBC games only ... Was 12-of-17 from the field in two-game road trip to Florida Atlantic and New Orleans, including 6-of-6 in the win at Florida Atlantic ... Career field goal percentage of 57.2 is third on the Blue Raider career list ... Had a stretch of 47 consecutive games with at least one field goal broken against North Texas when he was 0-of-5 from the field ... Has eight blocked shots this season and 52 for his career, which is fifth on the career list ... Played career-high 40 minutes at Austin Peay ... Played 100th career game vs. Florida International ... Has played in 107 career games and made 79 career starts, which is 10th on the all-time list in each category ... Led team in rebounding for 30th time at North Texas ... Grabbed five rebounds vs. North Texas to give him 104 for the season, marking the fourth straight season he has pulled 100-plus caroms ... A career 43 percent free-throw shooter, Young established career highs for makes and attempts at the charity stripe when he went 7-of-8 from the line against Austin Peay ... Connected on 9-of-10 free throw attempts during a two-game span against Louisiana-Monroe and Austin Peay ... Has scored double figures in three of the last six games.

Year	GP-GS	Min	Avg	FG-A	Pct	3FG-A	Pct	FT-A	Pct	Off-Def-Tot	Avg	PF-FO	A	TO	Blk	Stl	Pts	Avg
2003-04	28-20	561	20.0	50-107	.467	0-0	.000	9-32	.281	52-78-130	4.6	79-1	6	28	14	10	109	3.9
2004-05	31-20	563	18.2	59-109	.541	0-0	.000	16-29	.552	47-64-111	3.6	71-1	7	20	12	8	134	4.3
2005-06	28-24	763	27.3	108-166	.651	0-0	.000	27-71	.380	69-82-151	5.4	64-2	22	44	18	18	243	8.7
2006-07	20-15	585	29.3	69-118	.585	0-0	.000	25-50	.500	47-57-104	5.2	41-0	15	22	8	2	163	8.2
TOTAL	**107-79**	**2472**	**23.1**	**286-500**	**.572**	**0-0**	**.000**	**77-182**	**.423**	**215-281-496**	**4.6**	**255-4**	**50**	**114**	**52**	**38**	**649**	**6.1**



45 Theryn Hudson

Season/Career Highs

POINTS
Career: 12, Twice (last 11/13/06)
2006-07: 12, vs. Cumberland (11/13/06)

REBOUNDS
Career: 8, 2X (last 01/13/07)
2006-07: 8, 2X (last 01/13/07)

FG MADE
Career: 5, 3X (last 01/20/07)
2006-07: 5, 2X (last 01/20/07)

FG ATTEMPTS
Career: 11, at Memphis (12/23/06)
2006-07: 11, at Memphis (12/23/06)

3-PT. FG MADE
Career: 0
2006-07: 0

BLOCKS
Career: 2, at Tennessee (11/10/06)
2006-07: 2, at Tennessee (11/10/06)

FT MADE
Career: 3, vs. Freed-Hardeman(12/18/05)
2006-07: 2, 4X (last 01/10/07)

FT ATTEMPTS
Career: 4, 5X (last 01/10/07)
2006-07: 4, 4X (last 01/10/07)

ASSISTS
Career: 2, 3X (last 01/13/07)
2006-07: 2, 2X (last 01/13/07)

STEALS
Career: 3, vs. Arkansas State (01/17/07)
2006-07: 3, vs. Arkansas State (01/17/07)

MINUTES PLAYED
Career: 30, vs. Cumberland (11/13/06)
2006-07: 30, vs. Cumberland (11/13/06)

MISCELLANEOUS	CAREER
Double Figure Scoring Games	4
Double Figure Rebound Games	0
Double-Doubles	0
Games Led MT in Scoring	0
Games Led MT in Rebounding	6
Games With 20+ Points	0

2 2006-07 Game-by-Game

	DATE	GS	MIN	FG-A	3FG-A	FT-A	O-D-T	PF	A	TO	BLK	S	PTS
at Tennessee	11/10/06		26	2-5	0-0	2-4	4-4-8	5	0	3	2	0	6
CUMBERLAND	11/13/06		30	5-9	0-0	2-4	1-4-5	2	0	0	1	0	12
vs Alabama	11/17/06	*	15	3-5	0-0	1-2	2-3-5	2	0	0	0	0	7
vs Toledo	11/18/06	*	18	4-5	0-0	0-0	0-3-3	3	0	1	1	0	8
vs C. Charleston	11/20/06	*	14	1-3	0-0	0-0	0-1-1	4	0	1	1	0	2
BELMONT	11/27/06		5	0-0	0-0	0-0	1-0-1	1	0	0	0	0	0
INDIANA ST.	11/30/06		18	1-3	0-0	0-0	2-4-6	2	0	1	1	0	2
TENNESSEE ST.	12/04/06		18	2-4	0-0	1-2	1-1-2	3	0	3	0	1	5
LA-MONROE	12/17/06		10	3-5	0-0	0-0	2-1-3	1	0	0	0	0	6
at Austin Peay	12/20/06		11	2-3	0-0	0-0	1-3-4	3	0	1	1	0	4
at Memphis	12/23/06		29	3-11	0-0	1-4	1-4-5	1	2	0	1	1	7
WESTERN KY.	12/28/06	*	17	1-4	0-0	2-2	0-1-1	2	1	2	0	0	4
TROY	01/06/07		14	2-3	0-0	1-1	1-2-3	1	0	1	0	0	5
at Fla. Atlantic	01/10/07	*	17	4-4	0-0	2-4	0-4-4	4	0	0	0	0	10
at New Orleans	01/13/07	*	13	3-6	0-0	1-2	4-4-8	3	2	2	1	0	7
ARKANSAS ST.	01/17/07	*	20	4-6	0-0	1-2	2-4-6	3	1	3	1	3	9
at UALR	01/20/07	*	23	5-8	0-0	0-0	2-2-4	3	0	0	0	1	10
at North Texas	01/25/07	*	14	1-2	0-0	1-4	1-3-4	5	0	1	0	0	3
Totals		9	334	49-90	0-0	15-32	25-51-76	54	6	21	12	6	113

Has seen playing time increase and has started five straight and six of seven ... Has produced three of his top four career scoring games in three of the last four contests ... Averaging 7.3 points and 5.5 rebounds while shooting 59 percent in last four games (all starts) ... Shooting 62 percent (26-42) from the field against SBC opponents ... Netted fourth career double figure scoring game with 10 points at UALR (01/20/07) and tied career high for field goals made with five ... Tied career high with eight rebounds in 13 minutes against New Orleans ... Was 7-of-10 from the field during back-to-back road wins at Florida Atlantic and New Orleans ... Established career highs for rebounds (8) and blocked shots (2) in the season opener at Tennessee ... Tied career high of 12 points in home opener against Cumberland.

Year	GP-GS	Min	Avg	FG-A	Pct	3FG-A	Pct	FT-A	Pct	Off-Def-Tot	Avg	PF-FO	A	TO	Blk	Stl	Pts	Avg
2005-06	27-10	314	11.6	41-77	.532	0-0	.000	15-23	.652	23-35-58	2.1	51-1	11	15	16	3	97	3.6
2006-07	20-9	334	16.7	49-90	.544	0-0	.000	15-32	.469	25-51-76	3.8	54-2	6	21	12	6	113	5.7
TOTAL	**47-19**	**648**	**13.8**	**90-167**	**.539**	**0-0**	**.000**	**30-55**	**.545**	**48-86-134**	**2.9**	**105-3**	**17**	**36**	**28**	**9**	**210**	**4.5**

2006-07 BLUE RAIDER BASKETBALL
Middle Tennessee Combined Team Statistics (as of Jan 26, 2007)
All games

RECORD:	OVERALL	HOME	AWAY	NEUTRAL
ALL GAMES.....	(9-11)	(4-4)	(5-4)	(0-3)
CONFERENCE.....	(5-5)	(0-4)	(5-1)	(0-0)
NON-CONFERENCE.....	(4-6)	(4-0)	(0-3)	(0-3)

				---TOTAL---|	|---3-PTS---|			|----REBOUNDS----|												
##	Player	GP-GS	Min--Avg	FG-FGA	Pct	3FG-FGA	Pct	FT-FTA	Pct	Off	Def	Tot	Avg	PF	FO	A	TO	Blk	Stl	Pts	Avg
04	O'Neil, Calvin.....	20-15	576 28.8	45-116	.388	7-28	.250	20-29	.690	12	53	65	3.3	47	1	29	35	3	13	117	5.9
05	Kanaskie, Kevin....	20-20	745 37.2	64-179	.358	40-105	.381	68-89	.764	8	59	67	3.4	56	2	121	63	3	23	236	11.8
11	Johnson, Nigel.....	20-13	552 27.6	37-124	.298	16-60	.267	42-49	.857	5	51	56	2.8	53	2	52	51	0	21	132	6.6
15	Vogelsberg, Adam...	1-0	3 3.0	0-0	.000	0-0	.000	0-0	.000	0	0	0	0.0	0	0	0	0	0	0	0	0.0
21	Hair, Dino.....	15-1	65 4.3	5-12	.417	0-1	.000	3-6	.500	3	4	7	0.5	13	0	1	2	1	1	13	0.9
22	Avery, Darren.....	19-1	179 9.4	12-29	.414	7-13	.538	1-6	.167	2	15	17	0.9	25	0	6	17	0	4	32	1.7
24	Blue, Tim.....	20-12	483 24.2	79-164	.482	2-13	.154	27-37	.730	38	68	106	5.3	43	0	18	43	22	6	187	9.4
25	Dawson, Marques....	2-0	37 18.5	1-7	.143	0-3	.000	0-0	.000	0	6	6	3.0	6	0	2	2	0	1	2	1.0
31	Yates, Desmond.....	20-14	491 24.6	89-168	.530	15-36	.417	34-47	.723	21	46	67	3.4	56	3	3	35	11	8	227	11.4
44	Young, Kyle.....	20-15	585 29.3	69-118	.585	0-0	.000	25-50	.500	47	57	104	5.2	41	0	15	22	8	2	163	8.2
45	Hudson, Theryn.....	20-9	334 16.7	49-90	.544	0-0	.000	15-32	.469	25	51	76	3.8	54	2	6	21	12	6	113	5.7
	TEAM.....									32	45	77	3.9	1			5				
	Total.....	20	4050	450-1007	.447	87-259	.336	235-345	.681	193	455	648	32.4	395	10	253	296	60	85	1222	61.1
	Opponents.....	20	4050	435-1017	.428	142-393	.361	272-411	.662	198	428	626	31.3	355	-	233	256	58	146	1284	64.2

TEAM STATISTICS	MT	OPP
SCORING.....	1222	1284
Points per game.....	61.1	64.2
Scoring margin.....	-3.1	-
FIELD GOALS-ATT.....	450-1007	435-1017
Field goal pct.....	.447	.428
3 POINT FG-ATT.....	87-259	142-393
3-point FG pct.....	.336	.361
3-pt FG made per game..	4.4	7.1
FREE THROWS-ATT.....	235-345	272-411
Free throw pct.....	.681	.662
REBOUNDS.....	648	626
Rebounds per game.....	32.4	31.3
Rebounding margin.....	+1.1	-
ASSISTS.....	253	233
Assists per game.....	12.7	11.7
TURNOVERS.....	296	256
Turnovers per game.....	14.8	12.8
Turnover margin.....	-2.0	-
Assist/turnover ratio..	0.9	0.9
STEALS.....	85	146
Steals per game.....	4.3	7.3
BLOCKS.....	60	58
Blocks per game.....	3.0	2.9
WINNING STREAK.....	0	-
Home win streak.....	0	-
ATTENDANCE.....	31010	43909
Home games-Avg/Game....	8-3876	9-4879
Neutral site-Avg/Game..	-	3-0

SCORE BY PERIODS:	1st	2nd	OT		Total
Middle Tennessee.....	566	642	14	-	1222
Opponents.....	583	680	21	-	1284

DATE	OPPONENT	W/L	SCORE	ATTEND
11/10/06	at Tennessee	L	52-83	17798
11/13/06	CUMBERLAND UNIV.	W	60-47	2806
11/17/06	vs Alabama	L	62-71	-
11/18/06	vs Toledo	LOT	69-75	-
11/20/06	vs College of Charleston	L	56-64	-
11/27/06	BELMONT	W	64-57	3110
11/30/06	INDIANA STATE	W	65-58	3798
12/04/06	TENNESSEE STATE	W	67-56	5287
*12/17/06	LOUISIANA-MONROE	L	65-67	3598
12/20/06	at Austin Peay	LOT	63-64	2164
12/23/06	at Memphis	L	46-86	14525
*12/28/06	WESTERN KENTUCKY	L	64-73	4828
*12/31/06	at Florida International	W	60-46	551
*01/02/07	at South Alabama	W	59-51	2056
*01/06/07	TROY	L	57-71	3978
*01/10/07	at Florida Atlantic	W	72-68	1004
*1/13/07	at New Orleans	W	76-67	380
*01/17/07	ARKANSAS STATE	L	51-54	3605
*01/20/07	at UALR	W	61-60	4108
*1/25/07	at North Texas	L	53-66	1323

2006-07 BLUE RAIDER BASKETBALL
Middle Tennessee Combined Team Statistics (as of Jan 26, 2007)
Conference games

RECORD:	OVERALL	HOME	AWAY	NEUTRAL
ALL GAMES.....	(5-5)	(0-4)	(5-1)	(0-0)
CONFERENCE.....	(5-5)	(0-4)	(5-1)	(0-0)
NON-CONFERENCE.....	(0-0)	(0-0)	(0-0)	(0-0)

				---TOTAL---			---3-PTS---				----REBOUNDS----											
## Player	GP-GS	Min--Avg	FG-FGA	Pct	3FG-FGA	Pct	FT-FTA	Pct	Off	Def	Tot	Avg	PF	FO	A	TO	Blk	Stl	Pts	Avg
04 O'Neil, Calvin.....	10-7	288 28.8	20-57	.351	4-16	.250	4-5	.800	1	18	19	1.9	25	1	13	13	1	8	48	4.8
05 Kanaskie, Kevin....	10-10	375 37.5	33-90	.367	22-57	.386	39-48	.813	4	34	38	3.8	29	0	63	33	3	11	127	12.7
11 Johnson, Nigel.....	10-8	264 26.4	16-63	.254	10-34	.294	27-31	.871	3	23	26	2.6	24	1	31	28	0	8	69	6.9
15 Vogelsberg, Adam...	1-0	3 3.0	0-0	.000	0-0	.000	0-0	.000	0	0	0	0.0	0	0	0	0	0	0	0	0.0
21 Hair, Dino.....	8-1	35 4.4	3-9	.333	0-1	.000	3-5	.600	2	1	3	0.4	8	0	0	2	0	1	9	1.1
22 Avery, Darren.....	9-0	80 8.9	4-12	.333	3-8	.375	0-0	.000	0	7	7	0.8	14	0	3	5	0	0	11	1.2
24 Blue, Tim.....	10-5	247 24.7	38-77	.494	1-3	.333	9-12	.750	17	38	55	5.5	16	0	8	20	12	3	86	8.6
31 Yates, Desmond.....	10-7	266 26.6	50-92	.543	9-17	.529	24-31	.774	14	28	42	4.2	32	2	3	19	7	6	133	13.3
44 Young, Kyle.....	10-6	292 29.2	33-57	.579	0-0	.000	9-18	.500	24	31	55	5.5	19	0	8	11	5	1	75	7.5
45 Hudson, Theryn.....	10-6	150 15.0	26-42	.619	0-0	.000	8-16	.500	12	24	36	3.6	28	1	4	11	4	4	60	6.0
TEAM.....									19	27	46	4.6	0			2				
Total.....	10	2000	223-499	.447	49-136	.360	123-166	.741	96	231	327	32.7	195	5	133	144	32	42	618	61.8
Opponents.....	10	2000	207-496	.417	73-187	.390	136-214	.636	96	204	300	30.0	171	-	112	126	32	75	623	62.3

TEAM STATISTICS	MT	OPP
SCORING.....	618	623
Points per game.....	61.8	62.3
Scoring margin.....	-0.5	-
FIELD GOALS-ATT.....	223-499	207-496
Field goal pct.....	.447	.417
3 POINT FG-ATT.....	49-136	73-187
3-point FG pct.....	.360	.390
3-pt FG made per game..	4.9	7.3
FREE THROWS-ATT.....	123-166	136-214
Free throw pct.....	.741	.636
REBOUNDS.....	327	300
Rebounds per game.....	32.7	30.0
Rebounding margin.....	+2.7	-
ASSISTS.....	133	112
Assists per game.....	13.3	11.2
TURNOVERS.....	144	126
Turnovers per game.....	14.4	12.6
Turnover margin.....	-1.8	-
Assist/turnover ratio..	0.9	0.9
STEALS.....	42	75
Steals per game.....	4.2	7.5
BLOCKS.....	32	32
Blocks per game.....	3.2	3.2
WINNING STREAK.....	0	-
Home win streak.....	0	-
ATTENDANCE.....	16009	9422
Home games-Avg/Game....	4-4002	6-1570
Neutral site-Avg/Game..	-	0-0

SCORE BY PERIODS:	1st	2nd		Total
Middle Tennessee.....	277	341	-	618
Opponents.....	265	358	-	623

DATE	OPPONENT	W/L	SCORE	ATTEND
*12/17/06	LOUISIANA-MONROE	L	65-67	3598
*12/28/06	WESTERN KENTUCKY	L	64-73	4828
*12/31/06	at Florida International	W	60-46	551
*01/02/07	at South Alabama	W	59-51	2056
*01/06/07	TROY	L	57-71	3978
*01/10/07	at Florida Atlantic	W	72-68	1004
*1/13/07	at New Orleans	W	76-67	380
*01/17/07	ARKANSAS STATE	L	51-54	3605
*01/20/07	at UALR	W	61-60	4108
*1/25/07	at North Texas	L	53-66	1323