MIDDLE TENNESSEE
2006-07 BLUE RAIDER BASKETBALL

10 Conference Championships, 6 NCAA Appearances, 2 NIT Appearances

Middle Tennessee Athletic Media Relations ● 1500 Greenland Drive ● Murfreesboro, Tenn. 37132 ● Fax (615) 898-5626
Tony Stinnett, Assistant Media Relations Director (Basketball Contact) ● (615) 904-8209 ● Email - stinnett@goblueraiders.com

2006-07 SCHEDULE/RESULTS

Overall Record: 12-12

Home:	6-5	**Neutral:**	0-3
Away:	6-4	**Sun Belt:**	7-6

November

10	at No. 25 Tennessee	L, 83-52
13	**Cumberland**	**W, 60-47**
17	vs. No. 10 Alabama &	L, 71-62
18	vs. Toledo &	L, 75-69 (OT)
20	vs. College of Charleston &	L, 64-56
27	**Belmont**	**W, 64-57**
30	**Indiana State**	**W, 65-58**

December

4	**Tennessee State**	**W, 67-56**
17	**Louisiana-Monroe ***	**L, 67-65**
20	at Austin Peay	L, 64-63 (OT)
23	at No. 18 Memphis	L, 86-46
28	**Western Kentucky ***	**L, 73-64**
31	at Florida International *	W, 60-46

January

2	at South Alabama *	W, 59-51
6	**Troy ***	**L, 71-57**
10	at Florida Atlantic *	W, 72-68
13	at New Orleans *	W, 76-67
17	**Arkansas State ***	**L, 54-51**
20	at Arkansas-Little Rock *	W, 61-60
25	at North Texas *	L, 66-53
27	**Louisiana-Lafayette ***	**W, 71-59**
29	at South Dakota State	W, 57-56

February

1	**Denver ***	**W, 75-49**
3	**South Alabama ***	**L, 61-38**
8	at Louisiana-Monroe *	7:00 PM
10	at Western Kentucky *	1:00 PM
15	**Florida International ***	**7:30 PM**
22	at Troy *	7:30 PM
24	**Florida Atlantic ***	**7:00 PM**
28	SBC Championships (First Round at Campus Sites)	TBA

March

3-6	Sun Belt Championships (Lafayette, La.)	TBA

All times are Central
Home games in bold
* - Sun Belt Conference games
& - Paradise Jam

GAME 25

MIDDLE TENNESSEE (12-12, 7-6) VS UL-MONROE (14-10, 8-4)
Thursday, Feb. 8, 2007 ● 7:00 PM ● Monroe, La.
Fant-Ewing Coliseum (8,000) ● Blue Raider Network (Dick Palmer)

Middle Tennessee Blue Raiders (12-12, 7-6)

Probable Starters			Ht.	Wt.	Cl.	PPG	RPG	APG
G	4	Calvin O'Neil	6-4	190	So.	5.9	3.1	1.5
G	5	Kevin Kanaskie	6-2	182	So.	11.6	3.4	6.3
G	22	Darren Avery	6-4	210	r-Fr.	1.9	1.0	0.3
F	44	Kyle Young	6-10	224	r-Sr.	8.3	5.3	0.5*
C	45	Theryn Hudson	6-10	250	So.	6.2	4.1	0.5*
Off The Bench								
G	3	John Hopson	6-0	175	Fr.	0.0	0.0	0.0
G	11	Nigel Johnson	6-2	185	So.	6.3	2.8	2.6
F	21	Dino Hair	6-9	206	r-Fr.	1.2	0.7	0.1
G	31	Desmond Yates	6-7	220	r-Fr.	11.1	3.4	0.5*
F	24	Tim Blue	6-9	228	r-Sr.	8.8	5.1	1.0*

*- blocked shots

Series History

Louisiana-Monroe leads the all-time series 4-2, including a 67-65 win in the first-ever meeting between the teams as Sun Belt Conference members, Dec. 17, 2006. The Warhawks and Blue Raiders had met five previous times before Louisiana-Monroe joined the SBC as a full-time member in 2006-07. Middle Tennessee is 2-0 against the Warhawks in Monroe, La.

Noteworthy

- Middle Tennessee's 20 SBC road wins are tied for the most of any SBC member since the start of 2002-03. Prior to Kermit Davis' hiring (02-03), Middle Tennessee was 2-17 in SBC road contests.
- Kermit Davis earned his 150th win as a Division I head coach at South Dakota State.
- The Blue Raiders have won eight of their last 12 entering the game at Louisiana-Monroe.
- Middle Tennessee was 6-3 in January - its most wins in the month the Blue Raiders won nine in 1998.
- Of the nine players who have seen action this season, seven are either freshmen or sophomores. The Blue Raiders start one freshman, three sophomores, and one senior.
- Sophomore point guard Kevin Kanaskie is No. 8 nationally in assists with 6.3 per game.

Sun Belt Standings

Thru Wednesday, Feb. 7

EAST DIVISION

Team	Overall	Pct.	SBC	Pct.
South Alabama	17-7	.708	11-2	.846
Western Kentucky	17-8	.680	9-4	.692
Middle Tennessee	**12-12**	**.500**	**7-6**	**.538**
Fla. Atlantic	10-13	.435	6-7	.462
Troy	10-14	.417	5-8	.385
Fla. International	9-13	.409	4-8	.333

WEST DIVISION

Team	Overall	Pct.	SBC	Pct.
Louisiana-Monroe	14-10	.583	8-4	.667
Arkansas State	12-12	.522	7-5	.683
North Texas	16-7	.696	7-5	.683
New Orleans	10-13	.435	6-6	.500
UALR	10-14	.417	5-8	.385
Louisiana-Lafayette	6-17	.261	4-9	.308
Denver	4-19	.174	3-10	.231

QUICK FACTS

Location	Murfreesboro, Tenn.
Founded	1911
Enrollment	22, 863
President	Dr. Sidney McPhee
Director of Athletics	Chris Massaro
Nickname	Blue Raiders
Colors	Royal Blue & White
Affiliation	Division I
Conference	Sun Belt
Arena	Murphy Center
Capacity	11,520

Basketball Staff

Head Coach	Kermit Davis
Alma Mater	Mississippi State/1982
Career Record	151-112 (9th Season)
Record at MT	80-62 (5th Season)
Assistant Coach	Artie Pepelea
Assistant Coach	Al Pinkins
Assistant Coach	Thomas Johnson
Graduate Assistant	Dan Weisse
Athletic Trainer	Drew Shea
MBB Secretary	Cathy Vaughn
Office Phone	(615) 898-2916

Media Relations

MBB Contact	Tony Stinnett
Office	(615) 904-8209
Cell	(615) 631-9521
Fax	(615) 898-5626
Email	stinnett@goblueraiders.com
Press Row	(615) 898-2117

History

Seasons of basketball	84th
First season	1913-14
All-time record	979-920
NCAA Tournament Appearances	6/2-6
Last Appearance	1989
NIT Appearances	2/2-2
Last Appearance	1988

Blue Bits

MT's All-Time Record	979-920 (.516)
Consecutive games with 3PT field goal	329
Consecutive games/opponent under 100	205
100-Point games in MT history	64
100-Point games under Davis	0
Record vs. Top 25 teams under Davis	0-7
MT's record from 1913-30	73-37 (.664)
MT's record from 1931-40	49-80 (.380)
MT's record from 1941-50	69-68 (.504)
MT's record from 1951-60	103-145 (.415)
MT's record from 1961-70	101-133 (.432)
MT's record from 1971-80	162-105 (.607)
MT's record from 1981-90	178-120 (.597)
MT's record from 1991-00	146-135 (.520)
MT's record from 2001-Present	99-98 (.503)

Closer look at Louisiana-Monroe

Louisiana-Monroe has stormed onto the scene in its first year as a full-time member of the Sun Belt Conference. The Warhawks are 8-4 in the SBC, which leads the West Division by one-half game over Arkansas State and North Texas. Louisiana-Monroe is 14-10 overall and it is a perfect 10-0 at Fant-Ewiing Coliseum. Tony Hooper leads four Louisiana-Monroe players in double figures with 14.7 per contest. Jordan Payne (12.1), Jonas Brown (11.7), and Lance Brasher (10.6) also contribute double figures for the Warhawks, who are averaging 71.5 points per game. Louisiana-Monroe has won three of its last five and five of its eight league wins have been by four points or less, including two overtime wins.

Statistical comparison

MT	Stat	ULM
61.0	Points	71.5
32.4	Rebounds	34.9
9.1	Offensive Rebounds	12.2
13.0	Assists	13.7
4.2	Steals	6.5
2.9	Blocks	2.1
.453	Field Goal Percentage	.422
.336	3-Point FG Percentage	.361
.686	Free Throw Percentage	.718
16.0	Free Throw Attempts	18.6
14.7	Turnovers	14.5

Blue Raiders getting it done on the road

Middle Tennessee set the school record for consecutive conference road wins with its sixth straight in a 61-60 win at UALR (01/20/07). Interestingly, the win streak began at UALR last February. The Blue Raiders, who have won eight of their last 10 SBC road games dating to last season, broke the previous school record of five consecutive road wins by the 1974-75 squad. The Blue Raiders saw their impressive SBC road streak end in a 66-53 loss at North Texas (01/25/07).

New tourney format puts emphasis on stretch run

The Sun Belt Conference announced a new format for its postseason tournament beginning in 2007 and the adjustment already has added new meaning to league games down the stretch. Beginning this season each division winner will receive a bye into the conference tournament, along with the team with the next best conference record regardlesss of division. The first round of the tournament will be played at campus sites with the higher seed hosting the lower seed (seeds 4-through-8 will host first-round games). The winners of the five on-campus games will advance to join the top three seeds in Lafayette, La., where the quarterfinals, semifinals and finals will be held in 2007. Entering play this week, South Alabama would be the No. 1 overall seed, followed by Louisiana-Monroe. Western Kentucky currently is the No. 3 seed and would receive a bye. Middle Tennessee currently would be the No. 6 seed and would play host to Florida International in a first-round game, Feb. 28. Three games separate seeds four through 11 with five regular-season league games remaining.

SBC Overall Standings
(Entering play Thursday, Feb. 8)

1.	South Alabama	10-2
2.	Louisiana-Monroe	8-4
3.	Western Kentucky	9-4
4.	Arkansas State	7-5
5.	North Texas	7-5
6.	**Middle Tennessee**	**7-6**
7.	New Orleans	6-6
8.	Florida Atlantic	6-7
9.	Troy	5-8
10.	UALR	5-8
11.	Florida International	4-8
12.	Louisiana-Lafaytte	4-9
13.	Denver	3-10

Strong run gets Blue Raiders back to even

Middle Tennessee has won eight of its last 12 games and enters the final stretch of the season with a 12-12 mark. Not bad considering the squad was 4-8 after the first 12 games of the season; however, the Blue Raiders have responded by winning at a 67 percent clip (8-4) over the next 12 games to get to 12-12. Six of Middle Tennessee's eight wins during this stretch have come on the road.

Blue Raiders generally play well in February

On the heels of its winningest January in almost a decade, the Blue Raiders began what has been the team's most successful month of the season under fifth-year Head Coach Kermit Davis with a 75-49 win against Denver Thursday (02/01/07). The Blue Raiders have won at a 68 percent clip under Davis, compiling a 21-10 mark in February, including wins in seven of the last 10.

Media Information

Kermit Davis Call-in Show

The Kermit Davis Call-In Show can be heard each Monday night from 7 to 8 p.m. on WNFN 106.7 FM "The Fan" and WGNS-1450 AM. The number to call and talk with coach Davis is 1-866-RAIDERS. Dick Palmer is the host. Coach Davis' call-in show takes place each Monday through Feb. 26. The show takes place at Bluesboro on the Square in Murfreesboro. Following are the dates for Kermit Davis Live: Jan. 30, Feb. 5, Feb. 12, Feb. 19, Feb. 26.

Kermit Davis TV Show

The Kermit Davis television show is aired each week on CSS, CSN49, and Fox College Sports- CSS Regional. Kermit Davis and host Chip Walters will review the previous week with commentary and highlights, as well as preview the week ahead. Following is the time and day when the show airs: Sunday at 10:30 p.m. on Comcast, Ch. 18 (locally), Monday at 6:30 a.m. on CSS, Monday at 7:30 p.m. on Comcast 49, and Wednesday at 3 p.m. on CSS.

Pregame Interviews

Middle Tennessee players will not be available for any media activities on the day of the game at home or away; however, head coach Kermit Davis will be available for five minutes following the team's gameday preparation practice. Media are suggested to contact Tony Stinnett in advance to arrange this interview.

Postgame Interviews

The Middle Tennessee locker room is closed at home and on the road. Requested Blue Raider basketball players will be made available for postgame interviews in the media room at all home games following a 10-minute cooling off period. Head Coach Kermit Davis will conduct his postgame radio show at press row and then he will be brought to the media room.

Blue Raider Radio Network

Middle Tennessee basketball games can be heard live on the Blue Raider Radio Network on 106.7-FM "The Fan", WMOT-89.5 FM, and WGNS - 1450 AM. Dick Palmer serves as the play-by-play announcer, while Andy Herzer (former Middle Tennessee assistant coach) will provide color analysis at home. Games can also be heard on the internet at GoBlueRaiders.com.

Tracking the Blue Raiders...

Opponent	Big Lead	Big Deficit	Best Run	Opp. Run	Record
at Tennessee	2	31	10-2	14-4	0-1
Cumberland	13	6	12-1	9-0	1-1
vs. Alabama	3	12	11-5	21-9	1-2
vs. Toledo	20	6	27-10	22-2	1-3
vs. College of Charleston	2	10	7-2	12-6	1-4
Belmont	7	16	15-0	23-7	2-4
Indiana State	11	4	11-1	5-0	3-4
Tennessee State	13	6	14-5	15-2	4-4
Louisiana-Monroe	10	7	16-6	13-0	4-5 (0-1)
at Austin Peay	12	3	15-4	18-3	4-6
at Memphis	0	42	6-2	14-0	4-7
Western Kentucky	1	13	8-2	15-3	4-8 (0-2)
at Florida International	19	0	21-11	3-0	5-8 (1-2)
at South Alabama	8	11	20-5	13-3	6-8 (2-2)
Troy	8	14	8-0	22-3	6-9 (2-3)
at Florida Atlantic	14	6	17-4	12-4	7-9 (3-3)
at New Orleans	11	1	11-1	7-0	8-9 (4-3)
Arkansas State	2	9	9-2	9-2	8-10 (4-4)
at Arkansas-Little Rock	18	1	20-6	22-5	9-10 (5-4)
at North Texas	0	15	11-3	14-4	9-11 (5-5)
Louisiana-Lafayette	17	2	14-3	12-2	10-11 (6-5)
at South Dakota State	4	8	9-0	6-0	11-11
Denver	26	0	17-5	7-2	12-11 (7-5)
South Alabama	5	23	6-0	18-3	12-12 (7-6)
at Louisiana-Monroe					
at Western Kentucky					
Florida International					
at Troy					
Florida Atlantic					
SBC Championships					

Blue Raiders enjoy SBC success under Davis

After struggling in their first two years as a member of the Sun Belt the Blue Raiders have found success in the league under fifth-year Head Coach Kermit Davis. In fact, Middle Tennessee has the fourth-best winning percentage (56 percent) and has the fourth-most wins among current SBC members since the start of the 2002-03 season - Davis' first leading the Blue Raiders. Western Kentucky (56), Louisiana-Lafayette (53), and South Alabama (45) are the only SBC members with more league wins than Middle Tennessee during this stretch. Middle Tennessee earned its 44th SBC win under Davis against Denver (02/01/07). Prior to Davis' hiring, Middle Tennessee had seven SBC wins in the two previous seasons combined.

League record of SBC members since 2002-03 season (including SBC Tourn.)

1.	Western Kentucky	56-22
2.	Louisiana-Lafayette	53-29
3.	South Alabama	45-34
4.	**Middle Tennessee**	**44-34**
5.	UALR	40-36
5.	Denver	40-41
7.	New Orleans	38-41
8.	Arkansas State	31-42
9.	North Texas	28-47
10.	Florida International	17-57
11.	Troy	12-18
12.	Louisiana-Monroe	8-4
13.	Florida Atlantic	7-6

Blue Raiders among SBC's best winning away from home

One of the biggest reasons for Middle Tennessee's turn-around in the Sun Belt has been its ability to win on the road. Prior to Kermit Davis' hiring in 2002, Middle Tennessee was 2-17 on the road in SBC games but the Blue Raiders have 20 SBC road wins since - tied with South Alabama for the most road wins of any SBC member during his four-plus seasons leading the program. The Blue Raiders are one of three league teams with winning road records since 2002-03 with South Alabama and Western Kentucky being the other two.

League road record of SBC members since 2002-03 season

1.	**Middle Tennessee**	**20-16**
1.	South Alabama	20-16
3.	Louisiana-Lafayette	17-18
4.	Western Kentucky	16-15
5.	UALR	14-19
6.	Arkansas State	11-24
7.	North Texas	10-25
7.	Denver	10-28
7.	New Orleans	10-26
10.	Florida Atlantic	2-5
10.	Troy	2-11
10.	Florida International	2-32
10.	Louisiana-Monroe	2-4

Kermit Davis File

In his fifth season at Middle Tennessee, Kermit Davis has established himself as one of the most successful men's basketball coaches in program history, and he's done so while rebuilding a program that had fallen on hard times. Prior to Davis' hiring in April, 2002, Middle Tennessee had endured losing seasons in three of the four previous years - and was one season removed from a 5-22 campaign, the worst in school history. The Blue Raiders have registered four straight winning seasons under Davis, making him only one of two of the 19 Middle Tennessee men's basketball coaches to start his Blue Raider career with four straight winning campaigns. The other was Bruce Stewart. The Blue Raiders' game against Indiana State (11/30/06) was Davis' 125th at Middle Tennessee. Davis' record after 125 games at Middle Tennessee was 71-54, making him the second-winningest coach in program history after 125 games. Davis is fourth on the all-time Middle Tennessee wins list with 80.

ACCOMPLISHMENTS

- 1989 Big Sky Regular Season/Tourney Champs/NCAA Regional appearance
- 1989 Big Sky Coach of the Year
- 1990 Big Sky Regular Season/Tourney Champs/NCAA Regional appearance
- 1990 Big Sky Coach of the Year
- 1994 No. 4 final ranking at Chipola
- 2000 SEC Championship/Sweet 16
- 2003 Sun Belt Coach of the Year

COACHING STOPS

1983-84	Mississippi State
1985-86	Southwest Mississippi CC
1987-90	Idaho
1991	Texas A&M
1992-94	Chipola JC
1995-96	Utah State
1997	Idaho
1998-02	LSU
2003-present	Middle Tennessee

NOTEWORTHY

- Youngest junior college coach in the country at Southwest JC at age 24
- Youngest Division I head coach in the nation at Idaho at age 28
- Tabbed coach of the year three times in nine seasons as a Division I head coach
- Fourth on Middle Tennessee career wins list with 80
- Notched career win No. 215 as a head coach (01/27/07).

Kermit Davis vs ...

Alabama	0-2
Alabama State	2-0
Arkansas	0-3
Arkansas-Little Rock	3-6
Arkansas State	7-2
Auburn	0-2
Austin Peay	2-3
Boise State	4-3
Baylor	1-1
Belmont	3-0
Brooklyn College	1-0
Cal Poly	0-1
Cal State-Fullerton	1-0
Centenary	2-0
Chattanooga	1-1
Christian Brothers	1-0
Cincinnati	0-1
College of Charleston	0-1
Covenant College	1-0
Cumberland	1-0
Delaware	1-0
Denver	4-3
East Carolina	0-1
Eastern Michigan	0-1
Eastern Oregon State	1-0
Eastern Washington	6-0
Florida Atlantic	2-0
Florida International	9-0
Freed-Hardeman	1-0
Gonzaga	2-1
Hawaii-Hilo	1-0
Houston	0-2
Idaho State	6-0
Indiana State	1-1
IP-Fort Wayne	3-0
IUPUI	1-0
Kansas	0-1
Kansas State	0-1
Kennesaw State	1-0
Kent State	1-1
Lambuth	1-0
Lewis-Clark State	1-0
Liberty	0-1
Long Beach State	1-0
Louisiana-Lafayette	2-5
Louisiana-Monroe	0-1
Louisville	0-2
Memphis	0-2
Mercer	1-0
Mississippi Valley State	1-1
Montana	4-1
Montana State	4-1
Murray State	0-2
Nebraska	2-0
Nevada	2-4
New Mexico State	3-3
New Orleans	4-1
North Texas	5-2
Northern Arizona	4-0
Oklahoma	0-1
Pacific	0-1
Portland	1-0
Portland State	2-0
Purdue	0-2
Rice	0-3
Robert Morris	0-1
St. Martin's	1-0
Sam Houston State	1-0
Simon Fraser	3-0
SMU	0-2
South Alabama	3-5
South Carolina State	1-0
South Dakota State	2-0
Southern Utah	2-1
Southwest Missouri State	0-1
TCU	0-2
Tennessee	1-0
Tennessee State	3-0
Tennessee Tech	0-2
Tennessee Wesleyan	2-0
Texas	0-2
Texas College	1-0
Texas Southern	1-1
Texas Tech	2-1
Toledo	1-1
Troy	0-2
UC-Irvine	1-0
UC-San Diego	1-0
UC-Santa Barbara	0-1
UNC-Greensboro	0-1
UNLV	0-1
Utah State	1-3
UT Martin	1-0
Villanova	0-1
VCU	1-1
Western Montana	1-0
Western Kentucky	4-7
Washington	0-1
Washington State	3-1
Weber State	3-1
Whitman	1-0
Whitworth	1-0
Willamette	1-0
Wyoming	1-1
Totals	**151-112**

Kermit Davis Head Coaching Stops ...

Season	School	Record
1984-85	Southwest Miss. CC	17-9
1985-86	Southwest Miss. CC	22-11
1988-89	Idaho	25-6
1989-90	Idaho	25-6
1990-91	Texas A&M	8-21
1993-94	Chipola JC	27-5
1996-97	Idaho	13-17
2002-03	Middle Tennessee	16-14
2003-04	Middle Tennessee	17-12
2004-05	Middle Tennessee	19-12
2005-06	Middle Tennessee	16-12
2006-07	Middle Tennessee	12-12
Totals	**11th season**	**217-137**
Div. I	**9th season**	**151-112**
MT	**5th season**	**80-62**

MIDDLE TENNESSEE UNDER DAVIS

	Overall	06-07
Overall Record	80-62	12-12
Home	45-20	6-5
Away	27-34	6-4
Neutral	8-8	0-3
vs. Sun Belt	44-34	7-6
Home	20-15	2-5
Away	20-15	5-1
Tourney	4-4	0-0
Nonconference	37-28	5-6
Home	25-4	4-0
Away	7-19	1-3
Neutral	5-5	0-3
In Overtime	4-6	0-2
Leading at the Half	61-12	8-4
Leading with 5:00 Left	69-12	11-3
vs. Ranked Opponents	0-7	0-3
In Televised Games	10-13	1-2
MT Shoots >50%	30-5	7-1
MT Shoots <50%	49-55	4-11
Opponent Shoots >50%	4-21	0-2
Opponent Shoots <50%	76-39	12-10
MT Outshoots Opp.	67-4	12-2
MT Outrebounds Opp.	62-25	10-4
Opp. Outrebounds MT	16-32	2-8
MT Attempts More FTs	54-13	5-3
Opp. Attempts More FTs	23-48	7-8
In November	10-11	3-4
In December	20-16	2-4
In January	24-19	6-3
In February	21-10	1-1
In March	5-5	0-0
In April	0-0	0-0
Final Margin 10 or less.	43-36	7-7
Final Margin > 20 points	16-9	1-3
MT Scores < 60 points	4-22	2-7
MT Scores 60+ points	23-28	6-5
MT Scores 70+ points	29-9	4-0
MT Scores 80+ points	17-1	0-0
MT Scores 90+ points	7-0	0-0
MT Scores 100+ points	0-0	0-0

Davis among leaders

Kermit Davis joined Bruce Stewart as the only head coaches in program history to begin their Blue Raider careers with four straight winning seasons in 2005-06. Davis moved into fourth on the Blue Raider career wins list with his 77th victory at UALR (01/20/07). He currently has 80 career victories and is four wins shy of tying Randy Wiel (84) for third on the all-time Blue Raider list. Jimmy Earle is the program's all-time winningest coach with 164 wins. Davis also is third in winning percentage (.563) among Blue Raider men's basketball coaches with a minimum of 50 games coached, trailing only Jimmy Earle (.614), and Bruce Stewart (.648).

Davis produces second-best wins mark after 125 games

Kermit Davis earned a win in his 125th game leading the Blue Raider program to give him a 71-54 mark. That record is the second-most wins for a Blue Raider coach in his first 125 games. Bruce Stewart won 83 of the first 125 games he coached at Middle Tennessee to top the list, while Jimmy Earle's 69 wins after 125 games is third most.

Davis notches 215th win

Kermit Davis secured his 215th win as a head coach against Louisiana-Lafayette (01/27/07). With two wins since, he presently has 217 career wins. He owns 151 wins in nine years at the Division I level and 66 in three years in junior college.

MT All-Time Coaching Leaders

By Wins

1.	Jimmy Earle	(1970-79)	164-103
2.	Bruce Stewart	(1985-91)	141-76
3.	Randy Wiel	(1997-02)	84-90
4.	**Kermit Davis Jr.**	**(2003 -)**	**80-62**
4.	Charles Greer	(1950-56)	76-104
6.	Stan Simpson	(1980-84)	71-66
7.	David Farrar	(1992-96)	61-73
8.	Ed Diddle Jr.	(1956-62)	56-80
9.	Frank Faulkinberry	(1927-33)	48-42
10.	Ken Trickey	(1966-69)	45-54
11.	Alfred Miles	(1914-15; 1923-24)	27-6
12.	Bill Stokes	(1963-65)	26-43
13.	E.W. Midgett	(1940-42)	25-35
14.	E.K. Patty	(1947-48)	24-20
15.	Guy Stephenson	(1925-26)	15-11
15.	Johnny Floyd	(1936-39)	15-34
17.	Charles Murphy	(1949)	11-12
18.	E.M. Waller	(1934-35)	7-13
19.	O.L. Freeman	(1946)	4-0

By Winning Percentage (Minimum 50 games coached)

1.	Bruce Stewart	(217 games)	.648
2.	Jimmy Earle	(267 games)	.614
3.	**Kermit Davis Jr.**	**(142 games)**	**.563**
4.	Frank Faulkinberry	(90 games)	.534
5.	Stan Simpson	(137 games)	.518
6.	Randy Wiel	(174 games)	.483
7.	Ken Trickey	(99 games)	.455
7.	David Farrar	(134 games)	.455
9.	Charles Greer	(180 games)	.422
10.	E.W. Midgett	(60 games)	.417
11.	Ed Diddle Jr.	(136 games)	.412
12.	Bill Stokes	(69 games)	.377

Winningest January since 1998

Middle Tennessee concluded the month of January with consecutive wins against Louisiana-Lafayette and South Dakota State to complete a 6-3 month. The six wins represent the most in January since the 1998 Blue Raiders won nine games in the first month of the year. Middle Tennessee is 24-19 in January in Davis' five seasons.

Winning with consistency

Middle Tennessee is one of only two current Sun Belt Conference members to enjoy winning seasons in each of the last four seasons. The only other school to do so is Western Kentucky. They are also the only current conference members to go .500 or better in SBC play in each of the last four years. Middle Tennessee enters its game against South Alabama with an 12-11 overall record, 7-5 in the SBC.

Non-conference foes prove to be tough

Middle Tennessee's strength of schedule, which is currently 30th nationally and has been rated as high as sixth, is accentuated by the fact that eight of its 10 Division I non-conference opponents have winning records. Furthermore, four of the Blue Raiders' non-conference opponents currently lead their respective conference or division within the conference. The teams leading their conferences are Alabama (SEC-West), Memphis (USA), Toledo (MAC-West), and Austin Peay (Ohio Valley). The combined overall record of Middle Tennessee's 10 Division I non-conference opponents is 137-88 for a 61 percent winning clip.

2006-07 SBC Statistics

Through games of Wednesday, Feb. 7

Team

	All	SBC
Scoring	13th (61.0)	13th (61.7)
Scoring Defense	1st (62.9)	1st (60.9)
Scoring Margin	6th (-1.9)	6th (+0.8)
Field Goal %	5th (.453)	6th (.454)
Field Goal % Def.	2nd (.422)	1st (.410)
Free Throw %	6th (.686)	4th (.731)
3-Pt. Field Goal %	10th (.336)	10th (.363)
3-Pt. Field Goal % Def.	6th (.361)	8th (.388)
Rebounding Margin	5th (+1.7)	3rd (+2.9)
Assists	8th (12.9)	5th (13.6)
Assist/Turnover Ratio	7th (0.88)	7th (0.96)
Steals	13th (4.2)	13th (4.31)
Blocks	6th (2.88)	5th (3.15)

Individual

	All	SBC
Scoring		
Kevin Kanaskie	26th (11.6)	28th (12.6)
Desmond Yates	28th (11.1)	NA
Rebounds		
Kyle Young	16th (5.3)	11th (5.8)
Tim Blue	19th (5.1)	NA
Field Goal Percentage		
Kyle Young	2nd (.587)	3rd (.571)
Desmond Yates	6th (.522)	9th (.513)
Tim Blue	13th (.475)	NA
3-Point Field Goal Percentage		
Free-Throw Percentage		
Nigel Johnson	NA	2nd (.871)
Kevin Kanaskie	9th (.766)	6th (.808)
Desmond Yates	NA	10th (.788)
3-Point Field Goals Made		
Kevin Kanaskie	12th (2.04)	11th (2.31)
Assists		
Kevin Kanaskie	1st (6.25)	1st (6.38)
Nigel Johnson	NA	11th (3.23)
Assist/Turnover Ratio		
Kevin Kanaskie	3rd (2.00)	4th (1.93)
Nigel Johnson	NA	14th (1.20)
Steals		
Blocks		
Tim Blue	5th (0.96)	8th (1.00)

Kanaskie joins elite company

Less than three weeks after producing one of the top assist games in school history with 12 at Florida Atlantic (01/10/07), sophomore point guard Kevin Kanaskie went one better with a career-best 13 in the win against Louisiana-Lafayette. Kanaskie, who entered the week ranked eighth nationally in assists, became just the fourth Blue Raider in school history to record two double-figure assist games in the same season and the first since Eric Parham in 2001-02. The other two were James Johnson (1985-86), and Duane Washington (1985-86, 1986-87). No Blue Raider has ever had three double figure assist games in the same season.

Middle Tennnessee players with multiple double figure assist games in same season

Name	Assist Total	Season
Kevin Kanaskie	12, 13	2006-07
Eric Parham	11, 11	2001-02
Duane Washington	15, 16	1986-87
Duane Washington	13, 16	1985-86
James Johnson	13, 20	1985-86

Kanaskie climbing Blue Raider charts

Kevin Kanaskie's ability to get players involved and put them good scoring opportunities has him putting up record numbers on a team that doesn't produce gaudy offensive numbers. He had a career-high 13 assists against Louisiana-Lafayette. Kanaskie has 150 for the season and 224 in his career. He moved into fifth on the single season assists list with 150 this season. The 224 career assists rank 13th on the career assists list and are seven shy of moving into the career top 10 list. Kanaskie's current 6.3 assists per game average is third on the single-season list and the highest single-season average since Gerald Harris averaged 6.7 in 1988-89. Kanaskie's 13-assist performance against the Ragin' Cajuns were seventh most in a single game and the most by a Blue Raider since Greg Christian handed out 14 against Kennesaw State in 1990. Kanaskie assisted on 13 of Middle Tennessee's 25 field goals against Louisiana-Lafayette and he's assisted 28 percent of the team's field goals this season.

Middle Tennessee's Single-Season Assists Leaders (Average)

1.	8.8	Duane Washington	1986-87
2.	6.7	Gerald Harris	1988-89
3.	**6.4**	**Kevin Kanaskie**	**2006-07**
4.	6.0	James Johnson	1985-86
5.	5.8	Duane Washington	1985-86

Middle Tennessee's Single-Season Assists Leaders (Number)

1.	Duane Washington	255	1987
2.	Gerald Harris	207	1989
3.	Duane Washington	197	1986
4.	James Johnson	192	1986
5.	Chris Rainey	149	1988
6.	**Kevin Kanaskie**	**147**	**2007**
7.	Lewis Mack	144	1977
8.	Gerald Harris	143	1990
9.	Richard Duncan	142	1999
10.	Chris Rainey	141	1989

Kanaskie worth 40 percent of team's scoring

Kevin Kanaskie may not be confused as a one-man wrecking crew; however, the sophomore's numbers indicate he is as valuable to Middle Tennessee as any single player is to his team in the Sun Belt. Kanaskie leads the team in scoring at 11.6 points per game and when you factor in his 6.3 assists per game (considering each assist is worth at least two points) he is generating 40 percent of the Blue Raiders' offense. All told Kanaskie has scored 279 points and his assists have led to a minimum of 300 points for a total of 579 of Middle Tennessee's 1,463 points this season or 24.1 points per game. The Blue Raiders average 61.0 points per contest.

Kanaskie also scoring option for Blue Raiders

Sophomore point guard Kevin Kanaskie turned in his second double double of the season against Louisiana-Lafayette with a game-high 18 points and a career-high 13 assists against just two turnovers. Kanaskie recorded his first career double double 17 days earlier when he scored 19 points and added 12 assists against Florida Atlantic (01/10/07). Kanaskie has scored double figures in 15 of 24 games this season and he has led the Blue Raiders in scoring 10 times. He is the only player to start in every game and he is tied for third in the SBC for minutes played at 36.4 per game.

Frosh making solid impact for Blue Raiders

Middle Tennessee freshman guard/forward Desmond Yates has proven to be an impact player during his rookie year in the Sun Belt Conference. Yates, who is averaging 11.1 ppg., is fourth among SBC freshmen in scoring both in all games and SBC games only. He is averaging 12.2 points in league games. Yates has turned in 15 double figure scoring games this season and he has led the Blue Raiders in scoring eight times. He ranks sixth in the SBC in field goal percentage (105-201, 52.2). Yates has scored double figures in 14 of the team's last 19 games and he is averaging 11.8 points and 4.0 rebounds over the last 10 games. Yates has scored 21 or more in a game three times this season, including his career high of 23 twice (vs. Belmont and Arkansas State).

SBC's Freshmen Scoring Leaders
Entering Play Week of Feb. 5

Player	School	Avg.
1. Brandon Roberts	ULM	12.1
2. Elijah Millsap	ULL	11.6
3. Tyler Bullock	DU	11.4
4. Desmond Yates	**MT**	**11.1**
5. Ryan Wedel	ASU	9.8

Yates turning up performances

Freshman standout Desmond Yates has been solid for the Blue Raiders all season but he's taken his game to an even higher level in recent weeks. The Somerville, Tenn., native is averaging 11.8 points, 4.0 rebounds, shooting 52 percent (44-of-85) from the field,47 percent (8-of-17) from 3-point range, and 85 percent (22-of-26) from the free-throw line over the last 10 games. He has produced double figures in six of the 10 games during this stretch.

Youth being served at Middle Tennessee

Middle Tennessee's future is extremely bright considering seven of the nine players who have seen action are either freshmen or sophomores; however, the present is in good shape, as well, as the youthful Blue Raiders are 7-6 in SBC play (third in the SBC's East Division) and contending for a fifth-straight winning season. The Blue Raiders are the youngest team in the SBC with Louisiana-Lafayette next with five freshmen and one sophomore. The Ragin' Cajuns start two freshmen, two juniors, and one senior, while the Blue Raiders generally start one freshmen, four sophomores and bring two freshmen off the bench. Middle Tennessee's two leading scorers are a sophomore (Kevin Kanaskie, 11.6 ppg), and a freshman (Desmond Yates, 11.1). Additionally, sophomores Calvin O'Neil, Nigel Johnson and Theryn Hudson have seen action in every game, while freshman Darren Avery has played in 23 of 24, earning five starts. Another freshman, Dino Hair, has played in 19 games and he has earned one start. In all, Middle Tennessee's three freshmen have combined for 20 starts. The seven underclassmen are responsible for 72 percent of the scoring, 67 percent of the rebounding, and 73 percent of the team's minutes so far this season.

Outshooting foes has been key once again

Outshooting the opposition does not guarantee victory for Middle Tennessee but it is a trend that comes as close to perfection as any under fifth-year coach Kermit Davis. The Blue Raiders are 11-2 this season and 67-4 overall under Davis when the shooting percentage is higher. Middle Tennessee had won 29 straight when outshooting the opposition before suffering a 75-69 overtime setback to Toledo earlier this season despite shooting 58 percent from the field. Overall, Middle Tennessee has won 40 of the last 42 games played when it has a higher shooting percentage than the opposition. The Blue Raiders, on the other hand, are 0-9 this season when the opponent has a higher shooting percentage.

Average good enough sometimes

In sports, 50 percent is generally considered average but if that's the case then average has been good enough for Middle Tennessee from a field goal percentage standpoint in 2006-07. The Blue Raiders won for the seventh straight time when shooting 50 percent or higher from the field with a 51.7 percent showing against Denver. Middle Tennessee has shot 50 percent or better from the field eight times this season and they are 7-1 in those contests with the only setback being an overtime loss against Toledo.

Did you know?

Middle Tennessee has hit at least one 3-pointer in 329 consecutive games. The last time the Blue Raiders failed to hit a shot from beyond the arc was Jan. 20, 1996 at Morehead State.

NUMEROLOGY

1

Middle Tennessee is first in the SBC in scoring defense, allowing just 62.9 points per game.

4

Consecutive winning seasons under Kermit Davis.

9-1

Blue Raiders' record when holding opponent's to 59 points or less.

8

Point guard Kevin Kanaskie ranks eighth nationally in assists per game (6.3), which is first in the SBC. He has led the Blue Raiders in assists in 20 of 24 games.

15

Desmond Yates has 15 double-figure scoring games, which leads Middle Tennessee.

20

SBC road wins under Kermit Davis, which are tied for the most of any league member since 2002-03.

24

Blue Raiders are 24-1 under Kermit Davis when scoring 80 or more points.

67-4

Middle Tennessee's record under Davis when the Blue Raiders outshoot their opponent.

72.7

First-half shooting percentage against Toledo, which is the third-best in school history for a half.

111

Career games for senior forward Kyle Young.

205

Consecutive games without allowing opponent to score 100 points.

217

Career wins for Kermit Davis as head coach.

329

Consecutive games Middle Tennessee has made at least one 3-point field goal.

Blue Raiders get defensive

Middle Tennessee has held 10 of its 24 opponents to 59 points or less this season and the team is 9-1 in those games, and the Blue Raiders lead the SBC in scoring defense at 62.9 points per game. The Blue Raiders are also first in the SBC in field goal percentage defense (.410). Middle Tennessee put together one of its finest defensive displays of the season on its first SBC road trip of the season at Florida International and South Alabama. The Blue Raiders held FIU to 46 points which were the second fewest under Head Coach Kermit Davis against a SBC member and the fewest since a 60-42 win against the Golden Panthers, March 1, 2004 - a span of 75 games. FIU managed just 13 field goals and its 24.5 shooting percentage (13-53) was the lowest against the Blue Raiders in a SBC contest. Middle Tennessee followed that performance by limiting defending SBC champion South Alabama to 51 points - its second lowest scoring output of the season. South Alabama's talented guard tandem was a combined 5-of-21 for 10 points against the Blue Raider defense and no member of the trio tallied double figures. The Blue Raiders allowed an average of 48.5 points to the two opponents.

Second-half vs. Denver a defensive dandy

Middle Tennessee tightened the clamps on Denver in the second half of its 75-49 win against the Pioneers (02/01/07). After allowing 32 first-half points, the Blue Raiders gave up just 17 points in the second half, limiting the Pioneers to just four field goals and an 18.2 percent showing from the field over the game's final 20 minutes. The four second-half field goals were the fewest allowed in a half by Middle Tennessee this season and it marked the fourth time the Blue Raiders have held an opponent to single digit field goals in the second half this season. They are 4-0 in those games. Denver's 32.6 showing from the field is the second lowest against the Blue Raiders this season.

Avery emerging as defensive stopper

Freshman guard Darren Avery has earned starts in four consecutive games because of his defensive tanacity and he has paid dividends. Avery has drawn the assignment of guarding the opposition's top perimeter scorer in each of the last four games and in each game that player has been held below his average. Middle Tennessee is 3-1 in those games (Louisiana-Lafayette, South Dakota State, Denver, and South Alabama). Sophomore Calvin O'Neil has also factored into the defensive work taking over Avery's defensive assignment when he is out of the game.

Shooting touch nothing new for Young

Kyle Young, who tied the Paradise Jam record for shooting percentage in three games (72.7 percent), is second in the Sun Belt in field goal percentage through 24 games with a 58.7 percentage (84-of-143). Young entered the 2006-07 season fifth on the career field goal percentage list at Middle Tennessee with a mark of 56.8 and has seen that rise to 57.3 percent (301-of-525), which is currently third on the career list at Middle Tennessee. Young shot 65.2 percent from the field in 2005-06, which was third on the single-season list at Middle Tennessee. The only players in school history ever to shoot higher than Young in a single season are Warren Kidd, who shot 70 percent from the field in 1990-91, and 66.4 in 1991-92, and Bob Martin, who shot 57.4 from the field in 1976-78.

MT's Top 5 career field goal percentage

1.	.664	Warren Kidd	1990-93
2.	.592	Jerry Beck	1978-82
3.	.574	Bob Martin	1976-78
4.	**.573**	**Kyle Young**	**2002-Present**
5.	.569	Quincy Vance	1988-92

Young ties record in 'Paradise'

Middle Tennessee senior forward Kyle Young proved to be one of the most accurate shooters ever to play in the Paradise Jam Tournament during the team's stay at St. Thomas, Virgin Islands. Young was 16-of-22 from the field for a 72.7 field-goal percentage, which equaled the Paradise Jam Tournament record for best field-goal percentage by an individual in a minimum of three games. Young tied the mark set by Eastern Kentucky's Alonzo Hird (16-of-22) during the 2005 event. Young was 4-of-5 from the field against then No. 10 Alabama, 5-of-7 against Toledo, and 7-of-10 against College of Charleston.

All-SBC

2006-07 SBC Preseason Coaches Poll
First-place votes in parenthesis

East Division

1. Western Kentucky (9) 73
2. South Alabama (2) 60
3. **Middle Tennessee 55**
4. Troy 41
5. Florida International 23
6. Florida Atlantic (1) 21

West Division

1. UALR (3) 73
T2. New Orleans (5) 70
T2. North Texas (4) 70
T4. Arkansas State 51
T4. Denver (1) 51
6. Louisiana-Lafayette 28
7. Louisiana-Monroe 21

2006-07 All-SBC Preseason Team

First Team

Rashad Jones-Jennings, UALR, Sr., F
Isaac Wells, Arkansas State, Jr., F
DaShawn Walker, Denver, Sr., G
Kendrick Davis, North Texas, Sr., G
Courtney Lee, Western Kentucky, Jr., G/F

Second Team

Antonio Porch, Denver, Sr., F
Adam Vogelsberg, Middle Tennessee, Sr., G
Calvin Watson, North Texas, Sr., G
Cedric Jackson, Troy, Sr., F
Demetric Bennett, South Alabama, Jr., G

Third Team

Lekheythan Malone, UALR, So., F
Yual Banks, Arkansas State, Sr., G
Alex Galindo, Florida International, So., F
Johwen Villegas, Florida International, Sr., G
Carlos Smith, South Alabama, Sr., G

Preseason Player of the Year

Courtney Lee, Western Kentucky, Jr., G/F

Young has been constant for Blue Raiders

Kyle Young has been a fixture in the Middle Tennessee lineup throughout his Blue Raider career and his consistency and durability have placed him on the program's career Top 10 list for games played and games started. Young has played in 111 career games, which is fifth on the all-time list. Young's 83 career starts are ninth on the all-time list.

Young blocking opponents' path

With two blocks against Denver, Kyle Young has 12 on the season and 56 for his career - fourth on the career list. Young is just the sixth player in the Blue Raiders' 84-year history to register 50 or more blocks in a career.

Hudson continues strong play with first double double

Sophomore Theryn Hudson has been a key part of Middle Tennessee's strong late-season run. The 6-foot-10 center continued his strong run with his first career double double with a career-high 10 rebounds and 10 points in the Blue Raiders' win against Denver. He led the Blue Raiders in rebounding for the seventh time in his career. Over the last 10 games, Hudson is averaging 7.9 points, 5.1 rebounds, and shooting 68 percent (34-of-50) from the field.

Five straight winning seasons would be rare

Middle Tennessee is looking to accomplish a rather feat as it seeks a fifth consecutive winning season under Head Coach Kermit Davis in 2006-07. The Blue Raiders' current streak of four consecutive winning seasons is tied for fourth longest in the program's 84 years of men's basketball. The longest stretch of consecutive winning seasons is six, which was turned in by Jimmy Earle's teams from 1973-79. The current Blue Raiders are attempting to match Bruce Stewart's teams from 1984-89 for the second longest streak of consecutive winning seasons with five. The only other stretch of at least four consecutive seasons with winning records was 1922-26, and the Blue Raiders only played four games during the 1924-25 season. The 2006-07 Blue Raiders are attempting to accomplish five straight winning seasons for the first time since 1984-89 – a span of 22 years. Davis, in his fifth season, is one of only two coaches in program history to begin his career with four straight winning seasons. The other was Bruce Stewart.

Getting everyone involved

Middle Tennessee has shared the ball well all season; however, with point guard Kevin Kanaskie dishing a career-high 13 assists against Louisiana-Lafayette the Blue Raiders finished with a season-high 18 helpers on 25 field goals for a percentage of .720. Middle Tennessee's 11 first-half field goals were accompanied by 10 assists.

Blue Raiders sign four during early period

Kermit Davis announced the signing of four players during the NCAA Early Signing Period in November. The four signees include Antwaun Boyd, 6-2 guard at Anderson High School in Anderson, Ind.; Broderick Gilchrist, 6-0 guard at Hamilton High in Memphis, Tenn.; Keith Dodd, 6-9 foward at Bradley Central in Cleveland, Tenn.; and Uriah Hethington, a 6-8 foward at Okaloosa-Walton Junior College. The Blue Raiders also have guard Demetrius Green sitting out the 2006-07 season.

Vogelsberg will redshirt in 2006-07

Senior guard Adam Vogelsberg will take a redshirt season in 2006-07 and return to the squad for the 2007-08 season, Head Coach Kermit Davis has announced. Vogelsberg has been out of action since suffering a broken bone in his right foot in preseason practice the week of the opener. He made his first appearance of the season against Western Kentucky Thursday (12/28/06) and played three minutes late in the second half before returning to the bench. After spending an additional three weeks in a cast, Vogelsberg has returned to practice. Vogelsberg was an All-SBC performer last season and was a preseason all-league pick this year. He was Middle Tennessee's leading scorer in 2005-06 and ended the season in the Top 10 of four Middle Tennessee single-season lists.

Record Watch

Career Records

Games Played

1. Kerry Hammonds 121
2. Lee Nosse 117
3. Quincy Vance 115
4. Tommy Gunn 113
5. **Kyle Young 111**

Games Started

1. Tommy Gunn 96
2. Tim Gaither 92
3. Quincy Vance 90
4. Kerry Hammonds 89
4. Randy Henry 89
6. Richard Duncan 87
7. Lee Nosse 84
8. **Kyle Young 83**
8. Warren Kidd 83
10. Robert Taylor 82

Blocked Shots

1. Warren Kidd 185
2. Lee Nosse 166
3. Chris Ingram 81
4. **Kyle Young 56**
5. Tommy Gunn 54

Single-season Records

Assists

1. Duane Washington 255 (1997)
2. Gerald Harris 207 (1989)
3. Duane Washington 197 (1986)
4. James Johnson 192 (1986)
5. **Kevin Kanaskie ..... 150 (2007)**

Field Goal Percentage

1. Warren Kidd ..... .700 (1991)
2. Warren Kidd ..... .664 (1992)
3. **Kyle Young ..... .651 (2006)**
4. Lee Campbell ..... .634 (1986)
5. Warren Kidd ..... .630 (1993)
6. Jerry Beck ..... .621 (1982)
7. Jerry Beck ..... .602 (1981)
8. Quincy Vance ..... .600 (1992)
9. Doug Lipscomb ..... .597 (1983)
10. **Kyle Young ..... .587 (2007)**

2006-07 Middle Tennessee Basketball Trends

Overall Record	12-12, 7-6
When the Blue Raiders ...	**... they are**
Play day games	2-5
Play night games	10-7
Lead at halftime	8-4
Trail at halftime	4-8
Tied at halftime	0-0
Lead with 5:00 remaining	11-3
Trail with 5:00 remaining	1-9
Tied with 5:00 remaining	0-0
In overtime	0-2
Shoot better from field than opponent	12-2
Shoot worse from field than opponent	0-10
Shoot same from field as opponent	0-0
Shoot better from 3-point than opponent	10-1
Shoot worse from 3-point than opponent	2-11
Shoot same from 3-point as opponent	0-0
Shoot better from line than opponent	7-5
Shoot worse from line than opponent	5-7
Shoot same from line as opponent	0-0
Outrebound opponent	10-4
Are outrebounded by opponent	2-8
Are even in rebounds with opponent	0-0
Have more offensive rebounds than opponent	6-4
Have fewer offensive rebounds than opponent	6-8
Have the same number of offensive rebounds	0-0
Have more defensive rebounds than opponent	12-5
Have fewer defensive rebounds than opponent	0-7
Have the same number of defensive rebounds	0-0
Have more assists than opponent	9-6
Have fewer assists than opponent	2-5
Have same number of assists	1-1
Commit fewer turnovers than opponent	3-5
Commit more turnovers than opponent	8-7
Commit the same number of turnovers	1-0
Bench outscores opponent's	6-6
Bench is outscored by opponent's	6-6
Bench points are even	0-0
Shoot 50 percent or better	7-1
Shoot less than 50 percent	5-11
Allow opponent to shoot 50 percent or better	0-2
Hold opponent to below 50 percent	12-10

Points Scored/Allowed Summary

Record When Scoring		Record When Allowing
0-2	**40-49**	3-0
2-5	**50-59**	6-1
6-5	**60-69**	3-5
4-0	**70-79**	0-4
0-0	**80-89**	0-2
0-0	**90-99**	0-0
0-0	**100+**	0-0

Record When Margin Is ...

1 (pt.)	2	3	4	5	6
2-1	0-1	0-1	1-0	0-0	0-1
7	**8**	**9**	**10-15**	**16-20**	**20+**
2-0	1-1	1-2	4-2	0-0	1-3

Record By Month

Nov.	Dec.	Jan.	Feb.	March
3-4	2-4	6-3	1-1	0-0

Record By Day of the Week

Sun.	Mon.	Tue.	Wed.	Thurs.	Fri.	Sat.
1-1	4-1	1-0	1-2	2-2	0-2	3-4

Starters/Non-Starters Production Summary

	Starters Total/%Team	Bench Total/% Team
Minutes	3400/70.1	1450/29.9
Points	1037/70.9	426/29.1
Rebounds	480/61.7	298/38.3

Miscellaneous Statistics

		Games	Double Figure Scoring	20-Pt. Games	Double Figure Reb(Ast)	Double Doubles
4	O'Neil	24	5	0	0	0
5	Kanaskie	24	15	1	2 (ast)	2
11	Johnson	24	5	0	0	0
21	Hair	19	0	0	0	0
22	Avery	23	0	0	0	0
24	Blue	24	10	0	2	1
31	Yates	24	14	3	0	0
44	Young	24	10	0	0	0
45	Hudson	24	6	0	1	1

Starting Lineups

Kanaskie, O'Neil, Yates, Blue, Young	3-1
Kanaskie, O'Neil, Johnson, Blue, Yates	2-1
Kanaskie, O'Neil, Avery, Young, Hudson	2-0
Kanaskie, O'Neil, Johnson, Young, Hudson	2-4
Kanaskie, O'Neil, Hair, Yates, Hudson	1-0
Kanaskie, O'Neil, Avery, Blue, Young	1-0
Kanaskie, Johnson, Blue, Yates, Young	1-2
Kanaskie, Johnson, Avery, Young, Hudson	0-1
Kanaskie, Avery, Yates, Blue, Young	0-1
Kanaskie, O'Neil, Yates, Blue, Hudson	0-1
Kanaskie, Johnson, Yates, Young, Hudson	0-1

TEAM HIGHS AND LOWS

MIDDLE TENNESSEE HIGHS

POINTS	76	at New Orleans (01/13/07)
FG MADE	31	vs. Denver (02/01/07)
FG ATT.	60	vs. Denver (02/01/07)
FG PCT	.619 (26-42)	at Florida Atlantic (01/10/07)
3FG MADE	10	vs. Troy (01/06/07)
3FG ATTEMPTS	25	vs. Troy (01/06/07)
3FG PCT	.615 (8-13)	vs. Louisiana-Lafayette (01/27/07)
FT MADE	23	vs. Cumberland (11/13/06)
FT ATT.	30	vs. Cumberland (11/13/06)
FT PCT.	.923 (12-13)	at South Alabama (01/02/07)
REBOUNDS	43	at South Alabama (01/02/07)
ASSISTS	18	2X (last 01/27/07)
STEALS	9	vs. Arkansas State (01/17/07)
BLOCKS	6	at Tennessee (11/10/06)
TURNOVERS	22	at Tennessee (11/10/06)
FOULS	27	at Tennessee (11/10/06)

OPPONENT HIGHS

POINTS	86	at Memphis (12/23/06)
FG MADE	31	at Memphis (12/23/06)
FG ATT.	62	at Tennessee (11/10/06)
FG PCT.	.554 (31-56)	at Memphis (12/23/06)
3FG MADE	13	vs. Toledo (11/18/06)
3FG ATT.	31	vs. Toledo (11/18/06)
3FG PCT.	.571 (8-14)	vs. Arkansas State (01/17/07)
FT MADE	20	3X (last 01/29/07)
FT ATT.	33	at Florida Atlantic (01/10/07)
FT PCT.	1.000 (6-6)	vs. Cumberland (11/13/06)
REBOUNDS	44	at Tennessee (11/10/06)
ASSISTS	20	at Memphis (12/23/06)
STEALS	13	vs. South Alabama (02/03/07)
BLOCKS	9	at New Orleans (01/13/07)
TURNOVERS	20	vs. Toledo (11/18/06)
FOULS	24	at Tennessee (11/10/06)

MIDDLE TENNESSEE LOWS

POINTS	38	vs. South Alabama (02/03/07)
FG MADE	16	vs. Cumberland (11/13/06)
FG ATT.	41	vs. Cumberland (11/13/06)
FG PCT	.347 (17-49)	at Tennessee (11/10/06)
3FG MADE	1	at Memphis (12/23/06)
3FG ATTEMPTS	6	at Florida Atlantic (01/10/07)
3FG PCT	.111 (1-9)	at Memphis (12/23/06)
FT MADE	2	vs. South Alabama (02/03/07)
FT ATT.	2	vs. South Alabama (02/03/07)
FT PCT.	.462 (6-13)	vs. Arkansas State (01/17/07)
REBOUNDS	21	vs. Western Kentucky (12/28/06)
ASSISTS	9	2X (last 01/25/07)
STEALS	1	2X (01/29/07)
BLOCKS	0	2X (last 01/29/07)
TURNOVERS	5	vs. Alabama (11/17/06)
FOULS	13	2X (last 12/17/06)

OPPONENT LOWS

POINTS	43	at Florida International (12/31/06)
FG MADE	13	at Florida International (12/31/06)
FG ATT.	42	2X (last 01/27/07)
FG PCT.	.245 (13-53)	at Florida International (12/31/06)
3FG MADE	2	at South Dakota State (01/29/07)
3FG ATT.	8	at South Dakota State (01/29/07)
3FG PCT.	.167 (3-18)	vs. Austin Peay (12/20/06)
FT MADE	6	vs. Cumberland (11/13/06)
FT ATT.	6	vs. Cumberland (11/13/06)
FT PCT.	.333 (3-9)	at South Alabama (01/02/07)
REBOUNDS	22	2X (last 01/29/07)
ASSISTS	4	2X (last 01/29/07)
STEALS	2	vs. Alabama (11/17/06)
BLOCKS	0	3X (last 02/03/07)
TURNOVERS	6	vs. Alabama (11/17/06)
FOULS	10	at UALR (01/20/07)

The Last Time a Blue Raider ...

Scored 30+ Points
Mike Dean (30) vs. Arkansas State (1/15/04)
Scored 40+ Points
Milton Dean (41) vs. Southeast Missouri (1/14/94)
Grabbed 15+ Rebounds
Lee Nosse vs. New Mexico State (15) (1/10/02)
Grabbed 20+ Rebounds
Napoleon Rhodes vs. UNC-Greensboro (20) (11/30/02)
Made 5+ Three-pointers
Kevin Kanaskie vs. Troy (5-9) (01/06/07)
Tallied 10+ Assists
Kevin Kanaskie vs. Louisiana-Lafayette (13) (01/27/07)
Had a Double-Double
Theryn Hudson vs. Denver (10 points, 10 rebounds) (02/01/07)

The Last Time the Blue Raiders ...

Scored 100+ Points
vs. Bryan College (115-59) (11/17/01)
Allowed 100+ Points
vs. Tennessee Tech (108-104) (2/12/00)
Scored 50 or Less Points
vs. South Alabama (38) (02/03/07)
Held a Team Under 50 Points
vs. Denver (49) (02/01/07)
Shot Better Than 55%
vs. Florida Atlantic (.619) (26-42) (01/10/07)
Held Opponent Under 40%
vs. Denver (.326) (15-46) (02/01/07)
Beat an Opponent by 20+ Points
vs. Denver (26) (02/01/07)
Had 45+ Rebounds
vs. South Dakota State (46) (02/13/06)

GAME-BY-GAME LEADERS

Opponent	Result	Points	Rebounds	Assists	Steals	Blocks
at Tennessee	L, 83-52	Kanaskie (13)	O'Neil (8)	Kanaskie (6)	Johnson (2)	Blue (3)
Cumberland	W, 60-57	O'Neil (14)	O'Neil (6)	Kanaskie (6)	Kanaskie (3)	Blue (2)
vs. Alabama	L, 71-62	Blue (13)	Johnson (7)	Kanaskie (5)	O'Neil (1)	Blue (2)
vs. Toledo	L, 75-69 (OT)	Blue (14)	Three with (4)	Kanaskie (5)	Johnson (5)	Hudson (1)
vs. College of Charleston	L, 64-56	Young (16)	O'Neil (8)	Three with (4)	Johnson (2)	Three with (1)
Belmont	W, 64-57	Yates (23)	Young (8)	Kanaskie (5)	Kanaskie (3)	Yates, Young (1)
Indiana State	W, 65-58	Kanaskie (17)	Blue (11)	Kanaskie (5)	O'Neil (2)	Hudson (1)
Tennessee State	W, 67-56	Blue (19)	Three with (7)	Kanaskie (8)	Four with (1)	Yates (1)
Louisiana-Monroe	L, 67-65	Kanaskie (20)	Young (10)	Kanaskie (6)	Kanskie (3)	Blue (3)
at Austin Peay	L, 64-63 (OT)	Kanaskie (17)	Young (9)	Kanaskie (6)	Kanaskie (2)	Yates (2)
at Memphis	L, 86-46	Yates (12)	Blue, Hudson (5)	Kanaskie (8)	Hudson (2)	Two with (1)
Western Kentucky	L, 73-64	Johnson (14)	Blue (4)	Kanaskie (6)	O'Neil (2)	0
at Fla. International	W, 60-46	Kanaskie, Yates (13)	Young (9)	Kanaskie (8)	Kanaskie (2)	Hudson (2)
at South Alabama	W, 59-51	Kanaskie, Yates (12)	Blue (10)	Kanaskie (4)	O'Neil, Johnson (1)	Blue (2)
Troy	L, 71-57	Kanaskie (17)	Blue (8)	Kanaskie (8)	Yates (2)	Three with (1)
at Fla. Atlantic	W, 72-68	Kanaskie (19)	Kanaskie, Young (5)	Kanaskie (12)	O'Neil (2)	Young (2)
at New Orleans	W, 76-67	Yates (21)	Hudson (8)	O'Neil (3)	Kanaskie, Yates (1)	Yates (2)
Arkansas State	L, 54-51	Yates (23)	Hudson, Yates (6)	Kanaskie (9)	Hudson (3)	Hudson, Yates (1)
at UALR	W, 61-60	Yates (15)	Yates, Young (6)	Kanaskie (6)	Three with (1)	Three with (1)
at North Texas	L, 66-53	Blue (16)	Blue, Young (5)	Johnson (4)	Three with (1)	Blue (2)
Louisiana-Lafayette	W, 71-59	Kanaskie (18)	Young (9)	Kanaskie (13)	Five with (1)	Young (2)
at South Dakota St.	W, 57-56	Yates (14)	Blue (6)	Kanaskie (9)	O'Neil (1)	0
Denver	W, 75-49	Young (13)	Hudson (10)	Johnson (5)	Three with (1)	Young (2)
South Alabama	L, 61-38	Hudson (10)	Young (7)	Johnson (4)	Three with (2)	Two with (1)
at Louisiana-Monroe						
at Western Kentucky						
Fla. International						
at Troy						
Fla. Atlantic						
SBC Championships						

INDIVIDUAL SUPERLATIVES

POINTS	23	Yates	2X (last 01/17/07)
FIELD GOALS MADE	9	Yates	2X (last 01/17/07)
FIELD GOALS ATT	16	Yates	vs. Belmont (11/27/06)
FG PCT (min 5 made)	1.000 (6-of-6)	Young	at Florida Atlantic (01/10/07)
3 PT FG MADE	5	Kanaskie	vs. Troy (01/06/07)
3 PT FG ATTEMPTS	9	Kanaskie	2X (last 01/17/07)
3 PT FG PCT (min 3 made)	.800 (4-5)	Yates	vs. Arkansas State (01/17/07)
FT MADE	15	Yates	at New Orleans (01/13/07)
FT ATT	16	Yates	at New Orleans (01/13/07)
FT PCT (min 5 made)	1.000 (7-of-7)	Kanaskie	at South Alabama (01/02/07)
REBOUNDS	11	Blue	vs. Indiana State (11/30/06)
ASSISTS	13	Kanaskie	vs. Louisiana-Lafayette (01/27/07)
STEALS	5	Johnson	vs. Toledo (11/18/06)
BLOCKED SHOTS	3	Blue	2X, at Tennessee (11/10/06); vs. Louisiana-Monroe (12/17/06)

GAME-BY-GAME STATISTICS

Team	Score	1st-2nd-(OT)	FG-FGA	Pct.	3PT-A	Pct.	FT-A	Pct.	O	D	Tot.	Pf-Dq	A	TO	BL	ST	Backcourt	Frontcourt	Bench
MT	52	27-25	17-49	.347	2-11	.182	16-25	.640	11	22	33	27-3	12	22	6	3	29	23	11
at Tennessee	83	45-38	30-62	.484	6-16	.375	17-25	.680	16	28	44	24-0	18	14	3	11	46	36	42
MT	60	30-30	16-41	.390	5-14	.357	23-30	.767	11	25	36	15-0	11	19	3	6	29	31	22
Cumberland	47	29-18	18-51	.353	5-19	.263	6-6	1.000	8	18	26	22-1	10	18	4	9	41	6	12
MT	62	31-31	25-59	.424	4-14	.286	8-16	.500	11	21	32	21-0	9	5	4	1	33	29	22
vs. Alabama	71	38-33	25-51	.490	5-16	.313	16-25	.640	8	28	36	17-1	12	6	3	2	42	29	13
MT	69	39-23 (7)	28-48	.583	3-10	.300	10-17	.588	4	20	24	25-1	14	21	2	7	35	34	18
vs. Toledo	75	21-41 (13)	21-51	.412	13-31	.419	20-23	.870	11	17	28	22-0	13	20	0	8	46	29	8
MT	56	21-35	24-52	.462	4-15	.267	4-5	.800	5	22	27	24-1	14	17	3	4	28	28	10
at Coll. of Charleston	64	23-41	21-45	.467	7-18	.389	15-24	.625	7	24	31	12-0	12	14	3	7	47	17	14
MT	64	24-40	23-52	.442	5-13	.385	13-21	.619	13	23	36	13-0	13	10	2	6	48	16	12
Belmont	57	27-30	20-52	.385	6-20	.300	11-14	.786	10	21	31	18-0	9	11	1	5	34	23	16
MT	65	22-43	25-50	.500	5-11	.455	10-16	.625	9	25	34	18-0	10	13	1	3	39	26	6
Indiana State	58	23-35	20-50	.400	4-19	.211	14-22	.636	10	20	30	18-1	6	11	2	5	41	17	16
MT	67	35-21	27-53	.509	4-12	.333	9-16	.563	15	23	38	18-0	14	13	1	4	34	33	14
Tennessee State	56	35-21	17-43	.395	8-22	.364	14-20	.700	7	16	23	18-0	10	13	1	7	39	17	5
MT	65	30-37	23-55	.418	8-20	.400	11-12	.917	17	18	35	13-0	18	21	5	8	45	20	9
Louisiana-Monroe	67	25-40	24-50	.480	9-19	.474	10-13	.769	9	16	25	16-0	16	17	1	11	56	11	30
MT	63	31-25 (7)	24-49	.490	5-14	.357	10-14	.714	11	26	37	23-0	11	21	4	4	36	27	12
at Austin Peay	64	26-30 (8)	25-60	.417	3-18	.167	11-22	.500	17	17	34	17-0	11	11	2	9	24	40	12
MT	46	28-18	18-55	.462	1-9	.167	9-19	.474	7	17	24	16-0	12	11	2	5	20	26	22
at Memphis	86	51-35	31-56	.621	12-27	.444	12-16	.750	8	35	43	16-0	20	12	7	8	67	19	42
MT	64	24-40	20-42	.476	2-11	.182	22-28	.786	6	13	19	20-1	12	11	0	3	36	28	25
Western Kentucky	73	31-42	24-44	.545	7-13	.538	18-21	.857	7	21	28	21-0	10	14	3	5	55	18	36
MT	60	26-34	23-49	.469	5-12	.417	9-12	.750	8	32	40	26-1	13	18	6	3	31	29	15
at Fla. International	46	15-31	13-53	.245	3-17	.176	17-32	.531	15	21	36	16-0	4	11	2	11	23	23	16
MT	59	27-32	22-48	.462	3-14	.214	12-13	.923	10	33	43	15-0	11	17	2	2	29	30	14
at South Alabama	51	23-28	20-55	.364	8-25	.320	3-9	.333	6	16	22	17-1	14	7	2	11	30	21	22
MT	57	33-24	21-57	.368	10-25	.400	5-5	1.000	7	19	26	16-0	15	12	3	5	28	29	9
Troy	71	27-44	24-53	.453	9-21	.429	14-18	.778	11	29	40	10-0	7	14	3	7	45	26	16
MT	72	29-43	26-42	.619	3-6	.500	17-23	.739	3	23	26	24-0	15	16	3	4	37	35	12
at Fla. Atlantic	68	32-36	21-53	.396	7-21	.333	19-33	.576	15	18	33	21-0	13	12	1	5	37	31	26
MT	76	36-40	23-50	.460	4-8	500	26-34	.765	13	26	39	20-1	11	13	5	2	25	51	32
at New Orleans	67	31-36	19-52	.365	9-25	.360	20-24	.833	9	18	27	25-0	11	10	9	7	58	9	5
MT	51	24-30	20-54	.370	5-15	.333	6-13	.462	13	19	32	14-0	14	12	2	9	6	45	27
Arkansas State	54	23-28	20-42	.476	8-14	.571	6-10	.600	6	24	30	15-1	10	17	4	8	33	21	12
MT	61	32-29	26-51	.510	5-12	.417	4-8	.500	8	20	28	21-1	15	9	3	3	23	38	17
at UALR	60	25-35	23-49	.469	5-14	.357	9-21	.429	11	18	29	10-0	17	13	4	5	20	40	10
MT	53	22-31	19-51	.373	4-13	.308	11-19	.579	11	26	37	26-2	9	15	3	3	24	29	21
at North Texas	66	27-39	19-45	.422	8-18	.444	20-32	.625	7	25	32	20-0	10	10	3	5	45	21	18
MT	71	27-44	25-49	.510	8-13	.615	13-22	.591	5	29	34	22-1	18	13	4	5	42	29	21
Louisiana-Lafayette	59	26-33	20-50	.400	5-9	.556	14-25	.560	7	25	32	21-0	6	11	3	9	43	16	19
MT	57	29-28	23-44	.523	3-13	.231	8-9	.889	8	22	30	22-0	14	16	0	1	29	28	28
at S. Dakota State	56	31-25	17-42	.405	2-8	.250	20-28	.714	7	15	22	12-0	4	9	0	6	38	18	8
MT	75	34-17	31-60	.517	7-18	.389	6-7	.857	8	30	38	16-0	15	8	3	3	28	47	33
Denver	49	32-17	15-46	.326	5-13	.385	14-18	.778	4	21	25	10-0	8	10	3	4	35	14	15
MT	38	28-10	17-44	.386	2-15	.133	2-2	1.000	4	24	28	16-0	11	20	2	6	14	24	14
South Alabama	61	27-34	22-52	.423	5-18	.278	12-18	.667	9	23	32	11-0	13	11	0	13	27	34	29
MT																			
at Louisiana-Monroe																			
MT																			
at Western Kentucky																			
MT																			
Fla. International																			
MT																			
at Troy																			
MT																			
Fla. Atlantic																			

INDIVIDUAL SEASON HIGHS

Player	Points	Rebounds	Field Goals	FG Attempts
Avery	9, at Florida International (12/31/06)	5, vs. La.-Lafayette (01/27/07)	3, 2X (last 12/31/06)	9, vs. Denver (02/01/07)
Blue	19, vs. Tennessee State (12/04/06)	11, vs. Indiana State (11/30/06)	7, 4X (last 01/25/07)	14, vs. Tennessee State (12/04/06)
Hair	7, vs. Denver (02/01/07)	4, vs. Denver (02/01/07)	3, vs. Denver (02/01/07)	3, 2X (last 02/01/07)
Hudson	12, vs. Cumberland (11/13/06)	10, vs. Denver (02/01/07)	5, 3X (last 02/03/07)	11, at Memphis (12/23/06)
Johnson	14, vs. Western Kentucky (12/28/06)	7, 2X (last 11/27/06)	4, 4X (last 02/01/07)	11, vs. Alabama (11/17/06)
Kanaskie	20, vs. Louisiana-Monroe (12/17/06)	7, at South Alabama (01/02/07)	6, 3X (last 01/27/07)	13, 2X (last 01/17/07)
O'Neil	17, vs. La.-Lafayette (01/27/07)	8, vs. Coll. of Charleston (11/20/06)	6, vs. La.-Lafayette (01/27/07)	9, 2X (last 01/27/07)
Yates	23, 2X (last 01/17/07)	7, at New Orleans (01/13/07)	9, 2X (last 01/17/07)	16, vs. Belmont (11/27/06)
Young	16, vs. Coll. of Charleston (11/20/06)	8, vs. Belmont (11/27/06)	7, vs. Coll. of Charleston (11/20/06)	11, at New Orleans (01/13/07)

Player	3-pt. FG	3-pt. FG Att.	Free Throws	FT Attempts
Avery	3, at Florida International (12/31/06)	4, 3X (last 02/03/07)	1, at Tennessee (11/10/06)	4, at Tennessee (11/10/06)
Blue	1, 3X (last 02/01/07)	2, 4X (last 02/01/07)	5, vs. Tennessee State (12/04/06)	6, vs. Tennessee State (12/04/06)
Hair	1, vs. Denver (02/01/07)	1, 2X (last 02/01/07)	1, 2X (last 01/25/07)	3, at S. Dakota St. (01/29/07)
Hudson	0	0	3, at S. Dakota St. (01/29/07)	4, 3X (last 01/10/07)
Johnson	2, 4X (last 01/25/07)	9, vs. Troy (01/06/07)	9, vs. Western Kentucky (12/28/06)	10, vs. Western Kentucky (12/28/06)
Kanaskie	5, vs. Troy (01/06/07)	9, 2X (last 01/17/07)	7, at South Alabama (01/02/07)	8, 2X (last 01/13/07)
O'Neil	2, 2X (last 01/27/07)	5, vs. Troy (01/06/07)	4, vs. Coll. of Charleston (11/20/06)	5, vs. Cumberland (11/13/06)
Yates	4, vs. Arkansas State (01/17/07)	5, vs. Tennessee State (12/04/06)	15, at New Orleans (01/13/07)	16, at New Orleans (01/13/07)
Young	0	0	7, at Austin Peay (12/20/06)	8, 2X (last 01/27/07)

Player	Assists	Steals	Blocks	Minutes Played
Avery	1, 7X (last 02/01/07)	2, at Memphis (12/23/06)	1, vs. La.-Lafayette (01/27/07)	26, vs. Denver (02/01/07)
Blue	3, 2X (last 12/17/06)	2, vs. Cumberland (11/13/06)	3, 2X (last 12/17/06)	34, vs. Louisiana-Monroe (12/17/06)
Hair	1, 2X (last 02/03/07)	1, vs. Arkansas State (01/17/07)	1, at Tennessee (11/10/06)	9, 3X (last 01/25/07)
Hudson	2, 2X (last 01/13/07)	3, vs. Arkansas State (01/17/07)	2, at Tennessee (11/10/06)	30, vs. Cumberland (11/13/06)
Johnson	5, 2X (last 02/01/07)	5, vs. Toledo (11/18/06)	0	40, vs. Toledo (11/18/06)
Kanaskie	13, vs. La.-Lafayette (01/27/07)	3, 3X (last 12/17/06)	1, 4X (last 02/03/07)	41, at Austin Peay (12/20/06)
O'Neil	4, 2X (last 11/20/06)	2, 4X (last 01/17/07)	0	40, at New Orleans (01/13/07)
Yates	1, 3X (last 01/20/07)	2, 4X (last 01/06/07)	2, 2X (last 01/13/07)	36, at UALR (01/20/07)
Young	2, 6X (last 02/03/07)	1, 3X (last 01/27/07)	2, 3X (last 02/01/07)	40, at Austin Peay (12/20/06)

INDIVIDUAL CAREER HIGHS

Player	Points	Rebounds	Field Goals	FG Attempts
Blue	20, vs. S. Dakota St. (02/13/06)	11, 2X (last 11/30/06)	7, 5X (last 01/25/07)	14, vs. Tennessee St. (12/04/06)
Hudson	12, 2X (last 11/13/06)	10, vs. Denver (02/01/07)	5, 4X (last 02/03/07)	11, at Memphis (12/23/06)
Kanaskie	20, vs. Louisiana-Monroe (12/17/06)	7, at South Alabama (01/02/07)	6, 3X (last 01/27/07)	13, 2X (last 01/17/07)
O'Neil	17, vs. La.-Lafayette (01/27/07)	8, 2X (last 11/20/06)	6, vs. La.-Lafayette (01/27/07)	9, 2X (last 01/27/07)
Vogelsberg	25, vs. S. Dakota State (0/13/06)	5, 5X (last 03/05/06)	6, 3X (last 02/23/06)	12, 2X (last 01/28/06)
Young	19, at Belmont (12/10/05)	12, 2X (last 02/04/06)	9, at Belmont (12/10/05)	13, at Belmont (12/10/05)

Player	3-Pt FG	3-Pt. FG Attempts	Free Throws	Free Throw Attempts
Blue	1, 8X (last 02/01/07)	2, 7X (last 02/01/07)	8, vs. S. Dakota State (02/13/06)	9, vs. S. Dakota State (02/13/06)
Hudson	0	0	3, 2X (last 01/29/07)	4, 4X (last 01/10/07)
Kanaskie	5, vs. Troy (01/06/07)	9, 2X (last 01/17/07)	8, at New Orleans (01/13/07)	8, 2X (last 01/13/07)
O'Neil	2, 2X (last 01/27/07)	5, vs. Troy (01/06/07)	5, 2X (last 11/13/06)	6, 2X (last 11/13/06)
Vogelsberg	6, vs. UL-Lafayette (01/28/06)	10, at Portland State (12/03/05)	13, vs. S. Dakota St. (02/13/06)	14, vs. S. Dakota St. (02/13/06)
Young	0	0	7, at Austin Peay (12/20/06)	8, 2X (last 01/27/07)

Player	Assists	Steals	Blocks	Minutes Played
Blue	3, 3X (last 12/17/06)	2, 4X (last 11/13/06)	3, 2X (last 12/17/06)	37, vs. S. Dakota St. (02/13/06)
Hudson	2, 2X (last 01/13/07)	3, vs. Arkansas State (01/17/06)	2, at Tennessee (11/10/06)	30, vs. Cumberland (11/30/06)
Kanaskie	13, vs. La.-Lafayette (01/27/07)	4, vs. UL-Lafayette (01/28/06)	1, 4X (last 02/03/07)	41, at Austin Peay (12/20/06)
O'Neil	2, 4X (last 02/04/06)	3, 2X (last 02/11/06)	1, vs. Louisiana-Monroe (12/17/06)	40, at New Orleans (01/13/07)
Vogelsberg	4, 4X (last 02/16/06)	2, 3X (last 02/11/06)	0	35, 3X (last 02/13/06)
Young	2, 14X (last 02/03/07)	2, 5X (last 01/28/06)	3, at Belmont (12/10/05)	40, at Austin Peay (12/20/06)

Game 1 — Thompson-Boling Arena (17,798)

MIDDLE TENNESSEE 52
NO. 25 TENNESSEE 83

Nov. 10, 2006 - Knoxville, Tenn.

MT (0-1)	FG	3FG	FT	REB	F	TP	A	T	B	S	MIN
24 Blue *	5-7	1-1	0-0	2-1-3	1	11	2	5	3	0	22
31 Yates *	2-6	0-1	0-0	0-1-1	5	4	0	1	0	1	20
44 Young *	1-3	0-0	0-2	0-2-2	3	2	0	1	0	0	19
04 O'Neil *	3-7	0-0	5-6	2-6-8	3	11	0	3	0	0	29
05 Kanaskie *	3-13	1-7	6-6	1-3-4	3	13	6	5	0	0	38
11 Johnson	1-5	0-2	2-3	0-1-1	5	4	3	3	0	2	19
21 Hair	0-1	0-0	0-0	0-1-1	2	0	0	0	1	0	9
22 Avery	0-2	0-0	1-4	0-1-1	0	1	1	1	0	0	18
45 Hudson	2-5	0-0	2-4	4-4-8	5	6	0	3	2	0	26
TEAM				2-2-4							
Totals	17-49	2-11	16-25	11-22-33	27	52	12	22	6	3	200

FG 1st Half: 9-23 39.1 — 2nd Half: 8-26 30.8 — Game: 34.7
3-Pt. FG 1st Half: 1-5 20.0 — 2nd Half: 1-6 16.7 — Game: 18.2
FT 1st Half: 8-10 80.0 — 2nd Half: 8-15 53.3 — Game: 64.0

UT (1-0)	FG	3FG	FT	REB	F	TP	A	T	B	S	MIN
23 Bradshaw *	4-7	0-1	4-7	1-6-7	1	12	5	2	2	3	28
32 Crews *	2-6	0-0	1-2	0-2-2	3	5	1	2	1	1	21
02 Smith *	5-11	2-6	4-4	2-3-5	1	16	0	1	0	2	26
05 Lofton *	2-6	2-3	0-0	0-0-0	4	6	0	0	0	2	21
12 Smith *	1-5	0-0	0-0	2-0-2	3	2	2	3	0	0	20
03 Johnson	1-1	0-0	1-1	0-1-1	2	3	4	0	0	0	18
04 Chism	4-6	0-1	2-3	3-4-7	4	10	1	1	0	1	11
13 Passley	3-5	0-0	0-1	2-4-6	3	6	2	3	0	0	14
15 Howell	0-1	0-1	0-0	0-0-0	0	0	2	0	0	0	2
24 Wild	0-0	0-0	0-0	0-0-0	0	0	0	0	0	0	1
25 Tabb	5-6	2-2	1-2	1-3-4	3	13	0	1	0	2	19
30 Bosse	0-0	0-0	0-0	0-0-0	0	0	0	0	0	0	1
34 Childress	3-8	0-2	4-5	2-3-5	0	10	1	1	0	0	17
40 Daniels-M.	0-0	0-0	0-0	0-0-0	0	0	0	0	0	0	1
TEAM				3-2-5							
Totals	30-62	6-16	17-25	16-28-44	24	83	18	14	3	11	200

FG 1st Half: 15-32 46.9 — 2nd Half: 15-30 50.0 — Game: 48.4
3-Pt. FG 1st Half: 4-11 36.4 — 2nd Half: 2-5 40.0 — Game: 37.5
FT 1st Half: 11-17 64.7 — 2nd Half: 6-8 75.0 — Game 68.0

Score by Periods	1st	2nd	Total
Middle Tennessee	27	25	52
Tennessee	45	38	83

Game 2 — Thompson-Boling Arena (17,798)

CUMBERLAND 47
MIDDLE TENNESSEE 60

Nov. 13, 2006 - Murfreesboro, Tenn.

CU (2-1)	FG	3FG	FT	REB	F	TP	A	T	B	S	MIN
20 Langelier *	1-4	0-0	0-0	0-2-2	5	2	3	0	0	3	19
22 Douglas *	7-16	4-8	0-0	2-2-4	3	18	1	7	0	1	35
24 Young *	5-13	0-4	1-1	0-3-3	4	11	3	3	2	2	30
32 Silys *	1-5	0-3	0-0	2-4-6	0	2	3	0	0	1	24
42 Hampton *	1-2	0-0	0-0	0-2-2	3	2	0	4	0	0	19
02 Palmer	0-1	0-0	0-0	0-0-0	0	0	0	0	0	0	3
05 Rhodes	1-2	1-2	0-0	1-1-2	3	3	0	1	0	0	20
21 Burnett	1-2	0-0	1-1	0-0-0	0	3	0	0	0	0	5
23 Northington	0-5	0-2	4-4	2-2-4	2	4	0	1	0	2	27
44 Buford	1-1	0-0	0-0	0-2-2	2	2	0	1	2	0	18
TEAM				1-0-1				1			
Totals	18-51	5-19	6-6	8-18-26	22	47	10	18	4	9	200

FG 1st Half: 12-26 46.2 — 2nd Half: 6-25 24.0 — Game: 35.3
3-Pt. FG 1st Half: 3-10 30.0 — 2nd Half: 2-9 22.2 — Game: 26.3
FT 1st Half: 2-2 100 — 2nd Half: 4-4 100 — Game: 100

MT (1-1)	FG	3FG	FT	REB	F	TP	A	T	B	S	MIN
04 O'Neil *	4-8	1-3	5-6	2-4-6	2	14	1	1	0	0	36
05 Kanaskie *	1-8	1-4	6-8	1-3-4	4	9	6	3	0	3	34
11 Johnson *	1-4	1-4	3-4	0-3-3	3	6	2	4	0	1	22
24 Blue *	0-2	0-0	3-4	2-1-3	1	3	0	1	2	2	15
31 Yates *	2-4	2-3	0-0	1-4-5	2	6	0	5	0	0	27
22 Avery	0-0	0-0	0-0	0-1-1	0	0	0	3	0	0	7
44 Young	3-6	0-0	4-4	4-1-5	1	10	2	2	0	0	29
45 Hudson	5-9	0-0	2-4	1-4-5	2	12	0	0	1	0	30
TEAM				0-4-4							
Totals	16-41	5-14	23-30	11-25-36	15	60	11	19	3	6	200

TOTAL FG 1st Half: 8-21 38.1 — 2nd Half: 8-20 40.0 — Game: 39.0
3-Pt. FG 1st Half: 3-6 50.0 — 2nd Half: 2-8 25.0 — Game: 35.7
FT 1st Half: 11-14 78.6 — 2nd Half: 12-16 75.0 — Game: 76.7

Score by Periods	1st	2nd	Total
Cumberland	29	18	47
Middle Tennessee	30	30	60

Game 3 — Paradise Jam

MIDDLE TENNESSEE 62
NO. 10 ALABAMA 71

Nov. 17, 2006 - St. Thomas, Virgin Islands

MT (1-2)	FG	3FG	FT	REB	F	TP	A	T	B	S	MIN
44 Young *	4-5	0-0	1-2	3-2-5	3	9	1	1	1	0	29
45 Hudson *	3-5	0-0	1-2	2-3-5	2	7	0	0	0	0	15
04 O'Neil *	2-7	0-2	1-1	1-1-2	3	5	2	0	1	1	25
05 Kanaskie *	4-11	2-5	2-4	0-1-1	1	12	5	0	0	0	39
11 Johnson *	3-11	1-4	0-0	1-6-7	2	7	0	2	0	0	37
22 Avery	2-4	1-1	0-0	0-1-1	3	5	1	0	0	0	14
24 Blue	5-11	0-2	3-4	2-4-6	3	13	0	1	2	0	24
31 Yates	2-5	0-0	0-3	0-2-2	3	4	0	0	0	0	17
TEAM				2-1-3	1			1			
Totals	25-59	4-14	8-16	11-21-32	21	62	9	5	4	1	200

TOTAL FG 1st Half: 13-33 39.4 — 2nd Half: 12-26 46.2 — Game: 42.4
3-Pt. FG 1st Half: 3-7 42.9 — 2nd Half: 1-7 14.3 — Game: 28.6
FT 1st Half: 2-5 40.0 — 2nd Half: 6-11 54.5 — Game: 50.0

UA (2-0)	FG	3FG	FT	REB	F	TP	A	T	B	S	MIN
22 Steele *	5-13	3-7	7-7	1-3-4	0	20	4	2	0	1	38
35 Hendrix *	6-11	0-0	4-6	4-4-8	5	16	1	2	2	0	27
34 Coleman *	2-4	0-0	1-2	0-5-5	1	5	0	0	0	0	20
04 Hollinger *	1-4	1-3	2-5	0-2-2	3	5	3	1	0	0	27
12 Gee *	5-9	0-2	2-4	0-6-6	2	12	0	0	0	1	35
01 Riley	2-5	1-4	0-1	1-4-5	1	5	4	1	1	0	27
02 Torrance	0-0	0-0	0-0	0-0-0	0	0	0	0	0	0	6
23 Jemison	4-5	0-0	0-0	0-1-1	5	8	0	0	0	0	20
TEAM				2-3-5							
Totals	25-51	5-16	16-25	8-28-36	17	71	12	6	3	2	200

TOTAL FG 1st Half: 12-27 44.4 — 2nd Half: 13-24 54.2 — Game: 49.0
3-Pt. FG 1st Half: 2-9 22.2 — 2nd Half: 3-7 42.9 — Game: 31.3
FT 1st Half: 12-17 70.6 — 2nd Half: 4-8 50.0 — Game: 64.0

Score by Periods	1st	2nd	Total
Middle Tennessee	31	31	62
Alabama	38	33	71

Game 4 — Paradise Jam

MIDDLE TENNESSEE 69
TOLEDO 75 (OT)

Nov. 18, 2006 - St. Thomas, Virgin Islands

MT (1-3)	FG	3FG	FT	REB	F	TP	A	T	B	S	MIN
44 Young *	5-7	0-0	0-0	1-1-2	0	10	0	3	0	0	29
45 Hudson *	4-5	0-0	0-0	0-3-3	3	8	0	1	1	0	18
04 O'Neil *	3-8	0-1	1-4	1-2-3	4	7	4	3	0	0	34
05 Kanaskie *	4-6	2-3	3-4	0-2-2	5	13	5	5	0	1	30
11 Johnson *	4-5	1-1	4-5	0-4-4	3	13	3	3	0	5	40
22 Avery	0-0	0-0	0-0	0-0-0	2	0	0	1	0	1	10
24 Blue	6-9	0-2	2-4	1-3-4	4	14	1	4	1	0	28
25 Dawson	1-4	0-2	0-0	0-4-4	3	2	1	1	0	0	21
31 Yates	1-4	0-1	0-0	0-0-0	1	2	0	0	0	0	15
TEAM				1-1-2							
Totals	28-48	3-10	10-17	4-20-24	25	69	14	21	2	7	225

FG 1st Half: 16-22 72.7 — 2nd Half: 9-19 47.4 — OT: 3-7 42.9 — Game: 58.3
3-Pt. FG 1st Half: 3-4 75.0 — 2nd Half: 0-3 0.0 — OT: 0-3 0.0 — Game: 30.0
FT: 1st Half: 4-9 44.4 — 2nd Half: 5-6 83.3 — OT: 1-2 50.0 — Game 58.8

UT (1-2)	FG	3FG	FT	REB	F	TP	A	T	B	S	MIN
22 Pearl *	6-14	5-11	4-4	1-5-6	4	21	2	5	0	2	41
42 Valencia *	2-6	0-0	4-4	4-1-5	3	8	1	1	0	0	32
10 Payne *	1-7	0-3	0-1	0-0-0	3	2	4	2	0	0	36
20 Ingram *	8-14	6-11	10-12	0-2-2	3	32	4	6	0	2	41
31 Kent *	1-4	0-2	2-2	2-4-6	4	4	0	1	0	1	33
04 Chism	3-3	2-2	0-0	0-1-1	1	8	2	2	0	1	17
21 Jackson	0-1	0-0	0-0	0-1-1	3	0	0	2	0	1	12
23 Bradshaw	0-2	0-2	0-0	2-1-3	1	0	0	1	0	0	9
44 Murden	0-0	0-0	0-0	0-0-0	0	0	0	0	0	1	4
Team				2-2-4							
Totals	21-51	13-31	20-23	11-17-28	22	75	13	20	0	8	225

FG 1st Half: 6-19 31.6 — 2nd Half: 12-24 50.0 — OT: 3-8 37.5 — Game: 41.2
3-Pt. FG 1st Half: 3-10 30.0 — 2nd Half: 9-18 50.0 — OT: 1-3 33.3 — Game: 41.9
FT: 1st Half: 6-7 85.7 — 2nd Half: 8-10 80.0 — OT: 6-6 100.0 — Game 87.0

Score by Periods	1st	2nd	OT	Total
Middle Tennessee	39	23	7	69
Toledo	21	41	13	75

2006-07 Blue Raider Basketball

Game 5 — Paradise Jam

MIDDLE TENNESSEE 56
COLLEGE OF CHARLESTON 64

Nov. 20, 2006 - St. Thomas, Virgin Islands

MT (1-4)	FG	3FG	FT	REB	F	TP	A	T	B	S	MIN
44 Young *	7-10	0-0	2-2	1-2-3	1	16	0	2	1	0	31
45 Hudson *	1-3	0-0	0-0	0-1-1	4	2	0	1	1	0	14
04 O'Neil *	2-7	1-4	2-3	1-7-8	1	7	4	5	1	0	32
05 Kanaskie *	5-9	2-5	0-0	0-3-3	5	12	4	1	0	1	36
11 Johnson *	4-8	1-4	0-0	0-2-2	4	9	4	4	0	2	30
21 Hair	0-0	0-0	0-0	0-0-0	0	0	0	0	0	0	3
22 Avery	0-0	0-0	0-0	0-1-1	1	0	0	0	0	0	7
24 Blue	1-6	0-0	0-0	1-3-4	2	2	1	2	0	0	15
25 Dawson	0-3	0-1	0-0	0-2-2	3	0	1	1	0	1	16
31 Yates	4-6	0-1	0-0	1-0-1	3	8	0	1	0	0	16
TEAM				1-1-2							
Totals	24-52	4-15	4-5	5-22-27	24	56	14	17	3	4	200

FG 1st Half: 9-25 36.0 — 2nd Half: 15-27 55.6 — Game: 46.2
3-Pt. FG 1st Half: 1-6 16.7 — 2nd Half: 3-9 33.3 — Game: 26.7
FT 1st Half: 2-3 66.7 — 2nd Half: 2-2 100.0 — Game: 80.0

CofC (2-2)	FG	3FG	FT	REB	F	TP	A	T	B	S	MIN
21 Lawrence *	5-9	2-4	2-4	3-3-6	3	14	1	1	1	2	35
31 HAMMOND *	0-4	0-1	1-2	0-2-2	0	1	0	3	0	0	20
34 Diarra *	1-2	0-0	0-2	1-0-1	0	2	0	0	1	0	11
02 McCandies *	1-2	0-1	0-2	1-3-4	2	2	3	1	0	1	32
11 Draper *	8-13	5-8	10-11	0-6-6	3	31	2	4	1	1	38
04 Jackson	0-2	0-0	0-1	0-1-1	0	0	0	2	0	0	4
05 Johnson	6-9	0-1	0-0	0-1-1	3	12	3	0	0	1	29
14 Dickerson	0-0	0-0	2-2	0-1-1	0	2	0	1	0	0	7
32 White	0-4	0-3	0-0	0-4-4	1	0	3	2	0	2	24
TEAM				2-3-5							
Totals	21-45	7-18	15-24	7-24-31	12	64	12	14	3	7	200

FG 1st Half: 8-22 36.4 — 2nd Half: 13-23 56.5 — Game: 46.7
3-Pt. FG 1st Half: 5-12 41.7 — 2nd Half: 2-6 33.3 — Game: 38.9
FT 1st Half: 15-24 46.7 — 2nd Half: 13-19 68.4 — Game: 62.5

Score by Periods	1st	2nd	Total
Middle Tennessee	21	35	56
College of Charleston	23	41	64

Game 6 — Murphy Center (3,110)

BELMONT 57
MIDDLE TENNESSEE 64

Nov. 27, 2006 - Murfreesboro, Tenn.

BU (3-2)	FG	3FG	FT	REB	F	TP	A	T	B	S	MIN
4 Goodwin *	2-9	2-8	0-0	1-4-5	2	6	2	2	0	0	32
24 Hare *	6-12	1-4	4-4	0-1-1	1	17	1	3	0	1	34
30 Dotson *	3-8	3-7	0-0	0-5-5	3	9	0	0	1	1	34
40 Harris *	0-6	0-1	0-0	0-0-0	1	0	1	3	0	0	28
45 Preston *	2-6	0-0	5-8	5-1-6	3	9	1	2	0	0	20
02 Dansby	1-1	0-0	0-0	1-3-4	3	2	2	0	0	1	12
03 Belcher	0-0	0-0	0-0	0-0-0	0	0	0	0	0	0	8
20 Wicke	0-0	0-0	0-0	0-0-0	3	0	1	0	0	0	13
32 Herndon	6-10	0-0	2-2	2-5-7	2	14	1	1	0	2	19
TEAM				1-2-3							
Totals	18-51	5-19	6-6	8-18-26	22	47	10	18	4	9	200

FG 1st Half: 11-28 39.3 — 2nd Half: 9-24 37.5 — Game: 38.5
3-Pt. FG 1st Half: 3-9 33.3 — 2nd Half: 3-11 27.3 — Game: 30.0
FT 1st Half: 2-3 66.7 — 2nd Half: 9-11 81.8 — Game: 78.6

MT (2-4)	FG	3FG	FT	REB	F	TP	A	T	B	S	MIN
04 O'Neil *	2-5	0-1	0-0	1-2-3	0	4	2	2	0	1	34
05 Kanaskie *	2-9	2-4	3-6	0-2-2	1	9	5	4	0	3	37
24 Blue *	3-7	0-1	2-2	2-3-5	4	8	0	1	0	0	16
31 Yates *	9-16	1-3	4-6	1-5-6	1	23	0	2	1	1	35
44 Young *	4-7	0-0	0-3	6-2-8	3	8	2	0	1	0	38
11 Johnson	3-7	2-3	4-4	0-7-7	3	12	4	0	0	1	29
21 Hair	0-0	0-0	0-0	1-1-2	0	0	0	0	0	0	3
22 Avery	0-1	0-1	0-0	0-0-0	0	0	0	1	0	0	3
45 Hudson	0-0	0-0	0-0	1-0-1	1	0	0	0	0	0	5
TEAM				1-1-2							
Totals	16-41	5-14	23-30	11-25-36	15	60	11	19	3	6	200

TOTAL FG 1st Half: 10-28 35.7 — 2nd Half: 13-24 54.2 — Game: 44.2
3-Pt. FG 1st Half: 1-4 25.0 — 2nd Half: 4-9 44.4 — Game: 38.5
FT 1st Half: 3-7 42.9 — 2nd Half: 10-14 71.4 — Game: 61.9

Score by Periods	1st	2nd	Total
Belmont	27	30	57
Middle Tennessee	24	40	64

Game 7 — Murphy Center (3,798)

INDIANA STATE 58
MIDDLE TENNESSEE 65

Nov. 30, 2006 - Murfreesboro, Tenn.

ISU (4-2)	FG	3FG	FT	REB	F	TP	A	T	B	S	MIN
01 Moore *	4-10	0-3	8-11	0-1-1	2	16	2	2	0	1	38
25 Stinson *	5-10	2-4	0-0	0-1-1	2	12	0	1	0	0	31
34 McCoy *	1-2	0-0	0-0	0-0-0	4	2	0	2	1	0	9
35 Wurtz *	2-5	0-2	2-5	1-3-4	5	6	1	2	0	0	30
44 Tunnell *	1-5	0-2	4-4	3-8-11	2	6	1	1	1	0	28
00 Leitnaker	0-0	0-0	0-0	0-0-0	0	0	1	0	0	0	2
03 Arnold	3-5	1-2	0-0	2-3-5	1	7	0	0	0	1	18
20 Trudeau	1-4	1-4	0-0	1-1-2	1	3	0	0	0	0	17
23 Marshall	3-9	0-2	0-2	1-3-4	1	6	1	2	0	3	27
TEAM				2-0-2				1			
Totals	20-50	4-19	14-22	10-20-30	18	58	6	11	2	5	200

TOTAL FG 1st Half: 9-20 45.0 — 2nd Half: 11-30 36.7 — Game: 40.0
3-Pt. FG 1st Half: 1-5 20.0 — 2nd Half: 3-14 21.4 — Game: 21.1
FT 1st Half: 4-8 50.0 — 2nd Half: 10-14 71.4 — Game: 63.6

MT (3-4)	FG	3FG	FT	REB	F	TP	A	T	B	S	MIN
04 O'Neil *	2-4	1-1	2-4	0-3-3	4	7	1	2	0	2	21
05 Kanaskie *	6-10	3-5	2-2	0-1-1	1	17	5	3	0	0	37
24 Blue *	7-13	0-1	0-1	3-8-11	3	14	2	2	0	0	27
31 Yates *	3-7	1-2	4-5	0-1-1	0	11	0	1	0	0	26
44 Young *	5-7	0-0	0-2	3-3-6	3	10	0	1	0	0	35
11 Johnson	1-6	0-2	2-2	0-4-4	3	4	1	2	0	1	29
21 Hair	0-0	0-0	0-0	0-0-0	1	0	0	0	0	0	2
22 Avery	0-0	0-0	0-0	0-0-0	1	0	1	1	0	0	5
45 Hudson	1-3	0-0	0-0	2-4-6	2	2	0	1	1	0	18
TEAM				1-1-2							
Totals	25-50	5-11	10-16	9-25-34	18	65	10	13	1	3	200

TOTAL FG 1st Half: 10-28 35.7 — 2nd Half: 15-22 68.2 — Game: 50.0
3-Pt. FG 1st Half: 2-6 33.3 — 2nd Half: 3-5 60.0 — Game: 45.5
FT 1st Half: 0-0 0.00 — 2nd Half: 10-16 62.5 — Game: 62.5

Score by Periods	1st	2nd	Total
Indiana State	23	35	58
Middle Tennessee	22	43	65

Game 8 — Murphy Center (5,287)

TENNESSEE STATE 56
MIDDLE TENNESSEE 67

Dec. 4, 2006 - Murfreesboro, Tenn.

TSU (2-4)	FG	3FG	FT	REB	F	TP	A	T	B	S	MIN
02 ERVIN *	3-12	2-9	4-4	1-2-3	3	12	0	1	0	1	39
12 WEAVER *	8-9	5-6	0-1	0-1-1	1	21	3	1	0	2	38
25 BOHANNON *	0-1	0-0	1-2	1-2-3	1	1	3	0	0	0	28
44 TURNER *	1-4	0-0	1-2	0-3-3	4	3	1	3	0	1	32
54 MATTHEWS *	4-10	0-1	6-7	4-5-9	4	14	1	6	1	2	31
00 ARMSTRONG	0-0	0-0	1-2	0-1-1	1	1	0	0	0	0	4
05 WADDEY	0-0	0-0	0-0	0-0-0	0	0	0	0	0	0	1
24 IVY	1-7	1-6	1-2	1-1-2	4	4	2	2	0	1	26
33 SUMMERS	0-0	0-0	0-0	0-0-0	0	0	0	0	0	0	1
TEAM				0-1-1							
Totals	17-43	8-22	14-20	7-16-23	18	56	10	13	1	7	200

TOTAL FG 1st Half: 11-22 50.0 — 2nd Half: 6-21 28.6 — Game: 39.5
3-Pt. FG 1st Half: 4-8 50.0 — 2nd Half: 4-14 28.6 — Game: 36.4
FT 1st Half: 9-14 64.3 — 2nd Half: 5-6 83.3 — Game: 70.0

MT (4-4)	FG	3FG	FT	REB	F	TP	A	T	B	S	MIN
04 O'Neil *	1-3	0-0	0-0	1-6-7	2	2	1	1	0	1	32
05 Kanaskie *	1-5	1-3	2-3	0-3-3	3	5	8	3	0	1	39
24 Blue *	7-14	0-1	5-6	5-2-7	2	19	3	3	0	0	33
31 Yates *	8-14	2-5	0-0	4-2-6	4	18	0	1	1	0	24
44 Young *	4-7	0-0	1-5	1-6-7	2	9	1	1	0	0	27
11 Johnson	3-5	0-2	0-0	1-0-1	1	6	1	1	0	1	19
21 Hair	0-0	0-0	0-0	0-0-0	1	0	0	0	0	0	2
22 Avery	1-1	1-1	0-0	0-1-1	0	3	0	0	0	0	6
45 Hudson	2-4	0-0	1-2	1-1-2	3	5	0	3	0	1	18
TEAM				2-2-4							
Totals	27-53	4-12	9-16	15-23-38	18	67	14	13	1	4	200

TOTAL FG 1st Half: 16-29 55.2 — 2nd Half: 11-24 45.8 — Game: 50.9
3-Pt. FG 1st Half: 2-7 28.6 — 2nd Half: 2-5 40.0 — Game: 33.3
FT 1st Half: 2-6 33.3 — 2nd Half: 7-10 70.0 — Game: 56.3

Score by Periods	1st	2nd	Total
Tennessee State	35	21	56
Middle Tennessee	36	31	67

2006-07 Blue Raider Basketball

Game 9 — Murphy Center (3,598)

LOUISIANA-MONROE 67
MIDDLE TENNESSEE 65

Dec. 17, 2006 - Murfreesboro, Tenn.

ULM (5-6, 1-0 SBC)	FG	3FG	FT	REB	F	TP	A	T	B	S	MIN
00 Hooper *	5-11	1-4	1-1	1-3-4	2	12	5	5	1	5	36
02 Brasher *	5-9	5-7	0-0	0-5-5	3	15	2	3	0	0	33
05 Brown *	1-4	0-1	0-0	0-2-2	1	2	1	5	0	2	20
20 Nweke *	1-1	0-0	1-1	1-4-5	3	3	0	1	0	0	25
25 Roberts *	2-8	0-1	1-1	2-0-2	2	5	8	2	0	4	38
04 Meyerchick	0-0	0-0	0-0	0-0-0	0	0	0	1	0	0	0
23 Payne	9-13	3-6	6-8	2-1-3	3	27	0	0	0	0	26
33 Garrison	0-0	0-0	0-0	0-0-0	0	0	0	0	0	0	1
44 Bynum	1-3	0-0	1-2	1-1-2	2	3	0	0	0	0	14
50 Melendez	0-1	0-0	0-0	1-0-1	0	0	0	0	0	0	7
TEAM				1-0-1							
Totals	24-50	9-19	10-13	9-16-25	16	67	16	17	1	11	200

FG 1st Half: 11-24 45.8 — 2nd Half: 13-26 50.0 — Game: 48.0
3-Pt. FG 1st Half: 5-10 50.0 — 2nd Half: 4-9 44.4 — Game: 47.4
FT 1st Half: 3-4 75.0 — 2nd Half: 7-9 77.8 — Game: 76.9

MT (4-5, 0-1 SBC)	FG	3FG	FT	REB	F	TP	A	T	B	S	MIN
05 Kanaskie *	6-10	4-8	4-4	1-2-3	2	20	6	4	1	3	40
11 Johnson *	2-7	2-7	0-0	0-2-2	3	6	4	7	0	2	19
24 Blue *	3-9	0-0	2-2	5-2-7	2	8	3	3	3	1	34
31 Yates *	6-12	2-2	2-3	1-3-4	1	16	1	3	0	0	30
44 Young *	2-2	0-0	2-2	6-4-10	1	6	1	3	0	1	27
04 O'Neil	1-7	0-2	1-1	0-2-2	3	3	3	1	1	1	32
21 Hair	0-2	0-0	0-0	0-0-0	0	0	0	0	0	0	3
22 Avery	0-1	0-1	0-0	0-0-0	0	0	0	0	0	0	5
45 Hudson	3-5	0-0	0-0	2-1-3	1	6	0	0	0	0	10
TEAM			2-2-4								
Totals	23-55	8-20	11-12	17-18-35	13	65	18	21	5	8	200

FG 1st Half: 10-29 34.5 — 2nd Half: 13-50.0 — Game: 41.8
3-Pt. FG 1st Half: 5-11 45.5 — 2nd Half: 3-9 33.3 — Game: 40.0
FT 1st Half: 0-0 00.0 — 2nd Half: 11-12 91.7 — Game: 91.7

Score by Periods	1st	2nd	Total
Louisiana-Monroe	30	37	67
Middle Tennessee	21	35	56

Game 10 — Dunn Center (2,164)

MIDDLE TENNESSEE 63
AUSTIN PEAY 64 (OT)

Dec. 20, 2006 - Clarksville, Tenn.

MT (4-6)	FG	3FG	FT	REB	F	TP	A	T	B	S	MIN
24 Blue *	6-11	0-2	0-0	1-2-3	4	12	1	2	1	0	32
31 Yates *	3-5	0-1	0-0	0-3-3	3	6	0	3	2	0	17
44 Young *	2-6	0-0	7-8	3-6-9	4	11	1	0	0	1	40
05 Kanaskie *	5-10	4-7	3-6	1-5-6	2	17	6	5	0	2	41
22 Avery *	2-4	1-1	0-0	1-0-1	2	5	0	2	0	1	15
04 O'Neil	4-6	0-0	0-0	1-4-5	1	8	0	3	0	0	28
11 Johnson	0-4	0-3	0-0	0-1-1	4	0	3	3	0	0	39
21 Hair	0-0	0-0	0-0	0-0-0	0	0	0	0	0	0	2
45 Hudson	2-3	0-0	0-0	1-3-4	3	4	0	1	1	0	11
TEAM				3-2-5				2			
Totals	24-49	5-14	10-14	11-26-37	23	63	11	21	4	4	225

FG 1st Half: 12-23 52.2 — 2nd Half: 10-20 50.0 — OT: 2-6 33.3 — Game: 49.0
3-Pt. FG 1st Half: 3-9 33.3 — 2nd Half: 2-3 66.7 — OT: 0-2 0.0 — Game: 35.7
FT: 1st Half: 4-6 66.7 — 2nd Half: 3-4 75.0 — OT: 3-4 75.0 — Game 71.4

APSU (4-6)	FG	3FG	FT	REB	F	TP	A	T	B	S	MIN
02 Reed *	9-17	0-1	3-9	5-3-8	2	21	3	2	0	3	38
15 Lockett *	6-13	1-3	4-6	6-7-13	2	17	1	4	0	0	42
00 Felder *	1-2	0-0	0-0	2-0-2	1	2	1	0	1	0	13
12 Shipley *	3-11	2-6	4-4	0-1-1	3	12	0	2	0	2	29
20 Wright *	0-5	0-3	0-0	0-2-2	0	0	2	2	0	1	36
10 Fields	0-0	0-0	0-0	0-0-0	0	0	0	0	0	0	3
22 Channels	3-7	0-4	0-0	1-0-1	2	6	0	1	0	1	21
24 Duncan	2-2	0-0	0-3	1-2-3	3	4	2	0	0	2	28
32 Babington	0-1	0-1	0-0	0-0-0	2	0	2	0	0	0	8
41 Janusauskas	1-1	0-0	0-0	1-0-1	1	2	0	0	1	0	5
42 Roberson	0-1	0-0	0-0	0-0-0	1	0	0	0	0	0	2
TEAM			1-2-3								
Totals	25-60	3-18	11-22	17-17-34	17	64	11	11	2	9	225

FG 1st Half: 10-24 41.7 — 2nd Half: 12-30 40.0 — OT: 3-6 50.0 — Game: 41.7
3-Pt. FG 1st Half: 2-6 33.3 — 2nd Half: 0-8 0.0 — OT: 1-4 25.0 — Game: 16.7
FT: 1st Half: 4-10 40.0 — 2nd Half: 6-10 60.0 — OT: 1-2 50.0 — Game 50.0

Score by Periods	1st	2nd	OT	Total
Middle Tennessee	31	25	7	63
Austin Peay	26	30	8	64

Game 11 — FedEx Forum (14,525)

MIDDLE TENNESSEE 46
NO. 18 MEMPHIS 86

Dec. 23, 2006 - Memphis, Tenn.

MT (4-7)	FG	3FG	FT	REB	F	TP	A	T	B	S	MIN
24 Blue *	1-7	0-0	3-4	2-3-5	3	5	0	2	1	1	24
31 Yates *	5-9	0-2	2-2	0-0-0	2	12	0	2	0	0	28
44 Young *	1-3	0-0	1-4	1-1-2	2	3	0	0	0	0	16
05 Kanaskie *	0-8	0-5	2-2	1-2-3	2	2	8	1	0	1	39
11 Johnson *	1-6	0-1	0-0	0-0-0	1	2	0	1	0	0	24
04 O'Neil	2-4	0-0	0-0	1-0-1	2	4	1	2	0	0	17
21 Hair,	2-2	0-0	0-1	0-1-1	1	4	1	0	0	0	9
22 Avery	3-5	1-1	0-2	1-3-4	2	7	0	3	0	2	14
45 Hudson	3-11	0-0	1-4	1-4-5	1	7	2	0	1	1	29
TEAM				0-3-3							
Totals	18-55	1-9	9-19	7-17-24	16	46	12	11	2	5	200

FG 1st Half: 12-26 32.7 — 2nd Half: 6-29 20.7 — Game: 32.7
3-Pt. FG 1st Half: 1-9 11.1 — 2nd Half: 1=6 16.7 — Game: 11.1
FT: 1st Half: 4-12 33.3 — 2nd Half: 5-7 71.4 — Game 47.4

UM (9-3)	FG	3FG	FT	REB	F	TP	A	T	B	S	MIN
02 DOZIER *	4-8	0-0	3-4	0-6-6	4	11	1	1	1	0	27
32 DORSEY *	1-1	0-0	0-0	2-5-7	2	2	0	1	4	1	21
01 KEMP *	4-8	3-7	0-0	1-5-6	0	11	9	1	0	1	32
12 ANDERSON *	2-4	1-2	2-3	1-0-1	1	7	7	2	0	0	25
14 DOUGLAS-ROB. *	5-6	2-3	1-2	1-2-3	2	13	3	3	0	3	21
00 WADE	0-0	0-0	2-2	0-0-0	0	2	0	0	0	0	1
03 WILLIS	0-2	0-2	0-0	0-2-2	0	0	0	0	1	0	8
04 NILES	0-1	0-0	0-0	0-2-2	0	0	0	2	0	0	7
05 HUNT	6-10	2-6	2-2	1-1-2	1	16	0	2	0	1	24
20 MACK	6-10	4-7	2-3	2-3-5	4	18	0	0	0	1	19
42 COOPER	3-6	0-0	0-0	0-6-6	2	6	0	0	1	1	13
55 MCGRADY	0-0	0-0	0-0	0-1-1	0	0	0	0	0	0	2
TEAM				0-2-2							
Totals	31-56	12-27	12-16	8-35-43	16	86	20	12	7	8	200

FG 1st Half: 18-29 62.1 — 2nd Half: 13-27 .481 — Game: 55.4
3-Pt. FG 1st Half: 9-15 60.0 — 2nd Half: 3-12 25.0 — Game: 44.4
FT: 1st Half: 6-9 66.7 — 2nd Half: 6-7 85.7 — Game 75.0

Score by Periods	1st	2nd	Total
Middle Tennessee	28	18	46
Memphis	51	35	86

Game 12 — Murphy Center (4,828)

WESTERN KENTUCKY 73
MIDDLE TENNESSEE 64

Dec. 28, 2006 - Murfreesboro, Tenn.

WKU (10-4, 2-1)	FG	3FG	FT	REB	F	TP	A	T	B	S	MIN
33 Emerson *	0-1	0-0	0-0	1-3-4	1	0	1	2	0	0	20
40 Evans *	1-2	0-0	2-2	2-1-3	2	4	0	2	0	0	15
03 Brazelton *	4-7	1-2	5-6	0-0-0	4	14	0	2	0	0	24
05 Rogers *	1-5	0-3	0-0	0-0-0	3	2	0	1	0	1	20
32 Lee *	6-11	1-2	4-5	0-1-1	3	17	2	1	3	3	32
01 Gabou	0-0	0-0	0-0	0-0-0	0	0	0	2	0	0	3
04 Slaughter	1-3	0-0	2-2	0-4-4	2	4	1	2	0	1	23
20 Mendez-Valdez	6-8	4-5	2-2	0-0-0	3	18	5	0	0	0	19
21 Siakam	4-4	0-0	0-0	0-2-2	2	8	0	1	0	0	17
30 Jointer	1-3	1-1	3-4	3-5-8	1	6	1	1	0	0	27
TEAM				1-3-4							
Totals	24-44	7-13	18-21	7-19-26	21	73	10	14	3	5	200

FG 1st Half: 13-23 56.5 — 2nd Half: 11-21 52.4 — Game: 54.5
3-Pt. FG 1st Half: 2-5 .400 — 2nd Half: 5-8 62.5 — Game: 53.8
FT: 1st Half: 3-3 1.000 — 2nd Half: 15-18 83.3 — Game 85.7

MT (4-8, 0-2)	FG	3FG	FT	REB	F	TP	A	T	B	S	MIN
24 Blue *	7-10	0-0	1-2	2-2-4	3	15	1	2	0	0	31
31 Yates *	4-9	0-2	5-7	1-2-3	4	13	0	0	0	0	26
45 Hudson *	1-4	0-0	2-2	0-1-1	2	4	1	2	0	0	17
04 O'Neil *	0-1	0-0	0-0	0-2-2	1	0	1	4	0	2	23
05 Kanaskie *	2-7	1-5	2-2	1-2-3	4	7	6	1	0	0	37
11 Johnson	2-6	1-4	9-10	0-3-3	1	14	2	0	0	1	28
15 Vogelsberg	0-0	0-0	0-0	0-0-0	0	0	0	0	0	0	3
21 Hair	0-0	0-0	0-1	0-0-0	1	0	0	0	0	0	1
22 Avery	1-2	0-0	0-0	0-0-0	4	2	0	0	0	0	12
44 Young	3-3	0-0	3-4	2-1-3	0	9	1	1	0	0	22
TEAM				0-2-2				1			
Totals	20-42	2-11	22-28	6-15-21	20	64	12	11	0	3	200

FG 1st Half: 9-20 45.0 — 2nd Half: 11-22 50.0 — Game: 47.6
3-Pt. FG 1st Half: 0-4 0.00 — 2nd Half: 2-7 28.6 — Game: 18.2
FT: 1st Half: 6-9 66.7 — 2nd Half: 16-19 84.2 — Game: 78.6

Score by Periods	1st	2nd	Total
Western Kentucky	31	42	73
Middle Tennessee	24	40	64

Game 13 — Pharmed Arena (551)

MIDDLE TENNESSEE 60
FLORIDA INTERNATIONAL 46

Dec. 31, 2006 - Miami, Fla.

MT (5-8, 1-2 SBC)	FG	3FG	FT	REB	F	TP	A	T	B	S	MIN
05 Kanaskie *	3-9	1-5	6-6	0-3-3	2	13	8	4	0	2	38
11 Johnson *	1-5	0-1	3-3	0-4-4	2	5	4	4	0	0	26
24 Blue *	5-10	0-0	0-1	3-4-7	3	10	1	3	2	0	29
31 Yates *	6-10	1-1	0-1	0-4-4	5	13	0	2	1	1	20
44 Young *	2-4	0-0	0-0	3-6-9	4	4	0	0	1	0	27
04 O'Neil	2-4	0-1	0-0	0-2-2	3	4	0	2	0	0	23
21 Hair	0-0	0-0	0-0	0-0-0	1	0	0	0	0	0	2
22 Avery	3-5	3-4	0-0	0-3-3	3	9	0	2	0	0	23
45 Hudson	1-2	0-0	0-1	0-2-2	3	2	0	1	2	0	12
TEAM				2-4-6							
Totals	23-49	5-12	9-12	8-32-40	26	60	13	18	6	3	200

FG 1st Half: 11-29 37.9 — 2nd Half: 12-20 60.0 — Game: 46.9
3-Pt. FG 1st Half: 3-7 42.9 — 2nd Half: 2-5 40.0 — Game: 41.7
FT 1st Half: 1-1 100.0 — 2nd Half: 8-11 72.7 — Game: 75.0

FIU (6-7, 1-2 SBC)	FG	3FG	FT	REB	F	TP	A	T	B	S	MIN
00 Fuller *	2-14	1-3	1-3	2-8-10	3	6	0	3	0	3	39
02 Galindo *	3-16	1-6	4-6	5-2-7	1	11	0	1	1	3	33
03 James *	1-1	1-1	0-0	0-0-0	1	3	0	2	0	2	8
20 Villegas *	3-9	0-4	4-5	4-2-6	1	10	0	1	0	0	36
34 Bright *	0-0	0-0	0-0	0-1-1	0	0	0	0	0	0	4
05 Lora	0-5	0-3	3-5	1-2-3	4	3	2	4	0	1	23
11 Nsangou	1-1	0-0	1-4	0-0-0	0	3	1	0	0	0	9
13 Essola	2-4	0-0	3-4	1-2-3	2	7	0	0	1	1	18
30 Gacesa	1-2	0-0	1-3	0-1-1	2	3	0	0	0	0	19
33 Larson,	0-1	0-0	0-2	0-1-1	2	0	1	0	0	1	11
TEAM				2-2-4							
Totals	13-53	3-17	17-32	15-21-36	16	46	4	11	2	11	200

FG 1st Half: 6-31 19.4 — 2nd Half: 7-22 31.8 — Game: 24.5
3-Pt. FG 1st Half: 0-9 0.0 — 2nd Half: 3-8 37.5 — Game: 17.6
FT 1st Half: 3-10 30.0 — 2nd Half: 14-22 63.6 — Game: 53.1

Score by Periods	1st	2nd	Total
Middle Tennessee	26	34	60
Florida International	15	31	46

Game 14 — Mitchell Center (2,056)

MIDDLE TENNESSEE 59
SOUTH ALABAMA 51

Jan. 2, 2007 - Mobile, Ala.

MT (6-8, 2-2 SBC)	FG	3FG	FT	REB	F	TP	A	T	B	S	MIN
24 Blue *	2-5	0-0	0-0	1-9-10	1	4	1	3	2	0	30
31 Yates *	6-9	0-3	0-0	2-3-5	1	12	0	2	0	0	31
04 O'Neil *	3-7	0-2	2-2	1-4-5	2	8	1	0	0	1	26
05 Kanaskie *	2-9	1-4	7-7	0-7-7	3	12	4	6	0	0	38
11 Johnson	2-7	2-4	3-4	1-5-6	4	9	3	2	0	1	28
22 Avery	0-1	0-1	0-0	0-0-0	0	0	1	1	0	0	6
44 Young	5-8	0-0	0-0	3-3-6	1	10	1	2	0	0	31
45 Hudson	2-2	0-0	0-0	0-1-1	3	4	0	1	0	0	10
TEAM				2-1-3							
Totals	22-48	3-14	12-13	10-33-43	15	59	11	17	2	2	200

FG 1st Half: 12-26 46.2 — 2nd Half: 10-22 45.5 — Game: 45.8
3-Pt. FG 1st Half: 3-10 30.0 — 2nd Half: 0-4 0.00 — Game: 21.4
FT: 1st Half: 0-0 0.00 — 2nd Half: 12-13 92.3 — Game: 92.3

USA (7-7, 1-2 SBC)	FG	3FG	FT	REB	F	TP	A	T	B	S	MIN
13 Buboltz *	4-7	4-6	0-0	0-0-0	5	12	0	2	0	0	27
25 Little *	3-9	0-0	1-2	4-5-9	1	7	1	1	0	0	29
05 Merritt *	1-6	0-2	0-1	0-1-1	1	2	8	2	0	1	30
10 Bennett *	1-6	0-3	0-2	0-2-2	1	2	1	2	0	4	29
11 Smith *	3-9	0-4	0-0	0-1-1	3	6	3	0	0	3	31
01 Davis	1-3	0-0	2-3	1-1-2	3	4	0	0	2	0	11
04 Grigsby	3-6	1-3	0-1	0-2-2	0	7	0	0	0	0	13
14 Cowherd	3-7	3-7	0-0	1-0-1	1	9	1	0	0	3	20
24 Hooks	1-2	0-0	0-0	0-1-1	2	2	0	0	0	0	10
TEAM				0-3-3							
Totals	20-55	8-25	3-9	6-16-22	17	51	14	7	2	11	200

FG 1st Half: 9-25 36.0 — 2nd Half: 11-30 36.7 — Game: 36.4
3-Pt. FG 1st Half: 3-11 27.3 — 2nd Half: 5-14 35.7 — Game: 32.0
FT: 1st Half: 2-3 66.7 — 2nd Half: 1-6 16.7 — Game: 33.3

Score by Periods	1st	2nd	Total
Middle Tennessee	27	32	59
South Alabama	23	28	51

Game 15 — Murphy Center (3,978)

TROY 71
MIDDLE TENNESSEE 57

Jan. 6, 2007 - Murfreesboro, Tenn.

TROY (7-9, 2-3 SBC)	FG	3FG	FT	REB	F	TP	A	T	B	S	MIN
14 Sharp *	2-9	0-2	0-0	1-1-2	1	4	0	1	2	2	30
15 Bassett *	5-11	0-3	2-4	0-2-2	0	12	3	3	0	2	31
23 Ramsey *	5-9	4-8	0-0	0-3-3	3	14	1	2	0	1	20
42 Chaney *	3-6	1-1	8-10	2-4-6	2	15	0	1	1	2	27
44 Jackson *	4-7	0-0	2-2	4-6-10	2	10	1	4	0	0	30
03 Odem	1-3	0-0	0-0	0-2-2	0	2	1	1	0	0	19
11 Jonus	4-7	4-6	0-0	1-6-7	2	12	1	2	0	0	23
24 Jennings	0-1	0-1	2-2	0-1-1	0	2	0	0	0	0	20
TEAM				3-4-7							
Totals	24-53	9-21	14-18	11-29-40	10	71	7	14	3	7	200

FG 1st Half: 11-29 37.9 — 2nd Half: 13-24 54.2 — Game: 45.3
3-Pt. FG 1st Half: 1-9 11.1 — 2nd Half: 8-12 66.7 — Game: 42.9
FT: 1st Half: 4-5 80.0 — 2nd Half: 10-13 76.9 — Game: 77.8

MT (6-9, 2-3 SBC)	FG	3FG	FT	REB	F	TP	A	T	B	S	MIN
04 O'Neil *	2-9	2-5	0-0	0-1-1	1	6	1	1	0	0	33
05 Kanaskie *	5-11	5-9	2-2	1-1-2	2	17	8	5	1	1	35
11 Johnson *	1-8	1-7	2-2	0-2-2	1	5	5	2	0	1	30
24 Blue *	4-9	1-1	0-0	2-6-8	1	9	1	2	1	1	26
31 Yates *	5-10	1-1	0-0	0-3-3	4	11	0	0	1	2	26
22 Avery	0-2	0-2	0-0	0-2-2	3	0	0	1	0	0	13
44 Young	2-5	0-0	0-0	1-1-2	3	4	0	0	0	0	23
45 Hudson	2-3	0-0	1-1	1-2-3	1	5	0	1	0	0	14
TEAM				2-1-3							
Totals	21-57	10-25	5-5	7-19-26	16	57	15	12	3	5	200

FG 1st Half: 12-30 40.0 — 2nd Half: 9-27 33.3 — Game: 36.8
3-Pt. FG 1st Half: 7-15 46.7 — 2nd Half: 3-10 30.0 — Game: 40.0
FT: 1st Half: 2-2 1.000 — 2nd Half: 3-3 1.000 — Game: 100.0

Score by Periods	1st	2nd	Total
Troy	27	44	71
Middle Tennessee	33	24	57

Game 16 — FAU Arena (1,004)

MIDDLE TENNESSEE 72
FLA. ATLANTIC 68

Jan. 10, 2007 - Boca Raton, Fla.

MT (7-9, 3-3 SBC)	FG	3FG	FT	REB	F	TP	A	T	B	S	MIN
04 O'Neil *	3-5	0-0	0-0	0-2-2	4	6	1	0	0	2	31
44 Young *	6-6	0-0	1-2	0-5-5	2	13	0	1	2	0	35
45 Hudson *	4-4	0-0	2-4	0-4-4	4	10	0	0	0	0	17
05 Kanaskie *	5-9	2-3	7-8	0-5-5	3	19	12	3	1	1	38
11 Johnson *	2-5	1-3	7-8	0-0-0	4	12	2	6	0	1	25
21 Hair	0-1	0-0	0-0	0-0-0	1	0	0	0	0	0	2
22 Avery	0-0	0-0	0-0	0-0-0	0	0	0	0	0	0	1
24 Blue	3-5	0-0	0-0	0-3-3	2	6	0	3	0	0	24
31 Yates	3-7	0-0	0-1	1-2-3	4	6	0	2	0	0	27
TEAM				2-2-4				1			
Totals	26-42	3-6	17-23	3-23-26	24	72	15	16	3	4	200

FG 1st Half: 11-20 61.9 — 2nd Half: 11-27 68.2 — Game: 61.9
3-Pt. FG 1st Half: 2-4 50.0 — 2nd Half: 1-2 50.0 — Game: 50.0
FT: 1st Half: 5-10 50.0 — 2nd Half: 12-13 92.3 — Game: 73.9

FAU (7-9, 3-3 SBC)	FG	3FG	FT	REB	F	TP	A	T	B	S	MIN
00 Simmons *	0-4	0-2	2-2	1-2-3	3	2	1	1	0	0	22
32 Monroe *	5-11	0-0	7-13	4-3-7	1	17	3	1	0	2	30
02 Rice *	4-10	3-7	4-6	3-1-4	4	15	2	4	0	0	34
10 Holley *	1-4	1-2	0-0	0-0-0	2	3	1	2	0	0	19
30 Crews *	2-3	1-2	0-2	0-0-0	4	5	4	1	0	1	23
01 Cuka	0-0	0-0	0-0	0-0-0	0	0	0	0	0	0	3
04 Alarcon	1-1	1-1	0-0	0-0-0	0	3	0	0	0	0	9
11 Kone	0-2	0-0	0-2	1-2-3	3	0	0	2	0	1	9
21 Parmer	4-9	1-4	3-4	2-6-8	1	12	1	1	1	0	24
25 Graham	4-9	0-3	3-4	1-3-4	3	11	1	0	0	1	27
Team				3-1-4							
Totals	21-53	7-21	19-33	15-18-33	21	68	13	12	1	5	200

FG 1st Half: 10-26 38.5 — 2nd Half: 11-27 .407 — Game: 39.6
3-Pt. FG 1st Half: 3-9 33.3 — 2nd Half: 4-12 33.3 — Game: 33.3
FT: 1st Half: 9-11 81.8 — 2nd Half: 10-22 45.5 — Game: 57.6

Score by Periods	1st	2nd	Total
Middle Tennessee	29	43	72
Florida Atlantic	32	36	68

Game 17 — Human Performance Center (380)

MIDDLE TENNESSEE 76
NEW ORLEANS 67

Jan. 13, 2007 - New Orleans, La.

MT (8-9, 4-3 SBC)	FG	3FG	FT	REB	F	TP	A	T	B	S	MIN
04 O'Neil *	4-9	1-2	1-2	0-2-2	2	10	3	2	0	0	40
05 Kanaskie *	3-4	3-4	4-8	0-4-4	4	13	2	2	0	1	39
11 Johnson *	0-3	0-1	2-2	1-1-2	5	2	1	1	0	0	21
44 Young *	6-11	0-0	0-0	2-2-4	0	12	1	1	1	0	35
45 Hudson *	3-6	0-0	1-2	4-4-8	3	7	2	2	1	0	13
21 Hair	0-1	0-0	2-2	0-0-0	0	2	0	0	0	0	7
22 Avery	0-0	0-0	0-0	0-1-1	2	0	1	1	0	0	3
24 Blue	4-8	0-1	1-2	0-2-2	2	9	0	0	1	0	19
31 Yates	3-8	0-0	15-16	2-5-7	2	21	1	4	2	1	23
TEAM				4-5-9							
Totals	23-50	4-8	26-34	13-26-39	20	76	11	13	5	2	200
FG	**1st Half: 11-21 52.4**				**2nd Half: 12-29 41.4**					**Game: 46.0**	
3-Pt. FG	**1st Half: 2-4 50.0**				**2nd Half: 2-4 50.0**					**Game: 50.0**	
FT	**1st Half: 12-14 85.7**				**2nd Half: 14-20 70.0**					**Game: 76.5**	

UNO (8-10, 4-3)	FG	3FG	FT	REB	F	TP	A	T	B	S	MIN
01 McCalebb *	5-18	1-5	8-11	2-3-5	4	19	2	4	0	2	29
10 Parlow *	3-11	3-11	2-2	0-3-3	4	11	0	1	0	1	21
14 McNeilly *	5-11	4-5	7-7	0-3-3	2	21	5	2	0	0	40
22 Tillman *	2-3	0-0	2-2	0-4-4	4	6	2	1	6	0	22
44 Reynolds *	2-4	1-2	0-0	0-0-0	4	5	2	1	0	0	24
02 Driggs	0-2	0-2	0-0	0-0-0	1	0	0	0	0	2	15
23 Hipolito	1-1	0-0	0-0	1-0-1	0	2	0	0	0	1	8
30 Souleymane	0-1	0-0	1-2	1-2-3	4	1	0	0	2	1	21
32 Elias	1-1	0-0	0-0	0-1-1	2	2	0	1	1	0	20
Team				5-2-7							
Totals	19-52	9-25	20-24	9-18-27	25	67	11	10	9	7	200
FG	**1st Half: 9-25 36.0**				**2nd Half: 10-27 37.0**					**Game: 36.5**	
3-Pt. FG	**1st Half: 3-9 33.3**				**2nd Half: 6-16 37.5**					**Game: 36.0**	
FT	**1st Half: 10-11 90.9**				**2nd Half: 10-13 76.9**					**Game: 83.3**	

Score by Periods	1st	2nd	Total
Middle Tennessee	36	40	76
New Orleans	31	36	67

Game 18 — Murphy Center (3,605)

ARKANSAS STATE 54
MIDDLE TENNESSEE 51

Jan. 17, 2007 - Murfreesboro, Tenn.

ASU (10-10, 5-3)	FG	3FG	FT	REB	F	TP	A	T	B	S	MIN
02 Banks*	6-10	4-7	1-2	1-4-5	3	17	0	3	1	0	38
03 Jones*	1-3	0-2	2-3	0-3-3	0	4	2	3	0	1	29
11 Morgan*	0-2	0-0	0-2	0-3-3	2	0	1	2	0	2	17
40 Ajasin*	2-3	0-0	1-1	1-2-3	5	5	0	2	1	2	14
45 Wells*	6-14	2-2	2-2	1-6-7	2	16	1	3	2	2	34
10 Wedel	3-4	2-3	0-0	1-1-2	0	8	2	1	0	0	29
14 Banks	0-0	0-0	0-0	1-0-1	0	0	2	0	0	0	8
50 Little	0-1	0-0	0-0	0-0-0	0	0	0	0	0	0	3
52 Gant	2-5	0-0	0-0	1-3-4	3	4	2	2	0	1	28
Team				0-2-2				2			
Totals	20-42	8-14	6-10	6-24-30	15	54	10	18	4	8	200
FG	**1st Half: 9-21 42.9**				**2nd Half: 11-21 52.4**					**Game: 47.6**	
3-Pt. FG	**1st Half: 3-5 60.0**				**2nd Half: 5-9 55.6**					**Game: 57.1**	
FT	**1st Half: 3-3 1.000**				**2nd Half: 3-7 42.9**					**Game: 60.0**	

MT (8-10, 4-4)	FG	3FG	FT	REB	F	TP	A	T	B	S	MIN
04 O'Neil*	0-5	0-0	0-0	0-0-0	0	0	0	0	0	2	27
05 Kanaskie*	1-13	1-9	1-3	1-3-4	4	4	9	1	0	1	39
11 Johnson*	1-4	0-0	0-0	0-2-2	1	2	2	3	0	1	31
44 Young*	4-8	0-0	1-4	1-4-5	3	9	2	1	0	0	34
45 Hudson*	4-6	0-0	1-2	2-4-6	3	9	1	3	1	3	20
21 Hair	1-1	0-0	0-0	0-0-0	0	2	0	0	0	1	4
22 Avery	0-0	0-0	0-0	0-0-0	0	0	0	0	0	0	2
24 Blue	0-3	0-1	2-2	2-2-4	1	2	0	1	0	0	14
31 Yates	9-14	4-5	1-2	5-1-6	2	23	0	3	1	1	29
Team				2-3-5							
Totals	20-54	5-15	6-13	13-19-32	14	51	14	12	2	9	200
FG	**1st Half: 8-27 29.6**				**2nd Half: 12-27 44.4**					**Game: 37.0**	
3-Pt. FG	**1st Half: 3-9 33.3**				**2nd Half: 2-6 33.3**					**Game: 33.3**	
FT	**1st Half: 4-8 50.0**				**2nd Half: 2-5 40.0**					**Game: 46.2**	

Score by Periods	1st	2nd	Total
Arkansas State	24	30	54
Middle Tennessee	23	28	51

Game 19 — Stephens Center (4,108)

MIDDLE TENNESSEE 61
UALR 60

Jan. 20, 2007 - Little Rock, Ark.

MT (9-10, 5-4)	FG	3FG	FT	REB	F	TP	A	T	B	S	MIN
04 O'Neil *	5-8	1-2	0-0	0-1-1	5	11	1	0	0	0	33
05 Kanaskie *	2-6	2-4	2-5	0-3-3	3	8	6	5	0	0	32
21 Hair *	0-1	0-1	0-0	0-0-0	2	0	0	1	0	0	7
31 Yates *	7-9	1-2	0-0	2-4-6	4	15	1	3	1	1	36
45 Hudson *	5-8	0-0	0-0	2-2-4	3	10	0	0	0	1	23
11 Johnson	1-8	1-3	1-2	0-1-1	1	4	4	0	0	0	21
24 Blue	3-6	0-0	1-1	1-4-5	1	7	1	0	1	0	15
44 Young	3-5	0-0	0-0	2-4-6	2	6	2	0	1	0	33
TEAM				1-1-2							
Totals	26-51	5-12	4-8	8-20-28	21	61	15	9	3	3	200
FG	**1st Half: 14-26 53.8**				**2nd Half: 12-25 48.0**					**Game: 51.0**	
3-Pt. FG	**1st Half: 3-6 50.0**				**2nd Half: 2-6 33.3**					**Game: 41.7**	
FT	**1st Half: 1-2 50.0**				**2nd Half: 3-6 50.0**					**Game: 50.0**	

UALR (9-12, 4-6)	FG	3FG	FT	REB	F	TP	A	T	B	S	MIN
01 Eggins *	6-14	2-6	3-6	2-2-4	0	17	6	0	0	1	32
23 Malone *	1-4	0-0	0-0	0-2-2	0	2	1	3	0	2	26
24 Jones-Jennings *	6-9	0-0	3-7	4-9-13	0	15	2	1	3	1	34
03 Moore *	1-4	0-1	1-2	1-2-3	2	3	5	3	0	0	27
10 Akins *	5-8	3-5	0-0	1-0-1	2	13	0	0	0	0	32
05 Harding	0-2	0-1	0-1	0-0-0	2	0	3	2	0	1	13
13 Moss	2-2	0-0	0-0	0-1-1	1	4	0	1	0	0	11
14 Johnson	0-1	0-1	0-0	0-0-0	0	0	0	0	0	0	5
34 Ray	1-4	0-0	2-5	2-1-3	3	4	0	0	1	0	15
42 Nichols	1-1	0-0	0-0	0-1-1	0	2	0	0	0	0	5
Team				1-0-1				3			
Totals	23-49	5-14	9-21	11-18-29	10	60	17	13	4	5	200
FG	**1st Half: 11-23 47.8**				**2nd Half: 12-26 46.2**					**Game: 46.9**	
3-Pt. FG	**1st Half: 1-6 16.7**				**2nd Half: 4-8 50.0**					**Game: 35.7**	
FT	**1st Half: 2-4 50.0**				**2nd Half: 7-17 41.2**					**Game: 42.9**	

Score by Periods	1st	2nd	Total
Middle Tennessee	32	29	61
UALR	25	35	60

Game 20 — Super Pit (1,323)

MIDDLE TENNESSEE 53
NORTH TEXAS 66

Jan. 25, 2007 - Denton, Texas

MT (9-11, 5-5)	FG	3FG	FT	REB	F	TP	A	T	B	S	MIN
31 Yates *	1-4	0-1	1-1	0-1-1	5	3	0	0	1	0	18
44 Young *	0-5	0-0	2-6	4-1-5	3	2	0	2	0	0	25
45 Hudson *	1-2	0-0	1-4	1-3-4	5	3	0	1	0	0	14
05 Kanaskie *	4-12	2-6	4-4	0-4-4	2	14	2	2	0	1	39
11 Johnson *	4-10	2-4	0-0	1-3-4	2	10	4	3	0	1	35
04 O'Neil	0-2	0-2	0-0	0-2-2	4	0	2	3	0	0	20
21 Hair	2-3	0-0	1-2	2-1-3	3	5	0	1	0	0	9
22 Avery	0-1	0-0	0-0	0-1-1	2	0	1	0	0	0	15
24 Blue	7-12	0-0	2-2	1-4-5	0	16	0	3	2	1	25
TEAM				2-6-8							
Totals	19-51	4-13	11-19	11-26-37	26	53	9	15	3	3	200
FG	**1st Half: 7-24 29.2**				**2nd Half: 12-27 44.4**					**Game: 37.3**	
3-Pt. FG	**1st Half: 1-4 25.0**				**2nd Half: 3-9 33.3**					**Game: 30.8**	
FT	**1st Half: 7-9 77.8**				**2nd Half: 4-10 40.0**					**Game: 57.9**	

UNT (14-6, 5-4)	FG	3FG	FT	REB	F	TP	A	T	B	S	MIN
32 Williams *	4-8	0-0	1-1	0-3-3	4	9	2	2	1	0	17
33 Watson *	6-11	5-10	4-6	1-2-3	3	21	1	2	0	1	28
02 Wooden *	2-4	0-0	3-5	2-3-5	3	7	3	3	0	0	25
01 Bell *	1-6	0-2	0-0	0-1-1	1	2	1	1	0	1	30
12 Davis *	3-7	2-3	1-2	1-2-3	0	9	0	1	0	0	27
11 Sturns	2-3	1-2	5-8	0-2-2	1	10	3	1	0	3	15
13 Young	0-1	0-1	2-2	0-8-8	3	2	0	0	0	0	20
21 Stewart	0-3	0-0	2-3	0-2-2	3	2	0	0	2	0	27
34 Howerton	1-2	0-0	2-5	1-1-2	2	4	0	0	0	0	11
TEAM				2-1-3							
Totals	19-45	8-18	20-32	7-25-32	20	66	10	10	3	5	200
FG	**1st Half: 9-24 37.5**				**2nd Half: 10-21 47.6**					**Game: 42.2**	
3-Pt. FG	**1st Half: 3-8 37.5**				**2nd Half: 5-10 50.0**					**Game: 44.4**	
FT	**1st Half: 6-10 60.0**				**2nd Half: 14-22 63.6**					**Game: 62.5**	

Score by Periods	1st	2nd	Total
Middle Tennessee	22	31	53
North Texas	27	39	66

2006-07 Blue Raider Basketball

Game 21 — Murphy Center (4,982)

LOUISIANA-LAFAYETTE 59
MIDDLE TENNESSEE 71

Jan. 27, 2007 - Murfreesboro, Tenn.

ULL (5-17, 3-9 SBC)	FG	3FG	FT	REB	F	TP	A	T	B	S	MIN
03 Millsap *	4-13	1-2	4-7	1-6-7	2	13	0	2	1	1	30
22 Mouton *	5-12	2-4	2-3	2-6-8	2	14	0	2	0	2	33
25 Dees *	2-2	1-1	1-1	0-1-1	0	6	0	0	0	0	8
33 Gray *	2-3	1-1	2-5	0-3-3	3	7	5	4	0	4	19
34 James *	0-0	0-0	0-0	0-1-1	4	0	0	0	0	0	11
01 Johnson	0-1	0-0	0-0	0-0-0	0	0	0	0	0	0	3
12 Lago	0-0	0-0	0-0	0-0-0	0	0	0	0	0	0	6
13 Williams	0-2	0-0	2-4	1-0-1	1	2	1	1	0	1	14
21 Dees	4-11	0-1	0-0	0-3-3	0	8	0	0	0	0	36
31 Hebert	0-0	0-0	0-0	0-0-0	1	0	0	0	0	0	7
42 Wallace	3-5	0-0	3-4	1-0-1	4	9	0	2	1	1	17
45 Hart	0-1	0-0	0-1	1-3-4	4	0	0	0	1	0	16
TEAM				1-2-3							
Totals	20-50	5-9	14-25	7-25-32	21	59	6	11	3	9	200

FG 1st Half: 10-28 35.7 — 2nd Half: 10-22 45.5 — Game: 40.0
3-Pt. FG 1st Half: 2-4 50.0 — 2nd Half: 3-5 60.0 — Game: 55.6
FT 1st Half: 4-7 57.1 — 2nd Half: 10-18 55.6 — Game: 56.0

MT (10-11, 6-5)	FG	3FG	FT	REB	F	TP	A	T	B	S	MIN
04 O'Neil *	6-9	2-2	3-5	0-1-1	0	17	0	1	0	1	34
05 Kanaskie *	6-9	4-6	2-3	1-1-2	4	18	13	2	0	0	38
22 Avery *	1-3	1-2	0-0	0-5-5	1	3	0	1	1	1	17
24 Blue *	0-3	0-0	2-4	1-5-6	5	2	1	4	0	1	21
44 Young *	3-6	0-0	4-8	2-7-9	3	10	2	1	2	1	33
11 Johnson	2-3	0-1	0-0	0-0-0	1	4	2	1	0	1	11
21 Hair	0-1	0-0	0-0	0-1-1	4	0	0	1	0	0	2
31 Yates	5-12	1-2	2-2	0-3-3	1	13	0	1	0	0	28
45 Hudson	2-3	0-0	0-0	1-3-4	3	4	0	1	1	0	16
TEAM				0-3-3							
Totals	25-49	8-13	13-22	5-29-34	22	71	18	13	4	5	200

FG 1st Half: 11-26 42.3 — 2nd Half: 14-23 60.9 — Game: 51.0
3-Pt. FG 1st Half: 4-8 50.0 — 2nd Half: 4-5 80.0 — Game: 61.5
FT 1st Half: 1-4 25.0 — 2nd Half: 12-18 66.7 — Game: 59.1

Score by Periods	1st	2nd	Total
Louisiana-Lafayette	26	33	59
Middle Tennessee	27	44	71

Game 22 — Frost Center (1,434)

MIDDLE TENNESSEE 57
SOUTH DAKOTA ST. 56

Jan. 29, 2007 - Brookings, S.D.

MT (11-11)	FG	3FG	FT	REB	F	TP	A	T	B	S	MIN
04 O'Neil *	1-3	0-2	0-0	1-1-2	3	2	3	2	0	1	23
05 Kanaskie *	2-11	1-6	1-1	1-4-5	4	6	9	2	0	0	34
22 Avery *	1-1	0-0	0-0	0-0-0	1	2	0	1	0	0	17
44 Young *	4-5	0-0	0-0	0-2-2	3	8	1	1	0	0	29
45 Hudson *	4-6	0-0	3-3	2-3-5	2	11	0	2	0	0	17
11 Johnson	2-3	1-2	0-0	0-3-3	3	5	0	4	0	0	21
21 Hair	1-3	0-1	0-0	0-1-1	0	2	0	0	0	0	6
24 Blue	3-6	0-0	1-1	0-6-6	4	7	1	2	0	0	22
31 Yates	5-6	1-2	3-4	3-1-4	2	14	0	2	0	0	31
TEAM				1-1-2							
Totals	23-44	3-13	8-9	8-22-30	22	57	14	16	0	1	200

FG 1st Half: 13-23 56.5 — 2nd Half: 10-21 47.6 — Game: 52.3
3-Pt. FG 1st Half: 1-5 20.0 — 2nd Half: 2-8 25.0 — Game: 23.1
FT 1st Half: 2-3 66.7 — 2nd Half: 6-6 100.0 — Game: 88.9

SDSU (5-16)	FG	3FG	FT	REB	F	TP	A	T	B	S	MIN
33 Williams *	2-9	0-1	5-8	2-7-9	1	9	0	4	0	0	35
54 Loney *	3-5	0-0	4-4	1-1-2	4	10	0	2	0	1	36
10 Frias *	5-7	0-0	5-5	2-2-4	1	15	1	1	0	2	27
20 Callahan *	2-5	0-1	0-0	1-3-4	1	4	1	0	0	0	35
24 Cadwell *	2-10	0-3	6-9	0-0-0	1	10	2	1	0	2	38
03 Mackenzie	1-1	1-1	0-1	0-0-0	0	3	0	1	0	0	7
22 Kleinjan	2-2	1-1	0-0	0-0-0	1	5	0	0	0	1	13
30 Yackley	0-1	0-1	0-0	0-0-0	2	0	0	0	0	0	3
42 Bassett	0-2	0-0	0-1	0-0-0	1	0	0	0	0	0	6
TEAM				1-2-3							
Totals	17-42	2-8	20-28	7-15-22	12	56	4	9	0	6	200

FG 1st Half: 9-21 42.9 — 2nd Half: 8-21 38.1 — Game: 40.5
3-Pt. FG 1st Half: 2-4 50.0 — 2nd Half: 0-4 0.00 — Game: 25.0
FT 1st Half: 11-14 78.6 — 2nd Half: 9-14 64.3 — Game: 71.4

Score by Periods	1st	2nd	Total
Middle Tennessee	29	28	57
South Dakota State	31	25	56

Game 23 — Murphy Center (4,512)

DENVER 49
MIDDLE TENNESSEE 75

Feb. 1, 2007 - Murfreesboro, Tenn.

DU (3-19, 2-10)	FG	3FG	FT	REB	F	TP	A	T	B	S	MIN
01 Walker *	2-8	1-3	4-4	0-2-2	1	9	1	3	0	1	33
05 Bullock *	3-11	1-2	1-1	0-2-2	0	8	2	2	1	0	36
10 Porch *	4-12	0-2	1-2	2-5-7	2	9	1	0	0	0	31
12 Tanner *	2-3	0-0	1-2	1-2-3	1	5	0	0	0	1	28
20 Cox *	1-4	1-3	0-1	0-5-5	0	3	3	2	0	1	34
00 Timms	0-0	0-0	0-0	0-0-0	2	0	0	1	0	0	7
15 Jackson	1-5	1-2	5-5	1-1-2	0	8	1	2	0	0	15
21 Giometti	0-1	0-0	0-0	0-0-0	0	0	0	0	1	0	2
24 Rohnert	2-2	1-1	2-3	0-1-1	4	7	0	0	1	1	14
TEAM				0-3-3							
Totals	15-46	5-13	14-18	4-21-25	10	49	8	10	3	4	200

FG 1st Half: 11-24 45.8 — 2nd Half: 4-22 18.2 — Game: 32.6
3-Pt. FG 1st Half: 4-7 55.1 — 2nd Half: 1-6 16.7 — Game: 38.5
FT 1st Half: 6-9 66.7 — 2nd Half: 8-9 88.9 — Game: 77.8

MT (12-11, 7-5)	FG	3FG	FT	REB	F	TP	A	T	B	S	MIN
04 O'Neil *	1-6	0-2	0-0	1-5-6	0	2	2	0	0	0	35
05 Kanaskie *	4-7	2-5	1-1	0-3-3	4	11	4	2	0	0	24
22 Avery *	2-9	2-4	0-0	0-1-1	2	6	1	0	0	1	26
44 Young *	6-9	0-0	1-1	1-4-5	1	13	1	0	2	0	26
45 Hudson *	4-6	0-0	2-2	3-7-10	3	10	0	2	0	0	22
03 Hopson	0-2	0-1	0-0	0-0-0	0	0	0	0	0	0	2
11 Johnson	4-6	1-2	0-0	0-1-1	3	9	5	1	0	1	24
21 Hair	3-3	1-1	0-0	0-4-4	2	7	0	1	0	0	8
24 Blue	4-7	1-2	2-3	1-1-2	0	11	1	1	0	0	16
31 Yates	3-5	0-1	0-0	0-3-3	1	6	1	0	1	1	17
TEAM				2-1-3				1			
Totals	31-60	7-18	6-7	8-30-38	16	75	15	8	3	3	200

FG 1st Half: 15-31 48.4 — 2nd Half: 16-29 55.2 — Game: 51.7
3-Pt. FG 1st Half: 1-8 12.5 — 2nd Half: 6-10 60.0 — Game: 38.9
FT 1st Half: 3-3 1.000 — 2nd Half: 3-4 75.0 — Game: 85.7

Score by Periods	1st	2nd	Total
Denver	32	17	49
Middle Tennessee	34	41	75

Game 24 — Murphy Center (4,598)

SOUTH ALABAMA 61
MIDDLE TENNESSEE 38

Feb. 3, 2007 - Murfreesboro, Tenn.

USA (17-7, 11-2)	FG	3FG	FT	REB	F	TP	A	T	B	S	MIN
05 Merritt *	3-8	1-3	4-6	0-1-1	0	11	4	3	0	1	27
10 Bennett *	1-7	0-4	2-2	0-3-3	1	4	3	1	0	5	32
11 Smith *	3-6	0-1	0-1	0-2-2	2	6	2	0	0	1	34
13 Buboltz *	4-7	3-5	0-0	1-0-1	2	11	0	2	0	2	22
32 Tabet *	0-1	0-0	0-0	0-1-1	1	0	0	1	0	0	9
01 Davis	0-3	0-0	1-2	2-0-2	1	1	1	1	0	0	18
02 Taylor	1-1	1-1	0-0	0-0-0	0	3	0	0	0	0	1
04 Grigsby	0-1	0-0	0-0	0-0-0	0	0	0	0	0	0	2
14 Cowherd	1-4	0-3	0-0	1-1-2	3	2	2	0	0	1	21
20 Cloud	0-0	0-0	0-0	0-1-1	0	0	0	0	0	0	1
24 Hooks	0-1	0-1	0-0	0-0-0	0	0	0	0	0	0	4
25 Little	9-13	0-0	5-7	4-9-13	1	23	1	3	0	3	29
TEAM				1-5-6							
Totals	22-52	5-18	12-18	9-23-32	11	61	13	11	0	13	200

FG 1st Half: 11-29 37.9 — 2nd Half: 11-23 47.8 — Game: 42.3
3-Pt. FG 1st Half: 3-13 23.1 — 2nd Half: 2-5 40.0 — Game: 27.8
FT 1st Half: 2-3 66.7 — 2nd Half: 10-15 66.7 — Game: 66.7

MT (12-12, 7-6)	FG	3FG	FT	REB	F	TP	A	T	B	S	MIN
05 Kanaskie *	3-6	2-5	0-0	0-4-4	3	8	3	6	1	2	33
11 Johnson *	1-3	0-2	0-0	0-6-6	3	2	4	5	0	2	25
22 Avery *	0-4	0-4	0-0	0-0-0	2	0	0	1	0	0	24
44 Young *	2-5	0-0	0-0	3-4-7	0	4	2	1	0	0	23
45 Hudson *	5-6	0-0	0-0	0-3-3	3	10	0	2	0	2	27
03 Hopson	0-1	0-0	0-0	0-0-0	0	0	0	0	0	0	1
04 O'Neil	2-5	0-1	0-0	0-0-0	0	4	1	1	0	0	20
21 Hair	0-1	0-0	0-0	0-0-0	2	0	1	0	0	0	10
24 Blue	1-3	0-0	2-2	0-2-2	1	4	0	1	1	0	14
31 Yates	3-10	0-3	0-0	1-3-4	2	6	0	2	0	0	23
TEAM				0-2-2				1			
Totals	17-44	2-15	2-2	4-24-28	16	38	11	20	2	6	200

FG 1st Half: 12-24 50.0 — 2nd Half: 5-20 25.0 — Game: 38.6
3-Pt. FG 1st Half: 2-7 28.6 — 2nd Half: 0-8 0.0 — Game: 13.3
FT 1st Half: 2-2 1.000 — 2nd Half: 0-0 0.0 — Game: 100.0

Score by Periods	1st	2nd	Total
South Alabama	27	34	61
Middle Tennessee	28	10	38

4 Calvin O'Neil

Season/Career Highs

POINTS
Career: 17, vs. La.-Lafayette (01/27/07)
2006-07: 17, vs. La.-Lafayette (01/27/07)

REBOUNDS
Career: 8, 2X (last 11/20/06)
2006-07: 8, 2X (last 11/20/06)

FG MADE
Career: 6, vs. La.-Lafayette (01/27/07)
2006-07: 6, vs. La.-Lafayette (01/27/07)

FG ATTEMPTS
Career: 9, 2X (last 01/27/07)
2006-07: 9, 2X (last 01/27/07)

3-PT. FG MADE
Career: 2, 2X (last 01/27/07)
2006-07: 2. 2X (last 01/27/07)

3-PT. FG ATTEMPTS
Career: 5, vs. Troy (01/06/07)
2006-07: 5, vs. Troy (01/06/07)

FT MADE
Career: 5, 3X (last 11/13/06)
2006-07: 5, 2X (last 11/13/06)

FT ATTEMPTS
Career: 6, 3X (last 11/13/06)
2006-07: 6, 2X (last 11/13/06)

ASSISTS
Career: 4, 2X (last 11/20/06)
2006-07: 4, 2X (last 11/20/06)

STEALS
Career: 3, 2X (last 02/11/06)
2006-07: 2, 4X (last 01/17/07)

MINUTES PLAYED
Career: 40, at New Orleans (01/13/07)
2006-07: 40, at New Orleans (01/13/07)

MISCELLANEOUS	CAREER
Double Figure Scoring Games	6
Double Figure Rebound Games	0
Double-Doubles	0
Games Led MT in Scoring	1
Games Led MT in Rebounding	4
Games With 20+ Points	0

2006-07 Game-by-Game

	DATE	GS	MIN	FG-A	3FG-A	FT-A	O-D-T	PF	A	TO	BLK	S	PTS
at Tennessee	11/10/06	*	29	3-7	0-0	5-6	2-6-8	3	0	3	0	0	11
CUMBERLAND	11/13/06	*	36	4-8	1-3	5-6	2-4-6	2	1	1	0	0	14
vs Alabama	11/17/06	*	25	2-7	0-2	1-1	1-1-2	3	2	0	1	1	5
vs Toledo	11/18/06	*	34	3-8	0-1	1-4	1-2-3	4	4	3	0	0	7
vs C.Charleston	11/20/06	*	32	2-7	1-4	2-3	1-7-8	1	4	5	1	0	7
BELMONT	11/27/06	*	34	2-5	0-1	0-0	1-2-3	0	2	2	0	1	4
INDIANA ST.	11/30/06	*	21	2-4	1-1	2-4	0-3-3	4	1	2	0	2	7
TENNESSEE ST.	12/04/06	*	32	1-3	0-0	0-0	1-6-7	2	1	1	0	1	2
LA.-MONROE	12/17/06		32	1-7	0-2	1-1	0-2-2	3	3	1	1	1	3
at Austin Peay	12/20/06		28	4-6	0-0	0-0	1-4-5	1	0	3	0	0	8
at Memphis	12/23/06		17	2-4	0-0	0-0	1-0-1	2	1	2	0	0	4
WESTERN KY.	12/28/06	*	23	0-1	0-0	0-0	0-2-2	1	1	4	0	2	0
at FIU	12/31/06		23	2-4	0-1	0-0	0-2-2	3	0	2	0	0	4
at S. Alabama	01/02/07	*	26	3-7	0-2	2-2	1-4-5	2	1	0	0	1	8
TROY	01/06/07	*	33	2-9	2-5	0-0	0-1-1	1	1	1	0	0	6
at Fla. Atlantic	01/10/07	*	31	3-5	0-0	0-0	0-2-2	4	1	0	0	2	6
at New Orleans	01/13/07	*	40	4-9	1-2	1-2	0-2-2	2	3	2	0	0	10
ARKANSAS ST.	01/17/07	*	27	0-5	0-0	0-0	0-0-0	0	0	0	0	2	0
at UALR	01/20/07	*	33	5-8	1-2	0-0	0-1-1	5	1	0	0	0	11
at North Texas	01/25/07		20	0-2	0-2	0-0	0-2-2	4	2	3	0	0	0
La-LAFAYETTE	01/27/07	*	34	6-9	2-2	3-5	0-1-1	0	0	1	0	1	17
at S. Dakota St.	01/29/07	*	23	1-3	0-2	0-0	1-1-2	3	3	2	0	1	2
DENVER	02/01/07	*	35	1-6	0-2	0-0	1-5-6	0	2	0	0	0	2
S. ALABAMA	02/03/07		20	2-5	0-1	0-0	0-0-0	0	1	1	0	0	4
Totals		18	688	55-139	9-35	23-34	14-60-74	50	35	39	3	15	142

Improved play in second half of the season has been consistent with team's 8-4 record in last 12 games. ... Earned starts in 18 games, including nine of last 11 ... Established career highs for points with 17 and field goals made (6) vs. Louisiana-Lafayette (01/27/07) ... Had solid all-around game against Tennessee in the opener with 11 points and a team-high eight rebounds, which established a new career high ... Enjoyed a strong road trip against Florida International and South Alabama, where his point total wasn't as high; however, his presence on the perimeter keyed the Blue Raiders' defensive charge in each win ... Connected on two 3-point attempts against Troy (01/06/07), which set a new career high and also was his first 3-pointer since hitting his only attempt against Indiana State (11/30/06) ... Tied his career high for field goals made (4) and attempted (9) in the win at New Orleans ... Played career-high 40 minutes at New Orleans, where he produced his fourth career double-figure scoring game with 10 ... Netted sixth career double figure scoring game with career-high 17 vs. Louisiana-Lafayette.

Year	GP-GS	Min	Avg	FG-A	Pct	3FG-A	Pct	FT-A	Pct	Off-Def-Tot	Avg	PF-FO	A	TO	Blk	Stl	Pts	Avg
2005-06	21-1	217	10.3	15-50	.300	3-13	.231	11-18	.611	11-23-34	1.6	17-0	11	14	1	13	44	2.1
2006-07	24-18	688	28.7	55-139	.396	9-35	.257	23-34	.676	14-60-74	3.1	50-1	35	39	3	15	142	5.9
TOTAL	**45-19**	**905**	**20.1**	**70-189**	**.370**	**12-48**	**.250**	**34-52**	**.654**	**25-83-108**	**2.4**	**67-1**	**46**	**53**	**4**	**28**	**186**	**4.1**

5 Kevin Kanaskie

Season/Career Highs

POINTS
Career: 20, vs. La.-Monroe (12/17/06)
2006-07: 20, vs. La.-Monroe (12/17/06)

REBOUNDS
Career: 7, at South Alabama (01/02/07)
2006-07: 7, at South Alabama (01/02/07)

FG MADE
Career: 6, 3X (last 01/27/07)
2006-07: 6, 3X (last 01/27/07)

FG ATTEMPTS
Career: 13, 2X (01/17/07)
2006-07: 13, 2X (01/17/07)

3-PT. FG MADE
Career: 5, vs. Troy (01/06/07)
2006-07: 5, vs. Troy (01/06/07)

3-PT. FG ATTEMPTS
Career: 9, 2X (01/17/07)
2006-07: 9, vs. Troy (01/17/07)

FT MADE
Career: 7, at South Alabama (01/02/07)
2006-07: 7, at South Alabama (01/02/07)

FT ATTEMPTS
Career: 8, 2X (last 01/13/07)
2006-07: 8, 2X (last 01/13/07)

ASSISTS
Career: 13, vs. La.-Lafayette (01/27/07)
2006-07: 13, vs. La.-Lafayette (01/27/07)

STEALS
Career: 4, vs. UL-Lafayette (01/28/06)
2006-07: 3, 3X (last 12/17/06)

MINUTES PLAYED
Career: 41, at Austin Peay (12/20/06)
2006-07: 41, at Austin Peay (12/20/06)

MISCELLANEOUS	CAREER
Double Figure Scoring Games	17
Double Figure Rebound Games	0
Double-Doubles	2
Games Led MT in Scoring	11
Games Led MT in Rebounding	3
Games With 20+ Points	0

2006-07 Game-by-Game

	DATE	GS	MIN	FG-A	3FG-A	FT-A	O-D-T	PF	A	TO	BLK	S	PTS
at Tennessee	11/10/06	*	38	3-13	1-7	6-6	1-3-4	3	6	5	0	0	13
CUMBERLAND	11/13/06	*	34	1-8	1-4	6-8	1-3-4	4	6	3	0	3	9
vs Alabama	11/17/06	*	39	4-11	2-5	2-4	0-1-1	1	5	0	0	0	12
vs Toledo	11/18/06	*	30	4-6	2-3	3-4	0-2-2	5	5	5	0	1	13
vs C. Charleston	11/20/06	*	36	5-9	2-5	0-0	0-3-3	5	4	1	0	1	12
BELMONT	11/27/06	*	37	2-9	2-4	3-6	0-2-2	1	5	4	0	3	9
INDIANA ST.	11/30/06	*	37	6-10	3-5	2-2	0-1-1	1	5	3	0	0	17
TENNESSEE ST.	12/04/06	*	39	1-5	1-3	2-3	0-3-3	3	8	3	0	1	5
LA-MONROE	12/17/06	*	40	6-10	4-8	4-4	1-2-3	2	6	4	1	3	20
at Austin Peay	12/20/06	*	41	5-10	4-7	3-6	1-5-6	2	6	5	0	2	17
at Memphis	12/23/06	*	39	0-8	0-5	2-2	1-2-3	2	8	1	0	1	2
WESTERN KY.	12/28/06	*	37	2-7	1-5	2-2	1-2-3	4	6	1	0	0	7
at FIU	12/31/06	*	38	3-9	1-5	6-6	0-3-3	2	8	4	0	2	13
at S. Alabama	01/02/07	*	38	2-9	1-4	7-7	0-7-7	3	4	6	0	0	12
TROY	01/06/07	*	35	5-11	5-9	2-2	1-1-2	2	8	5	1	1	17
at Fla. Atlantic	01/10/07	*	38	5-9	2-3	7-8	0-5-5	3	12	3	1	1	19
at New Orleans	01/13/07	*	39	3-4	3-4	4-8	0-4-4	4	2	2	0	1	13
ARKANSAS ST.	01/17/07	*	39	1-13	1-9	1-3	1-3-4	4	9	1	0	1	4
at UALR	01/20/07	*	32	2-6	2-4	2-4	0-3-3	3	6	5	0	1	8
at North Texas	01/25/07	*	39	4-12	2-6	4-4	0-4-4	2	2	2	0	1	14
La-LAFAYETTE	01/27/07	*	38	6-9	4-6	2-3	1-1-2	4	13	2	0	0	18
at S. Dakota St.	01/29/07	*	34	2-11	1-6	1-1	1-4-5	4	9	2	0	0	6
DENVER	02/01/07	*	24	4-7	2-5	1-1	0-3-3	4	4	2	0	0	11
S. ALABAMA	02/03/07	*	33	3-6	2-5	0-0	0-4-4	3	3	6	1	2	8
Totals		24	874	79-212	49-127	72-94	10-71-81	71	150	75	4	25	279

Has earned starts in 35 consecutive games dating to last season ... No. 8 nationally in assists per game with 6.3, which leads the SBC ... Has 6.4 assist average in conference games only, which is first in SBC games only ... Collected a career-high 13 assists and led team in scoring with 18 points for his second career double double against Louisiana-Lafayette (01/27/07) ... Became one of four players in school history to record double figure assist games in the same season with 13 vs. Louisiana-Lafayette and 12 at Florida Atlantic ... Moved into fifth on the single-season assists list (150) with three against South Alabama ... His 224 career assists are 13th on the all-time list and seven shy of moving into the Top 10 all-time ... Ranks 26th in the SBC in scoring (11.6), which leads the team, and ninth in free throw percentage (76.6) ... His 12 assists in win at Florida Atlantic are 11th most in a single-game in Blue Raider history, as well as the most in a game since Feb. 13, 1989 - a span of 475 games ... Tallied game-high 19 points in the win at Florida Atlantic ... Has led the Blue Raiders in scoring 11 times ... Has scored double figures in 15 of 24 contests after tallying double figures just twice all of last season ... Has led Blue Raiders in assists in 20 of 24 games and has had eight or more eight times ... Scored career-high 20 points against Louisiana-Monroe ... Averaging 36.4 minutes per game, which is third in the SBC ... Played 41 minutes in overtime setback at Austin Peay ... Has played 36 minutes or more in 19 of 24 games.

Year	GP-GS	Min	Avg	FG-A	Pct	3FG-A	Pct	FT-A	Pct	Off-Def-Tot	Avg	PF-FO	A	TO	Blk	Stl	Pts	Avg
2005-06	28-11	618	22.1	27-84	.321	17-52	.327	39-45	.867	9-55-64	2.3	37-0	74	36	0	26	110	3. 9
2006-07	24-24	874	36.4	79-212	.373	49-127	.386	72-94	.766	10-71-81	3.4	71-2	150	75	4	25	279	11.6
TOTAL	**52-35**	**1492**	**28.7**	**106-296**	**.358**	**66-179**	**.369**	**111-139**	**.799**	**19-126-145**	**2.8**	**108-2**	**224**	**111**	**4**	**51**	**389**	**7.5**

11 Nigel Johnson

Season/Career Highs

POINTS
Career: 14, vs. Western Ky. (12/28/06)
2006-07: 14, vs. Western Ky. (12/28/06)

REBOUNDS
Career: 7, 2X (last 11/27/06)
2006-07: 7, 2X (last 11/27/06)

FG MADE
Career: 4, 3X (last 02/01/07)
2006-07: 4. 3X (last 02/01/07)

FG ATTEMPTS
Career: 11, vs. Alabama (11/17/06)
2006-07: 11, vs. Alabama (11/17/06)

3-PT. FG MADE
Career: 2, 4X (last 01/25/07)
2006-07: 2, 4X (last 01/25/07)

3-PT. FG ATTEMPTS
Career: 7, 2X (last 01/06/07)
2006-07: 7, 2X (last 01/06/07)

FT MADE
Career: 9, vs. Western Ky. (12/28/06)
2006-07: 9, vs. Western Ky. (12/28/06)

FT ATTEMPTS
Career: 10, vs. Western Ky. (12/28/06)
2006-07: 10, vs. Western Ky. (12/28/06)

ASSISTS
Career: 5, 2X (last 02/01/07)
2006-07: 5, 2X (last 02/01/07)

STEALS
Career: 5, vs. Toledo (11/18/06)
2006-07: 5, vs. Toledo (11/18/06)

MINUTES PLAYED
Career: 40, vs. Toledo (11/18/06)
2006-07: 40, vs. Toledo (11/18/06)

MISCELLANEOUS	CAREER
Double Figure Scoring Games	5
Double Figure Rebound Games	0
Double-Doubles	0
Games Led MT in Scoring	0
Games Led MT in Rebounding	2
Games With 20+ Points	0

2006-07 Game-by-Game

	DATE	GS	MIN	FG-A	3FG-A	FT-A	O-D-T	PF	A	TO	BLK	S	PTS
at Tennessee	11/10/06		19	1-5	0-2	2-3	0-1-1	5	3	3	0	2	4
CUMBERLAND	11/13/06	*	22	1-4	1-4	3-4	0-3-3	3	2	4	0	1	6
vs Alabama	11/17/06	*	37	3-11	1-4	0-0	1-6-7	2	0	2	0	0	7
vs Toledo	11/18/06	*	40	4-5	1-1	4-5	0-4-4	3	3	3	0	5	13
vs C. Charleston	11/20/06	*	30	4-8	1-4	0-0	0-2-2	4	4	4	0	2	9
BELMONT	11/27/06		29	3-7	2-3	4-4	0-7-7	3	4	0	0	1	12
INDIANA ST.	11/30/06		29	1-6	0-2	2-2	0-4-4	3	1	2	0	1	4
TENNESSEE ST.	12/04/06		19	3-5	0-2	0-0	1-0-1	1	1	1	0	1	6
LA-MONROE	12/17/06	*	19	2-7	2-7	0-0	0-2-2	3	4	7	0	2	6
at Austin Peay	12/20/06		39	0-4	0-3	0-0	0-1-1	4	3	3	0	0	0
at Memphis	12/23/06	*	24	1-6	0-1	0-0	0-0-0	1	1	2	0	0	2
WESTERN KY.	12/28/06		28	2-6	1-4	9-10	0-3-3	1	2	0	0	1	14
at FIU	12/31/06	*	26	1-5	0-1	3-3	0-4-4	2	4	4	0	0	5
at S. Alabama	01/02/07	*	28	2-7	2-4	3-4	1-5-6	4	3	2	0	1	9
TROY	01/06/07	*	30	1-8	1-7	2-2	0-2-2	1	5	2	0	1	5
at Fla. Atlantic	01/10/07	*	25	2-5	1-3	7-8	0-0-0	4	2	6	0	1	12
at New Orleans	01/13/07	*	21	0-3	0-1	2-2	1-1-2	5	1	1	0	0	2
ARKANSAS ST.	01/17/07	*	31	1-4	0-0	0-0	0-2-2	1	2	3	0	1	2
at UALR	01/20/07		21	1-8	1-3	1-2	0-1-1	1	4	0	0	0	4
at North Texas	01/25/07	*	35	4-10	2-4	0-0	1-3-4	2	4	3	0	1	10
LA-LAFAYETTE	01/27/07		11	2-3	0-1	0-0	0-0-0	1	2	1	0	1	4
at S. Dakota St.	01/29/07		21	2-3	1-2	0-0	0-3-3	3	0	4	0	0	5
DENVER	02/01/07		24	4-6	1-2	0-0	0-1-1	3	5	1	0	1	9
S. ALABAMA	02/03/07	*	25	1-3	0-2	0-0	0-6-6	3	4	5	0	2	2
Totals		14	633	46-139	18-67	42-49	5-61-66	63	63	62	0	25	152

Sophomore transfer has seen action in all 24 games and is averaging 26.4 minutes per contest in his first season as a Blue Raider ... Shooting 85.7 percent (42-49) from the free-throw line - which would currently be sixth on the single-season list at Middle Tennessee - and is shooting 87.1 percent (27-31) from the line against SBC opponents ... Has connected on 33 of last 35 attempts overall ... Led team in scoring for first time with career-high 14 points against Western Kentucky ... Also established career highs for free throws made (9) and attempted (10) against the Hilltoppers .... Has produced five double-figure scoring games ... Tied career high for field goals made (4) and 3-point field goals made (2) at North Texas ... Totaled five steals against Toledo in Paradise Jam Tournament to set a single-game tournament record ... Has led Middle Tennessee in rebounding twice ... Career high seven rebounds against Alabama and Belmont ... Dished out career high five assists against Troy (01/06/07) and tied his career high for assists with five against Denver.

Year	GP-GS	Min	Avg	FG-A	Pct	3FG-A	Pct	FT-A	Pct	Off-Def-Tot	Avg	PF-FO	A	TO	Blk	Stl	Pts	Avg
2006-07	24-14	633	26.4	46-139	.331	18-67	.269	42-49	.857	5-61-66	2.8	63-2	63	62	0	25	152	6.3

15 Adam Vogelsberg

2006-07 Game-by-Game

DATE	GS	MIN	FG-A	3FG-A	FT-A	O-D-T	PF	A	TO	BLK	S	PTS

Season/Career Highs

POINTS
Career: 25, vs. S. Dakota St. (02/13/06)
2006-07: 0

REBOUNDS
Career: 5, 5X (last 03/05/06)
2006-07: 0

FG MADE
Career: 6, 3X (last 02/23/06)
2006-07: 0

FG ATTEMPTS
Career: 13, 2X (last 01/28/06)
2006-07: 0

3-PT. FG MADE
Career: 6, vs. UL-Lafayette (01/28/06)
2006-07: 0

3-PT. FG ATTEMPTS
Career: 10, at Portland St. (12/03/05)
2006-07: 0

FT MADE
Career: 13, vs. S. Dakota St. (02/13/06)
2006-07: 0

FT ATTEMPTS
Career: 14, vs. S. Dakota St. (02/13/06)
2006-07: 0

ASSISTS
Career: 4, 4X (last 02/16/06)
2006-07: 0

STEALS
Career: 2, 3X (last 02/11/06)
2006-07: 0

MINUTES PLAYED
Career: 35, 3X (last 02/13/06)
2006-07: 0

MISCELLANEOUS	CAREER
Double Figure Scoring Games	19
Double Figure Rebound Games	0
Double-Doubles	0
Games Led MT in Scoring	12
Games Led MT in Rebounding	2
Games With 20+ Points	3

Preseason All-Sun Belt Conference selection ... Suffered broken bones in right foot and underwent surgery two days before season opener at Tennessee ... **Will take a redshirt season in 2006-07.**

Year	GP-GS	Min	Avg	FG-A	Pct	3FG-A	Pct	FT-A	Pct	Off-Def-Tot	Avg	PF-FO	A	TO	Blk	Stl	Pts	Avg
2005-06	28-26	818	29.2	86-207	.415	68-163	.417	108-119	.908	6-60-66	2.4	63-3	47	54	0	14	348	12.4

21 Dino Hair

2006-07 Game-by-Game

	DATE	GS	MIN	FG-A	3FG-A	FT-A	O-D-T	PF	A	TO	BLK	S	PTS
at Tennessee	11/10/06		9	0-1	0-0	0-0	0-1-1	2	0	0	1	0	0
vs C. Charleston	11/20/06		3	0-0	0-0	0-0	0-0-0	0	0	0	0	0	0
BELMONT	11/27/06		3	0-0	0-0	0-0	1-1-2	0	0	0	0	0	0
INDIANA ST.	11/30/06		2	0-0	0-0	0-0	0-0-0	1	0	0	0	0	0
TENNESSEE ST.	12/04/06		2	0-0	0-0	0-0	0-0-0	1	0	0	0	0	0
LA-MONROE	12/17/06		3	0-2	0-0	0-0	0-0-0	0	0	0	0	0	0
at Austin Peay	12/20/06		2	0-0	0-0	0-0	0-0-0	0	0	0	0	0	0
at Memphis	12/23/06		9	2-2	0-0	0-1	0-1-1	1	1	0	0	0	4
WESTERN KY.	12/28/06		1	0-0	0-0	0-1	0-0-0	1	0	0	0	0	0
at FIU	12/31/06		2	0-0	0-0	0-0	0-0-0	1	0	0	0	0	0
at Fla. Atlantic	01/10/07		2	0-1	0-0	0-0	0-0-0	1	0	0	0	0	0
at New Orleans	01/13/07		7	0-1	0-0	2-2	0-0-0	0	0	0	0	0	2
ARKANSAS ST.	01/17/07		4	1-1	0-0	0-0	0-0-0	0	0	0	0	1	2
at UALR	01/20/07	*	7	0-1	0-1	0-0	0-0-0	2	0	1	0	0	0
at North Texas	01/25/07		9	2-3	0-0	1-2	2-1-3	3	0	1	0	0	5
LA-LAFAYETTE	01/27/07		2	0-1	0-0	0-0	0-1-1	4	0	1	0	0	0
at S. Dakota St.	01/29/07		6	1-3	0-1	0-0	0-1-1	0	0	0	0	0	2
DENVER	02/01/07		8	3-3	1-1	0-0	0-4-4	2	0	1	0	0	7
S. ALABAMA	02/03/07		10	0-1	0-0	0-0	0-0-0	2	1	0	0	0	0
Totals		1	91	9-20	1-3	3-6	3-10-13	21	2	4	1	1	22

Steadily progressing from ACL surgery last season ... Earned first career start at UALR (01/20/07) and has seen playing time increase over the last eight games ... Has seen action in 19 games during redshirt freshman campaign ... Scored first points of college career against Memphis ... Established career highs for points (7), field goals made (3), 3-point field goals made (1), and rebounds (4) against Denver.

Season/Career Highs

POINTS
Career: 7, vs. Denver (02/01/07)
2006-07: 7, vs. Denver (02/01/07)

REBOUNDS
Career: 4, vs. Denver (02/01/07)
2006-07: 4, vs. Denver (02/01/07)

FG MADE
Career: 3, vs. Denver (02/01/07)
2006-07: 3, vs. Denver (02/01/07)

FG ATTEMPTS
Career: 3, 3X (02/01/07)
2006-07: 3, 3X (02/01/07)

3-PT. FG MADE
Career: 1, vs. Denver (02/01/07)
2006-07: 1, vs. Denver (02/01/07)

3-PT. FG ATTEMPTS
Career: 1, 3X (last 02/01/07)
2006-07: 1, 3X (last 02/01/07)

FT MADE
Career: 1, at North Texas (01/25/07)
2006-07: 1, at North Texas (01/25/07)

FT ATTEMPTS
Career: 2, at North Texas (01/25/07)
2006-07: 2, at North Texas (01/25/07)

ASSISTS
Career: 1, 2X (last 02/03/07)
2006-07: 1, 2X (last 02/03/07)

STEALS
Career: 1, vs. Arkansas State (01/17/07)
2006-07: 1, vs. Arkansas State (01/17/07)

MINUTES PLAYED
Career: 9, 3X (last 01/27/07)
2006-07: 9, 3X (last 01/27/07)

MISCELLANEOUS	CAREER
Double Figure Scoring Games	0
Double Figure Rebound Games	0
Double-Doubles	0
Games Led MT in Scoring	0
Games Led MT in Rebounding	0
Games With 20+ Points	0

Year	GP-GS	Min	Avg	FG-A	Pct	3FG-A	Pct	FT-A	Pct	Off-Def-Tot	Avg	PF-FO	A	TO	Blk	Stl	Pts	Avg
2006-07	19-1	91	4.8	9-20	.450	1-3	.333	3-6	.500	3-10-13	0.7	21-0	2	4	1	1	22	1.2



22 Darren Avery

Season/Career Highs

POINTS
Career: 9, at Fla. International (12/31/06)
2006-07: 9, at Fl. International (12/31/06)

REBOUNDS
Career: 5, vs. La.-Lafayette (01/27/07)
2006-07: 5, vs. La.-Lafayette (01/27/07)

FG MADE
Career: 3, 2X (last 12/31/06)
2006-07: 3, 2X (last 12/31/06)

FG ATTEMPTS
Career: 9, vs. Denver (02/01/07)
2006-07: 9, vs. Denver (02/01/07)

3-PT. FG MADE
Career: 3, Fla. International (12/31/06)
2006-07: 3, Fla. International (12/31/06)

3-PT. FG ATTEMPTS
Career: 4, 3X (last 02/03/07)
2006-07: 4, 3X (last 02/03/07)

FT MADE
Career: 1, at Tennessee (11/10/06)
2006-07: 1, at Tennessee (11/10/06)

FT ATTEMPTS
Career: 4, at Tennessee (11/10/06)
2006-07: 4, at Tennessee (11/10/06)

ASSISTS
Career: 1, 6X (01/25/07)
2006-07: 1, 6X (01/25/07)

STEALS
Career: 2, at Memphis (12/23/06)
2006-07: 2, at Memphis (12/23/06)

MINUTES PLAYED
Career: 26, vs. Denver (02/01/07)
2006-07: 26, vs. Denver (02/01/07)

MISCELLANEOUS	CAREER
Double Figure Scoring Games	0
Double Figure Rebound Games	0
Double-Doubles	0
Games Led MT in Scoring	0
Games Led MT in Rebounding	0
Games With 20+ Points	0

2006-07 Game-by-Game

	DATE	GS	MIN	FG-A	3FG-A	FT-A	O-D-T	PF	A	TO	BLK	S	PTS
at Tennessee	11/10/06		18	0-2	0-0	1-4	0-1-1	0	1	1	0	0	1
CUMBERLAND	11/13/06		7	0-0	0-0	0-0	0-1-1	0	0	3	0	0	0
vs Alabama	11/17/06		14	2-4	1-1	0-0	0-1-1	3	1	0	0	0	5
vs Toledo	11/18/06		10	0-0	0-0	0-0	0-0-0	2	0	1	0	1	0
vs C. Charleston	11/20/06		7	0-0	0-0	0-0	0-1-1	1	0	0	0	0	0
BELMONT	11/27/06		3	0-1	0-1	0-0	0-0-0	0	0	1	0	0	0
INDIANA ST.	11/30/06		5	0-0	0-0	0-0	0-0-0	1	1	1	0	0	0
TENNESSEE ST.	12/04/06		6	1-1	1-1	0-0	0-1-1	0	0	0	0	0	3
LA-MONROE	12/17/06		5	0-1	0-1	0-0	0-0-0	0	0	0	0	0	0
at Austin Peay	12/20/06	*	15	2-4	1-1	0-0	1-0-1	2	0	2	0	1	5
at Memphis	12/23/06		14	3-5	1-1	0-2	1-3-4	2	0	3	0	2	7
WESTERN KY.	12/28/06		12	1-2	0-0	0-0	0-0-0	4	0	0	0	0	2
at FIU	12/31/06		23	3-5	3-4	0-0	0-3-3	3	0	2	0	0	9
at S. Alabama	01/02/07		6	0-1	0-1	0-0	0-0-0	0	1	1	0	0	0
TROY	01/06/07		13	0-2	0-2	0-0	0-2-2	3	0	1	0	0	0
at Fla. Atlantic	01/10/07		1	0-0	0-0	0-0	0-0-0	0	0	0	0	0	0
at New Orleans	01/13/07		3	0-0	0-0	0-0	0-1-1	2	1	1	0	0	0
ARKANSAS ST.	01/17/07		2	0-0	0-0	0-0	0-0-0	0	0	0	0	0	0
at North Texas	01/25/07		15	0-1	0-0	0-0	0-1-1	2	1	0	0	0	0
LA-LAFAYETTE	01/27/07	*	17	1-3	1-2	0-0	0-5-5	1	0	1	1	1	3
at S. Dakota St.	01/29/07	*	17	1-1	0-0	0-0	0-0-0	1	0	1	0	0	2
DENVER	02/01/07	*	26	2-9	2-4	0-0	0-1-1	2	1	0	0	1	6
S. ALABAMA	02/03/07	*	24	0-4	0-4	0-0	0-0-0	2	0	1	0	0	0
Totals		5	263	16-46	10-23	1-6	2-21-23	31	7	20	1	6	43

Has seen action in 23 of 24 games and earned five starts, including four straight, during his redshirt freshman season ... Has emerged as a defensive stopper. Has drawn the assignment of guarding the opposition's top offensive perimeter player in each of the last four games and in each game the player has been held below his season scoring average ... Played career-high 26 minutes in win against Denver ... Enjoyed best all-around game at Florida International, establishing career highs for points (9), field goals made (3), field goals attempted (5), 3-point field goals made (3) and 3-point field goals attempted (4) ... Logged double figures in minutes played 13 times, including 15 or more in the last five ... Career high five rebounds vs. Louisiana-Lafayette (01/27/07) ... Earned first career start at Austin Peay.

Year	GP-GS	Min	Avg	FG-A	Pct	3FG-A	Pct	FT-A	Pct	Off-Def-Tot	Avg	PF-FO	A	TO	Blk	Stl	Pts	Avg
2006-07	23-5	263	11.4	16-46	.348	10-23	.435	1-6	.167	2-21-23	1.0	31-0	7	20	1	6	43	1.9

24 Tim Blue

Season/Career Highs

POINTS
Career: 20, vs. S. Dakota St. (02/13/06)
2006-07: 19, vs. Tennessee St. (12/04/06)

REBOUNDS
Career: 11, 2X (last 11/30/06)
2006-07: 11, vs. Indiana St. (11/30/06)

FG MADE
Career: 7, 5X (last 01/25/07)
2006-07: 7, 5X (last 01/25/07)

FG ATTEMPTS
Career: 14, vs. Tennessee St. (12/04/06)
2006-07: 14, vs. Tennessee St. (12/04/06)

3-PT. FG MADE
Career: 1, 9X (last 02/01/07)
2006-07: 1, 3X (last 02/01/07)

3-PT. FG ATTEMPTS
Career: 2, 9X (last 02/01/07)
2006-07: 2, 4X (last 02/01/07)

FT MADE
Career: 8, vs. S. Dakota St. (02/13/06)
2006-07: 5, vs. Tennessee St. (12/04/06)

FT ATTEMPTS
Career: 9, vs. S. Dakota St. (02/13/06)
2006-07: 6, vs. Tennessee St. (12/04/06)

ASSISTS
Career: 3, 4X (last 12/17/06)
2006-07: 3, 2X (12/17/06)

STEALS
Career: 2, 4X (last 11/13/06)
2006-07: 2, vs. Cumberland (11/13/06)

MINUTES PLAYED
Career: 37, vs. S. Dakota St. (02/13/06)
2006-07: 34, vs. La.-Monroe (12/17/06)

MISCELLANEOUS	CAREER
Double Figure Scoring Games	23
Double Figure Rebound Games	3
Double-Doubles	2
Games Led MT in Scoring	8
Games Led MT in Rebounding	17
Games With 20+ Points	1

2006-07 Game-by-Game

	DATE	GS	MIN	FG-A	3FG-A	FT-A	O-D-T	PF	A	TO	BLK	S	PTS
at Tennessee	11/10/06	*	22	5-7	1-1	0-0	2-1-3	1	2	5	3	0	11
CUMBERLAND	11/13/06	*	15	0-2	0-0	3-4	2-1-3	1	0	1	2	2	3
vs Alabama	11/17/06		24	5-11	0-2	3-4	2-4-6	3	0	1	2	0	13
vs Toledo	11/18/06		28	6-9	0-2	2-4	1-3-4	4	1	4	1	0	14
vs C. Charleston	11/20/06		15	1-6	0-0	0-0	1-3-4	2	1	2	0	0	2
BELMONT	11/27/06	*	16	3-7	0-1	2-2	2-3-5	4	0	1	0	0	8
INDIANA ST.	11/30/06	*	27	7-13	0-1	0-1	3-8-11	3	2	2	0	0	14
TENNESSEE ST.	12/04/06	*	33	7-14	0-1	5-6	5-2-7	2	3	3	0	0	19
LA-MONROE	12/17/06	*	34	3-9	0-0	2-2	5-2-7	2	3	3	3	1	8
at Austin Peay	12/20/06	*	32	6-11	0-2	0-0	1-2-3	4	1	2	1	0	12
at Memphis	12/23/06	*	24	1-7	0-0	3-4	2-3-5	3	0	2	1	1	5
WESTERN KY.	12/28/06	*	31	7-10	0-0	1-2	2-2-4	3	1	2	0	0	15
at FIU	12/31/06	*	29	5-10	0-0	0-1	3-4-7	3	1	3	2	0	10
at S. Alabama	01/02/07	*	30	2-5	0-0	0-0	1-9-10	1	1	3	2	0	4
TROY	01/06/07	*	26	4-9	1-1	0-0	2-6-8	1	1	2	1	1	9
at Fla. Atlantic	01/10/07		24	3-5	0-0	0-0	0-3-3	2	0	3	0	0	6
at New Orleans	1/13/07		19	4-8	0-1	1-2	0-2-2	2	0	0	1	0	9
ARKANSAS ST.	01/17/07		14	0-3	0-1	2-2	2-2-4	1	0	1	0	0	2
at UALR	01/20/07		15	3-6	0-0	1-1	1-4-5	1	1	0	1	0	7
at North Texas	01/25/07		25	7-12	0-0	2-2	1-4-5	0	0	3	2	1	16
LA-LAFAYETTE	01/27/07	*	21	0-3	0-0	2-4	1-5-6	5	1	4	0	1	2
at S. Dakota St.	01/29/07		22	3-6	0-0	1-1	0-6-6	4	1	2	0	0	7
DENVER	02/01/07		16	4-7	1-2	2-3	1-1-2	0	1	1	0	0	11
S. ALABAMA	02/03/07		14	1-3	0-0	2-2	0-2-2	1	0	1	1	0	4
Totals		13	556	87-183	3-15	34-47	40-82-122	53	21	51	23	7	211

Ranked among SBC leaders in rebounding (19th, 5.1), field goal percentage (13th, .475), and blocked shots (5th, 0.96) ... Went over the century mark in rebounding for the second straight year with five at North Texas and has 122 for the season and 247 for his career ... Has 40 career blocked shots, which is 12th on the career list and four shy of moving into 10th on the career list ... Scored season-high 19-point performance against Tennessee State ... Tied career high of 11 rebounds in win vs. Indiana State ... Registered second career double double with 14 points and 11 rebounds in win vs. Indiana State ... Led team in rebounding for 17th time in career with six against Louisiana-Lafayette ... Led Blue Raiders in scoring for 22nd time in career with 16 points at North Texas, which is second-highest scoring output of the season ... Tied career high with seven field goals made against North Texas

Year	GP-GS	Min	Avg	FG-A	Pct	3FG-A	Pct	FT-A	Pct	Off-Def-Tot	Avg	PF-FO	A	TO	Blk	Stl	Pts	Avg
2005-06	28-8	567	20.3	98-227	.432	4-18	.222	61-84	.726	53-72-125	4.5	85-6	18	53	17	14	261	9.3
2006-07	24-13	556	23.2	87-183	.475	3-15	.200	34-47	.723	40-82-122	5.1	53-1	21	51	23	7	211	8.8
TOTAL	**52-21**	**1123**	**21.6**	**185-410**	**.451**	**7-33**	**.212**	**95-131**	**.725**	**93-154-247**	**4.8**	**138-7**	**39**	**104**	**40**	**21**	**472**	**9.1**



31 Desmond Yates

Season/Career Highs

POINTS
Career: 23, 2X (last 01/17/07)
2006-07: 23, 2X (last 01/17/07)

REBOUNDS
Career: 7, at New Orleans (01/13/07)
2006-07: 7, at New Orleans (01/13/07)

FG MADE
Career: 9, 2X (last 01/17/07)
2006-07: 9, 2X (last 01/17/07)

FG ATTEMPTS
Career: 16, vs. Belmont (11/27/06)
2006-07: 16, vs. Belmont (11/27/06)

3-PT. FG MADE
Career: 4, vs. Arkansas State (01/17/07)
2006-07: 4, vs. Arkansas State (01/17/07)

3-PT. FG ATTEMPTS
Career: 5, 2X (last 01/17/07)
2006-07: 5, 2X (last 01/17/07)

FT MADE
Career: 15, at New Orleans (01/13/07)
2006-07: 15, at New Orleans (01/13/07)

FT ATTEMPTS
Career: 16, at New Orleans (01/13/07)
2006-07: 16, at New Orleans (01/13/07)

BLOCKS
Career: 2, at New Orleans (01/13/07)
2006-07: 2, at New Orleans (01/13/07)

STEALS
Career: 2, vs. Troy (01/06/07)
2006-07: 2, vs. Troy (01/06/07)

MINUTES PLAYED
Career: 36, at UALR (01/20/07)
2006-07: 36, at UALR (01/20/07)

MISCELLANEOUS	CAREER
Double Figure Scoring Games	14
Double Figure Rebound Games	0
Double-Doubles	0
Games Led MT in Scoring	8
Games Led MT in Rebounding	2
Games With 20+ Points	3

2006-07 Game-by-Game

	DATE	GS	MIN	FG-A	3FG-A	FT-A	O-D-T	PF	A	TO	BLK	S	PTS
at Tennessee	11/10/06	*	20	2-6	0-1	0-0	0-1-1	5	0	1	0	1	4
CUMBERLAND	11/13/06	*	27	2-4	2-3	0-0	1-4-5	2	0	5	0	0	6
vs Alabama	11/17/06		17	2-5	0-0	0-3	0-2-2	3	0	0	0	0	4
vs Toledo	11/18/06		15	1-4	0-1	0-0	0-0-0	1	0	0	0	0	2
vs C. Charleston	11/20/06		16	4-6	0-1	0-0	1-0-1	3	0	1	0	0	8
BELMONT	11/27/06	*	35	9-16	1-3	4-6	1-5-6	1	0	2	1	1	23
INDIANA ST.	11/30/06	*	26	3-7	1-2	4-5	0-1-1	0	0	1	0	0	11
TENNESSEE ST.	12/04/06	*	24	8-14	2-5	0-0	4-2-6	4	0	1	1	0	18
LA-MONROE	12/17/06	*	30	6-12	2-2	2-3	1-3-4	1	1	3	0	0	16
at Austin Peay	12/20/06	*	17	3-5	0-1	0-0	0-3-3	3	0	3	2	0	6
at Memphis	12/23/06	*	28	5-9	0-2	2-2	0-0-0	2	0	2	0	0	12
WESTERN KY.	12/28/06	*	26	4-9	0-2	5-7	1-2-3	4	0	0	0	0	13
at FIU	12/31/06	*	20	6-10	1-1	0-1	0-4-4	5	0	2	1	1	13
at S. Alabama	01/02/07	*	31	6-9	0-3	0-0	2-3-5	1	0	2	0	0	12
TROY	01/06/07	*	26	5-10	1-1	0-0	0-3-3	4	0	0	1	2	11
at Fla. Atlantic	01/10/07		27	3-7	0-0	0-1	1-2-3	4	0	2	0	0	6
at New Orleans	1/13/07		23	3-8	0-0	15-16	2-5-7	2	1	4	2	1	21
ARKANSAS ST.	01/17/07		29	9-14	4-5	1-2	5-1-6	2	0	3	1	1	23
at UALR	01/20/07	*	36	7-9	1-2	0-0	2-4-6	4	1	3	1	1	15
at North Texas	01/25/07	*	18	1-4	0-1	1-1	0-1-1	5	0	0	1	0	3
LA-LAFAYETTE	01/27/07		28	5-12	1-2	2-2	0-3-3	1	0	1	0	0	13
at S. Dakota St.	01/29/07		31	5-6	1-2	3-4	3-1-4	2	0	2	0	0	14
DENVER	02/01/07		17	3-5	0-1	0-0	0-3-3	1	1	0	1	1	6
S. ALABAMA	02/03/07		23	3-10	0-3	0-0	1-3-4	2	0	2	0	0	6
Totals		14	590	105-201	17-44	39-53	25-56-81	62	4	40	12	9	266

Is among SBC leaders in scoring (28th, 11.1) and field goal percentage (6th, .522) ... Second among SBC freshmen in scoring, and first among league rookies in field goal percentage and 3-point field goal percentage ... Has scored 21 or more three times ... Produced 14 double figure scoring games and has led team in scoring team-high eight times ... Averaging 11.8 points, 4.0 rebounds, and shooting 52 percent (44-85) from the field, and 85 percent (22-26) from the free-throw line over the last 10 games ... Scored double figures in 12 of the last 17 games, including a game-high 21 in road win at New Orleans and career-high tying 23 points against Arkansas State ... Connected on 15 of 16 free-throw attempts against New Orleans. The 15 free throws were third-most in a single game ... Scored career best 23 points against Belmont, which is the most points in a game by a Blue Raider this season ... Has earned 14 starts ... Collected career-high two steals vs. Troy (01/06/07).

Year	GP-GS	Min	Avg	FG-A	Pct	3FG-A	Pct	FT-A	Pct	Off-Def-Tot	Avg	PF-FO	A	TO	Blk	Stl	Pts	Avg
2006-07	24-14	590	24.6	105-201	.522	17-44	.386	39-53	.736	25-56-81	3.4	62-3	4	40	12	9	266	11.1

44 Kyle Young

2006-07 Game-by-Game

	DATE	GS	MIN	FG-A	3FG-A	FT-A	O-D-T	PF	A	TO	BLK	S	PTS
at Tennessee	11/10/06	*	19	1-3	0-0	0-2	0-2-2	3	0	1	0	0	2
CUMBERLAND	11/13/06		29	3-6	0-0	4-4	4-1-5	1	2	2	0	0	10
vs Alabama	11/17/06	*	29	4-5	0-0	1-2	3-2-5	3	1	1	1	0	9
vs Toledo	11/18/06	*	29	5-7	0-0	0-0	1-1-2	0	0	3	0	0	10
vs C. Charleston	11/20/06	*	31	7-10	0-0	2-2	1-2-3	1	0	2	1	0	16
BELMONT	11/27/06	*	38	4-7	0-0	0-3	6-2-8	3	2	0	1	0	8
INDIANA ST.	11/30/06	*	35	5-7	0-0	0-2	3-3-6	3	0	1	0	0	10
TENNESSEE ST.	12/04/06	*	27	4-7	0-0	1-5	1-6-7	2	1	1	0	0	9
LA-MONROE	12/17/06	*	27	2-2	0-0	2-2	6-4-10	1	1	3	0	1	6
at Austin Peay	12/20/06	*	40	2-6	0-0	7-8	3-6-9	4	1	0	0	1	11
at Memphis	12/23/06	*	16	1-3	0-0	1-4	1-1-2	2	0	0	0	0	3
WESTERN KY.	12/28/06		22	3-3	0-0	3-4	2-1-3	0	1	1	0	0	9
at FIU	12/31/06	*	27	2-4	0-0	0-0	3-6-9	4	0	0	1	0	4
at S. Alabama	01/02/07		31	5-8	0-0	0-0	3-3-6	1	1	2	0	0	10
TROY	01/06/07		23	2-5	0-0	0-0	1-1-2	3	0	0	0	0	4
at Fla. Atlantic	01/10/07	*	35	6-6	0-0	1-2	0-5-5	2	0	1	2	0	13
at New Orleans	1/13/07	*	35	6-11	0-0	0-0	2-2-4	0	1	1	1	0	12
ARKANSAS ST.	01/17/07	*	34	4-8	0-0	1-4	1-4-5	3	2	1	0	0	9
at UALR	01/20/07		33	3-5	0-0	0-0	2-4-6	2	2	0	1	0	6
at North Texas	01/25/07	*	25	0-5	0-0	2-6	4-1-5	3	0	2	0	0	2
LA-LAFAYETTE	01/27/07	*	33	3-6	0-0	4-8	2-7-9	3	2	1	2	1	10
at S. Dakota St.	01/29/07	*	29	4-5	0-0	0-0	0-2-2	3	1	1	0	0	8
DENVER	02/01/07	*	26	6-9	0-0	1-1	1-4-5	1	1	0	2	0	13
S. ALABAMA	02/03/07	*	23	2-5	0-0	0-0	3-4-7	0	2	1	0	0	4
Totals		19	696	84-143	0-0	30-59	53-74-127	48	21	25	12	3	198

Season/Career Highs

POINTS
Career: 19, at Belmont (12/10/05)
2006-07: 16, vs. C. Charleston (11/20/06)

REBOUNDS
Career: 12, 2X (last 02/04/06)
2006-07: 10, vs. La.-Monroe (12/17/06)

FG MADE
Career: 9, at Belmont (12/10/05)
2006-07: 7, C. Charleston (11/20/06)

FG ATTEMPTS
Career: 13, at Belmont (12/10/05)
2006-07: 11, at New Orleans (01/13/07)

3-PT. FG MADE
Career: 0
2006-07: 0

BLOCKS
Career: 3, at Belmont (12/10/05)
2006-07: 2, 2X (last 02/01/07)

FT MADE
Career: 7, at Austin Peay (12/20/06)
2006-07: 7, at Austin Peay (12/20/06)

FT ATTEMPTS
Career: 8, 2X (last 01/27/07)
2006-07: 8, 2X (last 01/27/07)

ASSISTS
Career: 2, 13X (last 02/03/07)
2006-07: 2, 5X (last 02/03/07)

STEALS
Career: 2, 5X (last 01/28/06)
2006-07: 1, 3X (last 01/27/07)

MINUTES PLAYED
Career: 40, at Austin Peay (12/20/06)
2006-07: 40, at Austin Peay (12/20/06)

MISCELLANEOUS	CAREER
Double Figure Scoring Games	29
Double Figure Rebound Games	7
Double-Doubles	3
Games Led MT in Scoring	3
Games Led MT in Rebounding	33

Second in Sun Belt Conference in field goal percentage (.587) and third in the league in that category in SBC games only (.571) .... Also among SBC leaders in rebounding, both overall and in SBC games only ... Shootng 15-of-25 from the field over the last four games ... Was 12-of-17 from the field in two-game road trip to Florida Atlantic and New Orleans, including 6-of-6 in the win at Florida Atlantic ... Career field goal percentage of 57.3 is fourth on the Blue Raider career list ... Led team in scoring for the third time with 13 against Denver ... Had a stretch of 47 consecutive games with at least one field goal broken against North Texas when he was 0-of-5 from the field ... Has 12 blocked shots this season and 56 for his career, which is fourth on the career list ... Played career-high 40 minutes at Austin Peay ... Played 100th career game vs. Florida International ... Has played in 111 games, fifth on the career list, and made 83 career starts, which is tied for eighth on the all-time list ... Led team in rebounding for 33rd time against South Alabama ... Grabbed five rebounds vs. North Texas to give him 104 for the season, marking the fourth straight season he has pulled 100-plus caroms. He currently has 127 rebounds ... A career 43 percent free-throw shooter, Young established career highs for makes and attempts at the charity stripe when he went 7-of-8 from the line against Austin Peay ... Connected on 9-of-10 free throw attempts during a two-game span against Louisiana-Monroe and Austin Peay.

Year	GP-GS	Min	Avg	FG-A	Pct	3FG-A	Pct	FT-A	Pct	Off-Def-Tot	Avg	PF-FO	A	TO	Blk	Stl	Pts	Avg
2003-04	28-20	561	20.0	50-107	.467	0-0	.000	9-32	.281	52-78-130	4.6	79-1	6	28	14	10	109	3.9
2004-05	31-20	563	18.2	59-109	.541	0-0	.000	16-29	.552	47-64-111	3.6	71-1	7	20	12	8	134	4.3
2005-06	28-24	763	27.3	108-166	.651	0-0	.000	27-71	.380	69-82-151	5.4	64-2	22	44	18	18	243	8.7
2006-07	24-19	696	29.0	84-143	.587	0-0	.000	30-59	.508	53-74-127	5.3	48-0	21	25	12	3	198	8.3
TOTAL	**111-83**	**2583**	**23.3**	**301-525**	**.573**	**0-0**	**.000**	**82-191**	**.429**	**221-298-519**	**4.7**	**262-4**	**56**	**117**	**56**	**39**	**684**	**6.2**



45 Theryn Hudson

Season/Career Highs

POINTS
Career: 12, Twice (last 11/13/06)
2006-07: 12, vs. Cumberland (11/13/06)

REBOUNDS
Career: 10, vs. Denver (02/01/07)
2006-07: 10, vs. Denver (02/01/07)

FG MADE
Career: 5, 4X (last 02/03/07)
2006-07: 5, 3X (last 02/03/07)

FG ATTEMPTS
Career: 11, at Memphis (12/23/06)
2006-07: 11, at Memphis (12/23/06)

3-PT. FG MADE
Career: 0
2006-07: 0

BLOCKS
Career: 2, at Tennessee (11/10/06)
2006-07: 2, at Tennessee (11/10/06)

FT MADE
Career: 3, vs. Freed-Hardeman(12/18/05)
2006-07: 2, 4X (last 01/10/07)

FT ATTEMPTS
Career: 4, 5X (last 01/10/07)
2006-07: 4, 4X (last 01/10/07)

ASSISTS
Career: 2, 3X (last 01/13/07)
2006-07: 2, 2X (last 01/13/07)

STEALS
Career: 3, vs. Arkansas State (01/17/07)
2006-07: 3, vs. Arkansas State (01/17/07)

MINUTES PLAYED
Career: 30, vs. Cumberland (11/13/06)
2006-07: 30, vs. Cumberland (11/13/06)

MISCELLANEOUS	CAREER
Double Figure Scoring Games	7
Double Figure Rebound Games	1
Double-Doubles	1
Games Led MT in Scoring	1
Games Led MT in Rebounding	7
Games With 20+ Points	0

2 2006-07 Game-by-Game

	DATE	GS	MIN	FG-A	3FG-A	FT-A	O-D-T	PF	A	TO	BLK	S	PTS
at Tennessee	11/10/06		26	2-5	0-0	2-4	4-4-8	5	0	3	2	0	6
CUMBERLAND	11/13/06		30	5-9	0-0	2-4	1-4-5	2	0	0	1	0	12
vs Alabama	11/17/06	*	15	3-5	0-0	1-2	2-3-5	2	0	0	0	0	7
vs Toledo	11/18/06	*	18	4-5	0-0	0-0	0-3-3	3	0	1	1	0	8
vs C. Charleston	11/20/06	*	14	1-3	0-0	0-0	0-1-1	4	0	1	1	0	2
BELMONT	11/27/06		5	0-0	0-0	0-0	1-0-1	1	0	0	0	0	0
INDIANA ST.	11/30/06		18	1-3	0-0	0-0	2-4-6	2	0	1	1	0	2
TENNESSEE ST.	12/04/06		18	2-4	0-0	1-2	1-1-2	3	0	3	0	1	5
LA-MONROE	12/17/06		10	3-5	0-0	0-0	2-1-3	1	0	0	0	0	6
at Austin Peay	12/20/06		11	2-3	0-0	0-0	1-3-4	3	0	1	1	0	4
at Memphis	12/23/06		29	3-11	0-0	1-4	1-4-5	1	2	0	1	1	7
WESTERN KY.	12/28/06	*	17	1-4	0-0	2-2	0-1-1	2	1	2	0	0	4
TROY	01/06/07		14	2-3	0-0	1-1	1-2-3	1	0	1	0	0	5
at Fla. Atlantic	01/10/07	*	17	4-4	0-0	2-4	0-4-4	4	0	0	0	0	10
at New Orleans	01/13/07	*	13	3-6	0-0	1-2	4-4-8	3	2	2	1	0	7
ARKANSAS ST.	01/17/07	*	20	4-6	0-0	1-2	2-4-6	3	1	3	1	3	9
at UALR	01/20/07	*	23	5-8	0-0	0-0	2-2-4	3	0	0	0	1	10
at North Texas	01/25/07	*	14	1-2	0-0	1-4	1-3-4	5	0	1	0	0	3
LA-LAFAYETTE	01/27/07		16	2-3	0-0	0-0	1-3-4	3	0	1	1	0	4
at S. Dakota St.	01/29/07	*	17	4-6	0-0	3-3	2-3-5	2	0	2	0	0	11
DENVER	02/01/07	*	22	4-6	0-0	2-2	3-7-10	3	0	2	0	0	10
S. ALABAMA	02/03/07	*	27	5-6	0-0	0-0	0-3-3	3	0	2	0	2	10
Totals		12	416	64-111	0-0	20-37	31-67-98	65	6	28	13	8	148

Has seen playing time increase and has started eight of the last nine games ... Team is 6-3 in those starts and Hudson has turned in five of his top six career scoring games during this stretch ... Averaging 7.9 points, 5.1 rebounds and shooting 68 percent from the field (34-of-50) over the last 10 games ... Has scored double figures in three straight games (South Dakota State, Denver, and South Alabama) for the first time in career ... Recorded first career double double with 10 points and career-high 10 rebounds against Denver (02/01/07) ... Scored nine straight points during one stretch of the second half against South Dakota State ... Shooting 65 percent (37-57) from the field against SBC opponents ... Netted seventh career double figure scoring game with 10 points against South Alabama ... Tied career high for field goals made with five against South Alabama ...Pulled eight rebounds in 13 minutes against New Orleans ... Was 7-of-10 from the field during back-to-back road wins at Florida Atlantic and New Orleans ... Established career highs for rebounds (8) and blocked shots (2) in the season opener at Tennessee ... Tied career high of 12 points in home opener against Cumberland.

Year	GP-GS	Min	Avg	FG-A	Pct	3FG-A	Pct	FT-A	Pct	Off-Def-Tot	Avg	PF-FO	A	TO	Blk	Stl	Pts	Avg
2005-06	27-10	314	11.6	41-77	.532	0-0	.000	15-23	.652	23-35-58	2.1	51-1	11	15	16	3	97	3.6
2006-07	24-12	416	17.3	64-111	.577	0-0	.000	20-37	.541	31-67-98	4.1	65-2	6	28	13	8	148	6.2
TOTAL	**51-22**	**730**	**14.3**	**105-188**	**.559**	**0-0**	**.000**	**35-60**	**.583**	**54-102-156**	**3.1**	**116-3**	**17**	**43**	**29**	**11**	**245**	**4.8**

2006-07 BLUE RAIDER BASKETBALL
Middle Tennessee Combined Team Statistics (as of Feb 03, 2007)
All games

RECORD:	OVERALL	HOME	AWAY	NEUTRAL
ALL GAMES.....	(12-12)	(6-5)	(6-4)	(0-3)
CONFERENCE.....	(7-6)	(2-5)	(5-1)	(0-0)
NON-CONFERENCE.....	(5-6)	(4-0)	(1-3)	(0-3)

				---TOTAL---			---3-PTS---				----REBOUNDS----										
## Player	GP-GS	Min--Avg	FG-FGA	Pct	3FG-FGA	Pct	FT-FTA	Pct	Off	Def	Tot	Avg	PF	FO	A	TO	Blk	Stl	Pts	Avg
03 Hopson, John.....	2-0	3 1.5	0-3	.000	0-1	.000	0-0	.000	0	0	0	0.0	0	0	0	0	0	0	0	0.0
04 O'Neil, Calvin.....	24-18	688 28.7	55-139	.396	9-35	.257	23-34	.676	14	60	74	3.1	50	1	35	39	3	15	142	5.9
05 Kanaskie, Kevin....	24-24	874 36.4	79-212	.373	49-127	.386	72-94	.766	10	71	81	3.4	71	2	150	75	4	25	279	11.6
11 Johnson, Nigel.....	24-14	633 26.4	46-139	.331	18-67	.269	42-49	.857	5	61	66	2.8	63	2	63	62	0	25	152	6.3
15 Vogelsberg, Adam...	1-0	3 3.0	0-0	.000	0-0	.000	0-0	.000	0	0	0	0.0	0	0	0	0	0	0	0	0.0
21 Hair, Dino.....	19-1	91 4.8	9-20	.450	1-3	.333	3-6	.500	3	10	13	0.7	21	0	2	4	1	1	22	1.2
22 Avery, Darren.....	23-5	263 11.4	16-46	.348	10-23	.435	1-6	.167	2	21	23	1.0	31	0	7	20	1	6	43	1.9
24 Blue, Tim.....	24-13	556 23.2	87-183	.475	3-15	.200	34-47	.723	40	82	122	5.1	53	1	21	51	23	7	211	8.8
25 Dawson, Marques....	2-0	37 18.5	1-7	.143	0-3	.000	0-0	.000	0	6	6	3.0	6	0	2	2	0	1	2	1.0
31 Yates, Desmond.....	24-14	590 24.6	105-201	.522	17-44	.386	39-53	.736	25	56	81	3.4	62	3	4	40	12	9	266	11.1
44 Young, Kyle.....	24-19	696 29.0	84-143	.587	0-0	.000	30-59	.508	53	74	127	5.3	48	0	21	25	12	3	198	8.3
45 Hudson, Theryn.....	24-12	416 17.3	64-111	.577	0-0	.000	20-37	.541	31	67	98	4.1	65	2	6	28	13	8	148	6.2
TEAM.....									35	52	87	3.6	1			7				
Total.....	24	4850	546-1204	.453	107-318	.336	264-385	.686	218	560	778	32.4	471	11	311	353	69	100	1463	61.0
Opponents.....	24	4850	509-1207	.422	159-441	.361	332-500	.664	225	512	737	30.7	409	-	264	297	64	178	1509	62.9

TEAM STATISTICS	MT	OPP
SCORING.....	1463	1509
Points per game.....	61.0	62.9
Scoring margin.....	-1.9	-
FIELD GOALS-ATT.....	546-1204	509-1207
Field goal pct.....	.453	.422
3 POINT FG-ATT.....	107-318	159-441
3-point FG pct.....	.336	.361
3-pt FG made per game..	4.5	6.6
FREE THROWS-ATT.....	264-385	332-500
Free throw pct.....	.686	.664
REBOUNDS.....	778	737
Rebounds per game.....	32.4	30.7
Rebounding margin.....	+1.7	-
ASSISTS.....	311	264
Assists per game.....	13.0	11.0
TURNOVERS.....	353	297
Turnovers per game.....	14.7	12.4
Turnover margin.....	-2.3	-
Assist/turnover ratio..	0.9	0.9
STEALS.....	100	178
Steals per game.....	4.2	7.4
BLOCKS.....	69	64
Blocks per game.....	2.9	2.7
WINNING STREAK.....	0	-
Home win streak.....	0	-
ATTENDANCE.....	45102	45343
Home games-Avg/Game....	11-4100	10-4534
Neutral site-Avg/Game..	-	3-0

SCORE BY PERIODS:	1st	2nd	OT		Total
Middle Tennessee.....	684	765	14	-	1463
Opponents.....	699	789	21	-	1509

DATE	OPPONENT	W/L	SCORE	ATTEND
11/10/06	at Tennessee	L	52-83	17798
11/13/06	CUMBERLAND UNIV.	W	60-47	2806
11/17/06	vs Alabama	L	62-71	-
11/18/06	vs Toledo	LOT	69-75	-
11/20/06	vs College of Charleston	L	56-64	-
11/27/06	BELMONT	W	64-57	3110
11/30/06	INDIANA STATE	W	65-58	3798
12/04/06	TENNESSEE STATE	W	67-56	5287
*12/17/06	LOUISIANA-MONROE	L	65-67	3598
12/20/06	at Austin Peay	LOT	63-64	2164
12/23/06	at Memphis	L	46-86	14525
*12/28/06	WESTERN KENTUCKY	L	64-73	4828
*12/31/06	at Florida International	W	60-46	551
*01/02/07	at South Alabama	W	59-51	2056
*01/06/07	TROY	L	57-71	3978
*01/10/07	at Florida Atlantic	W	72-68	1004
*1/13/07	at New Orleans	W	76-67	380
*01/17/07	ARKANSAS STATE	L	51-54	3605
*01/20/07	at UALR	W	61-60	4108
*1/25/07	at North Texas	L	53-66	1323
*01/27/07	LOUISIANA-LAFAYETTE	W	71-59	4982
01/29/07	at South Dakota St.	W	57-56	1434
*02/01/07	DENVER	W	75-49	4512
*02/03/07	SOUTH ALABAMA	L	38-61	4598

2006-07 BLUE RAIDER BASKETBALL
Middle Tennessee Combined Team Statistics (as of Feb 03, 2007)
Conference games

RECORD:	OVERALL	HOME	AWAY	NEUTRAL
ALL GAMES.....	(7-6)	(2-5)	(5-1)	(0-0)
CONFERENCE.....	(7-6)	(2-5)	(5-1)	(0-0)
NON-CONFERENCE.....	(0-0)	(0-0)	(0-0)	(0-0)

				---TOTAL---			---3-PTS---				----REBOUNDS----											
## Player	GP-GS	Min--Avg	FG-FGA	Pct	3FG-FGA	Pct	FT-FTA	Pct	Off	Def	Tot	Avg	PF	FO	A	TO	Blk	Stl	Pts	Avg
03 Hopson, John.....	2-0	3 1.5	0-3	.000	0-1	.000	0-0	.000	0	0	0	0.0	0	0	0	0	0	0	0	0.0
04 O'Neil, Calvin.....	13-9	377 29.0	29-77	.377	6-21	.286	7-10	.700	2	24	26	2.0	25	1	16	15	1	9	71	5.5
05 Kanaskie, Kevin....	13-13	470 36.2	46-112	.411	30-73	.411	42-52	.808	5	42	47	3.6	40	0	83	43	4	13	164	12.6
11 Johnson, Nigel.....	13-9	324 24.9	23-75	.307	11-39	.282	27-31	.871	3	30	33	2.5	31	1	42	35	0	12	84	6.5
15 Vogelsberg, Adam...	1-0	3 3.0	0-0	.000	0-0	.000	0-0	.000	0	0	0	0.0	0	0	0	0	0	0	0	0.0
21 Hair, Dino.....	11-1	55 5.0	6-14	.429	1-2	.500	3-5	.600	2	6	8	0.7	16	0	1	4	0	1	16	1.5
22 Avery, Darren.....	12-3	147 12.3	7-28	.250	6-18	.333	0-0	.000	0	13	13	1.1	19	0	4	7	1	2	20	1.7
24 Blue, Tim.....	13-6	298 22.9	43-90	.478	2-5	.400	15-21	.714	19	46	65	5.0	22	1	10	26	13	4	103	7.9
31 Yates, Desmond.....	13-7	334 25.7	61-119	.513	10-23	.435	26-33	.788	15	37	52	4.0	36	2	4	22	8	7	158	12.2
44 Young, Kyle.....	13-9	374 28.8	44-77	.571	0-0	.000	14-27	.519	30	46	76	5.8	23	0	13	13	9	2	102	7.8
45 Hudson, Theryn.....	13-8	215 16.5	37-57	.649	0-0	.000	10-18	.556	16	37	53	4.1	37	1	4	16	5	6	84	6.5
TEAM.....									21	33	54	4.2	0			4				
Total.....	13	2600	296-652	.454	66-182	.363	144-197	.731	113	314	427	32.8	249	6	177	185	41	56	802	61.7
Opponents.....	13	2600	264-644	.410	88-227	.388	176-275	.640	116	273	389	29.9	213	-	139	158	38	101	792	60.9

TEAM STATISTICS	MT	OPP
SCORING.....	802	792
Points per game.....	61.7	60.9
Scoring margin.....	+0.8	-
FIELD GOALS-ATT.....	296-652	264-644
Field goal pct.....	.454	.410
3 POINT FG-ATT.....	66-182	88-227
3-point FG pct.....	.363	.388
3-pt FG made per game..	5.1	6.8
FREE THROWS-ATT.....	144-197	176-275
Free throw pct.....	.731	.640
REBOUNDS.....	427	389
Rebounds per game.....	32.8	29.9
Rebounding margin.....	+2.9	-
ASSISTS.....	177	139
Assists per game.....	13.6	10.7
TURNOVERS.....	185	158
Turnovers per game.....	14.2	12.2
Turnover margin.....	-2.1	-
Assist/turnover ratio..	1.0	0.9
STEALS.....	56	101
Steals per game.....	4.3	7.8
BLOCKS.....	41	38
Blocks per game.....	3.2	2.9
WINNING STREAK.....	0	-
Home win streak.....	0	-
ATTENDANCE.....	30101	9422
Home games-Avg/Game....	7-4300	6-1570
Neutral site-Avg/Game..	-	0-0

SCORE BY PERIODS:	1st	2nd		Total
Middle Tennessee.....	366	436	-	802
Opponents.....	350	442	-	792

DATE	OPPONENT	W/L	SCORE	ATTEND
*12/17/06	LOUISIANA-MONROE	L	65-67	3598
*12/28/06	WESTERN KENTUCKY	L	64-73	4828
*12/31/06	at Florida International	W	60-46	551
*01/02/07	at South Alabama	W	59-51	2056
*01/06/07	TROY	L	57-71	3978
*01/10/07	at Florida Atlantic	W	72-68	1004
*1/13/07	at New Orleans	W	76-67	380
*01/17/07	ARKANSAS STATE	L	51-54	3605
*01/20/07	at UALR	W	61-60	4108
*1/25/07	at North Texas	L	53-66	1323
*01/27/07	LOUISIANA-LAFAYETTE	W	71-59	4982
*02/01/07	DENVER	W	75-49	4512
*02/03/07	SOUTH ALABAMA	L	38-61	4598