GOBLUERAIDERS.COM

Middle Tennessee
2007-08 MEN'S BASKETBALL

10 Conference Championships, 6 NCAA Appearances, 2 NIT Appearances

Middle Tennessee Athletic Media Relations ● 1500 Greenland Drive ● Murfreesboro, Tenn. 37132 ● Fax (615) 898-5626
Tony Stinnett, Assistant Media Relations Director (Basketball Contact) ● (615) 904-8209 ● Email - stinnett@goblueraiders.com

SCHEDULE/RESULTS

Overall Record: 2-5

Home:	2-2	**Neutral:**	0-0
Away:	0-3	**Sun Belt:**	0-0

NOVEMBER

15	**San Jose State &**	**L, 77-78**
16	**Lipscomb &**	**W, 68-62**
17	**Appalachian State ^**	**L, 79-84**
20	at Tennessee (SportSouth)	L, 40-109
23	**Tennessee Wesleyan**	**W, 91-48**
26	at Belmont	L, 62-85

DECEMBER

1	at Houston	L, 68-83
12	**Belmont**	**7 PM**
15	**Memphis ^ (ESPN2)**	**6 PM**
18	**Florida International ***	**7 PM**
22	at South Alabama	7:05 PM
29	**Austin Peay**	**7 PM**

JANUARY

2	at Western Ky. *	7 PM
5	**Denver ***	**7 PM**
9	**Florida Atlantic ***	**7 PM**
16	at Troy *	7:30 PM
19	**New Orleans * (ESPN Regional)**	**6 PM**
24	at UL-Monroe *	7:30 PM
27	**North Texas ***	**2 PM**
31	at UL-Lafayette *	7 PM

FEBRUARY

4	at Arkansas State *	7:05 PM
7	**UALR ***	**7 PM**
9	at Florida International *	6:30 PM
14	**South Alabama ***	**7 PM**
16	**Western Ky. * (ESPN Regional)**	**3 PM**
21	at Denver *	8:30 PM
23	at Florida Atlantic *	6 PM

MARCH

1	**Troy ***	**7 PM**
5	First Round SBC !	TBA
8-11	SBC Championships %	TBA

Home games in **bold**
* - Sun Belt Conference games
! - SBC First Round Game (at higher seed, campus sites)
% - SBC Championships, Mobile, Ala.
& - First Shot Tournament, Murfreesboro, Tenn.
^ - Sun Belt Classic, Sommet Center - Nashville, Tenn.

Blue Raiders return from long layoff to face Belmont for second time in 16 days

MIDDLE TENNESSEE
BLUE RAIDERS

Record: 2-5 (0-0 SBC)
Ranking: None
Coach: Kermit Davis
Alma Mater: Mississippi St.
Career record: 222-147/13
School record: 85-72/6
vs. Belmont: 3-1
Last game: Dec. 1, 2007
Lost to Houston, 83-68
MRD: Tony Stinnett
Website: goblueraiders.com

BELMONT
BRUINS

Record: 6-3 (0-0 A-Sun)
Ranking: None
Coach: Rick Byrd
Alma Mater: Tennessee
Career record: 522-297/26
School record: 430-242/21
vs. Middle Tennessee: 4-7
Last game: Dec. 4, 2007
Beat Fisk, 106-49
MRD: Greg Sage
Website: belmont.edu

GAME INFORMATION

Date: Dec. 12, 2007
Location: Murphy Center (11,520) in Murfreesboro, TN
Tipoff: 7:00 PM (CT)
Series: Middle Tennessee leads 18-7
Radio: Blue Raider Network, 106.7-FM "The Fan"; WGNS 1450-AM, 100.5-FM, 101.9-FM
Talent: Charlie McAlexander (PXP) and Tony Stinnett (Analyst)

QUICK HITTERS: Middle Tennessee will face Belmont for the second time in 16 days after playing the Bruins in Nashville (11/26/). The Blue Raiders are 6-1 against Belmont at Murphy Center, including a 2-0 mark under Kermit Davis ... Blue Raider junior point guard Kevin Kanaskie is the son of Penn State associate head coach Kurt Kanaskie ... Kanaskie is eighth all-time at Middle Tennessee with 289 assists ... Blue Raider Head Coach Kermit Davis is third on the all-time wins list at Middle Tennessee with 85 ... Junior guard Calvin O'Neil underwent surgery on his right knee Friday and has begun rehab with athletic trainer Drew Shea. O'Neil suffered the season-ending injury in the sesaon opener vs. San Jose State.

Middle Tennessee Blue Raiders (2-5)

Probable Starters

			Ht.	Wt.	Cl.	Hometown, Previous School	PPG	RPG	APG
G	5	Kevin Kanaskie	6-2	182	Jr.	State College, Pa. (State College HS)	10.7	4.1	4.3
G	11	Nigel Johnson	6-2	185	Jr.	Memphis, Tenn. (Tallahassee CC)	7.0	2.0	3.4
G	23	Demetrius Green	6-4	190	r-Jr.	Lexington, Ky. (Daytona Beach CC)	10.7	4.6	1.4
F	31	Desmond Yates	6-7	220	r-So.	Somerville, Tenn. (Fayette-Ware HS)	11.1	4.3	0.6*
C	45	Theryn Hudson	6-10	250	Jr.	La Vergne, Tenn. (La Vergne HS)	9.1	5.3	0.9

Reserves

G	0	John Hopson	5-10	180	So.	Nashville, Tenn. (Martin Luther King HS)	0.0	0.0	0.0
G	2	Broderick Gilchrest	6-0	175	Fr.	Memphis, Tenn. (Hamilton HS)	3.1	0.4	1.1
G	4	Calvin O'Neil	6-4	195	Jr.	Newark, N.J. (Lutheran Christian Academy)	10.0	4.0	0.0
F	21	Dino Hair	6-9	206	r-So.	Picayune, Miss. (Picayune Memorial HS)	3.3	1.4	0.3
G	22	Darren Avery	6-4	200	r-So.	Corinth, Miss. (Corinth HS)	5.0	1.7	0.3
G	24	Josh Sain	6-5	205	Fr.	Jackson, Tenn. (Liberty Tech Magnet School)	7.3	2.0	0.3
F	54	Uriah Hethington	6-8	220	Jr.	Cairo, Ga. (Okaloosa Walton JC)	4.6	1.7	0.1

*- blocked shots

Head Coach: Kermit Davis, Sixth Season (Mississippi State '82)
Assistant Coaches: Thomas Johnson (Montevallo, '77), Artie Pepelia (Wisconsin-Parkside, '94), Al Pinkins (N.C. State, 98)
Director of Operations: Brian Burg (Mt. Mercy College, 2003)

QUICK FACTS

Location	Murfreesboro, Tenn.
Founded	1911
Enrollment	23,264
President	Dr. Sidney McPhee
Director of Athletics	Chris Massaro
Nickname	Blue Raiders
Colors	Royal Blue & White
Affiliation	Division I
Conference	Sun Belt
Arena	Murphy Center
Capacity	11,520

Basketball Staff

Head Coach	Kermit Davis
Alma Mater	Mississippi State/1982
Career Record	156-122 (10th Season)
Record at MT	85-72 (6th Season)
Assistant Coach	Artie Pepelea
Assistant Coach	Al Pinkins
Assistant Coach	Thomas Johnson
Director of Operations	Brian Burg
Athletic Trainer	Drew Shea
MBB Secretary	Melinda Messick
Office Phone	(615) 898-2916

Media Relations

MBB Contact	Tony Stinnett
Office	(615) 904-8209
Cell	(615) 631-9521
Fax	(615) 898-5626
Email	stinnett@goblueraiders.com
Press Row	(615) 898-2807

History

Seasons of basketball	85th
First season	1913-14
All-time record	984-930
NCAA Tournament Appearances	6/2-6
Last Appearance	1989
NIT Appearances	2/2-2
Last Appearance	1988

Blue Bits

MT's All-Time Record	984-930 (.514)
Consecutive games with 3PT field goal	344
Consecutive games/opponent under 100	3
100-Point games in MT history	64
100-Point games under Davis	0
Record vs. Top 25 teams under Davis	0-8
MT's record from 1913-30	73-37 (.664)
MT's record from 1931-40	49-80 (.380)
MT's record from 1941-50	69-68 (.504)
MT's record from 1951-60	103-145 (.415)
MT's record from 1961-70	101-133 (.432)
MT's record from 1971-80	162-105 (.607)
MT's record from 1981-90	178-120 (.597)
MT's record from 1991-00	146-135 (.520)
MT's record from 2001-Present	104-108 (.491)

2007-08 SUN BELT STANDINGS (AS OF 12/10)

EAST	OVERALL						SUN BELT			
STANDINGS	W	L	Pct	Stk.	L5	L10	W	L	Pct.	Stk.
WKU	7	2	.778	W2	4-1	7-2	0	0	.000	-
South Alabama	6	3	.667	W2	3-2	6-3	0	0	.000	-
Troy	4	4	.500	W3	3-2	4-4	0	0	.000	-
Florida International	3	4	.429	L1	1-4	3-4	0	0	.000	-
Middle Tennessee	**2**	**5**	**.286**	**L2**	**1-4**	**2-5**	**0**	**0**	**.000**	**-**
Florida Atlantic	2	7	.222	W1	1-4	2-7	0	0	.000	-

WEST	OVERALL						SUN BELT			
STANDINGS	W	L	Pct	Stk.	L5	L10	W	L	Pct.	Stk.
UALR	7	1	.875	W5	5-0	7-1	0	0	.000	-
New Orleans	5	1	.833	W1	4-1	5-1	0	0	.000	-
North Texas	6	2	.750	W1	3-2	6-2	0	0	.000	-
ULM	4	4	.500	W3	3-2	4-4	0	0	.000	-
Denver	3	4	.429	W1	2-3	2-3	0	0	.000	-
Arkansas State	3	5	.375	W1	3-2	3-5	0	0	.000	-
Louisiana-Lafayette	1	4	.200	L4	1-4	1-4	0	0	.000	-

Closer look at Belmont

Belmont is coming off an eight-day break for semester exams and will bring a 6-3 mark into its game at Middle Tennessee. The Bruins are led by senior guard Justin Hare, who is averaging a team-high 13.9 points per game, while junior forward Matthew Dotson is averaging 10.5 points. Belmont has picked up key non-conference wins at Alabama and Cincinnati this season, and it suffered a 90-49 setback at No. 17-ranked Xavier, Dec. 1. Bruins coach Rick Byrd has utilized his deep bench in the early going as Belmont has used seven different starting lineups in the first nine games and 10 players on the roster are averaging double figures in minutes played. The 3-point shot has been a consistent weapon for Belmont, which has connected for 10-plus 3-pointers in its first nine games.

Statistical comparison

MT	Stat	BU
69.3	Points	77.2
29.7	Rebounds	36.3
9.1	Offensive Rebounds	11.3
12.6	Assists	16.3
7.1	Steals	9.6
1.7	Blocks	1.9
.453	Field Goal Percentage	.451
.325	3-Point FG Percentage	.360
.673	Free Throw Percentage	.759
21.4	Free Throw Attempts	18.4
16.2	Turnovers	15.3

Belmont, Middle Tennessee meet for 26th time

Middle Tennessee leads the all-time series against Belmont, 18-7, in a series dating to the 1953-54 season. The teams played earlier this season with the Bruins breaking a three-game losing streak to the Blue Raiders with an 85-62 win (11/26) in Nashville. The Blue Raiders are 6-1 against Belmont at Murphy Center, including a 2-0 mark under Head Coach Kermit Davis. Middle Tennessee is 6-4 against Belmont over the last 10 games and the Blue Raiders are 3-1 against the Bruins under Davis. The series has been one of streaks. The Blue Raiders have had win streaks of five and nine during the series. Belmont's longest win streak in the series is three.

Blue Raiders forced to carry on without O'Neil, Vogelsberg

Middle Tennessee is down two scholarship players it counting on heavily prior to the 2007-08 season. Junior guard Calvin O'Neil underwent surgery on his right knee (12/7) and has begun rehab with athletic trainer Drew Shea. O'Neil suffered the season-ending injury in the season opener against San Jose State. Regarded as the team's top perimeter defender and all-around leader, O'Neil entered the season with 53 career games in his first two seasons, including 24 starts. Vogelsberg took a redshirt for the 2006-07 season after suffering a broken bone in his right foot prior to the start of the season. After taking additional time off during the summer to recover from three different surgeries in as many years, Vogelsberg informed Head Coach Kermit Davis of his decision to bypass his senior season citing the excessive injuries and pain to his body as the reasons. Vogelsberg led the team in scoring as a junior in 2005-06 and earned All-Sun Belt Conference. He was also a preseason all-SBC pick in 2006-07.

Newcomer Green making adjustment

Junior guard Demetrius Green is making a smooth transition into Division I basketball after sitting out last season following his transfer from Daytona Beach Community College. Green has played his best basketball of late and is averaging a team-high 14.3 points over the last three games. Green is also averaging five rebounds, shooting 56 percent (15-of-27) from the field, 42 percent (5-of-12) from 3-point range and averaging 30.7 minutes per game during this three-game span.

MEDIA INFORMATION

Blue Raiders On the Air

All Middle Tennessee basketball games may be heard on 106.7-FM The Fan, as well as WGNS 1450-AM, 100.5-FM, and 101.9-FM. All Blue Raider broadcasts also are carried on the web at GoBlueRaiders.com. Nine-time SEC Broadcaster of the Year Charlie McAlexander begins his first season as the Blue Raiders' play-by-by announcer in 2007-08, with assistant media relations director Tony Stinnett providing color analysis. McAlexander won the prestigious Lindsey Nelson Award in 2006 and he is the only announcer in SEC history to be named Sportscaster of the Year at four different league schools in four different states (Mississippi, Vanderbilt, Kentucky and South Carolina.) McAlexander was elected to the National Sportscasters and Sportswriters Association (NSSA) Board of Directors in 1993 and he was named President of the association in 1995.

Kermit Davis Call-in Show

The Kermit Davis Call-In Show begins Monday, Jan. 7 and airs each Monday for the remainder of the season. The weekly radio show can be heard at 106.7-FM, WGNS 1450-AM, 100.5-FM, and 101.9-FM. The show originates from Bluesboro on the Square in Downtown Murfreesboro from 7-to-8 p.m. The number to call with questions or comments for coach Davis is 1-888-RAIDERS. Charlie McAlexander is the host.

Kermit Davis TV Show

The Kermit Davis television show is aired each week on CSS, CSN49, and Fox College Sports- CSS Regional. Kermit Davis and host Chip Walters will review the previous week with commentary and highlights, as well as preview the week ahead. Following is the time and day when the show airs: Sunday at 10:30 p.m. on Comcast, Ch. 18 (locally), Monday at 6:30 a.m. on CSS, Monday at 7:30 p.m. on Comcast 49, and Wednesday at 3 p.m. on CSS.

Pregame Interviews

Middle Tennessee players will not be available for any media activities on the day of the game at home or away; however, head coach Kermit Davis will be available for five minutes following the team's gameday preparation practice. Media are suggested to contact Tony Stinnett in advance to arrange this interview.

Postgame Interviews

The Middle Tennessee locker room is closed at home and on the road. Requested Blue Raider basketball players will be made available for postgame interviews in the media room at all home games following a 10-minute cooling off period. Head Coach Kermit Davis will conduct his postgame radio show at press row and then he will be brought to the media room.

Tracking the Blue Raiders...

Opponent	Big Lead	Big Deficit	Best Run	Opp. Run	Record
San Jose State	2	17	15-6	13-0	0-1
Lipscomb	16	5	17-1	8-1	1-1
Appalachian State	5	15	17-7	12-1	1-2
at Tennessee	0	71	2-0	21-2	1-3
Tennessee Wesleyan	43	3	30-9	11-0	2-3
at Belmont	1	32	14-6	16-0	2-4
at Houston	2	23	4-0	14-0	2-5
Belmont					
vs. Memphis					
Florida International					
at South Alabama					
Austin Peay					
at Western Kentucky					
Denver					
Florida Atlantic					
at Troy					
New Orleans					
at UL-Monroe					
North Texas					
at UL-Lafayette					
at Arkansas State					
UALR					
at Florida International					
South Alabama					
Western Kentucky					
at Denver					
at Florida Atlantic					
Troy					

Kanaskie climbing career charts

Kevin Kanaskie is starting to make a move on the Middle Tennessee career records charts with two seasons remaining. The State College, Pa., native moved into eighth all-time with 281 career assists after dishing out seven against Tennessee Wesleyan (11/23/07). He now has 289 career assists. Kanaskie is 11 assists shy of becoming only the eighth player in Middle Tennessee's 85-plus seasons to record 300 or more assists in a career. No. 7 on the list is Pancakes Perry, who had 303 assists from 1979-83. Kanaskie has also moved into the career 3-point field goals made list with 95 during his career. Kanaskie has connected on 11 long-range shots so far this season and needs five more to become one of only 10 players in school history to have 100 or more 3-pointers during their career. Kanaskie has hit at least one 3-pointer in 27 of the last 28 games, dating to last season. The junior guard scored his 575th career point against Houston.

Hudson cracks career marks

Center Theryn Hudson is starting to come into his own as one of the SBC's top big men in his third season in the Blue Raider program. Hudson's .574 career field goal percentage is currently tied for third on the all-time Middle Tennessee list. Hudson is also 13th on the career blocks list with 40 and needs six to break into the top 10.

Kanaskie named to All-Sun Belt team

Middle Tennessee junior guard Kevin Kanaskie was named to the preseason All-Sun Belt Conference team, earning a spot on the third team in a vote of league coaches. He was named to the All-SBC team in 2006-07 after becoming the only player in Middle Tennessee history to lead the team in scoring (12.2), 3-point field goals made (67), and assists (185) in the same season. He led the Sun Belt in assists and assist/turnover ratio. Kanaskie scored double figures in 20 games and led the team in scoring 13 times.

Middle Tennessee's Career Assists Leaders

1.	463	Gerald Harris	1986-90
2.	452	Duane Washington	1985-87
3.	399	Richard Duncan	1996-99
4.	342	Tim Gaither	1992-96
5.	326	Chris Rainey	1986-89
6.	313	James Johnson	1984--86
7.	303	Pancakes Perry	1979-83
8.	**289**	**Kevin Kanaskie**	**2005-Present**

Middle Tennessee's Career 3-Point Field Goal Leaders

1.	222	Robert Taylor	1989-93
2.	185	Tommy Gunn	2000-04
3.	180	Chris Rainey	1986-89
4.	172	Freddie Martinez	1996-01
5.	115	Mike Dean	2003-05
6.	114	Fats Cuyler	2003-06
7.	106	Nod Carter	1995-97
8.	103	Richard Duncan	1996-99
9.	101	Tim Gaither	1992-96
10.	**95**	**Kevin Kanaskie**	**2005-Present**

Middle Tennessee's Career Field Goal Percentage Leaders

1.	.664	Warren Kidd (496-747)	1990-93
2.	.592	Jerry Beck (513-866)	1978-82
3.	**.574**	**T. Hudson (148-258)**	**2004-**
4.	.574	Bob Martin (331-577)	1976-78
5.	.573	Kyle Young (318-555)	2002-07

Middle Tennessee's Career Block Shot Leaders

1.	185	Warren Kidd	1990-93
2.	166	Lee Nosse	1997-00, '02
3.	81	Chris Ingram	1987-91
4.	59	Kyle Young	2003-07
5.	54	Tommy Gunn	2000-04
13.	**40**	**Theryn Hudson**	**2004-Present**

HEAD COACH KERMIT DAVIS

Kermit Davis File

In five-plus seasons at Middle Tennessee, Kermit Davis has established himself as one of the most successful men's basketball coaches in program history, and he's done so while rebuilding a program that had fallen on hard times. Prior to Davis' hiring in April, 2002, Middle Tennessee had endured losing seasons in three of the four previous years - and was one season removed from a 5-22 campaign, the worst in school history. The Blue Raiders registered four straight winning seasons under Davis to start his Blue Raider coaching career, making him only one of two of the 19 Middle Tennessee men's basketball coaches to start his Blue Raider career with four straight winning campaigns. The other was Bruce Stewart. The Blue Raiders' game against Indiana State (11/30/06) was Davis' 125th at Middle Tennessee. Davis' record after 125 games at Middle Tennessee was 71-54, making him the second-winningest coach in program history after 125 games. Davis is third on the all-time Middle Tennessee wins list with 85.

ACCOMPLISHMENTS

- 1989 Big Sky Regular Season/Tourney Champs/NCAA Regional appearance
- 1989 Big Sky Coach of the Year
- 1990 Big Sky Regular Season/Tourney Champs/NCAA Regional appearance
- 1990 Big Sky Coach of the Year
- 1994 No. 4 final ranking at Chipola
- 2000 SEC Championship/Sweet 16
- 2003 Sun Belt Coach of the Year

COACHING STOPS

●1983-84	Mississippi State
●1985-86	Southwest Mississippi CC
●1987-90	Idaho
●1991	Texas A&M
●1992-94	Chipola JC
●1995-96	Utah State
●1997	Idaho
●1998-02	LSU
●2003-present	Middle Tennessee

NOTEWORTHY

- Youngest junior college coach in the country at Southwest JC at age 24
- Youngest Division I head coach in the nation at Idaho at age 28
- Tabbed coach of the year three times in nine seasons as a Division I head coach

Kermit Davis vs ...

Alabama	0-2
Alabama State	2-0
Appalachian State	0-1
Arkansas	0-3
Arkansas-Little Rock	3-6
Arkansas State	7-2
Auburn	0-2
Austin Peay	2-3
Boise State	4-3
Baylor	1-1
Belmont	3-1
Brooklyn College	1-0
Cal Poly	0-1
Cal State-Fullerton	1-0
Centenary	2-0
Chattanooga	1-1
Christian Brothers	1-0
Cincinnati	0-1
College of Charleston	0-1
Covenant College	1-0
Cumberland	1-0
Delaware	1-0
Denver	4-3
East Carolina	0-1
Eastern Michigan	0-1
Eastern Oregon State	1-0
Eastern Washington	6-0
Florida Atlantic	3-0
Florida International	9-1
Freed-Hardeman	1-0
Gonzaga	2-1
Hawaii-Hilo	1-0
Houston	0-3
Idaho State	6-0
Indiana State	1-1
IP-Fort Wayne	3-0
IUPUI	1-0
Kansas	0-1
Kansas State	0-1
Kennesaw State	1-0
Kent State	1-1
Lambuth	1-0
Lewis-Clark State	1-0
Liberty	0-1
Lipscomb	1-0
Long Beach State	1-0
Louisiana-Lafayette	2-5
Louisiana-Monroe	0-2
Louisville	0-2
Memphis	0-2
Mercer	1-0
Mississippi Valley State	1-1
Montana	4-1
Montana State	4-1
Murray State	0-2
Nebraska	2-0
Nevada	2-4
New Mexico State	3-3
New Orleans	4-1
North Texas	5-3
Northern Arizona	4-0
Oklahoma	0-1
Pacific	0-1
Portland	1-0
Portland State	2-0
Purdue	0-2
Rice	0-3
Robert Morris	0-1
St. Martin's	1-0
Sam Houston State	1-0
San Jose State	0-1
Simon Fraser	3-0
SMU	0-2
South Alabama	4-5
South Carolina State	1-0
South Dakota State	2-0
Southern Utah	2-1
Southwest Missouri State	0-1
TCU	0-2
Tennessee	0-2
Tennessee State	3-0
Tennessee Tech	0-2
Tennessee Wesleyan	3-0
Texas	0-2
Texas College	1-0
Texas Southern	1-1
Texas Tech	2-1
Toledo	1-1
Troy	1-3
UC-Irvine	1-0
UC-San Diego	1-0
UC-Santa Barbara	0-1
UNC-Greensboro	0-1
UNLV	0-1
Utah State	1-3
UT Martin	1-0
Villanova	0-1
VCU	1-1
Western Montana	1-0
Western Kentucky	4-8
Washington	0-1
Washington State	3-1
Weber State	3-1
Whitman	1-0
Whitworth	1-0
Willamette	1-0
Wyoming	1-1
Totals	**156-122**

Kermit Davis Head Coaching Stops ...

Season	School	Record
1984-85	Southwest Miss. CC	17-9
1985-86	Southwest Miss. CC	22-11
1988-89	Idaho	25-6
1989-90	Idaho	25-6
1990-91	Texas A&M	8-21
1993-94	Chipola JC	27-5
1996-97	Idaho	13-17
2002-03	Middle Tennessee	16-14
2003-04	Middle Tennessee	17-12
2004-05	Middle Tennessee	19-12
2005-06	Middle Tennessee	16-12
2006-07	Middle Tennessee	15-17
2007-08	Middle Tennessee	2-5
Totals	**12th season**	**222-147**
Div. I	**10th season**	**156-122**
MT	**6th season**	**85-72**

HEAD COACH KERMIT DAVIS

Davis among leaders

Kermit Davis joined Bruce Stewart as the only head coaches in program history to begin their Blue Raider careers with four straight winning seasons in 2005-06. Davis moved into fourth on the Blue Raider career wins list with his 77th victory at UALR (01/20/07). He finished 2006-07 with 83 career victories and currently is third all-time with 85 wins. Jimmy Earle is the program's all-time winningest coach with 164 wins. Davis also is third in winning percentage (.541) among Blue Raider men's basketball coaches with a minimum of 50 games coached, trailing only Jimmy Earle (.614), and Bruce Stewart (.648).

Davis produces third-best wins mark after 150 games

Kermit Davis coached in 150 games in his first five seasons as Middle Tennessee's head coach and his 83-67 mark in those contests represent the third most wins for a Blue Raider head coach in his first 150 games. Bruce Stewart (101-49) and Jimmy Earle (89) are the only former Blue Raider coaches with more wins in their first 150 games.

Davis notches 220th win

Kermit Davis secured his 220th win as a head coach when Middle Tennessee beat defending SBC champion and No. 1 seed South Alabama in the 2007 SBC quarterfinals. He owns 156 wins in his ninth season at the Division I level and 66 in three years in junior college.

MT All-Time Coaching Leaders

By Wins

1.	Jimmy Earle	(1970-79)	164-103
2.	Bruce Stewart	(1985-91)	141-76
3.	**Kermit Davis Jr.**	**(2003 -)**	**85-72**
3.	Randy Wiel	(1997-02)	84-90
4.	Charles Greer	(1950-56)	76-104
6.	Stan Simpson	(1980-84)	71-66
7.	David Farrar	(1992-96)	61-73
8.	Ed Diddle Jr.	(1956-62)	56-80
9.	Frank Faulkinberry	(1927-33)	48-42
10.	Ken Trickey	(1966-69)	45-54
11.	Alfred Miles	(1914-15; 1923-24)	27-6
12.	Bill Stokes	(1963-65)	26-43
13.	E.W. Midgett	(1940-42)	25-35
14.	E.K. Patty	(1947-48)	24-20
15.	Guy Stephenson	(1925-26)	15-11
15.	Johnny Floyd	(1936-39)	15-34
17.	Charles Murphy	(1949)	11-12
18.	E.M. Waller	(1934-35)	7-13
19.	O.L. Freeman	(1946)	4-0

By Winning Percentage (Minimum 50 games coached)

1.	Bruce Stewart	(217 games)	.648
2.	Jimmy Earle	(267 games)	.614
3.	**Kermit Davis Jr.**	**(157 games)**	**.541**
4.	Frank Faulkinberry	(90 games)	.534
5.	Stan Simpson	(137 games)	.518
6.	Randy Wiel	(174 games)	.483
7.	Ken Trickey	(99 games)	.455
7.	David Farrar	(134 games)	.455
9.	Charles Greer	(180 games)	.422
10.	E.W. Midgett	(60 games)	.417
11.	Ed Diddle Jr.	(136 games)	.412
12.	Bill Stokes	(69 games)	.377

MIDDLE TENNESSEE UNDER DAVIS

	Overall	07-08
Overall Record	85-72	2-5
Home	48-23	2-2
Away	28-40	0-3
Neutral	9-9	0-0
vs. Sun Belt	47-38	0-0
Home	21-16	0-0
Away	20-17	0-0
Tourney	6-5	0-0
Nonconference	39-32	2-4
Home	27-6	2-2
Away	7-21	0-3
Neutral	5-5	0-0
In Overtime	5-6	0-0
Leading at the Half	64-12	1-0
Leading with 5:00 Left	74-12	2-0
vs. Ranked Opponents	0-8	0-1
In Televised Games	10-16	0-1
MT Shoots >50%	32-7	1-0
MT Shoots <50%	52-63	1-5
Opponent Shoots >50%	4-26	0-5
Opponent Shoots <50%	81-44	2-0
MT Outshoots Opp.	72-7	2-0
MT Outrebounds Opp.	65-31	1-2
Opp. Outrebounds MT	18-37	1-2
MT Attempts More FTs	56-14	0-1
Opp. Attempts More FTs	26-57	2-4
In November	12-15	2-4
In December	20-17	0-1
In January	24-19	0-0
In February	23-14	0-0
In March	6-6	0-0
In April	0-0	0-0
Final Margin 10 or less.	46-42	1-2
Final Margin > 20 points	17-11	1-2
MT Scores < 60 points	4-25	0-1
MT Scores 60+ points	25-31	1-2
MT Scores 70+ points	31-13	0-2
MT Scores 80+ points	17-1	0-0
MT Scores 90+ points	8-0	1-0
MT Scores 100+ points	0-0	0-0

Blue Raiders picked third in preseason Sun Belt poll

Middle Tennessee was picked to finish third in the SBC East Division in a preseason vote of the league's head coaches. The Blue Raiders received 51 points in the voting to finish behind Western Kentucky and South Alabama, respectively. Louisiana-Monroe was the favorite to win the West.

Yates heeds coach's plea for better board work

Desmond Yates has been a consistent scorer for the Blue Raiders in his one-plus seasons as a Blue Raider but Head Coach Kermit Davis has consistently said his prized recruit needed to improve in the rebounding department in order to become a more complete player. Yates averaged 10.9 points as a freshman but just 3.4 rebounds. Numbers support Davis' reasoning as Yates averaged 20.2 points in the six games in which he pulled six or more rebounds as a freshman. After averaging just 2.7 caroms in the first three games of the 2007-08 season Davis challenged Yates to either improve his rebounding from the 4 position or see his playing time decrease. The warning did not fall on deaf ears as Yates is averaging 5.5 rebounds over the last three games. Coincidentally, he is averaging 13.7 points during the last three games which is second on the team over this three-game span.

What's in a name? Yates prefers 'Boogie'

Junior forward Desmond Yates' nickname is "Boogie," which he says was given to him by his grandmother when he was 1-year-old. Yates isn't sure why his grandmother gave him the particular nickname but he has always liked it and prefers to go by "Boogie," as opposed to Desmond.

Green strong in Blue Raider debut

Junior guard Demetrius Green's long-awaited debut lived up the hype. Green sat out the 2006-07 season after transferring from Daytona Beach Community College but he made up for lost time with a sensational debut for the Blue Raiders. Green scored 17 points and pulled six rebounds, both game highs, against San Jose State in the season opener. He was 6-of-6 from the field, including 2-of-2 from 3-point range.

Players shine in Raider debuts

While Demetrius Green made the most noise in his Blue Raider debut, he was not the only Middle Tennessee player to debut during the First Shot Exempt Tournament. All three Blue Raider newcomers debuted in the tournament and they scored. In addition to Green, Broderick Gilchrest and Uriah Hethington saw action against San Jose State. Gilchrest, a freshman from Memphis, played six minutes and had one point against the Spartans and Hethington, a 6-8 junior forward from Cairo, Ga., played 10 minutes and had four points.

Middle Tennessee, WKU in Sun Belt Classic

Middle Tennessee and Western Kentucky will be featured live on national television when they play host to the Sun Belt Classic Dec. 15 at the Sommet Center in Nashville. Middle Tennessee will face Memphis at 6 p.m., in a game that will be televised on ESPN2, while WKU faces Tennessee at 8:30 p.m., on ESPNU. Officials at Middle Tennessee and Western Kentucky are expecting sellouts for the Sun Belt Classic.

Outshooting foes has been key

Outshooting the opposition does not guarantee victory for Middle Tennessee but it is a trend that comes as close to perfection as any under coach Kermit Davis. The Blue Raiders are 71-7 overall under Davis when the shooting percentage is higher than the opponent. Middle Tennessee had won 29 straight when outshooting the opposition before suffering a 75-69 overtime setback to Toledo last season, despite shooting 58 percent from the field. Overall, Middle Tennessee has won 44 of the last 49 games played when it has a higher shooting percentage than the opposition.

Blue Raiders ink two during NCAA Early Signing Period

Middle Tennessee signed two players to national letters of intent during the NCAA Early Signing Period, which began Wednesday (11/14). The Blue Raiders landed in-state prospect DeMario Williams from Culleoka High School, and they also signed Aundra Williams, a highly-regarded forward from Orlando, Fla. DeMario Williams is a top-10 prospect in Tennessee and he averaged 18 points, eight assists and eight rebounds in 2006-07. The 6-3 point guard is a two-time Mr. Basketball Finalist. He is one of two players to be named Mr. Basketball Finalist in Tennessee as a sophomore and junior. The other was former North Carolina standout and NBA first-round pick Brandan Wright. Aundra Williams is a 6-8, 235-pound forward at Boone High in Orlando, Fla. He was rated a top-50 Florida prospect by Hoopscoop and the ABA team Miami Tropics' recruiting service.

2007-08 SBC Preseason Coaches Poll
First-place votes in parenthesis
East Division

1. Western Kentucky (13) 78
2. South Alabama 59
3. **Middle Tennessee 51**
4. Florida Atlantic 43
5. Florida International 25
6. Troy 17

West Division

1. Louisiana-Monroe (9) 85
2. North Texas (1) 71
3. Arkansas State (2) 62
4. New Orleans (1) 61
5. Louisiana-Lafayette 37
6. UALR 35
7. Denver 13

2007-08 Preseason All-SBC Team
First Team

Adrian Banks, Arkansas State, Sr., G
Carlos Monroe, Florida Atlantic, Jr., F
Bo McCalebb, New Orleans, Sr., G
Demetric Bennett, South Alabama, Sr., G
Courtney Lee, Western Kentucky, Sr., G/F

Second Team

Alex Galindo, Florida International, Jr., F
David Dees, Louisiana-Lafayette, Sr., G
Tony Hooper, Louisiana-Monroe, Jr., G
O'Darien Bassett, Troy, Sr., G
Tyrone Brazelton, Western Kentucky, Sr., G

Third Team

Elijah Millsap, Louisiana-Lafayette, So., G
Kevin Kanaskie, Middle Tennessee, Jr., G
Quincy Williams, North Texas, Sr., F
Keith Wooden, North Texas, Sr., F/C
Daon Merritt, South Alabama, Sr., G

Player of the Year

Bo McCalebb, New Orleans, Sr., G

Did you know?

Middle Tennessee has hit at least one 3-pointer in 344 consecutive games. The last time the Blue Raiders failed to hit a shot from beyond the arc was Jan. 20, 1996 at Morehead State.

Yates looking to surpass outstanding rookie season

Desmond Yates enjoyed a breakout freshman season for Middle Tennessee and he believes the invaluable experience he gained as a rookie will enable him to have an even stronger sophomore campaign. Yates proved to be one of the best true freshmen to play for the Blue Raiders as he averaged right at 11 points, started 18 games and played in all 32. Yates had 19 double-figure scoring games and he led the team in scoring 10 times. In order to continue to improve and elevate his game Yates needs to become more of a force on the boards. The 6-foot-7 forward averaged 3.4 rebounds as a freshman.

NUMEROLOGY

1

Middle Tennessee was first in the SBC in scoring defense, allowing just 63.8 points per game, last season.

2

The preconference schedule includes contests against two current Top 10 teams. Memphis is No. 3 in the AP and Coaches Polls, and Tennessee is No. 7 in both polls. Non-conference opponent Houston is receiving votes in the AP Top 25 poll.

8

Returning letterwinners from the 2006-07 squad. Of the nine players who saw action last season, seven were either freshmen or sophomores.

17

Middle Tennessee is averaging 17 wins per season in Kermit Davis' first five seasons leading the program. That is the second-highest average for any Blue Raider coach after his first five seasons.

24

Blue Raiders are 24-1 under Kermit Davis when scoring 80 or more points.

71-7

Middle Tennessee's record under Davis when the Blue Raiders outshoot their opponent.

212

Consecutive games without allowing opponent to score 100 points.

221

Career wins for Kermit Davis as head coach.

272

Career assists for Kevin Kanaskie, which is ninth on the all-time list at Middle Tennessee.

339

Consecutive games Middle Tennessee has made at least one 3-point field goal.

TV/RADIO SPEED CHART

0 - JOHN HOPSON
5-10 ■ 180 ■ SO
Nashville, Tenn.

2 - BRODERICK GILCHREST
6-0 ■ 175 ■ FR
Memphis, Tenn.

4 - CALVIN O'NEIL
6-4 ■ 195 ■ JR
Newark, N.J.

5 - KEVIN KANASKIE
6-2 ■ 182 ■ JR
State College, Pa.

11 - NIGEL JOHNSON
6-2 ■ 185 ■ JR
Memphis, Tenn.

21 - DINO HAIR
6-9 ■ 206 ■ SO
Picayune, Miss.

22 - DARREN AVERY
6-4 ■ 200 ■ SO
Corinth, Miss.

23 - DEMETRIUS GREEN
6-4 ■ 190 ■ JR
Lexington, Ky.

24 - JOSH SAIN
6-5 ■ 205 ■ FR
Jackson, Tenn.



31 - DESMOND YATES
6-7 ■ 220 ■ SO
Somerville, Tenn.

45 - THERYN HUDSON
6-10 ■ 250 ■ JR
La Vergne, Tenn.

54 - URIAH HETHINGTON
6-8 ■ 220 ■ JR
Cairo, Ga.

KERMIT DAVIS
Head Coach
Sixth season

THOMAS JOHNSON
Assistant Coach
Second season

ARTIE PEPELEA
Assistant Coach
Second season

AL PINKINS
Assistant Coach
Fifth season

BRIAN BURG
Director of Operations
First season

ROSTER

NUMERICAL LISTING

NO.	NAME	POS.	HT.	WT.	CL	HOMETOWN/LAST SCHOOL
0	John Hopson	G	5-10	180	So.	Nashville, Tenn./Martin Luther King HS
2	Broderick Gilchrest	G	6-0	175	Fr.	Memphis, Tenn./Hamilton HS
4	Calvin O'Neil	G	6-4	195	Jr.	Newark, N.J./Lutheran Christian Academy
5	Kevin Kanaskie	G	6-2	182	Jr.	State College, Pa./State College HS
11	Nigel Johnson	G	6-2	185	Jr.	Memphis, Tenn./Tallahassee CC
21	Dino Hair	F	6-9	206	r-So.	Picayune, Miss./Picayune Memorial HS
22	Darren Avery	G	6-4	200	r-So.	Corinth, Miss./Corinth HS
23	Demetrius Green	G	6-4	190	r-Jr.	Lexington, Ky./Daytona Beach CC
24	Josh Sain	G/F	6-5	205	Fr.	Jackson, Tenn./Liberty Tech Magnet HS
31	Desmond Yates	F	6-7	220	r-So.	Somerville, Tenn./Fayette-Ware HS
45	Theryn Hudson	C	6-10	250	Jr.	La Vergne, Tenn./La Vergne HS
54	Uriah Hethington	F	6-8	220	Jr.	Cairo, Ga./Okaloosa Walton JC

ALPHABETICAL LISTING

NO.	NAME	POS.	HT.	WT.	CL	HOMETOWN/LAST SCHOOL
22	Darren Avery	G	6-4	200	r-So.	Corinth, Miss./Corinth HS
2	Broderick Gilchrest	G	6-0	175	Fr.	Memphis, Tenn./Hamilton HS
23	Demetrius Green	G	6-4	190	r-Jr.	Lexington, Ky./Daytona Beach CC
21	Dino Hair	F	6-9	206	r-So.	Picayune, Miss./Picayune Memorial HS
54	Uriah Hethington	F	6-8	220	Jr.	Cairo, Ga./Okaloosa Walton JC
0	John Hopson	G	5-10	180	So.	Nashville, Tenn./Martin Luther King HS
45	Theryn Hudson	C	6-10	250	Jr.	La Vergne, Tenn./La Vergne HS
11	Nigel Johnson	G	6-2	185	Jr.	Memphis, Tenn./Tallahassee CC
5	Kevin Kanaskie	G	6-2	182	Jr.	State College, Pa./State College HS
4	Calvin O'Neil	G	6-4	195	Jr.	Newark, N.J./Lutheran Christian Academy
24	Josh Sain	G/F	6-5	205	Fr.	Jackson, Tenn./Liberty Tech Magnet HS
31	Desmond Yates	F	6-7	220	r-So.	Somerville, Tenn./Fayette-Ware HS

COACHING STAFF

Head Coach: Kermit Davis (Mississippi State, 1982)
Assistant Coach: Thomas Johnson (Montevallo, 1977)
Assistant Coach: Artie Pepelea (Wisconsin-Parkside, 1994)
Assistant Coach: Al Pinkins (North Carolina State, 1998)
Director of Operations: Brian Burg (Mt. Mercy College, 2003)

Pronunciation Guide

Broderick Gilchrest . . . Broad-er-rick GIL-crest
Dino Hair . . . . . Dean-OH
Theryn Hudson . . . . . THAIR-an
Uriah Hethington . . . . . Your-RYE-uh
Kevin Kanaskie . . . . . Kuh-NAS-key

07-08 TRENDS

Overall Record	2-5
When the Blue Raiders ...	**they are...**
Play day games	0-0
Play night games	2-5
Lead at halftime	1-0
Trail at halftime	1-5
Tied at halftime	0-0
Lead with 5:00 remaining	2-0
Trail with 5:00 remaining	0-5
Tied with 5:00 remaining	0-0
In overtime	0-0
Shoot better from field than opponent	2-0
Shoot worse from field than opponent	0-5
Shoot same from field as opponent	0-0
Shoot better from 3-point than opponent	2-0
Shoot worse from 3-point than opponent	0-5
Shoot same from 3-point as opponent	0-0
Shoot better from line than opponent	1-3
Shoot worse from line than opponent	1-2
Shoot same from line as opponent	0-0
Outrebound opponent	1-2
Are outrebounded by opponent	1-2
Are even in rebounds with opponent	0-1
Have more offensive rebounds than opponent	1-3
Have fewer offensive rebounds than opponent	1-1
Have the same number of offensive rebounds	0-1
Have more defensive rebounds than opponent	1-1
Have fewer defensive rebounds than opponent	1-4
Have the same number of defensive rebounds	0-0
Have more assists than opponent	2-0
Have fewer assists than opponent	0-5
Have same number of assists	0-0
Commit fewer turnovers than opponent	2-2
Commit more turnovers than opponent	0-2
Commit the same number of turnovers	0-1
Bench outscores opponent's	2-2
Bench is outscored by opponent's	0-3
Bench points are even	0-0
Shoot 50 percent or better	1-0
Shoot less than 50 percent	1-5
Allow opponent to shoot 50 percent or better	0-5
Hold opponent to below 50 percent	2-0

Points Scored/Allowed Summary

Record When Scoring		Record When Allowing
0-1	**40-49**	1-0
0-0	**50-59**	0-0
1-2	**60-69**	1-0
0-2	**70-79**	0-1
0-0	**80-89**	0-3
1-0	**90-99**	0-0
0-0	**100+**	0-1

Record When Margin Is ...

1 (pt.)	2	3	4	5	6
0-1	0-0	0-0	0-0	0-1	1-0
7	**8**	**9**	**10-15**	**16-20**	**20+**
0-0	0-0	0-0	0-1	0-0	1-2

Record By Month

Nov.	Dec.	Jan.	Feb.	March
2-4	0-1	0-0	0-0	0-0

Record By Day of the Week

Sun.	Mon.	Tue.	Wed.	Thurs.	Fri.	Sat.
0-0	0-1	0-1	0-0	0-1	2-0	0-2

Starters/Non-Starters Production Summary

	Starters Total/%Team	Bench Total/% Team
Minutes	959/68.5	441/31.5
Points	326/67.2	159/32.8
Rebounds	133/63.9	75/36.1

Miscellaneous Statistics

		Games	Double Figure Scoring	20-Pt. Games	Double Figure Reb(Ast)	Double Doubles
2	Gilchrest	7	0	0	0	0
4	O'Neil	1	1	0	0	0
5	Kanaskie	7	4	0	0	0
11	Johnson	7	2	0	0	0
21	Hair	7	1	0	0	0
22	Avery	7	0	0	0	0
23	Green	7	4	1	0	0
24	Sain	3	1	0	0	0
31	Yates	7	4	1	0	0
45	Hudson	7	2	0	0	0
54	Hethington	7	0	0	0	0

Starting Lineups

Kanaskie, Johnson, Green, Yates, Hudson 2-3
Kanaskie, Johnson, Gilchrest, Hair, Hethington 0-1
Kanaskie, Johnson, O'Neil, Yates, Hudson 0-1

TEAM HIGHS/LOWS

MIDDLE TENNESSEE HIGHS

POINTS	91	vs. Tennessee Wesleyan (11/23/07)
FG MADE	37	vs. Tennessee Wesleyan (11/23/07)
FG ATT.	67	vs. Appalachian State (11/17/07)
FG PCT	.569 (37-65)	vs. Tennessee Wesleyan (11/23/07)
3FG MADE	7	at Houston (12/01/07)
3FG ATTEMPTS	21	vs. Appalachian State (11/17/07)
3FG PCT	.500 (6-12)	vs. San Jose State (11/15/07)
FT MADE	21	vs. San Jose State (11/15/07)
FT ATT.	32	vs. Lipscomb (11/16/07)
FT PCT.	.762 (16-21)	vs. Appalachian State (11/17/07)
REBOUNDS	40	vs. Tennessee Wesleyan (11/23/07)
ASSISTS	20	vs. Tennessee Wesleyan (11/23/07)
STEALS	13	vs. Tennessee Wesleyan (11/23/07)
BLOCKS	4	vs. Tennessee Wesleyan (11/23/07)
TURNOVERS	29	at Tennessee (11/20/07)
FOULS	27	at Tennessee (11/20/07)

OPPONENT HIGHS

POINTS	109	at Tennessee (11/20/07)
FG MADE	37	at Tennessee (11/20/07)
FG ATT.	57	at Tennessee (11/20/07)
FG PCT.	.684 (26-38)	vs. Appalachian State (11/17/07)
3FG MADE	16	2X (last 12/01/07)
3FG ATT.	30	at Houston (12/01/07)
3FG PCT.	.667 (8-12)	vs. Appalachian State (11/17/07)
FT MADE	24	vs. Appalachian State (11/17/07)
FT ATT.	33	vs. Lipscomb (11/16/07)
FT PCT.	.905 (19-21)	vs. Belmont (11/26/07)
REBOUNDS	43	vs. Lipscomb (11/16/07)
ASSISTS	30	at Tennessee (11/20/07)
STEALS	18	at Tennessee (11/20/07)
BLOCKS	4	at Houston (12/01/07)
TURNOVERS	23	2X (last 11/20/07)
FOULS	25	vs. Lipscomb (11/16/07)

MIDDLE TENNESSEE LOWS

POINTS	40	at Tennessee (11/20/07)
FG MADE	13	at Tennessee (11/20/07)
FG ATT.	42	at Tennessee (11/20/07)
FG PCT	.310 (13-42)	at Tennessee (11/20/07)
3FG MADE	2	at Tennessee (11/20/07)
3FG ATTEMPTS	12	vs. San Jose State (11/15/07)
3FG PCT	.167 (2-12)	at Tennessee (11/20/07)
FT MADE	10	vs. Belmont (11/26/07)
FT ATT.	15	vs. Belmont (11/26/07)
FT PCT.	.563 (18-32)	vs. Lipscomb (11/16/07)
REBOUNDS	24	2X (last 11/26/07)
ASSISTS	7	at Tennessee (11/20/07)
STEALS	3	vs. Lipscomb (11/16/07)
BLOCKS	0	at Tennessee (11/20/07)
TURNOVERS	11	vs. Lipscomb (11/16/07)
FOULS	19	vs. Tennessee Wesleyan (11/23/07)

OPPONENT LOWS

POINTS	48	vs. Tennessee Wesleyan (11/23/07)
FG MADE	16	vs. Tennessee Wesleyan (11/23/07)
FG ATT.	38	vs. Appalachian State (11/17/07)
FG PCT.	.333 (16-48)	vs. Tennessee Wesleyan (11/23/07)
3FG MADE	3	2X (last 11/23/07)
3FG ATT.	12	vs. Appalachian State (11/17/07)
3FG PCT.	.200 (3-15)	vs. Lipscomb (11/16/07)
FT MADE	13	vs. Tennessee Wesleyan (11/23/07)
FT ATT.	19	vs. Tennessee Wesleyan (11/23/07)
FT PCT.	.625 (15-24)	vs. San Jose State (11/15/07)
REBOUNDS	26	vs. Tennessee Wesleyan (11/23/07)
ASSISTS	5	vs. Lipscomb (11/16/07)
STEALS	1	vs. Lipscomb (11/16/07)
BLOCKS	0	2X (last 11/26/07)
TURNOVERS	9	at Tennessee (11/30/07)
FOULS	14	at Tennessee (11/30/07)

The Last Time a Blue Raider ...

Scored 30+ Points
Mike Dean (30) vs. Arkansas State (1/15/04)
Scored 40+ Points
Milton Dean (41) vs. Southeast Missouri (1/14/94)
Grabbed 15+ Rebounds
Lee Nosse vs. New Mexico State (15) (1/10/02)
Grabbed 20+ Rebounds
Napoleon Rhodes vs. UNC-Greensboro (20) (11/30/02)
Made 5+ Three-pointers
Kevin Kanaskie vs. Troy (5-11) (02/22/07)
Tallied 10+ Assists
Kevin Kanaskie vs. Florida Atlantic (11) (02/24/07)
Had a Double-Double
Theryn Hudson vs. Denver (10 points, 10 rebounds) (02/01/07)

The Last Time the Blue Raiders ...

Scored 100+ Points
vs. Bryan College (115-59) (11/17/01)
Allowed 100+ Points
at Tennessee (109-40) (11/20/07)
Scored 50 or Less Points
vs. Tennessee (40) (11/20/07)
Held a Team Under 50 Points
vs. Tennessee Wesleyan (48) (11/23/07)
Shot Better Than 55%
vs. Tennessee Wesleyan (.569) (37-65) (11/23/07)
Held Opponent Under 40%
vs. Tennessee Wesleyan (.333) (16-48) (11/23/07)
Beat an Opponent by 20+ Points
vs. Tennessee Wesleyan (43) (11/23/07)
Had 45+ Rebounds
vs. South Dakota State (46) (02/13/06)

GAME-BY-GAME LEADERS

Opponent	Result	Points	Rebounds	Assists	Steals	Blocks
San Jose State	L, 77-78	Green (17)	Green (6)	Johnson (5)	Kanaskie, Yates (2)	Yates (2)
Lipscomb	W, 68-62	Kanaskie (13)	Hudson (5)	Kanaskie (6)	Two with (1)	Two with (1)
Appalachian State	L, 79-84	Kanaskie (14)	Hudson (8)	Kanaskie, Johnson (5)	Seven with (1)	Hudson (1)
at Tennessee	L, 40-109	Kanaskie (9)	Kanaskie, Yates (6)	Kanaskie, Johnson (2)	Sain, Hudson (2)	0
Tennessee Wesleyan	W, 91-48	Green (20)	Hudson (9)	Kanaskie (7)	Kanaskie (4)	Hudson (3)
at Belmont	L, 62-85	Hudson (15)	Hudson, Yates (7)	Kanaskie (4)	Avery (3)	Yates, Gilchrest (1)
at Houston	L, 68-83	Yates (21)	Green (8)	Kanaskie, Green (4)	4 with (4)	Green (1)
Belmont						
vs. Memphis						
Florida International						
at South Alabama						
Austin Peay						
at Western Kentucky						
Denver						
Florida Atlantic						
at Troy						
New Orleans						
at UL-Monroe						
North Texas						
at UL-Lafayette						
at Arkansas State						
UALR						
at Florida International						
South Alabama						
Western Kentucky						
at Denver						
at Florida Atlantic						
Troy						

INDIVIDUAL SUPERLATIVES

POINTS	21	Yates	at Houston (12/1/07)
FIELD GOALS MADE	9	Yates	at Houston (12/1/07)
FIELD GOALS ATT	12	Green; Yates	vs. Tennessee Wesleyan (11/23/07); at Houston (12/1/07)
FG PCT (min 5 made)	1.000 (6-6)	Green	vs. San Jose State (11/15/07)
3 PT FG MADE	4	Kanaskie	at Belmont (11/26/07)
3 PT FG ATTEMPTS	7	Kanaskie	at Belmont (11/26/07)
3 PT FG PCT (min 2 made)	1.000 (2-2)	Green; Avery	vs. San Jose State (11/15/07); at Houston (12/1/07)
FT MADE	8	Kanaskie	vs. Lipscomb (11/16/07)
FT ATT	10	Kanaskie	vs. Lipscomb (11/16/07)
FT PCT (min 5 made)	.857 (6-7)	Kanaskie	vs. Appalachian State (11/17/07)
REBOUNDS	9	Hudson	vs. Tennessee Wesleyan (11/23/07)
ASSISTS	7	Kanaskie	vs. Tennessee Wesleyan (11/23/07)
STEALS	4	Kanaskie	vs. Tennessee Wesleyan (11/23/07)
BLOCKED SHOTS	3	Hudson	vs. Tennessee Wesleyan (11/23/07)

GAME-BY-GAME

Opponent	W/L	FG-FGA	Pct.	3PT-A	Pct.	FT-FTA	Pct.	OR	DR	Tot.	PF	AST	TO	BLK	STL	1H	2H	OT	PTS
at MIDDLE TENNESSEE	L	25-56	.446	6-12	.500	21-29	.724	10	19	29	24	11	14	2	7	30	47	-	77
San Jose State		28-45	.622	7-13	.538	15-24	.625	5	24	29	24	15	20	2	6	39	39	-	78
at MIDDLE TENNESSEE	W	22-47	.468	6-14	.429	18-32	.563	5	25	30	26	12	11	2	3	30	38	-	68
Lipscomb		19-54	.352	3-15	.200	21-33	.636	15	28	43	25	5	13	0	1	31	31	-	62
at MIDDLE TENNESSEE	L	29-67	.433	5-21	.238	16-21	.762	17	13	30	26	14	15	1	7	31	48	-	79
Appalachian State		26-38	.684	8-12	.667	24-32	.750	3	24	27	21	15	23	1	5	35	49	-	84
MIDDLE TENNESSEE	L	13-42	.310	2-12	.167	12-17	.706	6	18	24	27	7	29	0	8	21	19	-	40
at Tennessee		37-57	.649	16-28	.571	19-28	.679	6	25	31	14	30	9	2	18	61	48	-	109
at MIDDLE TENNESSEE	W	37-65	.569	6-20	.300	11-16	.688	10	30	40	19	20	14	4	13	40	51	-	91
Tennessee Wesleyan		16-48	.333	3-13	.231	13-19	.684	6	20	26	18	8	23	1	10	26	22	-	48
MIDDLE TENNESSEE	L	23-55	.418	6-19	.316	10-15	.667	8	16	24	21	10	15	2	8	29	33	-	62
at Belmont		29-58	.500	8-20	.400	19-21	.905	13	27	40	18	17	15	0	10	51	34	-	85
MIDDLE TENNESSEE	L	24-50	.480	7-19	.368	13-20	.650	8	23	31	22	14	16	1	4	24	44	-	68
at Houston		24-47	.511	16-30	.533	19-29	.655	6	22	28	17	20	13	4	9	43	40	-	83
at MIDDLE TENNESSEE																			
Belmont																			
vs MIDDLE TENNESSEE																			
Memphis																			
at MIDDLE TENNESSEE																			
Florida International																			
MIDDLE TENNESSEE																			
at South Alabama																			
at MIDDLE TENNESSEE																			
Austin Peay																			
MIDDLE TENNESSEE																			
at Western Kentucky																			
at MIDDLE TENNESSEE																			
Denver																			
at MIDDLE TENNESSEE																			
Florida Atlantic																			
MIDDLE TENNESSEE																			
at Troy																			
at MIDDLE TENNESSEE																			
New Orleans																			
MIDDLE TENNESSEE																			
at UL-Monroe																			
at MIDDLE TENNESSEE																			
North Texas																			
MIDDLE TENNESSEE																			
at UL-Lafayette																			
MIDDLE TENNESSEE																			
at Arkansas State																			
at MIDDLE TENNESSEE																			
UALR																			
MIDDLE TENNESSEE																			
at Florida International																			
at MIDDLE TENNESSEE																			
South Alabama																			
at MIDDLE TENNESSEE																			
Western Kentucky																			
MIDDLE TENNESSEE																			
at Denver																			
MIDDLE TENNESSEE																			
at Florida Atlantic																			
at MIDDLE TENNESSEE																			
Troy																			

2007-08 STATISTICS

SEASON BOX SCORE

OVERALL RECORD: 2-5 (HOME: 2-2, AWAY: 0-3, NEUTRAL: 0-0)

No	Player	GP	GS	Min	Avg	FG	FGA	Pct	3FG	3FGA	Pct	FT	FTA	Pct	OR	DR	Tot	Avg.	PF	FO	A	TO	Blk	Stl	Pts	Avg
31	Yates,Desmond	7	6	188	26.9	33	58	.569	2	6	.333	10	13	.769	9	21	30	4.3	26	2	4	13	4	6	78	11.1
05	Kanaskie,Kevin	7	7	235	33.6	21	60	.350	11	30	.367	22	29	.759	2	27	29	4.1	16	0	30	19	0	7	75	10.7
23	Green,Demetrius	7	5	187	26.7	26	46	.565	8	17	.471	15	20	.750	7	25	32	4.6	15	0	10	20	1	4	75	10.7
04	O'Neil,Calvin	1	1	16	16.0	2	4	.500	0	0	.000	6	8	.750	4	0	4	4.0	2	0	0	0	0	1	10	10.0
45	Hudson,Theryn	7	6	165	23.6	26	45	.578	0	0	.000	12	23	.522	14	23	37	5.3	28	2	6	15	4	6	64	9.1
24	Sain, Josh	3	0	32	10.7	8	23	.348	5	13	.385	1	3	.333	3	3	6	2.0	4	0	1	3	0	3	22	7.3
11	Johnson,Nigel	7	7	219	31.3	19	47	.404	7	19	.368	4	5	.800	2	12	14	2.0	23	2	24	14	0	5	49	7.0
22	Avery,Darren	7	0	106	15.1	11	24	.458	2	9	.222	11	18	.611	5	7	12	1.7	11	0	2	13	0	5	35	5.0
54	Hethington,Uriah	7	1	84	12.0	13	25	.520	0	0	.000	6	11	.545	5	7	12	1.7	7	0	1	2	0	6	32	4.6
21	Hair,Dino	7	1	79	11.3	8	24	.333	0	5	.000	7	10	.700	3	7	10	1.4	20	2	2	8	2	4	23	3.3
02	Gilchrest,Broderick	7	1	89	12.7	6	26	.231	3	18	.167	7	10	.700	0	3	3	0.4	13	0	8	7	1	3	22	3.1
00	Hopson, John	1	0	0	0.0	0	0	.000	0	0	.000	0	0	.000	0	0	0	0.0	0	0	0	0	0	0	0	0.0
TM	TEAM.....														10	9	19	2.7	0			0				
	Total.....	**7**				**173**	**382**	**.453**	**38**	**117**	**.325**	**101**	**150**	**.673**	**64**	**144**	**208**	**29.7**	**165**	**8**	**88**	**114**	**12**	**50**	**485**	**69.3**
	Opponents.....	**7**				**179**	**347**	**.516**	**61**	**131**	**.466**	**130**	**186**	**.699**	**54**	**170**	**224**	**32.0**	**137**	**-**	**110**	**116**	**10**	**59**	**549**	**78.4**

SCORE BY PERIODS:	1st	2nd	OT	Total
Middle Tennessee	205	280	-	485
Opponents	286	263	-	549

DEADBALL REBOUNDS	Off	Def	Total
Middle Tennessee	24	0	24
Opponents	26	0	26

2007-08 FIRSTS

Opponent	First Points	How	Time	First Sub	Time
San Jose State	O'Neil	Free Throw	19:43	Green	16:56
Lipscomb	Green	3-Pointer	19:19	Hethington	15:45
Appalachian State	Kanaskie	Jumper	17:45	Avery	13:28
at Tennessee	Yates	Dunk	15:49	Yates	17:34
Tennessee Wesleyan	Yates	Free Throw	18:06	Gilchrest	15:00
at Belmont	Johnson	Layup	17:37	Hethington	15:37
at Houston	Yates	Jumper	19:38	Hair	13:23
Belmont					
vs. Memphis					
Florida International					
at South Alabama					
Austin Peay					
at Western Kentucky					
Denver					
Florida Atlantic					
at Troy					
New Orleans					
at Louisiana-Monroe					
North Texas					
at Louisiana-Lafayette					
at Arkansas State					
UALR					
at Florida International					
South Alabama					
Western Kentucky					
at Denver					
at Florida Atlantic					
Troy					

INDIVIDUAL PLAYER HIGHS

#0 JOHN HOPSON

	Season	Career
Points	0	Same
Field Goals	0	Same
3-Pt Field Goals	0	Same
Rebounds	0	1, vs. Fla. International (2/15/07)
Assists	0	Same
Blocked Shots	0	Same
Steals	0	Same
Minutes	0	5, 2X

#2 BRODERICK GILCHREST

	Season	Career
Points	8, vs. Tenn. Wesleyan (11/23/07)	Same
Field Goals	2, 2X (last 11/23/07)	Same
3-Pt Field Goals	2, vs. Tenn. Wesleyan (11/23/07)	Same
Rebounds	1, 3X (last 12/01/07)	Same
Assists	4, vs. Tenn. Wesleyan (11/23/07)	Same
Blocked Shots	1, at Belmont (11/26/07)	Same
Steals	1, 3X (last 12/01/07)	Same
Minutes	23, vs. Tenn. Wesleyan (11/23/07)	Same

#4 CALVIN O'NEIL

	Season	Career
Points	10, vs. San Jose St. (11/15/07)	21, at Troy (2/28/07)
Field Goals	2, vs. San Jose St. (11/15/07)	6, 3X (last 2/28/07)
3-Pt Field Goals	0	2, 2X (last 1/27/07)
Rebounds	0	8, 2X (last 11/20/06)
Assists	0	6, 2X (last 2/22/07)
Blocked Shots	0	1, 6X (last 2/28/07)
Steals	1, vs. San Jose St. (11/15/07)	3, 2X (last 2/11/06)
Minutes	16, vs. San Jose St. (11/15/07)	40, at New Orleans (1/13/07)

#5 KEVIN KANASKIE

	Season	Career
Points	14, 2X (last 11/26/07)	26, at Troy (2/22/07)
Field Goals	5, at Belmont (11/26/07)	10, at Troy (2/22/07)
3-Pt Field Goals	4, at Belmont (11/26/07)	5, 3X (last 2/22/07)
Rebounds	6, 3X (last 12/01/07)	8, 3X (last 3/5/07)
Assists	7, vs. Tenn. Wesleyan (11/23/07)	13, vs. UL-Lafayette (1/27/07)
Blocked Shots	0	1, 4X (last 2/3/07)
Steals	4, vs. Tenn. Wesleyan (11/23/07)	4, 2X (last 11/23/07)
Minutes	39, at Houston (12/01/07)	41, at Austin Peay (12/20/06)

#11 NIGEL JOHNSON

	Season	Career
Points	10, 2X (last 11/23/07)	14, vs. Western Ky. (12/28/06)
Field Goals	4, 2X (last 11/23/07)	4, 5X (last 2/22/07)
3-Pt Field Goals	2, 2X (last 11/23/07)	3, vs. Florida Atlantic (2/24/07)
Rebounds	5, vs. Tenn. Wesleyan (11/23/07)	7, 4X (last 3/4/07)
Assists	5, 3X (last 11/23/07)	5, 5X (last 11/23/07)
Blocked Shots	0	1, 2X (last 2/28/07)
Steals	2, vs. Tenn. Wesleyan (11/23/07)	5, vs. Toledo (11/18/06)
Minutes	36, vs. App. St. (11/17/07)	40, 2X (last 2/28/07)

#21 DINO HAIR

	Season	Career
Points	10, vs. App. St. (11/17/07)	10, vs. App. St. (11/17/07)
Field Goals	4, vs. App. St. (11/17/07)	4, vs. App. St. (11/17/07)
3-Pt Field Goals	0	2, at Troy (2/22/07)
Rebounds	3, 2X (last 11/17/07)	4, vs. Denver (2/2/07)
Assists	2, vs. App. St. (11/17/07)	2, vs. App. St. (11/17/07)
Blocked Shots	1, 2X (last 11/23/07)	1, 6X (11/23/07)
Steals	1, 3X (last 11/23/07)	1, 6X (last 11/23/07)
Minutes	20, vs. App. St. (11/17/07)	20, vs. App. St. (11/17/07)

#22 DARREN AVERY

	Season	Career
Points	8, vs. Tenn. Wesleyan (11/23/07)	15, at UL-Monroe (2/8/07)
Field Goals	3, 2X (last 11/23/07)	4, at UL-Monroe (2/8/07)
3-Pt Field Goals	2, at Houston (12/1/07)	3, 2X (last 2/8/07)
Rebounds	3, 3X (last 11/23/07)	5, vs. UL-Lafayette (2/27/07)
Assists	1, 2X (last 12/01/07)	3, vs. Fla. International (2/15/07)
Blocked Shots	0	1, vs. UL-Lafayette (1/27/07)
Steals	3, at Belmont (11/26/07)	Same
Minutes	19, at Belmont (11/26/07)	28, at UL-Monroe (2/8/07)

#23 DEMETRIUS GREEN

	Season	Career
Points	20, vs. Tenn. Wesleyan (11/23/07)	Same
Field Goals	8, vs. Tenn. Wesleyan (11/23/07)	Same
3-Pt Field Goals	2, 3X (last 11/26/07)	Same
Rebounds	8, at Houston (12/01/07)	Same
Assists	4, at Houston (12/01/07)	Same
Blocked Shots	1, at Houston (12/01/07)	Same
Steals	1, 4X (last 12/01/07)	Same
Minutes	35, at Belmont (11/26/07)	Same

#24 JOSH SAIN

	Season	Career
Points	11, vs. App. St. (11/17/07)	Same
Field Goals	4, vs. App. St. (11/17/07)	Same
3-Pt Field Goals	3, vs. App. St. (11/17/07)	Same
Rebounds	3, vs. App. St. (11/17/07)	Same
Assists	1, vs. Lipscomb (11/16/07)	Same
Blocked Shots	0	Same
Steals	1, vs. Lipscomb (11/16/07)	Same
Minutes	13, vs. Lipscomb (11/16/07)	Same

#31 DESMOND YATES

	Season	Career
Points	21, at Houston (12/01/07)	23, 2X (last 1/17/07)
Field Goals	9, at Houston (12/01/07)	9, 3X (last 12/01/07)
3-Pt Field Goals	1, 2X (last 11/16/07)	4, vs. Arkansas State (1/17/07)
Rebounds	7, at Belmont (11/26/07)	7, 2X (last 11/26/07)
Assists	1, 4X (last 12/01/07)	1, 9X (12/01/07)
Blocked Shots	2, vs. San Jose. St. (11/15/07)	2, 3X (last 11/15/07)
Steals	2, 2X (last 11/23/07)	2, 3X (last 11/23/07)
Minutes	38, vs. San Jose St. (11/15/07)	38, vs. San Jose St. (11/15/07)

#45 THERYN HUDSON

	Season	Career
Points	15, at Belmont (11/26/07)	Same
Field Goals	6, at Belmont (11/26/07)	6, 2X (11/26/07)
3-Pt Field Goals	0	Same
Rebounds	9, vs. Tenn. Wesleyan (11/23/07)	10, vs. Denver (2/1/07)
Assists	2, 2X (last 11/23/07)	2, 5X (last 11/23/07)
Blocked Shots	3, vs. Tenn. Wesleyan (11/23/07)	3, 2X (last 11/23/07)
Steals	2, at Tennessee (11/20/07)	3, vs. Arkansas State (1/17/07)
Minutes	26, vs. Tenn. Wesleyan (11/23/07)	30, vs. Cumberland (11/13/06)

#54 URIAH HETHINGTON

	Season	Career
Points	8, vs. Tenn. Wesleyan (11/23/07)	Same
Field Goals	3, vs. Tenn. Wesleyan (11/23/07)	Same
3-Pt Field Goals	0	Same
Rebounds	3, 3X (last 11/26/07)	Same
Assists	0	Same
Blocked Shots	0	Same
Steals	2, at Belmont (last 11/26/07)	Same
Minutes	15, at Belmont (11/26/07)	Same

BOX SCORES

Game 1 — Murphy Center (2,745)

SAN JOSE STATE 78
MIDDLE TENNESSEE 77

Nov. 15, 2007 - Murfreesboro, Tenn.

SJSU (1-0)	FG	3FG	FT	REB	F	TP	A	T	B	S	MIN
01 Pierce *	5-10	3-7	0-0	0-4-4	3	13	1	4	0	0	28
05 Graham *	5-7	1-1	5-7	1-2-3	1	16	4	8	0	3	34
22 Webster *	6-7	0-0	3-8	1-5-6	4	15	3	2	1	0	32
24 Hill *	3-6	1-2	2-2	1-0-1	3	9	3	0	0	1	23
40 Caballero *	1-1	0-0	0-0	0-0-0	4	2	2	0	0	0	6
11 Goins	0-1	0-1	0-0	0-0-0	0	0	1	0	0	0	2
20 Wright	4-5	0-0	0-0	0-3-3	1	8	1	2	0	1	16
21 Thomas	1-2	0-0	3-5	0-4-4	2	5	0	1	0	1	13
32 Peterson	2-2	2-2	2-2	0-3-3	2	8	0	1	0	0	13
44 Holloway	1-3	0-0	0-0	1-1-2	4	2	0	1	1	0	29
50 Fleming	0-1	0-0	0-0	0-0-0	0	0	0	1	0	0	4
TEAM				1-2-3							
Totals	**28-45**	**7-13**	**15-24**	**5-24-29**	**24**	**78**	**15**	**20**	**2**	**6**	**200**
FG	**1st Half: 16-24 66.7**			**2nd Half: 12-21 57.1**						**Game: 62.2**	
3-Pt. FG	**1st Half: 4-7 57.1**			**2nd Half: 3-6 50.0**						**Game: 53.8**	
FT	**1st Half: 15-24 62.5**			**2nd Half: 12-18 66.7**						**Game: 62.5**	

MT (0-1)	FG	3FG	FT	REB	F	TP	A	T	B	S	MIN
04 O'Neil *	2-4	0-0	6-8	4-0-4	2	10	0	0	0	1	16
05 Kanaskie *	2-9	1-4	6-7	0-4-4	3	11	2	2	0	2	35
11 Johnson *	4-11	2-4	0-0	0-1-1	3	10	5	1	0	0	35
31 Yates *	6-11	1-2	3-6	0-4-4	2	16	1	2	2	2	38
45 Hudson *	2-6	0-0	0-0	1-2-3	3	4	2	2	0	0	25
02 Gilchrest	0-0	0-0	1-2	0-1-1	1	1	1	0	0	0	6
21 Hair	0-3	0-0	0-0	0-0-0	2	0	0	1	0	1	6
22 Avery	1-2	0-0	2-2	1-2-3	3	4	0	2	0	0	10
23 Green	6-6	2-2	3-4	2-4-6	3	17	0	4	0	1	19
54 Hethington	2-4	0-0	0-0	0-0-0	2	4	0	0	0	0	10
TEAM				2-1-3							
Totals	**25-56**	**6-12**	**21-29**	**10-19-29**	**24**	**77**	**11**	**14**	**2**	**7**	**200**
FG	**1st Half: 8-26 30.8**			**2nd Half: 17-30 56.7**						**Game: 44.6**	
3-Pt. FG	**1st Half: 2-5 40.0**			**2nd Half: 4-7 57.1**						**Game: 50.0**	
FT	**1st Half: 12-17 70.6**			**2nd Half: 9-12 75.0**						**Game: 72.4**	

Score by Periods	1st	2nd	Total
San Jose State	39	39	78
Middle Tennessee	30	47	77

Game 2 — Murphy Center (3,010)

LIPSCOMB 62
MIDDLE TENNESSEE 68

Nov. 16, 2007 - Murfreesboro, Tenn.

LIPSCOMB (0-4)	FG	3FG	FT	REB	F	TP	A	T	B	S	MIN
14 ARD *	4-16	1-6	6-10	2-1-3	3	15	2	3	0	0	30
20 DANIELS *	0-5	0-3	0-0	0-2-2	3	0	0	2	0	0	28
35 BROWN *	4-6	1-2	1-2	3-10-13	4	10	1	0	0	0	32
40 RFAFF *	2-5	0-0	2-2	2-0-2	5	6	0	1	0	0	16
42 LUSK *	5-6	1-1	5-10	1-1-2	0	16	1	1	0	1	34
00 SLATER	0-3	0-2	3-3	0-4-4	3	3	0	2	0	0	13
03 SEAFORD	0-2	0-1	0-0	0-2-2	0	0	1	0	0	0	10
34 HODZIG	2-6	0-0	3-4	3-4-7	3	7	0	1	0	0	16
43 HOPKINS	2-5	0-0	1-2	2-4-6	4	5	0	3	0	0	21
TEAM				2-0-2							
Totals	**19-54**	**3-15**	**21-33**	**15-28-43**	**25**	**62**	**5**	**13**	**0**	**1**	**200**
FG	**1st Half: 10-24 41.7**			**2nd Half: 9-30 30.0**						**Game: 35.2**	
3-Pt. FG	**1st Half: 2-6 33.3**			**2nd Half: 1-9 11.1**						**Game: 20.0**	
FT	**1st Half: 9-11 81.8**			**2nd Half: 12-22 54.5**						**Game: 63.6**	

MT (1-1)	FG	3FG	FT	REB	F	TP	A	T	B	S	MIN
05 Kanaskie *	2-8	1-3	8-10	0-4-4	2	13	6	3	0	0	36
11 Johnson *	1-2	1-2	2-2	0-4-4	5	5	2	1	0	0	34
23 Green *	3-5	1-2	0-0	0-3-3	3	7	1	4	0	1	24
31 Yates *	5-8	1-1	0-0	1-2-3	5	11	0	0	1	0	26
45 Hudson *	4-7	0-0	1-4	2-3-5	4	9	1	0	0	0	21
02 Gilchrest	0-2	0-1	2-2	0-0-0	1	2	0	0	0	0	8
21 Hair	1-2	0-0	2-2	1-2-3	5	4	0	0	1	0	10
22 Avery	1-2	0-1	2-8	0-1-1	0	4	1	1	0	0	16
24 Sain	3-7	2-4	1-2	0-3-3	1	9	1	2	0	1	13
54 Hethington	2-4	0-0	0-2	0-1-1	0	4	0	0	0	1	12
TEAM				1-2-3							
Totals	**22-47**	**6-14**	**18-32**	**5-25-30**	**26**	**68**	**12**	**11**	**2**	**3**	**200**
FG	**1st Half: 11-28 39.3**			**2nd Half: 11-19 57.9**						**Game: 46.8**	
3-Pt. FG	**1st Half: 3-8 37.5**			**2nd Half: 3-6 50.0**						**Game: 42.9**	
FT	**1st Half: 5-10 50.0**			**2nd Half: 13-22 59.1**						**Game: 56.3**	

Score by Periods	1st	2nd	Total
Lipscomb	31	31	62
Middle Tennessee	30	38	68

Game 3 — Murphy Center (3,605)

APPALACHIAN STATE 84
MIDDLE TENNESSEE 79

Nov. 17, 2007 - Murfreesboro, Tenn.

APP ST. (2-2)	FG	3FG	FT	REB	F	TP	A	T	B	S	MIN
01 ABRAHAM *	0-1	0-1	3-4	0-1-1	2	3	3	0	0	0	20
02 CLAYTON *	5-7	0-0	5-5	1-5-6	3	15	2	4	0	3	28
21 BERMUDEZ *	4-5	1-1	2-3	0-4-4	3	11	1	3	0	0	21
23 BRAND *	3-4	2-3	5-8	0-4-4	4	13	2	4	0	0	40
55 MINTER *	3-5	0-0	5-6	1-3-4	4	11	3	4	1	0	19
00 SIMS	2-5	1-2	4-4	0-2-2	0	9	2	2	0	1	21
15 BOOTH	0-0	0-0	0-0	0-0-0	0	0	0	0	0	0	2
32 BUTTS	1-1	0-0	0-2	1-2-3	2	2	0	0	0	0	6
40 BOWNE	4-5	0-0	0-0	0-1-1	2	8	2	3	0	0	20
41 McL-WILLIAMS	4-5	4-5	0-0	0-0-0	1	12	0	2	0	1	23
TEAM				0- 2-2				1			
Totals	**26-38**	**8-12**	**24-32**	**3-24-27**	**21**	**84**	**15**	**23**	**1**	**5**	**200**
FG	**1st Half: 14-18 77.8**			**2nd Half: 12-20 60.0**						**Game: 68.4**	
3-Pt. FG	**1st Half: 4-7 57.1**			**2nd Half: 4-5 80.0**						**Game: 66.7**	
FT	**1st Half: 3-7 42.9**			**2nd Half: 21-25 84.0**						**Game: 75.0**	

MT (1-2)	FG	3FG	FT	REB	F	TP	A	T	B	S	MIN
05 Kanaskie *	3-10	2-5	6-7	1-1-2	1	14	5	1	0	1	32
11 Johnson *	3-10	0-3	0-0	1-0-1	3	6	5	3	0	1	36
23 Green *	2-6	0-1	2-2	1-4-5	1	6	0	0	0	0	28
31 Yates *	3-5	0-0	0-0	0-1-1	5	6	0	0	0	1	18
45 Hudson *	3-6	0-0	3-6	5-3-8	4	9	0	4	1	1	24
02 Gilchrest	2-5	0-3	0-0	0-0-0	1	4	2	1	0	1	7
21 Hair	4-7	0-2	2-2	1-2-3	4	10	2	3	0	0	20
22 Avery	3-5	0-0	1-1	1-2-3	3	7	0	3	0	1	17
24 Sain	4-10	3-7	0-1	3-0-3	2	11	0	0	0	0	9
54 Hethington	2-3	0-0	2-2	1-0-1	2	6	0	0	0	1	9
TEAM				3-0 -3							
Totals	**29-67**	**5-21**	**16-21**	**17-13-30**	**26**	**79**	**14**	**15**	**1**	**7**	**200**
FG	**1st Half: 12-24 50.0**			**2nd Half: 17-43 39.5**						**Game: 43.3**	
3-Pt. FG	**1st Half: 0-7 0.0**			**2nd Half: 5-14 35.7**						**Game: 23.8**	
FT	**1st Half: 7-9 77.8**			**2nd Half: 9-12 75.0**						**Game: 76.2**	

Score by Periods	1st	2nd	Total
Appalachian State	35	49	84
Middle Tennessee	31	48	79

Game 4 — Thompson-Boling Arena (18,592)

MIDDLE TENNESSEE 40
NO. 7 TENNESSEE 109

Nov. 20, 2007 - Knoxville, Tenn.

MT (1-3)	FG	3FG	FT	REB	F	TP	A	T	B	S	MIN
21 Hair *	0-1	0-0	2-4	0-2-2	1	2	0	3	0	1	11
54 Hethington *	1-3	0-0	0-0	2-1-3	1	2	0	1	0	1	13
02 Gilchrest *	1-4	0-2	0-0	0-0-0	4	2	0	1	0	1	19
05 Kanaskie *	3-10	1-4	2-2	0-6-6	3	9	2	4	0	0	30
11 Johnson *	3-6	1-2	0-1	0-0-0	4	7	2	2	0	1	28
22 Avery	0-3	0-2	2-2	0-0-0	0	2	0	4	0	0	14
23 Green	0-2	0-0	2-4	0-3-3	4	2	1	7	0	0	24
24 Sain	1-6	0-2	0-0	0-0-0	1	2	0	1	0	2	10
31 Yates	1-3	0-0	2-2	1-5-6	4	4	1	4	0	0	31
45 Hudson	3-4	0-0	2-2	2-1-3	5	8	1	2	0	2	20
Totals	**13-42**	**2-12**	**12-17**	**6-18-24**	**27**	**40**	**7**	**29**	**0**	**8**	**200**
FG	**1st Half: 6-22 27.3**			**2nd Half: 7-20 35.0**						**Game: 31.0**	
3-Pt. FG	**1st Half: 2-7 28.6**			**2nd Half: 0-5 0.0**						**Game: 16.7**	
FT	**1st Half: 7-9 77.8**			**2nd Half: 6-10 60.0**						**Game: 70.6**	

UT (4-0)	FG	3FG	FT	REB	F	TP	A	T	B	S	MIN
01 Smith *	4-5	0-0	3-4	0-2-2	2	11	2	1	0	1	21
04 Chism *	2-6	0-1	1-2	2-3-5	2	5	2	0	0	1	13
02 Smith *	11-15	7-11	3-4	0-3-3	0	32	3	1	0	2	19
05 Lofton *	6-9	5-8	0-0	0-3-3	0	17	7	0	1	0	23
15 Howell *	3-4	3-4	0-0	1-2-3	1	9	7	0	0	3	21
12 Smith	3-4	0-0	6-7	0-2-2	3	12	2	0	0	2	16
22 Pearl	0-0	0-0	0-0	0-0-0	1	0	0	2	0	1	8
23 Tatum	3-6	1-2	2-4	0-2-2	2	9	1	3	0	4	20
24 Wild	0-0	0-0	0-0	0-0-0	0	0	0	0	0	1	4
25 Tabb	1-1	0-0	0-0	0-3-3	0	2	1	0	0	1	15
32 Crews	3-4	0-0	3-5	0-3-3	3	9	3	2	0	1	22
34 Childress	1-3	0-2	1-2	2-2-4	0	3	1	0	1	1	14
40 Daniels-Mulholland	0-0	0-0	0-0	0-0-0	0	0	0	0	0	0	2
Totals	37-57	16-28	19-28	6-25-31	14	109	30	9	2	18	200
FG	**1st Half: 20-32 62.5**			**2nd Half: 17-25 68.0**						**Game: 64.9**	
3-Pt. FG	**1st Half: 8-15 53.3**			**2nd Half: 8-13 61.5**						**Game: 57.1**	
FT	**1st Half: 13-18 72.2**			**2nd Half: 6-10 60.0**						**Game: 67.9**	

Score by Periods	1st	2nd	Total
Middle Tennessee	21	19	40
Tennessee	61	48	109

BOX SCORES

Game 5 — Murphy Center (2,492)

TENNESSEE WESLEYAN 48
MIDDLE TENNESSEE 91

Nov. 23, 2007 - Murfreesboro, Tenn.

TW (1-4)	FG	3FG	FT	REB	F	TP	A	T	B	S	MIN
03 Gulmire *	1-7	1-3	0-0	0-3-3	3	3	1	3	0	1	31
11 Gaskin *	7-13	1-4	4-6	1-1-2	3	19	2	2	1	2	32
12 Miller *	0-4	0-2	2-2	1-2-3	0	2	1	3	0	0	22
23 Jackson *	1-5	0-1	1-2	1-2-3	2	3	0	3	0	3	24
32 Towry *	2-3	0-0	2-3	1-4-5	2	6	1	2	0	1	23
02 Adams	0-0	0-0	0-0	0-0-0	2	0	0	1	0	1	8
05 Armstrong	0-0	0-0	0-0	0-1-1	0	0	0	3	0	0	9
15 Overstreet	1-5	1-2	2-2	0-0-0	1	5	0	1	0	0	17
25 Maclin	3-7	0-1	2-4	1-3-4	3	8	2	4	0	1	20
33 Suiter	1-4	0-0	0-0	0-2-2	2	2	1	1	0	1	14
TEAM				1-2-3							
Totals	**16-48**	**3-13**	**13-19**	**6-20-26**	**18**	**48**	**8**	**23**	**1**	**10**	**200**
FG	**1st Half: 9-29 31.0**				**2nd Half: 7-19 36.8**						**Game: 33.3**
3-Pt. FG	**1st Half: 3-11 27.3**				**2nd Half: 0-2 0.0**						**Game: 23.1**
FT	**1st Half: 5-6 83.3**				**2nd Half: 8-13 61.5**						**Game: 68.4**

MT (2-3)	FG	3FG	FT	REB	F	TP	A	T	B	S	MIN
05 Kanaskie *	3-7	0-2	0-2	0-6-6	3	6	7	4	0	4	31
11 Johnson *	4-5	2-3	0-0	0-5-5	1	10	5	2	0	2	26
23 Green *	8-12	2-4	2-2	1-4-5	3	20	2	2	0	1	23
31 Yates *	6-10	0-1	2-2	3-2-5	2	14	0	0	0	2	25
45 Hudson *	5-9	0-0	1-2	3-6-9	4	11	2	3	3	1	26
02 Gilchrest	2-7	2-6	2-2	0-0-0	2	8	4	2	0	0	23
21 Hair	3-7	0-3	0-0	0-1-1	1	6	0	0	1	1	15
22 Avery	3-5	0-1	2-3	1-2-3	2	8	0	1	0	1	17
54 Hethington	3-3	0-0	2-3	1-2-3	1	8	0	0	0	1	14
TEAM				1-2-3							
Totals	**37-65**	**6-20**	**11-16**	**10-30-40**	**19**	**91**	**20**	**14**	**4**	**13**	**200**
FG	**1st Half: 16-32 50.0**				**2nd Half: 21-33 63.6**						**Game: 56.9**
3-Pt. FG	**1st Half: 4-11 36.4**				**2nd Half: 2-9 22.2**						**Game: 30.0**
FT	**1st Half: 4-4 100.0**				**2nd Half: 7-12 58.3**						**Game: 68.8**

Score by Periods	1st	2nd	Total
Tennessee Wesleyan	26	22	48
Middle Tennessee	40	51	91

Game 6 — Curb Event Center (1,516)

MIDDLE TENNESSEE 62
BELMONT 85

Nov. 26, 2007 - Nashville, Tenn.

MT (2-4)	FG	3FG	FT	REB	F	TP	A	T	B	S	MIN
31 Yates *	3-9	0-1	0-0	3-4-7	4	6	1	2	1	1	21
45 Hudson *	6-9	0-0	3-4	1-6-7	3	15	0	2	0	1	25
05 Kanaskie *	5-8	4-7	0-1	0-1-1	2	14	4	1	0	0	32
11 Johnson*	2-5	0-2	0-0	0-1-1	5	4	3	2	0	1	33
23 Green *	4-8	2-4	2-2	2-0-2	0	12	2	3	0	0	35
02 Gilchrest	0-3	0-2	2-2	0-1-1	2	2	0	2	1	0	9
21 Hair	0-3	0-0	1-2	1-0-1	2	1	0	1	0	0	11
22 Avery	1-5	0-3	2-2	1-0-1	2	4	0	1	0	3	19
54 Hethington	2-5	0-0	0-2	0-3-3	1	4	0	1	0	2	15
TEAM											
Totals	**23-55**	**6-19**	**10-15**	**8-16-24**	**21**	**62**	**10**	**15**	**2**	**8**	**200**
FG	**1st Half: 12-24 50.0**				**2nd Half: 11-31 35.5**						**Game: 41.8**
3-Pt. FG	**1st Half: 3-8 37.5**				**2nd Half: 3-11 27.3**						**Game: 31.6**
FT	**1st Half: 2-3 66.7**				**2nd Half: 8-12 66.7**						**Game: 66.7**

BU (5-2)	FG	3FG	FT	REB	F	TP	A	T	B	S	MIN
30 DOTSON *	8-10	2-2	0-0	1-5-6	1	18	1	1	0	1	24
33 PEEPLES *	3-3	0-0	2-2	0-3-3	1	8	2	2	0	1	22
20 WICKE *	1-7	1-5	0-0	1-0-1	1	3	5	1	0	2	21
24 HARE *	4-8	2-2	0-0	0-2-2	2	10	3	0	0	2	22
40 HARRIS *	0-4	0-1	4-4	3-2-5	2	4	1	0	0	0	19
02 DANSBY	5-7	1-2	3-3	2-4-6	2	14	0	2	0	1	16
03 BELCHER	2-6	1-3	0-0	3-1-4	1	5	1	0	0	0	13
12 RENFROE	3-3	1-1	5-6	1-5-6	1	12	2	3	0	1	22
13 HOUSE	1-4	0-2	2-2	1-1-2	1	4	0	2	0	0	13
14 HOUSE	1-2	0-1	0-0	0-0-0	1	2	0	1	0	0	4
23 DEJWOREK	0-0	0-0	0-0	0-0-0	2	0	1	1	0	0	8
32 CAMPBELL	1-4	0-1	3-4	1-2-3	3	5	1	2	0	2	16
TEAM				0- 2-2							
Totals	**29-58**	**8-20**	**19-21**	**13-27-40**	**18**	**85**	**17**	**15**	**0**	**10**	**200**
FG	**1st Half: 18-31 58.1**				**2nd Half: 11-27 40.7**						**Game: 50.0**
3-Pt. FG	**1st Half: 7-11 63.6**				**2nd Half: 1-9 11.1**						**Game: 40.0**
FT	**1st Half: 8-9 88.9**				**2nd Half: 11-12 91.7**						**Game: 90.5**

Score by Periods	1st	2nd	Total
Middle Tennessee	29	33	62
Belmont	51	34	85

Game 7 — Hofheinz Pavilion (3,214)

MIDDLE TENNESSEE 68
HOUSTON 83

Dec. 1, 2007 - Houston, Texas

MT (2-5)	FG	3FG	FT	REB	F	TP	A	T	B	S	MIN
31 Yates *	9-12	0-1	3-3	1-3-4	4	21	1	5	0	0	29
45 Hudson *	3-4	0-0	2-5	0-2-2	5	8	0	2	0	1	24
05 Kanaskie *	3-8	2-5	0-0	1-5-6	2	8	4	4	0	0	39
11 Johnson *	2-8	1-3	2-2	1-1-2	2	7	2	3	0	0	27
23 Green *	3-7	1-4	4-6	1-7-8	1	11	4	0	1	1	34
02 Gilchrest	1-5	1-4	0-2	0-1-1	2	3	1	1	0	1	17
21 Hair	0-1	0-0	0-0	0-0-0	5	0	0	0	0	1	6
22 Avery	2-2	2-2	0-0	1-0-1	1	6	1	1	0	0	13
54 Hethington	1-3	0-0	2-2	1-0-1	0	4	1	0	0	0	11
TEAM				2-4-6							
Totals	**24-50**	**7-19**	**13-20**	**8-23-31**	**22**	**68**	**14**	**16**	**1**	**4**	**200**
FG	**1st Half: 8-21 38.1**				**2nd Half: 16-29 55.2**						**Game: 48.0**
3-Pt. FG	**1st Half: 2-7 28.6**				**2nd Half: 5-12 41.7**						**Game: 36.8**
FT	**1st Half: 6-6 100.0**				**2nd Half: 7-14 50.0**						**Game: 65.0**

UH (7-1)	FG	3FG	FT	REB	F	TP	A	T	B	S	MIN
01 DOWELL *	2-5	2-4	3-5	1-3-4	4	9	3	2	1	1	29
42 TONEY *	2-3	0-0	0-1	2-1-3	2	4	1	1	1	0	30
00 LEWIS *	2-4	1-1	0-0	1-0-1	2	5	2	1	0	0	22
03 McKIVER *	9-15	9-14	5-8	0-2-2	3	32	2	3	0	1	31
32 PANE *	1-4	0-1	1-2	0-3-3	3	3	2	1	0	1	18
02 NIXON	3-9	2-6	6-7	0-2-2	2	14	7	3	1	0	31
05 MALONE	1-3	1-3	0-0	0-1-1	0	3	3	0	0	2	18
24 MOUKOURY	1-1	0-0	1-2	0-1-1	0	3	0	1	1	2	8
33 McGLOSTER	1-1	1-1	0-0	1-0-1	1	3	0	0	0	0	3
50 COUSIN	2-2	0-0	3-4	1-6-7	0	7	0	1	0	2	10
TEAM				0-3-3							
Totals	**24-47**	**16-30**	**19-29**	**6-22-28**	**17**	**83**	**20**	**13**	**4**	**9**	**200**
FG	**1st Half: 14-23 60.9**				**2nd Half: 10-24 41.7**						**Game: 51.1**
3-Pt. FG	**1st Half: 10-16 62.5**				**2nd Half: 6-14 42.9**						**Game: 53.3**
FT	**1st Half: 5-9 55.6**				**2nd Half: 14-20 70.0**						**Game: 65.6**

Score by Periods	1st	2nd	Total
Middle Tennessee	24	44	68
Houston	43	40	83



2 Broderick Gilchrest

Season/Career Highs

POINTS
2007-08: 8, vs. Tenn. Wesleyan (11/23/07)
Career: Same

REBOUNDS
2007-08: 1, 3X (last 12/01/07)
Career: Same

FG MADE
2007-08: 2, 2X (last 11/23/07)
Career: Same

FG ATTEMPTS
2007-08: 7, vs. Tenn. Wesleyan (11/23/07)
Career: Same

3-PT. FG MADE
2007-08: 2, vs. Tenn. Wesleyan (11/23/07)
Career: Same

3-PT. FG ATTEMPTS
2007-08: 6, vs. Tenn. Wesleyan (11/23/07)
Career: Same

FT MADE
2007-08: 2, 3X (last 11/26/07)
Career: Same

FT ATTEMPTS
2007-08: 2, 5X (last 12/1/07)
Career: Same

ASSISTS
2007-08: 4, vs. Tenn. Wesleyan (11/23/07)
Career: Same

STEALS
2007-08: 1, 3X (last 12/1/07)
Career: Same

MINUTES PLAYED
2007-08: 23, vs. Tenn. Wesleyan (11/23/07)
Career: Same

MISCELLANEOUS	CAREER
Double Figure Scoring Games	0
Double Figure Rebound Games	0
Double-Doubles	0
Games Led MT in Scoring	0
Games Led MT in Rebounding	0
Games With 20+ Points	0

2007-08 Game-by-Game

	DATE	GS	MIN	FG-A	3FG-A	FT-A	O-D-T	PF	A	TO	BLK	S	PTS
SAN JOSE STATE	11/15/07		6	0-0	0-0	1-2	0-1-1	1	1	0	0	0	1
LIPSCOMB	11/16/07		8	0-2	0-1	2-2	0-0-0	1	0	0	0	0	2
APPALACHIAN ST.	11/17/07		7	2-5	0-3	0-0	0-0-0	1	2	1	0	1	4
at Tennessee	11/20/07	*	19	1-4	0-2	0-0	0-0-0	4	0	1	0	1	2
TENN. WESLEYAN	11/23/07		23	2-7	2-6	2-2	0-0-0	2	4	2	0	0	8
at Belmont	11/26/07		9	0-3	0-2	2-2	0-1-1	2	0	2	1	0	2
at Houston	12/01/07		17	1-5	1-4	0-2	0-1-1	2	1	1	0	1	3
Totals		1	89	6-26	3-18	7-10	0-3-3	13	8	7	1	3	22

Made Blue Raider debut in opener vs. San Jose State (11/15/07) ... Has played and scored in all seven games to start career ... Made first start at Tennessee (11/20/07) ... Scored career high eight points vs. Tennessee Wesleyan (11/23/07).

Year	GP-GS	Min	Avg	FG-A	Pct	3FG-A	Pct	FT-A	Pct	Off-Def-Tot	Avg	PF-FO	A	TO	Blk	Stl	Pts	Avg
2007-08	7-1	89	12.7	6-26	.231	3-18	.167	7-10	.700	0-3-3	0.4	13-0	8	7	1	3	22	3.1`

4 Calvin O'Neil

2007-08 Game-by-Game

	DATE	GS	MIN	FG-A	3FG-A	FT-A	O-D-T	PF	A	TO	BLK	S	PTS
vs. SAN JOSE ST.	11/15/07	*	16	2-4	0-0	6-8	4-0-4	2	0	0	0	1	10
Totals		1	16	2-4	0-0	6-8	4-0-4	2	0	0	0	1	10

Suffered season-ending knee injury early in second half of opener against San Jose State ... Will redshirt in 2007-08 and have two years of eligibility remaining.

Season/Career Highs

POINTS
2007-08: 10, vs. San Jose St. (11/15/07)
Career: 21, at Troy (2/28/07)

REBOUNDS
2007-08: 4, vs. San Jose St. (11/15/07)
Career: 8, 2X (last 11/20/06)

FG MADE
2007-08: 2, vs. San Jose St. (11/15/07)
Career: 6, 3X (last 2/28/07)

FG ATTEMPTS
2007-08: 4, vs. San Jose St. (11/15/07)
Career: 11, at Troy (2/28/07)

3-PT. FG MADE
2007-08: 0
Career: 2, 2X (last 1/27/07)

3-PT. FG ATTEMPTS
2007-08: 0
Career: 5, vs. Troy (1/6/07)

FT MADE
2007-08: 6, vs. San Jose St. (11/15/07)
Career: 8, at Troy (2/28/07)

FT ATTEMPTS
2007-08: 8, vs. San Jose St. (11/15/07)
Career: 8, at Troy (2/28/07)

ASSISTS
2007-08: 0
Career: 6, 2X (last 2/22/07)

STEALS
2007-08: 1, vs. San Jose St. (11/15/07)
Career: 3, 2X (last 2/11/06)

MINUTES PLAYED
2007-08: 16, vs. San Jose St. (11/15/07)
Career: 40, at New Orleans (1/13/07)

MISCELLANEOUS	CAREER
Double Figure Scoring Games	10
Double Figure Rebound Games	0
Double-Doubles	0
Games Led MT in Scoring	3
Games Led MT in Rebounding	4
Games With 20+ Points	0

Year	GP-GS	Min	Avg	FG-A	Pct	3FG-A	Pct	FT-A	Pct	Off-Def-Tot	Avg	PF-FO	A	TO	Blk	Stl	Pts	Avg
2005-06	21-1	217	10.3	15-50	.300	3-13	.231	11-18	.611	11-23-34	1.6	17-0	11	14	1	13	44	2.1
2006-07	32-23	913	28.5	77-187	.412	10-41	.244	47-62	.758	19-77-96	3.0	70-3	55	50	5	19	211	6.6
2007-08	1-1	16	16.0	2-4	.500	0-0	.000	6-8	.750	4-0-4	4.0	2-0	0	0	0	0	10	10.0
TOTAL	**54-25**	**1146**	**21.2**	**94-241**	**.390**	**13-54**	**.241**	**64-88**	**.727**	**34-100-134**	**2.5**	**89-3**	**66**	**64**	**6**	**32**	**265**	**4.9**

5 Kevin Kanaskie

2007-08 Game-by-Game

	DATE	GS	MIN	FG-A	3FG-A	FT-A	O-D-T	PF	A	TO	BLK	S	PTS
SAN JOSE STATE	11/15/07	*	35	2-9	1-4	6-7	0-4-4	3	2	2	0	2	11
LIPSCOMB	11/16/07	*	36	2-8	1-3	8-10	0-4-4	2	6	3	0	0	13
APPALACHIAN ST.	11/17/07	*	32	3-10	2-5	6-7	1-1-2	1	5	1	0	1	14
at Tennessee	11/20/07	*	30	3-10	1-4	2-2	0-6-6	3	2	4	0	0	9
TENN. WESLEYAN	11/23/07	*	31	3-7	0-2	0-2	0-6-6	3	7	4	0	4	6
at Belmont	11/26/07	*	32	5-8	4-7	0-1	0-1-1	2	4	1	0	0	14
at Houston	12/01/07	*	39	3-8	2-5	0-0	1-5-6	2	4	4	0	0	8
Totals		7	235	21-60	11-30	22-29	2-27-29	16	30	19	0	7	75

Season/Career Highs

POINTS
2007-08: 14, 2X (last 11/26/07)
Career: 26, at Troy (2/22/07)

REBOUNDS
2007-08: 6, 3X (last 12/01/07)
Career: 8, 3X (last 3/05/07)

FG MADE
2007-08: 5, at Belmont (11/26/07)
Career: 10, at Troy (2/22/07)

FG ATTEMPTS
2007-08: 7, at Belmont (11/26/07)
Career: 20, at Troy (2/22/07)

3-PT. FG MADE
2007-08: 4, at Belmont (11/26/07)
Career: 5, 3X (last 2/22/07)

3-PT. FG ATTEMPTS
2007-08: 7, at Belmont (11/26/07)
Career: 11, 2X (last 2/22/07)

FT MADE
2007-08: 8, vs. Lipscomb (11/16/07)
Career: Same

FT ATTEMPTS
2007-08: 10, Lipscomb (11/16/07)
Career: Same

ASSISTS
2007-08: 7, vs. Tenn. Wesleyan (11/23/07)
Career: 13, vs. UL-Lafayette (1/27/07)

STEALS
2007-08: 4, vs. Tenn. Wesleyan (11/23/07)
Career: 4, 2X (last 11/23/07)

MINUTES PLAYED
2007-08: 39, at Houston (12/01/07)
Career: 44, vs. South Alabama (3/4/07)

MISCELLANEOUS	CAREER
Double Figure Scoring Games	26
Double Figure Rebound Games	0
Double-Doubles	2
Games Led MT in Scoring	16
Games Led MT in Rebounding	7
Games With 20+ Points	2

Preseason All-Sun Belt selection ... Father, Kurt, is associate head coach at Penn State ... Has earned starts in 50 consecutive games ... Scored 575th career point against Houston ... 95 3-pointers are 10th most all-time at Middle Tennessee ... 289 assists are eighth most all-time at Middle Tennessee ... Led team in scoring for 16th time at Tennessee ... Playmaker has led team in assists six times in seven games ... Has scored double figures four times this season and 26 times in career ... Second on team in scoring ... Has hit at least one 3-pointer in 27 of last 28 games dating to last season ... Connected on career-high eight free throws in as many attempts vs. Lipscomb (11/16/07) ... Tied career high with four steals vs. Tenn. Wesleyan (11/23/07).

Year	GP-GS	Min	Avg	FG-A	Pct	3FG-A	Pct	FT-A	Pct	Off-Def-Tot	Avg	PF-FO	A	TO	Blk	Stl	Pts	Avg
2005-06	28-11	618	22.1	27-84	.321	17-52	.327	39-45	.867	9-55-64	2.3	37-0	74	36	0	26	110	3. 9
2006-07	32-32	1184	37.0	114-308	.370	67-186	.360	95-123	.772	13-107-120	3.8	92-2	185	96	4	31	390	12.2
2007-08	7-7	235	33.6	21-60	.350	11-30	.367	22-29	.759	2-27-29	4.1	16-0	30	19	0	7	75	10.7
TOTAL	**67-50**	**2037**	**30.4**	**162-452**	**.358**	**95-268**	**.354**	**156-197**	**.791**	**24-189-213**	**3.2**	**145-2**	**289**	**151**	**4**	**64**	**575**	**8.6**



11 Nigel Johnson

2007-08 Game-by-Game

	DATE	GS	MIN	FG-A	3FG-A	FT-A	O-D-T	PF	A	TO	BLK	S	PTS
SAN JOSE STATE	11/15/07	*	35	4-11	2-4	0-0	0-1-1	3	5	1	0	0	10
LIPSCOMB	11/16/07	*	34	1-2	1-2	2-2	0-4-4	5	2	1	0	0	5
APPALACHIAN ST.	11/17/07	*	36	3-10	0-3	0-0	1-0-1	3	5	3	0	1	6
at Tennessee	11/20/07	*	28	3-6	1-2	0-1	0-0-0	4	2	2	0	1	7
TENN. WESLEYAN	11/23/07	*	26	4-5	2-3	0-0	0-5-5	1	5	2	0	2	10
at Belmont	11/26/07	*	33	2-5	0-2	0-0	0-1-1	5	3	2	0	1	4
at Houston	12/01/07	*	27	2-8	1-3	2-2	1-1-2	2	2	3	0	0	7
Totals		7	219	19-47	7-19	4-5	2-12-14	23	24	14	0	5	49

Season/Career Highs

POINTS
2007-08: 10, 2X (last 11/23/07)
Career: 14, vs. Western Kentucky (12/28/06)

REBOUNDS
2007-08: 5, vs. Tenn. Wesleyan (11/23/07)
Career: 7, 4X (last (3/4/07)

FG MADE
2007-08: 4, 2X (last 11/23/07)
Career: 4, 6X (last 11/23/07)

FG ATTEMPTS
2007-08: 11, vs. San Jose State (11/15/07)
Career: 11, 3X (last 11/15/07)

3-PT. FG MADE
2007-08: 2, 2X (last 11/23/07)
Career: 3, vs. Fla. Atlantic (2/24/07)

3-PT. FG ATTEMPTS
2007-08: 4, vs. San Jose State (11/15/07)
Career: 7, 3X (last 1/06/07)

FT MADE
2007-08: 2, 2X (last 12/01/07)
Career: 9, vs. Western Kentucky (12/28/06)

FT ATTEMPTS
2007-08: 2, 2X (last 12/01/07)
Career: 10, vs. Western Kentucky (12/28/06)

ASSISTS
2007-08: 5, 3X (last 11/23/07)
Career: 5, 5X (last 11/23/07)

STEALS
2007-08: 2, vs. Tenn. Wesleyan (11/23/07)
Career: 5, vs. Toledo (11/18/06)

MINUTES PLAYED
2007-08: 36, vs. Appalachian State (11/17/07)
Career: 40, 2X (last 2/28/07)

MISCELLANEOUS	CAREER
Double Figure Scoring Games	10
Double Figure Rebound Games	0
Double-Doubles	0
Games Led MT in Scoring	0
Games Led MT in Rebounding	2
Games With 20+ Points	0

Has seen action in all seven games and has scored in each contest ... Pulled career-best five rebounds against Tennessee Wesleyan (11/23/07) ... Averaging 31.3 minutes per game and has played 33-plus minutes in four contests.

Year	GP-GS	Min	Avg	FG-A	Pct	3FG-A	Pct	FT-A	Pct	Off-Def-Tot	Avg	PF-FO	A	TO	Blk	Stl	Pts	Avg
2006-07	32-19	877	27.4	67-199	.337	29-94	.309	56-67	.836	8-88-96	3.0	88-5	77	75	2	32	219	6.8
2007-08	7-7	219	31.3	19-47	.404	7-19	.368	4-5	.800	2-12-14	2.0	23-2	24	14	0	5	49	7.0
TOTAL	**39-26**	**1096**	**28.1**	**86-256**	**.336**	**36-113**	**.318**	**60-72**	**.833**	**10-100-110**	**2.8**	**61-7**	**101**	**89**	**2**	**37**	**268**	**6.9**

21 Dino Hair

2007-08 Game-by-Game

	DATE	GS	MIN	FG-A	3FG-A	FT-A	O-D-T	PF	A	TO	BLK	S	PTS
SAN JOSE STATE	11/15/07		6	0-3	0-0	0-0	0-0-0	2	0	1	0	1	0
LIPSCOMB	11/16/07		10	1-2	0-0	2-2	1-2-3	5	0	0	1	0	4
APPALACHIAN ST.	11/17/07		20	4-7	0-2	2-2	1-2-3	4	2	3	0	0	10
at Tennessee	11/20/07	*	11	0-1	0-0	2-4	0-2-2	1	0	3	0	1	2
TENN. WESLEYAN	11/23/07		15	3-7	0-3	0-0	0-1-1	1	0	0	1	1	6
at Belmont	11/26/07		11	0-3	0-0	1-2	1-0-1	2	0	1	0	0	1
at Houston	12/01/07		6	0-1	0-0	0-0	0-0-0	5	0	0	0	1	0
Totals		1	79	8-24	0-5	7-10	3-7-10	20	2	8	2	4	23

Established career high with 10 points vs. Appalachian State ... Has appeared in all seven games.

Season/Career Highs

POINTS
2007-08: 10, vs. Appalachian State (11/17/07)
Career: 10, 4X (last 11/17/07)

REBOUNDS
2007-08: 3, 2X (last 11/17/07)
Career: 4, vs. Denver (2/2/07)

FG MADE
2007-08: 4, vs. Applachian State (11/17/07)
Career: Same

FG ATTEMPTS
2007-08: 7, 2X (last 11/23/07)
Career: Same

3-PT. FG MADE
2007-08: 0
Career: 2, at Troy (2/22/07)

3-PT. FG ATTEMPTS
2007-08: 3, vs. Tenn. Wesleyan (11/23/07)
Career: 3, vs. Tenn. Wesleyan (11/23/07)

FT MADE
2007-08: 2, 3X (last 11/20/07)
Career: 4, at Troy (2/28/07)

FT ATTEMPTS
2007-08: 4, at Tennessee (11/20/07)
Career: 5, at Troy (2/28/07)

ASSISTS
2007-08: 2, vs. Appalachian State (11/17/07)
Career: Same

STEALS
2007-08: 1, 4X (last 12/01/07)
Career: 1, 7X (last 12/01/07)

MINUTES PLAYED
2007-08: 20, vs. Appalachian State (11/17/07)
Career: Same

MISCELLANEOUS	CAREER
Double Figure Scoring Games	1
Double Figure Rebound Games	0
Double-Doubles	0
Games Led MT in Scoring	0
Games Led MT in Rebounding	0
Games With 20+ Points	0

Year	GP-GS	Min	Avg	FG-A	Pct	3FG-A	Pct	FT-A	Pct	Off-Def-Tot	Avg	PF-FO	A	TO	Blk	Stl	Pts	Avg
2006-07	26-1	140	5.4	18-41	.439	3-7	.429	10-16	.625	8-16-24	0.9	35-0	3	9	4	3	49	1.9
2007-08	7-1	79	11.3	8-24	.333	0-5	.000	7-10	.700	3-7-10	1.4	20-2	2	8	2	4	23	3.3
TOTAL	**33-2**	**219**	**6.6**	**26-65**	**.400**	**3-12**	**.250**	**17-26**	**.654**	**11-23-34**	**1.0**	**55-2**	**5**	**17**	**6**	**7**	**72**	**2.2**



22 Darren Avery

2007-08 Game-by-Game

	DATE	GS	MIN	FG-A	3FG-A	FT-A	O-D-T	PF	A	TO	BLK	S	PTS
SAN JOSE STATE	11/15/07		10	1-2	0-0	2-2	1-2-3	3	0	2	0	0	4
LIPSCOMB	11/16/07		16	1-2	0-1	2-8	0-1-1	0	1	1	0	0	4
APPALACHIAN ST.	11/17/07		17	3-5	0-0	1-1	1-2-3	3	0	3	0	1	7
at Tennessee	11/20/07		14	0-3	0-2	2-2	0-0-0	0	0	4	0	0	2
TENN. WESLEYAN	11/23/07		17	3-5	0-1	2-3	1-2-3	2	0	1	0	1	8
at Belmont	11/26/07		19	1-5	0-3	2-2	1-0-1	2	0	1	0	3	4
at Houston	12/01/07		13	2-2	2-2	0-0	1-0-1	1	1	1	0	0	6
Totals		0	106	11-24	2-9	11-18	5-7-12	11	2	13	0	5	35

Season/Career Highs

POINTS
2007-08: 8, vs. Tenn. Wesleyan (11/23/07)
Career: 15, at ULM (2/8/07)

REBOUNDS
2007-08: 3, 3X (last 11/23/07)
Career: 5, vs. UL-Lafayette (2/27/07)

FG MADE
2007-08: 3, 2X (last 11/23/07)
Career: 4, at ULM (2/8/07)

FG ATTEMPTS
2007-08: 5, 3X (last 11/23/07)
Career: 9, vs. Denver (2/1/07)

3-PT. FG MADE
2007-08: 2, at Houston (12/01/07)
Career: 3, 2X (last 2/08/07)

3-PT. FG ATTEMPTS
2007-08: 3, at Belmont (11/26/07)
Career: 4, 2X (last 2/08/07)

FT MADE
2007-08: 2, 5X (last 11/26/07)
Career: 4, at ULM (2/08/07)

FT ATTEMPTS
2007-08: 8, vs. Lipscomb (11/16/07)
Career: Same

ASSISTS
2007-08: 1, 2X (last 12/01/07)
Career: 3, vs. Fla. International (2/15/07)

STEALS
2007-08: 3, at Belmont (11/26/07)
Career: Same

MINUTES PLAYED
2007-08: 19, at Belmont (11/26/07)
Career: 28, at ULM (2/8/07)

MISCELLANEOUS	CAREER
Double Figure Scoring Games	1
Double Figure Rebound Games	0
Double-Doubles	0
Games Led MT in Scoring	0
Games Led MT in Rebounding	0
Games With 20+ Points	0

Averaging 15.1 minutes per game which is up more than three minutes per contest from freshman season ... Has played in all seven games and scored in each contest, including season-high eight points against Tennessee Wesleyan (11/23/07) ... Was 2-of-2 from 3-point range at Houston after misfiring on first nine attempts beyond the arc this season.

Year	GP-GS	Min	Avg	FG-A	Pct	3FG-A	Pct	FT-A	Pct	Off-Def-Tot	Avg	PF-FO	A	TO	Blk	Stl	Pts	Avg
2006-07	30-8	360	12.0	25-64	.391	15-31	.484	5-10	.500	3-28-31	1.0	41-0	13	23	1	6	70	2.3
2007-08	7-0	106	15.1	11-24	.458	2-9	.222	11-18	.611	5-7-12	1.7	11-0	2	13	0	5	35	5.0
TOTAL	**37-8**	**466**	**12.6**	**36-88**	**.409**	**17-40**	**.425**	**16-28**	**.571**	**8-35-43**	**1.2**	**52-0**	**15**	**36**	**1**	**11**	**105**	**2.8**



23 Demetrius Green

2007-08 Game-by-Game

	DATE	GS	MIN	FG-A	3FG-A	FT-A	O-D-T	PF	A	TO	BLK	S	PTS
SAN JOSE STATE	11/15/07		19	6-6	2-2	3-4	2-4-6	3	0	4	0	1	17
LIPSCOMB	11/16/07	*	24	3-5	1-2	0-0	0-3-3	3	1	4	0	1	7
APPALACHIAN ST.	11/17/07	*	28	2-6	0-1	2-2	1-4-5	1	0	0	0	0	6
at Tennessee	11/20/07		24	0-2	0-0	2-4	0-3-3	4	1	7	0	0	2
TENN. WESLEYAN	11/23/07	*	23	8-12	2-4	2-2	1-4-5	3	2	2	0	1	20
at Belmont	11/26/07	*	35	4-8	2-4	2-2	2-0-2	0	2	3	0	0	12
at Houston	12/1/07	*	34	3-7	1-4	4-6	1-7-8	1	4	0	1	1	11
Totals		5	187	26-46	8-17	15-20	7-25-32	15	10	20	1	4	75

Season/Career Highs

POINTS
2007-08: 20, vs. Tenn. Wesleyan (11/23/07)
Career: Same

REBOUNDS
2007-08: 8, at Houston (12/01/07)
Career: Same

FG MADE
2007-08: 8, vs. Tenn. Wesleyan (11/23/07)
Career: Same

FG ATTEMPTS
2007-08: 12, vs. Tenn. Wesleyan (11/23/07)
Career: Same

3-PT. FG MADE
2007-08: 2, 3X (last 11/26/07)
Career: Same

3-PT. FG ATTEMPTS
2007-08: 4, 3X (last 12/01/07)
Career: Same

FT MADE
2007-08: 4, at Houston (12/01/07)
Career: Same

FT ATTEMPTS
2007-08: 6, at Houston (12/01/07)
Career: Same

ASSISTS
2007-08: 4, at Houston (12/01/07)
Career: Same

STEALS
2007-08: 1, 4X (last 12/01/07)
Career: Same

MINUTES PLAYED
2007-08: 35, at Belmont (11/26/07)
Career: Same

MISCELLANEOUS	CAREER
Double Figure Scoring Games	4
Double Figure Rebound Games	0
Double-Doubles	0
Games Led MT in Scoring	2
Games Led MT in Rebounding	2
Games With 20+ Points	1

Sat out 2006-07 season after transferring from Dayton Beach Community College ... Finished runner-up to Tennessee's Chris Lofton for Mr. Basketball in Kentucky ... Was 6-for-6 from the field and scored 17 points against San Jose State in Blue Raider debut ... Converted the first eight field goals attempted as a Blue Raider ... Has scored double figures in four games including the last three in succession ... Enjoyed best all-around game at Houston with 11 points and career-high eight rebounds, along with career-best four assists and no turnovers ... Has turned up his game over the last three contests, averaging 14.3 points, 4.3 rebounds and shooting 56 percent from the field (15-of-27) during this stretch.

Year	GP-GS	Min	Avg	FG-A	Pct	3FG-A	Pct	FT-A	Pct	Off-Def-Tot	Avg	PF-FO	A	TO	Blk	Stl	Pts	Avg
2007-08	7-5	187	26.7	26-46	.565	8-17	.471	15-20	.750	7-25-32	4.6	15-0	10	20	1	4	75	10.7



24 Josh Sain

2007-08 Game-by-Game

	DATE	GS	MIN	FG-A	3FG-A	FT-A	O-D-T	PF	A	TO	BLK	S	PTS
LIPSCOMB	11/16/07		13	3-7	2-4	1-2	0-3-3	1	1	2	0	1	9
APPALACHIAN ST.	11/17/07		9	4-10	3-7	0-1	3-0-3	2	0	0	0	0	11
at Tennessee	11/20/07		10	1-6	0-2	0-0	0-0-0	1	0	1	0	2	2
Totals		0	32	8-23	5-13	1-3	3-3-6	4	1	3	0	3	22

Made Blue Raider debut with nine points in win vs. Lipscomb in the second game of the season ... Scored career-best 11 points against Appalachian State ... Scored nine points in the final 2:05 to lead a comeback bid against Appalachian State.

Season/Career Highs

POINTS
2007-08: 11, vs. Appalachian State (11/17/07)
Career: Same

REBOUNDS
2007-08: 3, 2X (last 11/17/07)
Career: Same

FG MADE
2007-08: 4, vs. Appalchian State (11/17/07)
Career: Same

FG ATTEMPTS
2007-08: 10, vs. Appalachian State (11/17/07)
Career: Same

3-PT. FG MADE
2007-08: 3, vs. Appalachian State (11/17/07)
Career: Same

3-PT. FG ATTEMPTS
2007-08: 7, vs. Appalachian State (11/17/07)
Career: Same

FT MADE
2007-08: 1, vs. Lipscomb (11/16/07)
Career: Same

FT ATTEMPTS
2007-08: 2, vs. Lipscomb (11/16/07)
Career: Same

ASSISTS
2007-08: 1, vs. Lipscomb (11/16/07)
Career: Same

STEALS
2007-08: 2, at Tennessee (11/20/07)
Career: Same

MINUTES PLAYED
2007-08: 13, vs. Lipscomb (11/16/07)
Career: Same

MISCELLANEOUS	CAREER
Double Figure Scoring Games	1
Double Figure Rebound Games	0
Double-Doubles	0
Games Led MT in Scoring	0
Games Led MT in Rebounding	0
Games With 20+ Points	0

Year	GP-GS	Min	Avg	FG-A	Pct	3FG-A	Pct	FT-A	Pct	Off-Def-Tot	Avg	PF-FO	A	TO	Blk	Stl	Pts	Avg
2007-08	3-0	32	10.7	8-23	.348	5-13	.385	1-3	.333	3-3-6	2.0	4-0	1	3	0	3	22	7.3



31 Desmond Yates

2007-08 Game-by-Game

	DATE	GS	MIN	FG-A	3FG-A	FT-A	O-D-T	PF	A	TO	BLK	S	PTS
SAN JOSE STATE	11/15/07	*	38	6-11	1-2	3-6	0-4-4	2	1	2	2	2	16
LIPSCOMB	11/16/07	*	26	5-8	1-1	0-0	1-2-3	5	0	0	1	0	11
APPALACHIAN ST.	11/17/07	*	18	3-5	0-0	0-0	0-1-1	5	0	0	0	1	6
at Tennessee	11/20/07		31	1-3	0-0	2-2	1-5-6	4	1	4	0	0	4
TENN. WESLEYAN	11/23/07	*	25	6-10	0-1	2-2	3-2-5	2	0	0	0	2	14
at Belmont	11/26/07	*	21	3-9	0-1	0-0	3-4-7	4	1	2	1	1	6
at Houston	12/01/07	*	29	9-12	0-1	3-3	1-3-4	4	1	5	0	0	21
Totals		6	188	33-58	2-6	10-13	9-21-30	26	4	13	4	6	78

Season/Career Highs

POINTS
2007-08: 21, at Houston (12/01/07)
Career: 23, 2X (last 01/17/07)

REBOUNDS
2007-08: 7, at Belmont (11/26/07)
Career: 7, 2X (last 11/26/07)

FG MADE
2007-08: 9, at Houston (12/01/07)
Career: 9, 3X (last 12/01/07)

FG ATTEMPTS
2007-08: 12, at Houston (12/01/07)
Career: 16, vs. Belmont (11/27/06)

3-PT. FG MADE
2007-08: 1, 2X (last 11/16/07)
Career: 4, vs. Arkansas State (1/17/07)

3-PT. FG ATTEMPTS
2007-08: 2, vs. San Jose Sate (11/15/07)
Career: 5, 2X (last 1/17/07)

FT MADE
2007-08: 3, 2X (last 12/01/07)
Career: 15, at New Orleans (1/13/07)

FT ATTEMPTS
2007-08: 6, vs. San Jose State (11/15/07)
Career: 16, at New Orleans (1/13/07)

ASSISTS
2007-08: 1, 4X (last 12/01/07)
Career: 1, 10X (last 12/01/07)

STEALS
2007-08: 2, 2X (last 11/23/07)
Career: 2, 3X (last 11/23/07)

MINUTES PLAYED
2007-08: 38, vs. San Jose State (11/15/07)
Career: Same

MISCELLANEOUS	CAREER
Double Figure Scoring Games	23
Double Figure Rebound Games	0
Double-Doubles	0
Games Led MT in Scoring	11
Games Led MT in Rebounding	5
Games With 20+ Points	5

Leads the team in scoring with 11.1 points per game ... Led team in scoring for 11th time with 21 points against Houston, which marked the fifth time he has scored 21 or more in a game ... Scored double figures in four of seven games ... Tied career high with nine field goals made at Houston (12/01/07) ... Has hit seven straight free throws ... Has heeded coach Kermit Davis' encouragement to improve rebounding, averaging 5.3 caroms over the last three games and 4.3 for the season - up almost one rebound a game from freshman season ... Has led team in rebounding twice in the last four games after being challenged to become a better rebounder ... Shooting 58 percent (18-of-31) over last three games and averaging 13.7 points per game during this span ... Played career high 38 minutes in opener vs. San Jose State.

Year	GP-GS	Min	Avg	FG-A	Pct	3FG-A	Pct	FT-A	Pct	Off-Def-Tot	Avg	PF-FO	A	TO	Blk	Stl	Pts	Avg
2006-07	32-18	790	24.7	141-263	.536	19-51	.373	48-67	.716	34-76-110	3.4	88-4	6	52	14	11	349	10.9
2007-08	7-6	188	26.9	33-58	.569	2-6	.333	10-13	.769	9-21-30	4.3	26-2	4	13	4	6	78	11.1
TOTAL	**39-24**	**978**	**25.1**	**174-321**	**.542**	**21-57**	**.368**	**58-80**	**.725**	**43-97-140**	**3.6**	**114-6**	**10**	**65**	**18**	**17**	**427**	**10.9**



45 Theryn Hudson

2007-08 Game-by-Game

	DATE	GS	MIN	FG-A	3FG-A	FT-A	O-D-T	PF	A	TO	BLK	S	PTS
SAN JOSE STATE	11/15/07	*	25	2-6	0-0	0-0	1-2-3	3	2	2	0	0	4
LIPSCOMB	11/16/07	*	21	4-7	0-0	1-4	2-3-5	4	1	0	0	0	9
APPALACHIAN ST.	11/17/07	*	24	3-6	0-0	3-6	5-3-8	4	0	4	1	1	9
at Tennessee	11/20/07		20	3-4	0-0	2-2	2-1-3	5	1	2	0	2	8
TENN. WESLEYAN	11/23/07	*	26	5-9	0-0	1-2	3-6-9	4	2	3	3	1	11
at Belmont	11/26/07	*	25	6-9	0-0	3-4	1-6-7	3	0	2	0	1	15
at Houston	12/01/07	*	24	3-4	0-0	2-5	0-2-2	5	0	2	0	1	8
Totals		6	165	26-45	0-0	12-23	14-23-37	28	6	15	4	6	64

Season/Career Highs

POINTS
2007-08: 15, at Belmont (11/26/07)
Career: Same

REBOUNDS
2007-08: 9, vs. Tenn. Wesleyan (11/23/07)
Career: 10, vs. Denver (2/01/07)

FG MADE
2007-08: 6, at Belmont (11/26/07)
Career: 6, 2X (last 11/26/07)

FG ATTEMPTS
2007-08: 9, 2X (last 11/26/07)
Career: 11, at Memphis (12/23/06)

3-PT. FG MADE
2007-08: 0
Career: Same

3-PT. FG ATTEMPTS
2007-08: 0
Career: Same

FT MADE
2007-08: 3, 2X (last 11/26/07)
Career: 3, 3X (last 11/26/07)

FT ATTEMPTS
2007-08: 6, vs. Appalachian State (11/17/07)
Career: Same

ASSISTS
2007-08: 2, 2X (last 11/23/07)
Career: 2, 5X (last 11/23/07)

STEALS
2007-08: 2, at Tennessee (11/20/07)
Career: 3, vs Arkansas State (1/17/07)

MINUTES PLAYED
2007-08: 26, vs. Tenn. Wesleyan (11/23/07)
Career: 30, vs. Cumberland (11/13/06)

MISCELLANEOUS	CAREER
Double Figure Scoring Games	10
Double Figure Rebound Games	1
Double-Doubles	1
Games Led MT in Scoring	3
Games Led MT in Rebounding	12
Games With 20+ Points	0

Is 13th all-time at Middle Tennessee with 40 blocks ... Career 57.4 field goal percentage is tied for third all-time ... Established career high for points with 15 at Belmont (11/26/07) and led team in scoring for 10th time in career ... Pulled down career-best nine rebounds vs. Tennessee Wesleyan (11/23/07) ... Has scored in all seven games and has eight or more points in six of them ... Has been particularly strong over the last three games, averaging 11.3 points, six rebounds and shooting 64 percent from the field ... Averaging career-best 23.6 minutes per game.

Year	GP-GS	Min	Avg	FG-A	Pct	3FG-A	Pct	FT-A	Pct	Off-Def-Tot	Avg	PF-FO	A	TO	Blk	Stl	Pts	Avg
2005-06	27-10	314	11.6	41-77	.532	0-0	.000	15-23	.652	23-35-58	2.1	51-1	11	15	16	3	97	3.6
2006-07	32-17	553	17.3	81-136	.596	0-0	.000	28-50	.560	38-78-116	3.6	86-2	8	35	20	9	190	5.9
2007-08	7-6	165	23.6	26-45	.578	0-0	.000	12-23	.522	14-23-37	5.3	28-2	6	15	4	6	64	9.1
TOTAL	**66-33**	**1032**	**15.6**	**148-258**	**.574**	**0-0**	**.000**	**55-96**	**.573**	**75-136-211**	**3.2**	**165-5**	**25**	**65**	**40**	**18**	**351**	**5.3**

54 Uriah Hethington

2007-08 Game-by-Game

	DATE	GS	MIN	FG-A	3FG-A	FT-A	O-D-T	PF	A	TO	BLK	S	PTS
SAN JOSE STATE	11/15/07		10	2-4	0-0	0-0	0-0-0	2	0	0	0	0	4
LIPSCOMB	11/16/07		12	2-4	0-0	0-2	0-1-1	0	0	0	0	1	4
APPALACHIAN ST.	11/17/07		9	2-3	0-0	2-2	1-0-1	0	0	0	0	1	6
at Tennessee	11/20/07	*	13	1-3	0-0	0-0	2-1-3	1	0	1	0	1	2
TENN. WESLEYAN	11/23/07		14	3-3	0-0	2-3	1-2-3	1	0	0	0	1	8
at Belmont	11/26/07		15	2-5	0-0	0-2	0-3-3	1	0	1	0	2	4
at Houston	12/01/07		11	1-3	0-0	2-2	1-0-1	0	1	0	0	0	4
Totals		1	84	13-25	0-0	6-11	5-7-12	7	1	2	0	6	32

Season/Career Highs

POINTS
2007-08: 8, vs. Tenn. Wesleyan (11/23/07)
Career: Same

REBOUNDS
2007-08: 3, 3X (last 11/26/07)
Career: Same

FG MADE
2007-08: 3, vs. Tenn. Wesleyan (11/23/07)
Career: Same

FG ATTEMPTS
2007-08: 5, at Belmont (11/26/07)
Career: Same

3-PT. FG MADE
2007-08: 0
Career: Same

3-PT. FG ATTEMPTS
2007-08: 0
Career: Same

FT MADE
2007-08: 2, 3X (last 12/01/07)
Career: Same

FT ATTEMPTS
2007-08: 3, vs. Tenn. Wesleyan (11/23/07)
Career: Same

ASSISTS
2007-08: 1, at Houston (12/01/07)
Career: Same

STEALS
2007-08: 2, at Belmont (11/26/07)
Career: Same

MINUTES PLAYED
2007-08: 15, at Belmont (11/26/07)
Career: Same

MISCELLANEOUS	CAREER
Double Figure Scoring Games	0
Double Figure Rebound Games	0
Double-Doubles	0
Games Led MT in Scoring	0
Games Led MT in Rebounding	0
Games With 20+ Points	0

Slowed at outset of season after missing multiple days of practice with a lower abdominal strain following a strong showing in the team's preseason scrimmages and exhibition games ... Earned first career start at Tennessee (11/20/07) ... Connected on career-high three field goals in as many attempts against Tennessee Wesleyan ... Career high eight points against Tennessee Wesleyan ... Has played in all seven games in his transfer season for the Blue Raiders ... Has scored in all seven games ... Shooting 55 percent (8-of-11) from the field over last three games.

Year	GP-GS	Min	Avg	FG-A	Pct	3FG-A	Pct	FT-A	Pct	Off-Def-Tot	Avg	PF-FO	A	TO	Blk	Stl	Pts	Avg
2007-08	7-1	84	12.0	13-25	.520	0-0	.000	6-11	.545	5-7-12	1.7	7-0	1	2	0	6	32	4.6