GOBLUERAIDERS.COM

Middle Tennessee
2007-08 MEN'S BASKETBALL

10 Conference Championships, 6 NCAA Appearances, 2 NIT Appearances

Middle Tennessee Athletic Media Relations ● 1500 Greenland Drive ● Murfreesboro, Tenn. 37132 ● Fax (615) 898-5626
Tony Stinnett, Assistant Media Relations Director (Basketball Contact) ● (615) 904-8209 ● Email - stinnett@goblueraiders.com

SCHEDULE/RESULTS

Overall Record: 4-9

Home:	4-4	**Sun Belt:**	1-2
Away:	0-5	**Neutral:**	0-0

NOVEMBER

15	**San Jose State &**	**L, 77-78**
16	**Lipscomb &**	**W, 68-62**
17	**Appalachian State ^**	**L, 79-84**
20	at No. 7 Tennessee (SportSouth)	L, 40-109
23	**Tennessee Wesleyan**	**W, 91-48**
26	at Belmont	L, 62-85

DECEMBER

1	at Houston	L, 68-83
12	**Belmont**	**W, 86-80 (OT)**
15	**No. 2 Memphis ^ (ESPN2)**	**L, 41-65**
18	**Florida International ***	**W, 72-63**
22	at South Alabama	L, 61-75
29	**Austin Peay**	**L, 75-78**

JANUARY

2	at Western Ky. *	L, 51-62
5	**Denver ***	**7 PM**
9	**Florida Atlantic ***	**7 PM**
16	at Troy *	7:30 PM
19	**New Orleans * (ESPN Regional)**	**6 PM**
24	at UL-Monroe *	7:30 PM
27	**North Texas ***	**2 PM**
31	at UL-Lafayette *	7 PM

FEBRUARY

4	at Arkansas State *	7:05 PM
7	**UALR ***	**7 PM**
9	at Florida International *	6:30 PM
14	**South Alabama ***	**7 PM**
16	**Western Ky. * (ESPN Regional)**	**3 PM**
21	at Denver *	8:30 PM
23	at Florida Atlantic *	6 PM

MARCH

1	**Troy ***	**7 PM**
5	First Round SBC !	TBA
8-11	SBC Championships %	TBA

Home games in **bold**
* - Sun Belt Conference games
! - SBC First Round Game (at higher seed, campus sites)
% - SBC Championships, Mobile, Ala.
& - First Shot Tournament, Murfreesboro, Tenn.
^ - Sun Belt Classic, Sommet Center - Nashville, Tenn.

Blue Raiders face surprising Denver as they return home for first of two games

MIDDLE TENNESSEE
BLUE RAIDERS

Record: 4-9 (1-2 SBC)
Ranking: None
Coach: Kermit Davis
Alma Mater: Mississippi St.
Career record: 224-151/13
School record: 87-76/6
vs. DU: 4-3
Last game: Jan. 2, 2008
Lost at WKU , 51-62
MRD: Tony Stinnett
Website: goblueraiders.com

DENVER
PIONEERS

Record: 6-7 (2-0 SBC)
Ranking: None
Coach: Joe Scott
Alma Mater: Princeton
Career record: 95-115/8
School record: 6-7/1
vs. Middle Tenn.: 0-0
Last game: Jan. 2, 2008
Won vs. ULM, 66-50
MRD: Mike Kennedy
Website: denverpioneers.com

GAME INFORMATION

Date: Jan. 5, 2008
Location: Murphy Center (11,520) in Murfreesboro, TN
Tipoff: 7:00 PM (CT)
Series: MT leads 5-4
Radio: Blue Raider Network, 106.7-FM "The Fan"; WGNS 1450-AM, 100.5-FM, 101.9-FM
Talent: Charlie McAlexander (PXP) and Tony Stinnett (Analyst)

QUICK HITTERS: Middle Tennessee is 53-39 all-time after Jan. 1 under Head Coach Kermit Davis ... Middle Tennessee is 5-2 when Desmond Yates scores 20 or more ... Blue Raider junior point guard Kevin Kanaskie is the son of Penn State associate head coach Kurt Kanaskie ... Kanaskie is seventh all-time at Middle Tennessee with 307 assists ... Davis is third on the all-time wins list at Middle Tennessee with 87 ... Junior guard Calvin O'Neil recently underwent surgery on his right knee and has begun rehab with athletic trainer Drew Shea. O'Neil suffered the season-ending injury in the sesaon opener vs. San Jose State.

Middle Tennessee Blue Raiders (4-9, 1-2)

Probable Starters

			Ht.	Wt.	Cl.	Hometown, Previous School	PPG	RPG	APG
G	5	Kevin Kanaskie	6-2	182	Jr.	State College, Pa. (State College HS)	9.6	4.2	3.7
G	11	Nigel Johnson	6-2	185	Jr.	Memphis, Tenn. (Tallahassee CC)	6.8	2.6	3.3
G	23	Demetrius Green	6-4	190	r-Jr.	Lexington, Ky. (Daytona Beach CC)	11.4	4.1	1.6
F	31	Desmond Yates	6-7	220	r-So.	Somerville, Tenn. (Fayette-Ware HS)	12.5	3.5	1.0
C	45	Theryn Hudson	6-10	250	Jr.	La Vergne, Tenn. (La Vergne HS)	9.8	5.9	0.8 *

Reserves

G	0	John Hopson	5-10	180	So.	Nashville, Tenn. (Martin Luther King HS)	0.0	0.0	0.0
G	2	Broderick Gilchrest	6-0	175	Fr.	Memphis, Tenn. (Hamilton HS)	2.2	0.5	0.7
G	4	Calvin O'Neil	6-4	195	Jr.	Newark, N.J. (Lutheran Christian Academy)	10.0	4.0	0.0
F	21	Dino Hair	6-9	206	r-So.	Picayune, Miss. (Picayune Memorial HS)	3.5	1.7	0.7
G	22	Darren Avery	6-4	200	r-So.	Corinth, Miss. (Corinth HS)	3.4	1.5	0.4
G	24	Josh Sain	6-5	205	Fr.	Jackson, Tenn. (Liberty Tech Magnet School)	6.7	2.0	0.9
F	54	Uriah Hethington	6-8	220	Jr.	Cairo, Ga. (Okaloosa Walton JC)	3.2	1.6	0.1

Head Coach: Kermit Davis, Sixth Season (Mississippi State '82) *- blocked shots
Assistant Coaches: Thomas Johnson (Montevallo, '77), Artie Pepelia (Wisconsin-Parkside, '94), Al Pinkins (N.C. State, 98)
Director of Operations: Brian Burg (Mt. Mercy College, 2003)

QUICK FACTS

Location	Murfreesboro, Tenn.
Founded	1911
Enrollment	23,264
President	Dr. Sidney McPhee
Director of Athletics	Chris Massaro
Nickname	Blue Raiders
Colors	Royal Blue & White
Affiliation	Division I
Conference	Sun Belt
Arena	Murphy Center
Capacity	11,520

Basketball Staff

Head Coach	Kermit Davis
Alma Mater	Mississippi State/1982
Career Record	158-126 (10th Season)
Record at MT	87-76 (6th Season)
Assistant Coach	Artie Pepelea
Assistant Coach	Al Pinkins
Assistant Coach	Thomas Johnson
Director of Operations	Brian Burg
Athletic Trainer	Drew Shea
MBB Secretary	Melinda Messick
Office Phone	(615) 898-2916

Media Relations

MBB Contact	Tony Stinnett
Office	(615) 904-8209
Cell	(615) 631-9521
Fax	(615) 898-5626
Email	stinnett@goblueraiders.com
Press Row	(615) 898-2807

History

Seasons of basketball	85th
First season	1913-14
All-time record	986-934
NCAA Tournament Appearances	6/2-6
Last Appearance	1989
NIT Appearances	2/2-2
Last Appearance	1988

Blue Bits

MT's All-Time Record	986-934 (.514)
Consecutive games with 3PT field goal	350
Consecutive games/opponent under 100	9
100-Point games in MT history	64
100-Point games under Davis	0
Record vs. Top 25 teams under Davis	0-9
MT's record from 1913-30	73-37 (.664)
MT's record from 1931-40	49-80 (.380)
MT's record from 1941-50	69-68 (.504)
MT's record from 1951-60	103-145 (.415)
MT's record from 1961-70	101-133 (.432)
MT's record from 1971-80	162-105 (.607)
MT's record from 1981-90	178-120 (.597)
MT's record from 1991-00	146-135 (.520)
MT's record from 2001-Present	106-112 (.486)

2007-08 SUN BELT STANDINGS (GAMES THRU 1/4)

EAST	OVERALL						SUN BELT			
STANDINGS	W	L	Pct	Stk.	L5	L10	W	L	Pct.	Stk.
South Alabama	11	3	.786	W7	5-0	9-1	3	0	1.000	W3
WKU	10	4	.714	W2	3-2	7-3	2	0	1.000	W2
Troy	7	6	.538	W1	3-2	6-4	1	2	.333	W1
Middle Tennessee	**4**	**9**	**.308**	**L3**	**1-4**	**3-7**	**1**	**2**	**.333**	**L2**
Florida Atlantic	4	10	.286	L2	2-3	3-7	0	3	.000	L3
Florida International	3	9	.250	L5	0-5	1-9	0	2	.000	L2

WEST	OVERALL						SUN BELT			
STANDINGS	W	L	Pct	Stk.	L5	L10	W	L	Pct.	Stk.
Louisiana-Lafayette	6	7	.462	W3	4-1	5-5	3	0	1.000	W3
UALR	10	3	.769	W1	3-2	8-2	2	0	1.000	W2
Denver	6	7	.462	W2	3-2	4-6	2	0	1.000	W2
New Orleans	11	3	.786	L1	4-1	8-2	1	1	.500	L1
Arkansas State	6	7	.462	L1	3-2	6-4	1	2	.333	L2
North Texas	9	4	.692	L1	3-2	6-4	0	2	.000	L2
ULM	6	8	.429	L2	2-3	5-5	0	2	.000	L2

Closer look at Denver

Picked to finish at the bottom of the Sun Belt West Division in a preseason vote of league coaches, Denver has been one of the early surprises in league play. The Pionners are 2-0 in the SBC with wins against defending champion North Texas and West preseason favorite Louisiana-Monroe. Denver is under the direction of first-year Head Coach Joe Scott, who came to the Pioneers from Princeton. The Pioneers, who won just four games all of last season, are 6-7 overall. David Kummer is the only Denver player in double figures scoring at 11.1 points per game but the Pioneers get ample contribution from a number of players in their "Princeton" offense. Adam Tanner averages 9.5 points and Kyle Lewis adds 9.0 per game. Denver averages just 56.9 points per game as a team.

Statistical comparison

MT	Stat	DU
67.0	Points	56.9
30.2	Rebounds	25.2
9.5	Offensive Rebounds	5.2
12.7	Assists	12.7
6.4	Steals	5.8
2.2	Blocks	4.2
.438	Field Goal Percentage	.466
.338	3-Point FG Percentage	.358
.713	Free Throw Percentage	.718
21.9	Free Throw Attempts	18.0
15.5	Turnovers	14.8

Middle Tennessee owns slim lead in series

Middle Tennessee owns a 5-4 lead in the series against Denver and all nine meetings between the teams have taken place as Sun Belt Conference members. The Blue Raiders won the last meeting between the two teams, claiming a 75-49 win at Murphy Center last season (2/1/07). The Blue Raiders are 4-3 against Denver under Head Coach Kermit Davis. Overall, the Blue Raiders are 3-3 against Denver at the Murphy Center. Denver's last road win was a 58-57 decision on March 5, 2006.

Hudson enjoying career year

Middle Tennessee junior center Theryn Hudson has continued his development under Head Coach Kermit Davis and is enjoying a career year. Hudson, who only started playing basketball competitively as a sophomore at nearby La Vergne High School, has shown significant increases in all statistical categories this season and is coming off a career-high 13-rebound performance. The 6-foot-10 Hudson is fifth in the Sun Belt in shooting percentage with a personal-best 60 percent (54-90) showing and his 5.9 rebounds per game are 12th in the SBC and 2.4 caroms per game higher than his career average of 3.5. Hudson also has developed into more consistent scoring and his 9.8 per game average is four points higher than his 5.8 career scoring average.

Hudson has been lights out from field

Junior Theryn Hudson is fifth in the Sun Belt in field goal percentage with a 60 percent clip (54-of-90) showing; and his 58.1 career field goal percentage is third all-time at Middle Tennessee. The 6-foot-10 center has been on a tear over the last five games. During this stretch, Hudson is shooting 59 percent (20-of-34) from the field. He was 8-of-11 from the field in a win vs. Belmont, and he has knocked down 10 of his first 12 shots (83 percent) taken against Sun Belt opponents Florida International and South Alabama. Hudson, a native of nearby La Vergne, Tenn., has been particularly hot inside the Murphy Center where he is averaging 11 points, seven rebounds and shooting 62 percent (32-of-42) in seven games at the facility this season.

MEDIA INFORMATION

Blue Raiders On the Air

All Middle Tennessee basketball games may be heard on 106.7-FM The Fan, as well as WGNS 1450-AM, 100.5-FM, and 101.9-FM. All Blue Raider broadcasts also are carried on the web at GoBlueRaiders.com. Nine-time SEC Broadcaster of the Year Charlie McAlexander begins his first season as the Blue Raiders' play-by-by announcer in 2007-08, with assistant media relations director Tony Stinnett providing color analysis. McAlexander won the prestigious Lindsey Nelson Award in 2006 and he is the only announcer in SEC history to be named Sportscaster of the Year at four different league schools in four different states (Mississippi, Vanderbilt, Kentucky and South Carolina.) McAlexander was elected to the National Sportscasters and Sportswriters Association (NSSA) Board of Directors in 1993 and he was named President of the association in 1995.

Kermit Davis Call-in Show

The Kermit Davis Call-In Show begins Monday, Jan. 7 and airs each Monday for the remainder of the season. The weekly radio show can be heard at 106.7-FM, WGNS 1450-AM, 100.5-FM, and 101.9-FM. The show originates from Bluesboro on the Square in Downtown Murfreesboro from 7-to-8 p.m. The number to call with questions or comments for coach Davis is 1-888-RAIDERS. Charlie McAlexander is the host.

Kermit Davis TV Show

The Kermit Davis television show is aired each week on CSS, CSN49, and Fox College Sports- CSS Regional. Kermit Davis and host Chip Walters will review the previous week with commentary and highlights, as well as preview the week ahead. Following is the time and day when the show airs: Sunday at 10:30 p.m. on Comcast, Ch. 18 (locally), Monday at 6:30 a.m. on CSS, Monday at 7:30 p.m. on Comcast 49, and Wednesday at 3 p.m. on CSS.

Pregame Interviews

Middle Tennessee players will not be available for any media activities on the day of the game at home or away; however, head coach Kermit Davis will be available for five minutes following the team's gameday preparation practice. Media are suggested to contact Tony Stinnett in advance to arrange this interview.

Postgame Interviews

The Middle Tennessee locker room is closed at home and on the road. Requested Blue Raider basketball players will be made available for postgame interviews in the media room at all home games following a 10-minute cooling off period. Head Coach Kermit Davis will conduct his postgame radio show at press row and then he will be brought to the media room.

Tracking the Blue Raiders...

Opponent	Big Lead	Big Deficit	Best Run	Opp. Run	Record
San Jose State	2	17	15-6	13-0	0-1
Lipscomb	16	5	17-1	8-1	1-1
Appalachian State	5	15	17-7	12-1	1-2
at Tennessee	0	71	2-0	21-2	1-3
Tennessee Wesleyan	43	3	30-9	11-0	2-3
at Belmont	1	32	14-6	16-0	2-4
at Houston	2	23	4-0	14-0	2-5
Belmont	8	6	10-2	6-0	3-5
vs. Memphis	0	29	8-2	13-0	3-6
Florida International	19	0	19-4	14-5	4-6 (1-0)
at South Alabama	1	16	9-3	14-5	4-7 (1-1)
Austin Peay	2	12	10-2	8-0	4-8
at Western Kentucky	0	20	5-0	13-4	4-9 (1-2)
Denver					
Florida Atlantic					
at Troy					
New Orleans					
at UL-Monroe					
North Texas					
at UL-Lafayette					
at Arkansas State					
UALR					
at Florida International					
South Alabama					
Western Kentucky					
at Denver					
at Florida Atlantic					
Troy					

Blue Raiders reverse fortunes, enjoy Sun Belt success under Davis

After struggling in their first two years as a member of the Sun Belt the Blue Raiders have found success in the league under sixth-year Head Coach Kermit Davis. In fact, Middle Tennessee has the fourth-best winning percentage (55 percent) and the fourth-most wins (48) among current SBC members since the start of the 2002-03 season - Davis' first leading the Blue Raiders. Western Kentucky (62), Louisiana-Lafayette (59) and South Alabama (50) are the only SBC members with more league wins than Middle Tennessee during this stretch. Prior to Davis' hiring, Middle Tennessee had seven SBC wins in the two previous seasons combined.

League record of SBC members since 2002-03 season (including SBC Tourn.)

1.	Western Kentucky	62-25
2.	Louisiana-Lafayette	59-32
3.	South Alabama	50-38
4.	**Middle Tennessee**	**48-40**
5.	UALR	45-39
6.	New Orleans	43-46
7.	Denver	42-47
8.	Arkansas State	38-47
9.	North Texas	35-52
10.	Florida International	20-63
11.	Troy	16-23
12.	Louisiana-Monroe	12-10
13.	Florida Atlantic	11-12

Middle Tennessee proves to be SBC's best winning away from home

One of the biggest reasons for Middle Tennessee's turn-around in the Sun Belt has been its ability to win on the road. Prior to Kermit Davis' hiring in 2002, Middle Tennessee was 2-17 on the road in SBC games but the Blue Raiders have 21 SBC road wins since - tied for the most road victories of any SBC member during his five-plus seasons leading the program. Middle Tennessee, South Alabama, Louisiana-Lafayette and Western Kentucky are the only Sun Belt Conference teams with road records of .500 or better since the start of the 2002-03 season. The Blue Raiders were 5-4 in SBC road games in 2005-06.

League road record of SBC members since 2002-03 season

1.	**Middle Tennessee**	**21-21**
1.	South Alabama	21-18
3.	Louisiana-Lafayette	20-20
4.	Western Kentucky	18-16
5.	UALR	17-21
6.	Arkansas State	13-27
7.	North Texas	12-28
8.	New Orleans	11-28
9.	Denver	10-31
10.	Troy	4-13
11.	Florida Atlantic	3-8
11.	Florida International	3-37
13.	Louisiana-Monroe	2-8

Green providing outside scoring threat

Junior transfer Demetrius Green has provided the Blue Raiders with a strong outside shooting threat of late and he shooting prowess from beyond the arc has him among the league's best perimeter players. He has hit multiple 3-pointers in five games and his 43.2 shooting percentage (16-of-37) from beyond the arc is 11th in the Sun Belt standings. Green connected for a career-high four 3-pointers in five attempts against Austin Peay (12/29/07) and he is shooting 50 percent from 3-point range over the last four games.

HEAD COACH KERMIT DAVIS

Kermit Davis File

In five-plus seasons at Middle Tennessee, Kermit Davis has established himself as one of the most successful men's basketball coaches in program history, and he's done so while rebuilding a program that had fallen on hard times. Prior to Davis' hiring in April, 2002, Middle Tennessee had endured losing seasons in three of the four previous years - and was one season removed from a 5-22 campaign, the worst in school history. The Blue Raiders registered four straight winning seasons under Davis to start his Blue Raider coaching career, making him only one of two of the 19 Middle Tennessee men's basketball coaches to start his Blue Raider career with four straight winning campaigns. The other was Bruce Stewart. The Blue Raiders' game against Indiana State (11/30/06) was Davis' 125th at Middle Tennessee. Davis' record after 125 games at Middle Tennessee was 71-54, making him the second-winningest coach in program history after 125 games. Davis is third on the all-time Middle Tennessee wins list with 87.

ACCOMPLISHMENTS

- 1989 Big Sky Regular Season/Tourney Champs/NCAA Regional appearance
- 1989 Big Sky Coach of the Year
- 1990 Big Sky Regular Season/Tourney Champs/NCAA Regional appearance
- 1990 Big Sky Coach of the Year
- 1994 No. 4 final ranking at Chipola
- 2000 SEC Championship/Sweet 16
- 2003 Sun Belt Coach of the Year

COACHING STOPS

●1983-84	Mississippi State
●1985-86	Southwest Mississippi CC
●1987-90	Idaho
●1991	Texas A&M
●1992-94	Chipola JC
●1995-96	Utah State
●1997	Idaho
●1998-02	LSU
●2003-present	Middle Tennessee

NOTEWORTHY

- Youngest junior college coach in the country at Southwest JC at age 24
- Youngest Division I head coach in the nation at Idaho at age 28
- Tabbed coach of the year three times in nine seasons as a Division I head coach

Kermit Davis vs ...

Alabama	0-2
Alabama State	2-0
Appalachian State	0-1
Arkansas	0-3
Arkansas-Little Rock	3-6
Arkansas State	7-2
Auburn	0-2
Austin Peay	2-4
Boise State	4-3
Baylor	1-1
Belmont	4-1
Brooklyn College	1-0
Cal Poly	0-1
Cal State-Fullerton	1-0
Centenary	2-0
Chattanooga	1-1
Christian Brothers	1-0
Cincinnati	0-1
College of Charleston	0-1
Covenant College	1-0
Cumberland	1-0
Delaware	1-0
Denver	4-3
East Carolina	0-1
Eastern Michigan	0-1
Eastern Oregon State	1-0
Eastern Washington	6-0
Florida Atlantic	3-0
Florida International	10-1
Freed-Hardeman	1-0
Gonzaga	2-1
Hawaii-Hilo	1-0
Houston	0-3
Idaho State	6-0
Indiana State	1-1
IP-Fort Wayne	3-0
IUPUI	1-0
Kansas	0-1
Kansas State	0-1
Kennesaw State	1-0
Kent State	1-1
Lambuth	1-0
Lewis-Clark State	1-0
Liberty	0-1
Lipscomb	1-0
Long Beach State	1-0
Louisiana-Lafayette	2-5
Louisiana-Monroe	0-2
Louisville	0-2
Memphis	0-3
Mercer	1-0
Mississippi Valley State	1-1
Montana	4-1
Montana State	4-1
Murray State	0-2
Nebraska	2-0
Nevada	2-4
New Mexico State	3-3
New Orleans	4-1
North Texas	5-3
Northern Arizona	4-0
Oklahoma	0-1
Pacific	0-1
Portland	1-0
Portland State	2-0
Purdue	0-2
Rice	0-3
Robert Morris	0-1
St. Martin's	1-0
Sam Houston State	1-0
San Jose State	0-1
Simon Fraser	3-0
SMU	0-2
South Alabama	4-6
South Carolina State	1-0
South Dakota State	2-0
Southern Utah	2-1
Southwest Missouri State	0-1
TCU	0-2
Tennessee	0-2
Tennessee State	3-0
Tennessee Tech	0-2
Tennessee Wesleyan	3-0
Texas	0-2
Texas College	1-0
Texas Southern	1-1
Texas Tech	2-1
Toledo	1-1
Troy	1-3
UC-Irvine	1-0
UC-San Diego	1-0
UC-Santa Barbara	0-1
UNC-Greensboro	0-1
UNLV	0-1
Utah State	1-3
UT Martin	1-0
Villanova	0-1
VCU	1-1
Western Montana	1-0
Western Kentucky	4-9
Washington	0-1
Washington State	3-1
Weber State	3-1
Whitman	1-0
Whitworth	1-0
Willamette	1-0
Wyoming	1-1
Totals	**158-126**

Kermit Davis Head Coaching Stops ...

Season	School	Record
1984-85	Southwest Miss. CC	17-9
1985-86	Southwest Miss. CC	22-11
1988-89	Idaho	25-6
1989-90	Idaho	25-6
1990-91	Texas A&M	8-21
1993-94	Chipola JC	27-5
1996-97	Idaho	13-17
2002-03	Middle Tennessee	16-14
2003-04	Middle Tennessee	17-12
2004-05	Middle Tennessee	19-12
2005-06	Middle Tennessee	16-12
2006-07	Middle Tennessee	15-17
2007-08	Middle Tennessee	4-9
Totals	**12th season**	**224-151**
Div. I	**10th season**	**158-126**
MT	**6th season**	**87-76**

HEAD COACH KERMIT DAVIS

Davis among leaders

Kermit Davis joined Bruce Stewart as the only head coaches in program history to begin their Blue Raider careers with four straight winning seasons in 2005-06. Davis moved into fourth on the Blue Raider career wins list with his 77th victory at UALR (01/20/07). He finished 2006-07 with 83 career victories and currently is third all-time with 87 wins. Jimmy Earle is the program's all-time winningest coach with 164 wins. Davis also is tied for third in winning percentage (.534) among Blue Raider men's basketball coaches with a minimum of 50 games coached, trailing only Jimmy Earle (.614), and Bruce Stewart (.648).

Davis produces third-best wins mark after 150 games

Kermit Davis coached in 150 games in his first five seasons as Middle Tennessee's head coach and his 83-67 mark in those contests represent the third most wins for a Blue Raider head coach in his first 150 games. Bruce Stewart (101-49) and Jimmy Earle (89) are the only former Blue Raider coaches with more wins in their first 150 games.

Davis notches 220th win

Kermit Davis secured his 220th win as a head coach when Middle Tennessee beat defending SBC champion and No. 1 seed South Alabama in the 2007 SBC quarterfinals. He owns 156 wins in his ninth season at the Division I level and 66 in three years in junior college.

MT All-Time Coaching Leaders By Wins

1.	Jimmy Earle	(1970-79)	164-103
2.	Bruce Stewart	(1985-91)	141-76
3.	**Kermit Davis Jr.**	**(2003 -)**	**87-76**
3.	Randy Wiel	(1997-02)	84-90
4.	Charles Greer	(1950-56)	76-104
6.	Stan Simpson	(1980-84)	71-66
7.	David Farrar	(1992-96)	61-73
8.	Ed Diddle Jr.	(1956-62)	56-80
9.	Frank Faulkinberry	(1927-33)	48-42
10.	Ken Trickey	(1966-69)	45-54
11.	Alfred Miles	(1914-15; 1923-24)	27-6
12.	Bill Stokes	(1963-65)	26-43
13.	E.W. Midgett	(1940-42)	25-35
14.	E.K. Patty	(1947-48)	24-20
15.	Guy Stephenson	(1925-26)	15-11
15.	Johnny Floyd	(1936-39)	15-34
17.	Charles Murphy	(1949)	11-12
18.	E.M. Waller	(1934-35)	7-13
19.	O.L. Freeman	(1946)	4-0

By Winning Percentage (Minimum 50 games coached)

1.	Bruce Stewart	(217 games)	.648
2.	Jimmy Earle	(267 games)	.614
3.	**Kermit Davis Jr.**	**(163 games)**	**.534**
3.	Frank Faulkinberry	(90 games)	.534
5.	Stan Simpson	(137 games)	.518
6.	Randy Wiel	(174 games)	.483
7.	Ken Trickey	(99 games)	.455
7.	David Farrar	(134 games)	.455
9.	Charles Greer	(180 games)	.422
10.	E.W. Midgett	(60 games)	.417
11.	Ed Diddle Jr.	(136 games)	.412

MIDDLE TENNESSEE UNDER DAVIS

	Overall	07-08
Overall Record	87-76	4-9
Home	50-25	4-4
Away	28-42	0-5
Neutral	9-9	0-0
vs. Sun Belt	48-40	1-2
Home	22-16	1-0
Away	21-21 *	0-2
Tourney	6-5	0-0
Nonconference	40-34	3-7
Home	28-8	3-4
Away	7-21	0-3
Neutral	5-5	0-0
In Overtime	6-6	1-0
Leading at the Half	65-13	2-1
Leading with 5:00 Left	75-12	3-0
vs. Ranked Opponents	0-9	0-2
In Televised Games	10-17	0-2
MT Shoots >50%	32-7	1-0
MT Shoots <50%	54-66	3-8
Opponent Shoots >50%	4-26	0-5
Opponent Shoots <50%	83-48	4-4
MT Outshoots Opp.	73-9	3-2
MT Outrebounds Opp.	67-31	3-2
Opp. Outrebounds MT	18-41	1-6
MT Attempts More FTs	58-15	2-2
Opp. Attempts More FTs	26-60	2-7
In November	12-15	2-4
In December	22-20	2-4
In January	24-20	0-1
In February	23-14	0-0
In March	6-6	0-0
In April	0-0	0-0
Final Margin 10 or less.	48-43	3-3
Final Margin > 20 points	17-12	1-3
MT Scores < 60 points	4-27	0-3
MT Scores 60+ points	25-32	1-3
MT Scores 70+ points	32-14	1-3
MT Scores 80+ points	18-1	1-0
MT Scores 90+ points	8-0	1-0
MT Scores 100+ points	0-0	0-0

* - includes tournament games vs. host school

Blue Raiders forced to carry on without O'Neil, Vogelsberg

Middle Tennessee is down two scholarship players it was counting on heavily prior to the 2007-08 season. Junior guard Calvin O'Neil underwent surgery on his right knee (12/7) and has begun rehab with athletic trainer Drew Shea. O'Neil suffered the season-ending injury in the season opener against San Jose State. Regarded as the team's top perimeter defender and all-around leader, O'Neil entered the season with 53 career games in his first two seasons, including 24 starts. Vogelsberg took a redshirt for the 2006-07 season after suffering a broken bone in his right foot prior to the start of the season. After taking additional time off during the summer to recover from three different surgeries in as many years, Vogelsberg informed Head Coach Kermit Davis of his decision to bypass his senior season citing the excessive injuries and pain to his body as the reasons. Vogelsberg led the team in scoring as a junior in 2005-06 and earned All-Sun Belt Conference. He was also a preseason all-SBC pick in 2006-07.

Kanaskie climbing career charts

Kevin Kanaskie is making a move on the Middle Tennessee career records charts with two seasons remaining. The State College, Pa., led the Blue Raiders with five assists vs. Austin Peay (12/29/07) and moved into seventh on the career assists list with 306, passing Pancakes Perry (303) in the process. He needs seven more assists to pass James Johnson for sixth all-time. He is one of eight Blue Raiders to have 300 or more assists in a career. Kanaskie has also moved into the career 3-point field goals made list with 100 during his career. Kanaskie has connected on 16 long-range shots so far this season and one of only 10 players in school history to have 100 or more 3-pointers during their career. Kanaskie has hit at least one 3-pointer in 31 of the last 34 games, dating to last season. The junior guard scored his 575th career point earlier this season against Houston.

Middle Tennessee's Career Assists Leaders

1.	463	Gerald Harris	1986-90
2.	452	Duane Washington	1985-87
3.	399	Richard Duncan	1996-99
4.	342	Tim Gaither	1992-96
5.	326	Chris Rainey	1986-89
6.	313	James Johnson	1984--86
7.	**307**	**Kevin Kanaskie**	**2005-Present**
8.	303	Pancakes Perry	1979-83

Middle Tennessee's Career 3-Point Field Goal Leaders

1.	222	Robert Taylor	1989-93
2.	185	Tommy Gunn	2000-04
3.	180	Chris Rainey	1986-89
4.	172	Freddie Martinez	1996-01
5.	115	Mike Dean	2003-05
6.	114	Fats Cuyler	2003-06
7.	106	Nod Carter	1995-97
8.	103	Richard Duncan	1996-99
9.	101	Tim Gaither	1992-96
10.	**100**	**Kevin Kanaskie**	**2005-Present**

Middle Tennessee's Career Field Goal Percentage Leaders

1.	.664	Warren Kidd (496-747)	1990-93
2.	.592	Jerry Beck (513-866)	1978-82
3.	**.581**	**T. Hudson (176-303)**	**2004-**
4.	.574	Bob Martin (331-577)	1976-78
5.	.573	Kyle Young (318-555)	2002-07

Middle Tennessee's Career Block Shot Leaders

1.	185	Warren Kidd	1990-93
2.	166	Lee Nosse	1997-00, '02
3.	81	Chris Ingram	1987-91
4.	59	Kyle Young	2003-07
5.	54	Tommy Gunn	2000-04
t9.	**46**	**Theryn Hudson**	**2004-Present**

Hudson cracks career marks

Center Theryn Hudson is starting to come into his own as one of the SBC's top big men in his third season in the Blue Raider program. Hudson's .581 career field goal percentage is currently third on the all-time Middle Tennessee list. He is fifth in the Sun Belt for field goal percentage this season with a .600 percent showing. Hudson is also tied for ninth on the career blocks list with 46.

Kanaskie named to All-Sun Belt team

Middle Tennessee junior guard Kevin Kanaskie was named to the preseason All-Sun Belt Conference team, earning a spot on the third team in a vote of league coaches. He was named to the All-SBC team in 2006-07 after becoming the only player in Middle Tennessee history to lead the team in scoring (12.2), 3-point field goals made (67), and assists (185) in the same season. He led the Sun Belt in assists and assist/turnover ratio. Kanaskie scored double figures in 20 games and led the team in scoring 13 times.

Kanaskie proves it's not whether you start

Junior guard Kevin Kanaskie had his streak of 50 consecutive starts snapped when he was not in the starting lineup vs. Belmont (12/12) after suffering a hip flexor earlier in the week. He was not expected to play against the Bruins Wednesday but he urged coach Kermit Davis to give him a chance. Davis did and Kanaskie came off the bench, played 31 minutes and scored a season-high 16 points in the Blue Raiders' 86-80 overtime win. Kanaskie was 11-of-13 from the free throw line, establishing career highs for makes and attempts from the charity stripe, and he tied his season high with six rebounds in the triumph.

Blue Raiders picked third in preseason Sun Belt poll

Middle Tennessee was picked to finish third in the SBC East Division in a preseason vote of the league's head coaches. The Blue Raiders received 51 points in the voting to finish behind Western Kentucky and South Alabama, respectively. Louisiana-Monroe was the favorite to win the West.

2007-08 SBC Preseason Coaches Poll
First-place votes in parenthesis
East Division

1. Western Kentucky (13) 78
2. South Alabama 59
3. **Middle Tennessee 51**
4. Florida Atlantic 43
5. Florida International 25
6. Troy 17

West Division

1. Louisiana-Monroe (9) 85
2. North Texas (1) 71
3. Arkansas State (2) 62
4. New Orleans (1) 61
5. Louisiana-Lafayette 37
6. UALR 35
7. Denver 13

2007-08 Preseason All-SBC Team
First Team

Adrian Banks, Arkansas State, Sr., G
Carlos Monroe, Florida Atlantic, Jr., F
Bo McCalebb, New Orleans, Sr., G
Demetric Bennett, South Alabama, Sr., G
Courtney Lee, Western Kentucky, Sr., G/F

Second Team

Alex Galindo, Florida International, Jr., F
David Dees, Louisiana-Lafayette, Sr., G
Tony Hooper, Louisiana-Monroe, Jr., G
O'Darien Bassett, Troy, Sr., G
Tyrone Brazelton, Western Kentucky, Sr., G

Third Team

Elijah Millsap, Louisiana-Lafayette, So., G
Kevin Kanaskie, Middle Tennessee, Jr., G
Quincy Williams, North Texas, Sr., F
Keith Wooden, North Texas, Sr., F/C
Daon Merritt, South Alabama, Sr., G

Player of the Year

Bo McCalebb, New Orleans, Sr., G

Sain providing spark off Blue Raider bench

Freshman Josh Sain has been a consistent contributor off the Blue Raider bench in the early going and he enjoyed his best game so far with 13 points, four rebounds, and 20 minutes - all career highs - vs. South Alabama (12/22/07). Sain once again established a new career high for minutes played in his next game when he logged 26 vs. Austin Peay to go along with 10 points. It marked the first time he has scored double figures in consecutive games in his young college career. He led the Blue Raiders in scoring and rebounding for the first time in his career at South Alabama. The Jackson, Tenn., native has established career highs for minutes in three of the last four games. Sain is averaging 6.7 points and his 45 percent (13-of-29) shooting clip from beyond the 3-point arc leads all Blue Raider guards.

Yates' scoring surges key victories

Desmond "Boogie" Yates tied his career high with 23 points in Middle Tennessee's 72-63 win against Florida International (12/18/07), marking the seventh time the high-scoring sophomore has topped the 20-point mark. The Blue Raiders are 5-2 in those games. They were 3-1 last season and they are 2-1 so far this season when he scores 20 or more. The only losses were to Arkansas State last season and at Houston earlier this season. Yates has scored 20 or more in three of the last five games. He scored 20-plus in consecutive games for the second time in his career with 21 at Houston (12/1) and 20 against Belmont (12/12). Yates has scored double figures in 27 of 44 career games. He scored his 475th career point on breakaway dunk to seal win vs. FIU (12/18/07) and he scored his 500th career point in his 45th career game against Western Kentucky (1/2/08).

Green enjoys best game vs. Austin Peay

Junior guard Demetrius Green has provided Middle Tennessee with its most consistent guard play and he delivered his best game as a Blue Raider vs. Austin Peay (12/29/07). Green scored a career-best 24 points - the most points by a Blue Raider this season - and he also established career bests for 3-point field goals made (4) and attempted (5). The Lexington, Ky., native was 10-of-13 from the free-throw line, also personal bests.

Blue Raiders find 3-point stroke

Middle Tennessee knocked down a season-high nine 3-point field goals against Austin Peay (12/29/07) with junior guard Demetrius Green leading the way with a career-best four treys. The Blue Raiders were 9-of-20 from behind the arc for a 45 percent clip. The Blue Raiders connected on three straight 3-pointers in as many possessions to ignite a late rally. The nine 3-pointers were the most for the Blue Raiders since they connected for the same amount at Troy (2/22/07) and were just one shy of the most they made in a game all of last season. Two of the team's top 3-point shooting games this season have occured in the last four contests. The top long-range shooters over the last five games are: Desmond Yates (4-7, 57 percent), Josh Sain (7-14, 50 percent), and Demetrius Green (8-17, 47 percent).

Success begins inside for Blue Raiders

Middle Tennessee has been its most successful when Theryn Hudson and Desmond Yates play well. In the Blue Raiders' four wins, the inside duo are averaging 20 points and 10.8 rebounds; however, in the team's nine losses they have combined to average just 17 points and 7.8 rebounds.

Hudson, Yates deserve high five

Junior center Theryn Hudson and sophomore forward Desmond Yates have been a strong one-two punch for the Blue Raiders over the last five games. They have combined to shoot 51 percent (43-84) from the field, 70 percent (21-of-30) from the free-throw line, averaging 9.0 rebounds and 22.2 points per game during this five-game span. Yates is averaging a team-high 12.8 points while shooting 46 percent in the last five games, and he is shooting 57 percent (4-of-7) from 3-point range, as well as 88 percent (14-of-16) from the free-throw line. Hudson is averaging 9.4 points, 6.2 rebounds and shooting 59 percent (20-34) from the field in these five games.

Blue Raider defense strong vs. No. 2 Memphis

After being lit up on the scoreboard and in regard to defensive field goal percentage in the early going, Middle Tennessee's defense has been more representative in the last four games. The Blue Raiders continued their strong defensive play against No. 2 Memphis, holding the high-octane Tigers to 65 points, which was almost 20 points below their 82-point-per-game average. The Blue Raiders held the Tigers' two leading scorers - Chris Douglas-Roberts and Derrick Rose to 17 points below their combined season average of 36 points per game between them. After holding Memphis to 65 points, Middle Tennessee clamped down and allowed just 63 points to Florida International.

NUMEROLOGY

0

Middle Tennessee has no seniors on its 2007-08 roster.

3

Middle Tennessee head coach Kermit Davis is No. 3 on the school's all-time wins list with 87 victories.

8

Junior point guard Kevin Kanaskie is seventh on the career assist list at Middle Tennessee with 307.

17

Middle Tennessee is averaging 17 wins per season in Kermit Davis' first five seasons leading the program. That is the second-highest average for any Blue Raider coach after his first five seasons.

26

Blue Raiders are 26-1 under Kermit Davis when scoring 80 or more points.

73-8

Middle Tennessee's record under Davis when the Blue Raiders outshoot their opponent.

100

Career 3-pointers for Kevin Kanaskie, which is 10th on the all-time list at Middle Tennessee

224

Career wins for Kermit Davis as head coach.

350

Consecutive games Middle Tennessee has made at least one 3-point field goal.

.581

Career field goal percentage for Theryn Hudson (176-of-303) which is currently third all-time at Middle Tennessee.

18,071

New Middle Tennessee home attendance record established when Blue Raiders faced No. 2 Memphis in the first game of the Sun Belt Classic at the Sommet Center in downtown Nashville. The game was Middle Tennessee's designated home game. The figure also set a new attendance record for a regular-season basketball game at the venue.

Blue Raider defense - Part II

Middle Tennessee's defense pitched another gem at Western Kentucky in a 62-51 setback (1/2/08). The Blue Raiders held the high-octane Hilltoppers to 45.3 percent shooting, four 3-pointers, and the 62 points were not only the second fewest they had scored overall all season and the fewest they have scored at Diddle Arena this season. The 62 points were also 17 below their season average of 79 entering the game. Key in the defensive showpiece was the play of Darren Avery and Demetrius Green, who teamed to limit Courtney Lee to six points - 15 below the 21 he was averaging entering the game.

Who says you can't get something for free?

Middle Tennessee took advantage of charity in its 86-80 overtime win against Belmont (12/12) when the Blue Raiders shot a sizzling 93 percent (26-of-28) from the charity stripe. In fact, Kevin Kanaskie, who set career marks for free throws made (11) and attempted (13) in the game was the only Blue Raider to miss from the free-throw line. Demetrius Green was 6-of-6 in the game and Desmond Yates connected on all four of his attempts. Yates had a stretch of 15 straight free throws made snapped against South Alabama. Over the last five games Middle Tennessee is shooting 71 percent (62-of-87) from the free-throw line, led by Dino Hair (8-8), Yates (14-16), Kanaskie (10-12), and Demetrius Green (17-23). Overall, the Blue Raiders are seventh in the Sun Belt in free-throw percentage with a 71 percent (189-265) showing from the charity stripe. Dino Hair leads the way, shooting 86 percent (18-21) from the charity stripe.

Don't count the Blue Raiders out

Middle Tennessee has been a strong offensive team in the second half of games so far this season. The Blue Raiders are averaging almost 40 points (37.2) after intermission. They have scored 41 or more points in the second half five times, including 51 vs. Tennessee Wesleyan, 48 vs. Appalachian State, 47 vs. San Jose State, 44 vs. Houston, and 41 vs. South Alabama.

80 points or more usually good news

When Middle Tennessee has been able to light up the scoreboard under Head Coach Kermit Davis the results have been staggering. Middle Tennessee has won 96 percent of the 27 games in which it has scored 80 or more points in Davis' five-plus seasons. The Blue Raiders are 26-1 in such games, including a 2-0 mark this season. The only time Middle Tennessee failed to win under Davis when scoring more than 80 was an 85-83 overtime setback at Western Kentucky, Feb. 24, 2005. The Blue Raiders have won 11 straight overall when scoring 80 or more points.

Outshooting foes has been key

Outshooting the opposition does not guarantee victory for Middle Tennessee but it is a trend that comes as close to perfection as any under coach Kermit Davis. The Blue Raiders are 73-9 overall under Davis when the shooting percentage is higher than the opponent. Middle Tennessee had won 29 straight when outshooting the opposition before suffering a 75-69 overtime setback to Toledo last season, despite shooting 58 percent from the field. Overall, Middle Tennessee has won 46 of the last 53 games played when it has a higher shooting percentage than the opposition.

Green strong in Blue Raider debut

Junior guard Demetrius Green's long-awaited debut lived up the hype. Green sat out the 2006-07 season after transferring from Daytona Beach Community College but he made up for lost time with a sensational debut for the Blue Raiders. Green scored 17 points and pulled six rebounds, both game highs, against San Jose State in the season opener. He was 6-of-6 from the field, including 2-of-2 from 3-point range.

Players shine in Raider debuts

While Demetrius Green made the most noise in his Blue Raider debut, he was not the only Middle Tennessee player to debut during the First Shot Exempt Tournament. All three Blue Raider newcomers debuted in the tournament and they scored. In addition to Green, Broderick Gilchrest and Uriah Hethington saw action against San Jose State. Gilchrest, a freshman from Memphis, played six minutes and had one point against the Spartans and Hethington, a 6-8 junior forward from Cairo, Ga., played 10 minutes and had four points.

2007-08 SBC Statistics

Through Jan. 4

Team

	All	SBC
Scoring	9th (67.0)	NA
Scoring Defense	12th (74.8)	NA
Scoring Margin	12th (-7.8)	NA
Field Goal %	8th (.438)	NA
Field Goal % Def.	13th (.483)	NA
Free Throw %	7th (.713)	NA
3-Pt. Field Goal %	12th (.338)	NA
3-Pt. Field Goal % Def.	13th (.403)	NA
Rebounding Margin	11th (-2.8)	NA
Assists	9th (12.7)	NA
Assist/Turnover Ratio	8th (0.82)	NA
Steals	9th (6.38)	NA
Blocks	12th (2.15)	NA

Individual

	All	SBC
Scoring		
Desmond Yates	16th (12.5)	NA
Demetrius Green	21st (11.4)	NA
Theryn Hudson	28th (9.8)	NA
Kevin Kanaskie	30th (9.6)	NA
Rebounds		
Theryn Hudson	12th (5.9)	NA
Field Goal Percentage		
Theryn Hudson	5th (.600)	NA
Desmond Yates	6th (.534)	NA
3-Point Field Goal Percentage		
Demetrius Green	11th (.432)	NA
Free-Throw Percentage		
Desmond Yates	4th (.848)	NA
Kevin Kanaskie	14th (.796)	NA
Assists		
Kevin Kanaskie	5th (3.69)	NA
Nigel Johnson	9th (3.31)	NA
Assist/Turnover Ratio		
Nigel Johnson	7th (1.48)	NA
Kevin Kanaskie	9th (1.30)	NA
Steals		
Kevin Kanaskie	14th (1.23)	NA
Blocks		
Theryn Hudson	15th (0.77)	NA

Blue Raiders ink two during NCAA Early Signing Period

Middle Tennessee signed two players to national letters of intent during the NCAA Early Signing Period, which began Wednesday (11/14). The Blue Raiders landed in-state prospect DeMario Williams from Culleoka High School, and they also signed Aundra Williams, a highly-regarded forward from Orlando, Fla. DeMario Williams is a top-10 prospect in Tennessee and he averaged 18 points, eight assists and eight rebounds in 2006-07. The 6-3 point guard is a two-time Mr. Basketball Finalist. He is one of two players to be named Mr. Basketball Finalist in Tennessee as a sophomore and junior. The other was former North Carolina standout and NBA first-round pick Brandan Wright. Aundra Williams is a 6-8, 235-pound forward at Boone High in Orlando, Fla. He was rated a top-50 Florida prospect by Hoopscoop and the ABA team Miami Tropics' recruiting service.

Attendance record falls at Sommet Center

Middle Tennessee established a new "home" attendance record when 18,071 attended its game vs. No. 2 Memphis in the Sun Belt Classic at the Sommet Center in downtown Nashville, Dec. 15. The previous record for a Blue Raider home basketball was 11,807 vs. Western Kentucky, Feb. 26, 2004. That mark still stands as the all-time record at Murphy Center; however, since the game against Memphis was a designated home game for Middle Tennessee it does count on the home attendance. The sellout also set a new record for a regular-season game at the Sommet Center. The previous record was 8,118 when Tennessee played Oklahoma State in the facility, Dec. 18, 2006.

What's in a name?

Junior forward Desmond Yates' nickname is "Boogie," which he says was given to him by his grandmother when he was 1-year-old. Yates isn't sure why his grandmother gave him the particular nickname but he has always liked it and prefers to go by "Boogie," as opposed to Desmond.

Did you know?

Middle Tennessee has hit at least one 3-pointer in 350 consecutive games. The last time the Blue Raiders failed to hit a shot from beyond the arc was Jan. 20, 1996 at Morehead State.

2007-08 FIRSTS

Opponent	First Points	How	Time	First Sub	Time
San Jose State	O'Neil	Free Throw	19:43	Green	16:56
Lipscomb	Green	3-Pointer	19:19	Hethington	15:45
Appalachian State	Kanaskie	Jumper	17:45	Avery	13:28
at Tennessee	Yates	Dunk	15:49	Yates	17:34
Tennessee Wesleyan	Yates	Free Throw	18:06	Gilchrest	15:00
at Belmont	Johnson	Layup	17:37	Hethington	15:37
at Houston	Yates	Jumper	19:38	Hair	13:23
Belmont	Green	Free Throw	19:16	Hair	16:15
vs. Memphis	Green	Layup	18:52	Hair	16:26
Florida International	Hudson	Jumper	19:21	Avery	12:48
at South Alabama	Green	Layup	16:18	Hair	13:14
Austin Peay	Hudson	Dunk	19:45	Hair	15:19
at Western Kentucky	Avery	Free Throw	17:57	Green	14:23
Denver					
Florida Atlantic					
at Troy					
New Orleans					
at Louisiana-Monroe					
North Texas					
at Louisiana-Lafayette					
at Arkansas State					
UALR					
at Florida International					
South Alabama					
Western Kentucky					
at Denver					
at Florida Atlantic					
Troy					

TV/RADIO SPEED CHART

0 - JOHN HOPSON
5-10 ■ 180 ■ SO
Nashville, Tenn.

2 - BRODERICK GILCHREST
6-0 ■ 175 ■ FR
Memphis, Tenn.

4 - CALVIN O'NEIL
6-4 ■ 195 ■ JR
Newark, N.J.

5 - KEVIN KANASKIE
6-2 ■ 182 ■ JR
State College, Pa.

11 - NIGEL JOHNSON
6-2 ■ 185 ■ JR
Memphis, Tenn.

21 - DINO HAIR
6-9 ■ 206 ■ SO
Picayune, Miss.

22 - DARREN AVERY
6-4 ■ 200 ■ SO
Corinth, Miss.

23 - DEMETRIUS GREEN
6-4 ■ 190 ■ JR
Lexington, Ky.

24 - JOSH SAIN
6-5 ■ 205 ■ FR
Jackson, Tenn.



31 - DESMOND YATES
6-7 ■ 220 ■ SO
Somerville, Tenn.

45 - THERYN HUDSON
6-10 ■ 250 ■ JR
La Vergne, Tenn.

54 - URIAH HETHINGTON
6-8 ■ 220 ■ JR
Cairo, Ga.

KERMIT DAVIS
Head Coach
Sixth season

THOMAS JOHNSON
Assistant Coach
Second season

ARTIE PEPELEA
Assistant Coach
Second season

AL PINKINS
Assistant Coach
Fifth season

BRIAN BURG
Director of Operations
First season

ROSTER

NUMERICAL LISTING

NO.	NAME	POS.	HT.	WT.	CL	HOMETOWN/LAST SCHOOL
0	John Hopson	G	5-10	180	So.	Nashville, Tenn./Martin Luther King HS
2	Broderick Gilchrest	G	6-0	175	Fr.	Memphis, Tenn./Hamilton HS
4	Calvin O'Neil	G	6-4	195	Jr.	Newark, N.J./Lutheran Christian Academy
5	Kevin Kanaskie	G	6-2	182	Jr.	State College, Pa./State College HS
11	Nigel Johnson	G	6-2	185	Jr.	Memphis, Tenn./Tallahassee CC
21	Dino Hair	F	6-9	206	r-So.	Picayune, Miss./Picayune Memorial HS
22	Darren Avery	G	6-4	200	r-So.	Corinth, Miss./Corinth HS
23	Demetrius Green	G	6-4	190	r-Jr.	Lexington, Ky./Daytona Beach CC
24	Josh Sain	G/F	6-5	205	Fr.	Jackson, Tenn./Liberty Tech Magnet HS
31	Desmond Yates	F	6-7	220	r-So.	Somerville, Tenn./Fayette-Ware HS
45	Theryn Hudson	C	6-10	250	Jr.	La Vergne, Tenn./La Vergne HS
54	Uriah Hethington	F	6-8	220	Jr.	Cairo, Ga./Okaloosa Walton JC

ALPHABETICAL LISTING

NO.	NAME	POS.	HT.	WT.	CL	HOMETOWN/LAST SCHOOL
22	Darren Avery	G	6-4	200	r-So.	Corinth, Miss./Corinth HS
2	Broderick Gilchrest	G	6-0	175	Fr.	Memphis, Tenn./Hamilton HS
23	Demetrius Green	G	6-4	190	r-Jr.	Lexington, Ky./Daytona Beach CC
21	Dino Hair	F	6-9	206	r-So.	Picayune, Miss./Picayune Memorial HS
54	Uriah Hethington	F	6-8	220	Jr.	Cairo, Ga./Okaloosa Walton JC
0	John Hopson	G	5-10	180	So.	Nashville, Tenn./Martin Luther King HS
45	Theryn Hudson	C	6-10	250	Jr.	La Vergne, Tenn./La Vergne HS
11	Nigel Johnson	G	6-2	185	Jr.	Memphis, Tenn./Tallahassee CC
5	Kevin Kanaskie	G	6-2	182	Jr.	State College, Pa./State College HS
4	Calvin O'Neil	G	6-4	195	Jr.	Newark, N.J./Lutheran Christian Academy
24	Josh Sain	G/F	6-5	205	Fr.	Jackson, Tenn./Liberty Tech Magnet HS
31	Desmond Yates	F	6-7	220	r-So.	Somerville, Tenn./Fayette-Ware HS

COACHING STAFF

Head Coach: Kermit Davis (Mississippi State, 1982)
Assistant Coach: Thomas Johnson (Montevallo, 1977)
Assistant Coach: Artie Pepelea (Wisconsin-Parkside, 1994)
Assistant Coach: Al Pinkins (North Carolina State, 1998)
Director of Operations: Brian Burg (Mt. Mercy College, 2003)

Pronunciation Guide

Broderick Gilchrest . . . Broad-er-rick GIL-crest
Dino Hair . . . . . Dean-OH
Theryn Hudson . . . . . THAIR-an
Uriah Hethington . . . . . Your-RYE-uh
Kevin Kanaskie . . . . . Kuh-NAS-key

07-08 TRENDS

Overall Record	4-9, 1-2
When the Blue Raiders ...	**they are...**
Play day games	0-0
Play night games	4-9
Lead at halftime	2-1
Trail at halftime	2-8
Tied at halftime	0-0
Lead with 5:00 remaining	3-0
Trail with 5:00 remaining	1-9
Tied with 5:00 remaining	0-0
In overtime	0-0
Shoot better from field than opponent	3-2
Shoot worse from field than opponent	1-7
Shoot same from field as opponent	0-0
Shoot better from 3-point than opponent	3-3
Shoot worse from 3-point than opponent	1-6
Shoot same from 3-point as opponent	0-0
Shoot better from line than opponent	2-5
Shoot worse from line than opponent	2-4
Shoot same from line as opponent	0-0
Outrebound opponent	3-2
Are outrebounded by opponent	1-6
Are even in rebounds with opponent	0-1
Have more offensive rebounds than opponent	4-3
Have fewer offensive rebounds than opponent	1-4
Have the same number of offensive rebounds	0-1
Have more defensive rebounds than opponent	3-1
Have fewer defensive rebounds than opponent	1-8
Have the same number of defensive rebounds	0-0
Have more assists than opponent	3-0
Have fewer assists than opponent	1-8
Have same number of assists	0-1
Commit fewer turnovers than opponent	3-3
Commit more turnovers than opponent	1-4
Commit the same number of turnovers	0-2
Bench outscores opponent's	2-2
Bench is outscored by opponent's	2-7
Bench points are even	0-0
Shoot 50 percent or better	1-1
Shoot less than 50 percent	3-8
Allow opponent to shoot 50 percent or better	0-5
Hold opponent to below 50 percent	4-4

Points Scored/Allowed Summary

Record When Scoring		Record When Allowing
0-2	**40-49**	1-0
0-1	**50-59**	0-0
1-3	**60-69**	2-2
1-3	**70-79**	0-3
1-0	**80-89**	1-3
1-0	**90-99**	0-0
0-0	**100+**	0-1

Record When Margin Is ...

1 (pt.)	2	3	4	5	6
0-1	0-0	0-1	0-0	0-1	2-0
7	**8**	**9**	**10-15**	**16-20**	**20+**
0-0	0-0	1-0	0-3	0-0	1-3

Record By Month

Nov.	Dec.	Jan.	Feb.	March
2-4	2-4	0-1	0-0	0-0

Record By Day of the Week

Sun.	Mon.	Tue.	Wed.	Thurs.	Fri.	Sat.
0-0	0-1	1-1	1-1	0-1	2-0	0-5

Starters/Non-Starters Production Summary

	Starters Total/%Team	Bench Total/% Team
Minutes	1835/69.9	791/30.1
Points	610/70.0	261/30.0
Rebounds	247/62.9	146/37.1

Miscellaneous Statistics

		Games	Double Figure Scoring	20-Pt. Games	Double Figure Reb(Ast)	Double Doubles
2	Gilchrest	13	0	0	0	0
4	O'Neil	1	1	0	0	0
5	Kanaskie	13	5	0	0	0
11	Johnson	13	4	0	0	0
21	Hair	13	1	0	0	0
22	Avery	13	0	0	0	0
23	Green	13	8	2	0	0
24	Sain	9	3	0	0	0
31	Yates	13	8	3	0	0
45	Hudson	13	5	0	1	0
54	Hethington	10	0	0	0	0

Starting Lineups

Kanaskie, Johnson, Green, Yates, Hudson 3-6
Johnson, Avery, Green, Yates, Hudson 1-0
Kanaskie, Johnson, Gilchrest, Hair, Hethington 0-1
Kanaskie, Johnson, O'Neil, Yates, Hudson 0-1
Kanaskie, Johnson, Avery, Yates, Hudson 0-1

TEAM HIGHS/LOWS

MIDDLE TENNESSEE HIGHS

POINTS	91	vs. Tennessee Wesleyan (11/23/07)
FG MADE	37	vs. Tennessee Wesleyan (11/23/07)
FG ATT.	67	vs. Appalachian State (11/17/07)
FG PCT	.569 (37-65)	vs. Tennessee Wesleyan (11/23/07)
3FG MADE	9	vs. Austin Peay (12/29/07)
3FG ATTEMPTS	21	vs. Appalachian State (11/17/07)
3FG PCT	.500 (6-12)	vs. San Jose State (11/15/07)
FT MADE	26	vs. Belmont (12/12/07)
FT ATT.	32	vs. Lipscomb (11/16/07)
FT PCT.	.929 (26-28)	vs. Belmont (12/12/07)
REBOUNDS	42	vs. Belmont (12/12/07)
ASSISTS	20	vs. Tennessee Wesleyan (11/23/07)
STEALS	13	vs. Tennessee Wesleyan (11/23/07)
BLOCKS	4	2X (last 12/12/07)
TURNOVERS	29	at Tennessee (11/20/07)
FOULS	27	at Tennessee (11/20/07)

OPPONENT HIGHS

POINTS	109	at Tennessee (11/20/07)
FG MADE	37	at Tennessee (11/20/07)
FG ATT.	64	vs. Belmont (12/12/07)
FG PCT.	.684 (26-38)	vs. Appalachian State (11/17/07)
3FG MADE	16	2X (last 12/01/07)
3FG ATT.	37	vs. Belmont (12/12/07)
3FG PCT.	.667 (8-12)	vs. Appalachian State (11/17/07)
FT MADE	31	vs. Austin Peay (12/29/07)
FT ATT.	36	vs. Austin Peay (12/29/07)
FT PCT.	.905 (19-21)	at Belmont (11/26/07)
REBOUNDS	43	vs. Lipscomb (11/16/07)
ASSISTS	30	at Tennessee (11/20/07)
STEALS	18	at Tennessee (11/20/07)
BLOCKS	8	vs. Memphis (12/15/07)
TURNOVERS	23	2X (last 11/20/07)
FOULS	25	vs. Lipscomb (11/16/07)

MIDDLE TENNESSEE LOWS

POINTS	40	at Tennessee (11/20/07)
FG MADE	13	2X (last 12/15/07)
FG ATT.	42	at Tennessee (11/20/07)
FG PCT	.271 (13-48)	vs. Memphis (12/15/07)
3FG MADE	2	at Tennessee (11/20/07)
3FG ATTEMPTS	12	vs. San Jose State (11/15/07)
3FG PCT	.167 (2-12)	at Tennessee (11/20/07)
FT MADE	10	2X (last 12/18/07)
FT ATT.	12	vs. Memphis (12/15/07)
FT PCT.	.550 (11-20)	at South Alabama (12/22/07)
REBOUNDS	21	at South Alabama (last 12/22/07)
ASSISTS	7	2X (last 01/02/07)
STEALS	3	vs. Lipscomb (11/16/07)
BLOCKS	0	2X (last 12/15/07)
TURNOVERS	11	3X (last 12/22/07)
FOULS	19	vs. Tennessee Wesleyan (11/23/07)

OPPONENT LOWS

POINTS	48	vs. Tennessee Wesleyan (11/23/07)
FG MADE	16	vs. Tennessee Wesleyan (11/23/07)
FG ATT.	38	vs. Appalachian State (11/17/07)
FG PCT.	.333 (16-48)	vs. Tennessee Wesleyan (11/23/07)
3FG MADE	3	2X (last 11/23/07)
3FG ATT.	12	2X (last 12/22/07)
3FG PCT.	.200 (3-15)	vs. Lipscomb (11/16/07)
FT MADE	5	vs. Belmont (12/12/07)
FT ATT.	9	vs. Belmont (12/12/07)
FT PCT.	.556 (5-9)	vs. Belmont (12/12/07)
REBOUNDS	26	vs. Tennessee Wesleyan (11/23/07)
ASSISTS	5	vs. Lipscomb (11/16/07)
STEALS	1	vs. Lipscomb (11/16/07)
BLOCKS	0	2X (last 11/26/07)
TURNOVERS	9	at Tennessee (11/30/07)
FOULS	14	at Tennessee (11/30/07)

The Last Time a Blue Raider ...

Scored 30+ Points
Mike Dean (30) vs. Arkansas State (1/15/04)
Scored 40+ Points
Milton Dean (41) vs. Southeast Missouri (1/14/94)
Grabbed 15+ Rebounds
Lee Nosse vs. New Mexico State (15) (1/10/02)
Grabbed 20+ Rebounds
Napoleon Rhodes vs. UNC-Greensboro (20) (11/30/02)
Made 5+ Three-pointers
Kevin Kanaskie vs. Troy (5-11) (02/22/07)
Tallied 10+ Assists
Kevin Kanaskie vs. Florida Atlantic (11) (02/24/07)
Had a Double-Double
Theryn Hudson vs. Denver (10 points, 10 rebounds) (02/01/07)

The Last Time the Blue Raiders ...

Scored 100+ Points
vs. Bryan College (115-59) (11/17/01)
Allowed 100+ Points
at Tennessee (109-40) (11/20/07)
Scored 50 or Less Points
vs. Memphis (41) (12/15/07)
Held a Team Under 50 Points
vs. Tennessee Wesleyan (48) (11/23/07)
Shot Better Than 55%
vs. Tennessee Wesleyan (.569) (37-65) (11/23/07)
Held Opponent Under 40%
vs. Tennessee Wesleyan (.333) (16-48) (11/23/07)
Beat an Opponent by 20+ Points
vs. Tennessee Wesleyan (43) (11/23/07)
Had 45+ Rebounds
vs. South Dakota State (46) (02/13/06)

GAME-BY-GAME LEADERS

Opponent	Result	Points	Rebounds	Assists	Steals	Blocks
San Jose State	L, 77-78	Green (17)	Green (6)	Johnson (5)	Kanaskie, Yates (2)	Yates (2)
Lipscomb	W, 68-62	Kanaskie (13)	Hudson (5)	Kanaskie (6)	Two with (1)	Two with (1)
Appalachian State	L, 79-84	Kanaskie (14)	Hudson (8)	Kanaskie, Johnson (5)	Seven with (1)	Hudson (1)
at Tennessee	L, 40-109	Kanaskie (9)	Kanaskie, Yates (6)	Kanaskie, Johnson (2)	Sain, Hudson (2)	0
Tennessee Wesleyan	W, 91-48	Green (20)	Hudson (9)	Kanaskie (7)	Kanaskie (4)	Hudson (3)
at Belmont	L, 62-85	Hudson (15)	Hudson, Yates (7)	Kanaskie (4)	Avery (3)	Yates, Gilchrest (1)
at Houston	L, 68-83	Yates (21)	Green (8)	Kanaskie, Green (4)	4 with (4)	Green (1)
Belmont	W, 86-80 (OT)	Yates (20)	Hudson (9)	Johnson (6)	Kanaskie, Green (2)	Hudson (2)
vs. Memphis	L, 41-65	Green, Hudson, Hair (8)	Kanaskie (7)	Johnson, Hair (3)	Kanaskie (4)	0
Florida International	W, 72-63	Yates (23)	Hudson (8)	Johnson (7)	Four with (1)	Green (1)
at South Alabama	L, 61-75	Sain, Yates (13)	Sain (4)	Yates (4)	Hudson, Kanaskie, Yates (2)	Hudson (3)
Austin Peay	L, 75-78	Green (24)	Hudson (7)	Kanaskie (5)	Johnson, Sain (2)	Hair (2)
at WKU	L, 51-62	Yates (16)	Hudson (13)	Yates (2)	Johnson (2)	Yates (1)
Denver						
Florida Atlantic						
at Troy						
New Orleans						
at UL-Monroe						
North Texas						
at UL-Lafayette						
at Arkansas State						
UALR						
at Florida International						
South Alabama						
WKU						
at Denver						
at Florida Atlantic						
Troy						

INDIVIDUAL SUPERLATIVES

POINTS	24	Green	vs. Austin Peay (12/29/07)
FIELD GOALS MADE	9	Yates (2X)	at Houston (12/1/07); vs. Florida International (12/18/07)
FIELD GOALS ATT	18	Yates	vs. Florida International (12/18/07)
FG PCT (min 5 made)	1.000 (6-6)	Green	vs. San Jose State (11/15/07)
3 PT FG MADE	4	Kanaskie, Green	at Belmont (11/26/07); vs. Austin Peay (12/29/07)
3 PT FG ATTEMPTS	7	Kanaskie	at Belmont (11/26/07)
3 PT FG PCT (min 2 made)	1.000 (2-2)	Four players (2-2)	Yates, Avery, Green, Sain
FT MADE	11	Kanaskie	vs. Belmont (12/12/07)
FT ATT	13	Kanaskie, Green	vs. Belmont (12/12/07); vs. Austin Peay (12/29/07)
FT PCT (min 5 made)	1.000 (6-6)	Green; Hair	vs. Belmont (12/12/07); vs. Memphis (12/15/07)
REBOUNDS	13	Hudson	at WKU (1/2/08)
ASSISTS	7	Kanaskie; Johnson	vs. Tennessee Wesleyan (11/23/07); vs. FIU (12/18/07)
STEALS	4	Kanaskie (2X)	vs. Tennessee Wesleyan (11/23/07), vs. Memphis (12/15/07)
BLOCKED SHOTS	3	Hudson	vs. Tennessee Wesleyan (11/23/07)

GAME-BY-GAME

Opponent	W/L	FG-FGA	Pct.	3PT-A	Pct.	FT-FTA	Pct.	OR	DR	Tot.	PF	AST	TO	BLK	STL	1H	2H	OT	PTS
at MIDDLE TENNESSEE	L	25-56	.446	6-12	.500	21-29	.724	10	19	29	24	11	14	2	7	30	47	-	77
San Jose State		28-45	.622	7-13	.538	15-24	.625	5	24	29	24	15	20	2	6	39	39	-	78
at MIDDLE TENNESSEE	W	22-47	.468	6-14	.429	18-32	.563	5	25	30	26	12	11	2	3	30	38	-	68
Lipscomb		19-54	.352	3-15	.200	21-33	.636	15	28	43	25	5	13	0	1	31	31	-	62
at MIDDLE TENNESSEE	L	29-67	.433	5-21	.238	16-21	.762	17	13	30	26	14	15	1	7	31	48	-	79
Appalachian State		26-38	.684	8-12	.667	24-32	.750	3	24	27	21	15	23	1	5	35	49	-	84
MIDDLE TENNESSEE	L	13-42	.310	2-12	.167	12-17	.706	6	18	24	27	7	29	0	8	21	19	-	40
at Tennessee		37-57	.649	16-28	.571	19-28	.679	6	25	31	14	30	9	2	18	61	48	-	109
at MIDDLE TENNESSEE	W	37-65	.569	6-20	.300	11-16	.688	10	30	40	19	20	14	4	13	40	51	-	91
Tennessee Wesleyan		16-48	.333	3-13	.231	13-19	.684	6	20	26	18	8	23	1	10	26	22	-	48
MIDDLE TENNESSEE	L	23-55	.418	6-19	.316	10-15	.667	8	16	24	21	10	15	2	8	29	33	-	62
at Belmont		29-58	.500	8-20	.400	19-21	.905	13	27	40	18	17	15	0	10	51	34	-	85
MIDDLE TENNESSEE	L	24-50	.480	7-19	.368	13-20	.650	8	23	31	22	14	16	1	4	24	44	-	68
at Houston		24-47	.511	16-30	.533	19-29	.655	6	22	28	17	20	13	4	9	43	40	-	83
at MIDDLE TENNESSEE	W	27-60	.450	6-18	.333	26-28	.928	14	28	42	9	19	17	4	6	37	37	12	86
Belmont		30-64	.469	15-37	.405	5-9	.556	7	20	27	21	21	15	3	8	38	36	6	80
vs MIDDLE TENNESSEE	L	13-48	.271	4-15	.267	11-12	.917	9	21	30	20	11	20	0	6	22	19	-	41
Memphis		24-53	.453	4-19	.211	13-21	.619	11	27	38	17	12	14	8	12	35	30	-	65
at MIDDLE TENNESSEE	W	27-55	.491	8-17	.471	10-14	.714	9	24	33	15	16	11	1	4	40	32	-	72
Florida International		24-55	.436	6-17	.353	9-12	.750	8	22	30	15	13	13	4	5	27	36	-	63
MIDDLE TENNESSEE	L	23-48	.479	11-20	.250	11-20	.550	6	15	21	26	14	11	7	7	20	41	-	61
at South Alabama		21-46	.457	5-12	.417	28-34	.824	14	25	39	21	15	13	4	5	30	45	-	75
at MIDDLE TENNESSEE	L	24-48	.500	9-20	.450	18-27	.667	9	19	28	24	10	14	3	6	37	38	-	75
Austin Peay		20-49	.408	7-24	.292	31-36	.861	13	21	34	20	10	11	1	10	35	43	-	78
MIDDLE TENNESSEE	L	17-53	.321	5-16	.313	12-14	.857	12	19	31	15	7	14	1	4	19	32	-	51
at Western Kentucky		24-53	.453	4-13	.308	10-12	.833	11	26	37	17	9	14	3	10	35	27	-	62
at MIDDLE TENNESSEE																			
Denver																			
at MIDDLE TENNESSEE																			
Florida Atlantic																			
MIDDLE TENNESSEE																			
at Troy																			
at MIDDLE TENNESSEE																			
New Orleans																			
MIDDLE TENNESSEE																			
at UL-Monroe																			
at MIDDLE TENNESSEE																			
North Texas																			
MIDDLE TENNESSEE																			
at UL-Lafayette																			
MIDDLE TENNESSEE																			
at Arkansas State																			
at MIDDLE TENNESSEE																			
UALR																			
MIDDLE TENNESSEE																			
at Florida International																			
at MIDDLE TENNESSEE																			
South Alabama																			
at MIDDLE TENNESSEE																			
Western Kentucky																			
MIDDLE TENNESSEE																			
at Denver																			
MIDDLE TENNESSEE																			
at Florida Atlantic																			
at MIDDLE TENNESSEE																			
Troy																			

2007-08 STATISTICS

SEASON BOX SCORE
OVERALL RECORD: 4-9 (HOME: 4-4, AWAY: 0-5, NEUTRAL: 0-0)

No	Player	GP	GS	Min	Avg	FG	FGA	Pct	3FG	3FGA	Pct	FT	FTA	Pct	OR	DR	Tot	Avg.	PF	FO	A	TO	Blk	Stl	Pts	Avg
31	Yates,Desmond	13	12	363	27.9	63	118	.534	8	15	.533	28	33	.848	14	31	45	3.5	46	3	13	20	7	8	162	12.5
23	Green,Demetrius	13	10	364	28.0	47	99	.475	16	37	.432	38	49	.776	14	39	53	4.1	27	0	21	29	2	7	148	11.4
04	O'Neil,Calvin	1	1	16	16.0	2	4	.500	0	0	.000	6	8	.750	4	0	4	4.0	2	0	0	0	0	1	10	10.0
45	Hudson,Theryn	13	12	329	25.3	54	90	.600	0	0	.000	19	37	.514	30	47	77	5.9	49	2	8	26	10	9	127	9.8
05	Kanaskie,Kevin	13	12	437	33.6	33	104	.317	16	53	.302	43	54	.796	6	48	54	4.2	29	0	48	37	0	16	125	9.6
11	Johnson,Nigel	13	13	404	31.1	33	82	.402	13	35	.371	9	11	.818	6	28	34	2.6	40	2	43	29	1	12	88	6.8
24	Sain,Josh	9	0	109	12.1	23	52	.442	13	29	.448	1	5	.200	5	13	18	2.0	7	0	8	12	0	7	60	6.7
21	Hair,Dino	13	1	176	13.5	13	40	.325	2	10	.200	18	21	.857	7	15	22	1.7	32	3	9	17	6	6	46	3.5
22	Avery,Darren	13	2	180	13.8	14	38	.368	2	14	.143	14	24	.583	8	12	20	1.5	13	0	5	17	0	6	44	3.4
54	Hethington,Uriah	10	1	103	10.3	13	29	.448	0	0	.000	6	13	.462	7	9	16	1.6	11	0	1	2	1	6	32	3.2
02	Gilchrest,Broderick	13	1	145	11.2	9	38	.237	4	26	.154	7	10	.700	1	6	7	0.5	18	0	9	11	1	5	29	2.2
00	Hopson,John	1	0	0	0.0	0	0	.000	0	0	.000	0	0	.000	0	0	0	0.0	0	0	0	0	0	0	0	0.0
TM	TEAM.....														21	22	43	3.3	0			1				
	Total.....	**13**				**304**	**694**	**.438**	**74**	**219**	**.338**	**189**	**265**	**.713**	**123**	**270**	**393**	**30.2**	**274**	**10**	**165**	**201**	**28**	**83**	**871**	**67.0**
	Opponents.....	**13**				**322**	**667**	**.483**	**102**	**253**	**.403**	**226**	**310**	**.729**	**118**	**311**	**429**	**33.0**	**248**	**-**	**190**	**196**	**33**	**109**	**972**	**74.8**

SCORE BY PERIODS:	1st	2nd	OT	Total
Middle Tennessee	380	479	12	871
Opponents	486	480	6	972

DEADBALL REBOUNDS	Off	Def	Total
Middle Tennessee	32	0	32
Opponents	41	0	41

SUN BELT CONFERENCE -ONLY SEASON BOX SCORE
SUN BELT RECORD: 1-2 (HOME: 1-0, AWAY: 0-2)

No	Player	GP	GS	Min	Avg	FG	FGA	Pct	3FG	3FGA	Pct	FT	FTA	Pct	OR	DR	Tot	Avg.	PF	FO	A	TO	Blk	Stl	Pts	Avg
31	Yates,Desmond	3	3	101	33.7	19	36	.528	2	4	.500	12	14	.857	2	6	8	2.7	9	0	7	4	2	2	52	17.3
23	Green,Demetrius	3	2	87	29.0	12	29	.414	3	9	.333	4	6	.667	3	6	9	3.0	6	0	6	5	1	0	31	10.3
45	Hudson,Theryn	3	3	85	28.3	12	21	.571	0	0	.000	4	9	.444	10	14	24	8.0	11	0	1	5	3	3	28	9.3
05	Kanaskie,Kevin	3	3	104	34.7	7	24	.292	3	14	.214	6	7	.857	1	10	11	3.7	9	0	7	7	0	3	23	7.7
24	Sain,Josh	3	0	36	12.0	8	15	.533	5	9	.556	0	0	.000	1	4	5	1.7	0	0	2	4	0	1	21	7.0
11	Johnson,Nigel	3	3	93	31.0	7	15	.467	3	5	.600	3	4	.750	4	6	10	3.3	10	0	10	6	1	4	20	6.7
21	Hair,Dino	3	0	33	11.0	2	4	.500	1	2	.500	2	2	1.000	1	2	3	1.0	6	1	2	3	1	2	7	2.3
22	Avery,Darren	3	1	30	10.0	0	7	.000	0	4	.000	2	4	.500	1	1	2	0.7	0	0	1	1	0	0	2	0.7
54	Hethington,Uriah	2	0	13	6.5	0	2	.000	0	0	.000	0	2	.000	1	1	2	1.0	3	0	0	0	1	0	0	0.0
02	Gilchrest,Broderick	3	0	18	6.0	0	3	.000	0	2	.000	0	0	.000	1	2	3	1.0	2	0	1	1	0	0	0	0.0
TM	TEAM.....														2	6	8	2.7	0			0				
	Total.....	**3**				**67**	**156**	**.429**	**17**	**49**	**.347**	**33**	**48**	**.688**	**27**	**58**	**85**	**28.3**	**56**	**1**	**37**	**36**	**9**	**15**	**184**	**61.3**
	Opponents.....	**3**				**69**	**154**	**.448**	**15**	**42**	**.357**	**47**	**58**	**.810**	**33**	**73**	**106**	**35.3**	**53**	**-**	**37**	**40**	**11**	**20**	**200**	**66.7**

SCORE BY PERIODS:	1st	2nd	OT	Total
Middle Tennessee	79	105	-	184
Opponents	92	108	-	200

DEADBALL REBOUNDS	Off	Def	Total
Middle Tennessee	4	0	4
Opponents	5	0	5

INDIVIDUAL PLAYER HIGHS

#0 JOHN HOPSON

	Season	Career
Points	0	Same
Field Goals	0	Same
3-Pt Field Goals	0	Same
Rebounds	0	1, vs. Fla. International (2/15/07)
Assists	0	Same
Blocked Shots	0	Same
Steals	1, vs. Belmont (12/12/07)	Same
Minutes	0	5, 2X

#2 BRODERICK GILCHREST

	Season	Career
Points	8, vs. Tenn. Wesleyan (11/23/07)	Same
Field Goals	2, 3X (last 12/29/07)	Same
3-Pt Field Goals	2, vs. Tenn. Wesleyan (11/23/07)	Same
Rebounds	3, at South Alabama (12/22/07)	Same
Assists	4, vs. Tenn. Wesleyan (11/23/07)	Same
Blocked Shots	1, at Belmont (11/26/07)	Same
Steals	1, 4X (last 12/29/07)	Same
Minutes	23, vs. Tenn. Wesleyan (11/23/07)	Same

#4 CALVIN O'NEIL

	Season	Career
Points	10, vs. San Jose St. (11/15/07)	21, at Troy (2/28/07)
Field Goals	2, vs. San Jose St. (11/15/07)	6, 3X (last 2/28/07)
3-Pt Field Goals	0	2, 2X (last 1/27/07)
Rebounds	0	8, 2X (last 11/20/06)
Assists	0	6, 2X (last 2/22/07)
Blocked Shots	0	1, 6X (last 2/28/07)
Steals	1, vs. San Jose St. (11/15/07)	3, 2X (last 2/11/06)
Minutes	16, vs. San Jose St. (11/15/07)	40, at New Orleans (1/13/07)

#5 KEVIN KANASKIE

	Season	Career
Points	16, vs. Belmont (12/12/07)	26, at Troy (2/22/07)
Field Goals	5, at Belmont (11/26/07)	10, at Troy (2/22/07)
3-Pt Field Goals	4, at Belmont (11/26/07)	5, 3X (last 2/22/07)
Rebounds	7, vs. Memphis (12/15/07)	8, 3X (last 3/5/07)
Assists	7, vs. Tenn. Wesleyan (11/23/07)	13, vs. UL-Lafayette (1/27/07)
Blocked Shots	0	1, 4X (last 2/3/07)
Steals	4, 2X (last 12/15/07)	4, 3X (last 12/15/07)
Minutes	39, at Houston (12/01/07)	41, at Austin Peay (12/20/06)

#11 NIGEL JOHNSON

	Season	Career
Points	10, 4X (last 01/02/08)	14, vs. Western Ky. (12/28/06)
Field Goals	4, 3X (last 01/02/08)	4, 6X (last 01/02/08)
3-Pt Field Goals	2, 3X (last 01/02/08)	3, vs. Florida Atlantic (2/24/07)
Rebounds	7, vs. Belmont (12/12/07)	7, 5X (last 12/12/07)
Assists	7, vs. Fla. International (12/18/07)	Same
Blocked Shots	1, at South Alabama (12/22/07)	1, 3X (last 12/22/07)
Steals	2, 3X (last 01/02/08)	5, vs. Toledo (11/18/06)
Minutes	38, vs. Belmont (12/12/07)	40, 2X (last 2/28/07)

#21 DINO HAIR

	Season	Career
Points	10, vs. App. St. (11/17/07)	Same
Field Goals	4, vs. App. St. (11/17/07)	Same
3-Pt Field Goals	1, 2X (last 12/18/07)	2, at Troy (2/22/07)
Rebounds	3, 3X (last 12/29/07)	4, vs. Denver (2/2/07)
Assists	3, vs. Memphis (12/15/07)	Same
Blocked Shots	2, vs. Austin Peay (12/29/07)	Same
Steals	1, 4X (last 12/18/07)	1, 7X (last 12/18/07)
Minutes	28, vs. Memphis (12/15/07)	Same

#22 DARREN AVERY

	Season	Career
Points	8, vs. Tenn. Wesleyan (11/23/07)	15, at UL-Monroe (2/8/07)
Field Goals	3, 2X (last 11/23/07)	4, at UL-Monroe (2/8/07)
3-Pt Field Goals	2, at Houston (12/1/07)	3, 2X (last 2/8/07)
Rebounds	6, vs. Austin Peay (12/29/07)	Same
Assists	1, 5X (last 01/02/08)	3, vs. Fla. International (2/15/07)
Blocked Shots	0	1, vs. UL-Lafayette (1/27/07)
Steals	3, at Belmont (11/26/07)	Same
Minutes	22, at WKU (01/02/08)	28, at UL-Monroe (2/8/07)

#23 DEMETRIUS GREEN

	Season	Career
Points	24, vs. Austin Peay (12/29/07)	Same
Field Goals	8, vs. Tenn. Wesleyan (11/23/07)	Same
3-Pt Field Goals	4, vs. Austin Peay (12/29/07)	Same
Rebounds	8, at Houston (12/01/07)	Same
Assists	4, 2X (last 12/18/07)	Same
Blocked Shots	1, 2X (last 12/18/07)	Same
Steals	2, vs. Belmont (12/12/07)	Same
Minutes	35, 2X (last 12/12/07)	Same

#24 JOSH SAIN

	Season	Career
Points	13, at South Alabama (12/22/07)	Same
Field Goals	5, at South Alabama (12/22/07)	Same
3-Pt Field Goals	3, 2X (last 12/22/07)	Same
Rebounds	4, at South Alabama (12/22/07)	Same
Assists	3, vs. Belmont (12/12/07)	Same
Blocked Shots	0	Same
Steals	1, vs. Lipscomb (11/16/07)	Same
Minutes	26, vs. Austin Peay (12/29/07)	Same

#31 DESMOND YATES

	Season	Career
Points	23, vs. Fla. International (12/18/07)	23, 3X (last 12/18/07)
Field Goals	9, 2X (last 12/18/07)	9, 4X (last 12/18/07)
3-Pt Field Goals	2, 2X (kast 12/18/07)	4, vs. Arkansas State (1/17/07)
Rebounds	7, at Belmont (11/26/07)	7, 2X (last 11/26/07)
Assists	4, at South Alabama (12/22/07)	Same
Blocked Shots	2, vs. San Jose. St. (11/15/07)	2, 3X (last 11/15/07)
Steals	2, 3X (last 12/22/07)	2, 4X (last 12/22/07)
Minutes	38, 2X (last 01/02/08)	Same

#45 THERYN HUDSON

	Season	Career
Points	16, 2X (last 12/18/07)	Same
Field Goals	8, vs. Belmont (12/12/07)	Same
3-Pt Field Goals	0	Same
Rebounds	13, at WKU (01/02/08)	Same
Assists	2, 2X (last 11/23/07)	2, 5X (last 11/23/07)
Blocked Shots	3, 2X (last 12/22/07)	3, 3X (last 12/22/07)
Steals	2, at South Alabama (12/22/07)	3, vs. Arkansas State (1/17/07)
Minutes	34, vs. Belmont (12/12/07)	30, vs. Cumberland (11/13/06)

#54 URIAH HETHINGTON

	Season	Career
Points	8, vs. Tenn. Wesleyan (11/23/07)	Same
Field Goals	3, vs. Tenn. Wesleyan (11/23/07)	Same
3-Pt Field Goals	0	Same
Rebounds	3, 3X (last 11/26/07)	Same
Assists	0	Same
Blocked Shots	1, at South Alabama (12/22/07)	Same
Steals	2, at Belmont (last 11/26/07)	Same
Minutes	15, at Belmont (11/26/07)	Same

BOX SCORES

Game 1 — Murphy Center (2,745)

SAN JOSE STATE 78
MIDDLE TENNESSEE 77

Nov. 15, 2007 - Murfreesboro, Tenn.

SJSU (1-0)	FG	3FG	FT	REB	F	TP	A	T	B	S	MIN
01 Pierce *	5-10	3-7	0-0	0-4-4	3	13	1	4	0	0	28
05 Graham *	5-7	1-1	5-7	1-2-3	1	16	4	8	0	3	34
22 Webster *	6-7	0-0	3-8	1-5-6	4	15	3	2	1	0	32
24 Hill *	3-6	1-2	2-2	1-0-1	3	9	3	0	0	1	23
40 Caballero *	1-1	0-0	0-0	0-0-0	4	2	2	0	0	0	6
11 Goins	0-1	0-1	0-0	0-0-0	0	0	1	0	0	0	2
20 Wright	4-5	0-0	0-0	0-3-3	1	8	1	2	0	1	16
21 Thomas	1-2	0-0	3-5	0-4-4	2	5	0	1	0	1	13
32 Peterson	2-2	2-2	2-2	0-3-3	2	8	0	1	0	0	13
44 Holloway	1-3	0-0	0-0	1-1-2	4	2	0	1	1	0	29
50 Fleming	0-1	0-0	0-0	0-0-0	0	0	0	1	0	0	4
TEAM				1-2-3							
Totals	**28-45**	**7-13**	**15-24**	**5-24-29**	**24**	**78**	**15**	**20**	**2**	**6**	**200**
FG	**1st Half: 16-24 66.7**			**2nd Half: 12-21 57.1**						**Game: 62.2**	
3-Pt. FG	**1st Half: 4-7 57.1**			**2nd Half: 3-6 50.0**						**Game: 53.8**	
FT	**1st Half: 15-24 62.5**			**2nd Half: 12-18 66.7**						**Game: 62.5**	

MT (0-1)	FG	3FG	FT	REB	F	TP	A	T	B	S	MIN
04 O'Neil *	2-4	0-0	6-8	4-0-4	2	10	0	0	0	1	16
05 Kanaskie *	2-9	1-4	6-7	0-4-4	3	11	2	2	0	2	35
11 Johnson *	4-11	2-4	0-0	0-1-1	3	10	5	1	0	0	35
31 Yates *	6-11	1-2	3-6	0-4-4	2	16	1	2	2	2	38
45 Hudson *	2-6	0-0	0-0	1-2-3	3	4	2	2	0	0	25
02 Gilchrest	0-0	0-0	1-2	0-1-1	1	1	1	0	0	0	6
21 Hair	0-3	0-0	0-0	0-0-0	2	0	0	1	0	1	6
22 Avery	1-2	0-0	2-2	1-2-3	3	4	0	2	0	0	10
23 Green	6-6	2-2	3-4	2-4-6	3	17	0	4	0	1	19
54 Hethington	2-4	0-0	0-0	0-0-0	2	4	0	0	0	0	10
TEAM				2-1-3							
Totals	**25-56**	**6-12**	**21-29**	**10-19-29**	**24**	**77**	**11**	**14**	**2**	**7**	**200**
FG	**1st Half: 8-26 30.8**			**2nd Half: 17-30 56.7**						**Game: 44.6**	
3-Pt. FG	**1st Half: 2-5 40.0**			**2nd Half: 4-7 57.1**						**Game: 50.0**	
FT	**1st Half: 12-17 70.6**			**2nd Half: 9-12 75.0**						**Game: 72.4**	

Score by Periods	1st	2nd	Total
San Jose State	39	39	78
Middle Tennessee	30	47	77

Game 2 — Murphy Center (3,010)

LIPSCOMB 62
MIDDLE TENNESSEE 68

Nov. 16, 2007 - Murfreesboro, Tenn.

LIPSCOMB (0-4)	FG	3FG	FT	REB	F	TP	A	T	B	S	MIN
14 ARD *	4-16	1-6	6-10	2-1-3	3	15	2	3	0	0	30
20 DANIELS *	0-5	0-3	0-0	0-2-2	3	0	0	2	0	0	28
35 BROWN *	4-6	1-2	1-2	3-10-13	4	10	1	0	0	0	32
40 RFAFF *	2-5	0-0	2-2	2-0-2	5	6	0	1	0	0	16
42 LUSK *	5-6	1-1	5-10	1-1-2	0	16	1	1	0	1	34
00 SLATER	0-3	0-2	3-3	0-4-4	3	3	0	2	0	0	13
03 SEAFORD	0-2	0-1	0-0	0-2-2	0	0	1	0	0	0	10
34 HODZIG	2-6	0-0	3-4	3-4-7	3	7	0	1	0	0	16
43 HOPKINS	2-5	0-0	1-2	2-4-6	4	5	0	3	0	0	21
TEAM				2-0-2							
Totals	**19-54**	**3-15**	**21-33**	**15-28-43**	**25**	**62**	**5**	**13**	**0**	**1**	**200**
FG	**1st Half: 10-24 41.7**			**2nd Half: 9-30 30.0**						**Game: 35.2**	
3-Pt. FG	**1st Half: 2-6 33.3**			**2nd Half: 1-9 11.1**						**Game: 20.0**	
FT	**1st Half: 9-11 81.8**			**2nd Half: 12-22 54.5**						**Game: 63.6**	

MT (1-1)	FG	3FG	FT	REB	F	TP	A	T	B	S	MIN
05 Kanaskie *	2-8	1-3	8-10	0-4-4	2	13	6	3	0	0	36
11 Johnson *	1-2	1-2	2-2	0-4-4	5	5	2	1	0	0	34
23 Green *	3-5	1-2	0-0	0-3-3	3	7	1	4	0	1	24
31 Yates *	5-8	1-1	0-0	1-2-3	5	11	0	0	1	0	26
45 Hudson *	4-7	0-0	1-4	2-3-5	4	9	1	0	0	0	21
02 Gilchrest	0-2	0-1	2-2	0-0-0	1	2	0	0	0	0	8
21 Hair	1-2	0-0	2-2	1-2-3	5	4	0	0	1	0	10
22 Avery	1-2	0-1	2-8	0-1-1	0	4	1	1	0	0	16
24 Sain	3-7	2-4	1-2	0-3-3	1	9	1	2	0	1	13
54 Hethington	2-4	0-0	0-2	0-1-1	0	4	0	0	0	1	12
TEAM				1-2-3							
Totals	**22-47**	**6-14**	**18-32**	**5-25-30**	**26**	**68**	**12**	**11**	**2**	**3**	**200**
FG	**1st Half: 11-28 39.3**			**2nd Half: 11-19 57.9**						**Game: 46.8**	
3-Pt. FG	**1st Half: 3-8 37.5**			**2nd Half: 3-6 50.0**						**Game: 42.9**	
FT	**1st Half: 5-10 50.0**			**2nd Half: 13-22 59.1**						**Game: 56.3**	

Score by Periods	1st	2nd	Total
Lipscomb	31	31	62
Middle Tennessee	30	38	68

Game 3 — Murphy Center (3,605)

APPALACHIAN STATE 84
MIDDLE TENNESSEE 79

Nov. 17, 2007 - Murfreesboro, Tenn.

APP ST. (2-2)	FG	3FG	FT	REB	F	TP	A	T	B	S	MIN
01 ABRAHAM *	0-1	0-1	3-4	0-1-1	2	3	3	0	0	0	20
02 CLAYTON *	5-7	0-0	5-5	1-5-6	3	15	2	4	0	3	28
21 BERMUDEZ *	4-5	1-1	2-3	0-4-4	3	11	1	3	0	0	21
23 BRAND *	3-4	2-3	5-8	0-4-4	4	13	2	4	0	0	40
55 MINTER *	3-5	0-0	5-6	1-3-4	4	11	3	4	1	0	19
00 SIMS	2-5	1-2	4-4	0-2-2	0	9	2	2	0	1	21
15 BOOTH	0-0	0-0	0-0	0-0-0	0	0	0	0	0	0	2
32 BUTTS	1-1	0-0	0-2	1-2-3	2	2	0	0	0	0	6
40 BOWNE	4-5	0-0	0-0	0-1-1	2	8	2	3	0	0	20
41 McL-WILLIAMS	4-5	4-5	0-0	0-0-0	1	12	0	2	0	1	23
TEAM				0- 2-2				1			
Totals	**26-38**	**8-12**	**24-32**	**3-24-27**	**21**	**84**	**15**	**23**	**1**	**5**	**200**
FG	**1st Half: 14-18 77.8**			**2nd Half: 12-20 60.0**						**Game: 68.4**	
3-Pt. FG	**1st Half: 4-7 57.1**			**2nd Half: 4-5 80.0**						**Game: 66.7**	
FT	**1st Half: 3-7 42.9**			**2nd Half: 21-25 84.0**						**Game: 75.0**	

MT (1-2)	FG	3FG	FT	REB	F	TP	A	T	B	S	MIN
05 Kanaskie *	3-10	2-5	6-7	1-1-2	1	14	5	1	0	1	32
11 Johnson *	3-10	0-3	0-0	1-0-1	3	6	5	3	0	1	36
23 Green *	2-6	0-1	2-2	1-4-5	1	6	0	0	0	0	28
31 Yates *	3-5	0-0	0-0	0-1-1	5	6	0	0	0	1	18
45 Hudson *	3-6	0-0	3-6	5-3-8	4	9	0	4	1	1	24
02 Gilchrest	2-5	0-3	0-0	0-0-0	1	4	2	1	0	1	7
21 Hair	4-7	0-2	2-2	1-2-3	4	10	2	3	0	0	20
22 Avery	3-5	0-0	1-1	1-2-3	3	7	0	3	0	1	17
24 Sain	4-10	3-7	0-1	3-0-3	2	11	0	0	0	0	9
54 Hethington	2-3	0-0	2-2	1-0-1	2	6	0	0	0	1	9
TEAM				3-0 -3							
Totals	**29-67**	**5-21**	**16-21**	**17-13-30**	**26**	**79**	**14**	**15**	**1**	**7**	**200**
FG	**1st Half: 12-24 50.0**			**2nd Half: 17-43 39.5**						**Game: 43.3**	
3-Pt. FG	**1st Half: 0-7 0.0**			**2nd Half: 5-14 35.7**						**Game: 23.8**	
FT	**1st Half: 7-9 77.8**			**2nd Half: 9-12 75.0**						**Game: 76.2**	

Score by Periods	1st	2nd	Total
Appalachian State	35	49	84
Middle Tennessee	31	48	79

Game 4 — Thompson-Boling Arena (18,592)

MIDDLE TENNESSEE 40
NO. 7 TENNESSEE 109

Nov. 20, 2007 - Knoxville, Tenn.

MT (1-3)	FG	3FG	FT	REB	F	TP	A	T	B	S	MIN
21 Hair *	0-1	0-0	2-4	0-2-2	1	2	0	3	0	1	11
54 Hethington *	1-3	0-0	0-0	2-1-3	1	2	0	1	0	1	13
02 Gilchrest *	1-4	0-2	0-0	0-0-0	4	2	0	1	0	1	19
05 Kanaskie *	3-10	1-4	2-2	0-6-6	3	9	2	4	0	0	30
11 Johnson *	3-6	1-2	0-1	0-0-0	4	7	2	2	0	1	28
22 Avery	0-3	0-2	2-2	0-0-0	0	2	0	4	0	0	14
23 Green	0-2	0-0	2-4	0-3-3	4	2	1	7	0	0	24
24 Sain	1-6	0-2	0-0	0-0-0	1	2	0	1	0	2	10
31 Yates	1-3	0-0	2-2	1-5-6	4	4	1	4	0	0	31
45 Hudson	3-4	0-0	2-2	2-1-3	5	8	1	2	0	2	20
Totals	**13-42**	**2-12**	**12-17**	**6-18-24**	**27**	**40**	**7**	**29**	**0**	**8**	**200**
FG	**1st Half: 6-22 27.3**			**2nd Half: 7-20 35.0**						**Game: 31.0**	
3-Pt. FG	**1st Half: 2-7 28.6**			**2nd Half: 0-5 0.0**						**Game: 16.7**	
FT	**1st Half: 7-9 77.8**			**2nd Half: 6-10 60.0**						**Game: 70.6**	

UT (4-0)	FG	3FG	FT	REB	F	TP	A	T	B	S	MIN
01 Smith *	4-5	0-0	3-4	0-2-2	2	11	2	1	0	1	21
04 Chism *	2-6	0-1	1-2	2-3-5	2	5	2	0	0	1	13
02 Smith *	11-15	7-11	3-4	0-3-3	0	32	3	1	0	2	19
05 Lofton *	6-9	5-8	0-0	0-3-3	0	17	7	0	1	0	23
15 Howell *	3-4	3-4	0-0	1-2-3	1	9	7	0	0	3	21
12 Smith	3-4	0-0	6-7	0-2-2	3	12	2	0	0	2	16
22 Pearl	0-0	0-0	0-0	0-0-0	1	0	0	2	0	1	8
23 Tatum	3-6	1-2	2-4	0-2-2	2	9	1	3	0	4	20
24 Wild	0-0	0-0	0-0	0-0-0	0	0	0	0	0	1	4
25 Tabb	1-1	0-0	0-0	0-3-3	0	2	1	0	0	1	15
32 Crews	3-4	0-0	3-5	0-3-3	3	9	3	2	0	1	22
34 Childress	1-3	0-2	1-2	2-2-4	0	3	1	0	1	1	14
40 Daniels-Mulholland	0-0	0-0	0-0	0-0-0	0	0	0	0	0	0	2
Totals	37-57	16-28	19-28	6-25-31	14	109	30	9	2	18	200
FG	**1st Half: 20-32 62.5**			**2nd Half: 17-25 68.0**						**Game: 64.9**	
3-Pt. FG	**1st Half: 8-15 53.3**			**2nd Half: 8-13 61.5**						**Game: 57.1**	
FT	**1st Half: 13-18 72.2**			**2nd Half: 6-10 60.0**						**Game: 67.9**	

Score by Periods	1st	2nd	Total
Middle Tennessee	21	19	40
Tennessee	61	48	109

BOX SCORES

Game 5 — Murphy Center (2,492)

TENNESSEE WESLEYAN 48
MIDDLE TENNESSEE 91

Nov. 23, 2007 - Murfreesboro, Tenn.

TW (1-4)	FG	3FG	FT	REB	F	TP	A	T	B	S	MIN
03 Gulmire *	1-7	1-3	0-0	0-3-3	3	3	1	3	0	1	31
11 Gaskin *	7-13	1-4	4-6	1-1-2	3	19	2	2	1	2	32
12 Miller *	0-4	0-2	2-2	1-2-3	0	2	1	3	0	0	22
23 Jackson *	1-5	0-1	1-2	1-2-3	2	3	0	3	0	3	24
32 Towry *	2-3	0-0	2-3	1-4-5	2	6	1	2	0	1	23
02 Adams	0-0	0-0	0-0	0-0-0	2	0	0	1	0	1	8
05 Armstrong	0-0	0-0	0-0	0-1-1	0	0	0	3	0	0	9
15 Overstreet	1-5	1-2	2-2	0-0-0	1	5	0	1	0	0	17
25 Maclin	3-7	0-1	2-4	1-3-4	3	8	2	4	0	1	20
33 Suiter	1-4	0-0	0-0	0-2-2	2	2	1	1	0	1	14
TEAM				1-2-3							
Totals	**16-48**	**3-13**	**13-19**	**6-20-26**	**18**	**48**	**8**	**23**	**1**	**10**	**200**
FG	**1st Half: 9-29 31.0**				**2nd Half: 7-19 36.8**						**Game: 33.3**
3-Pt. FG	**1st Half: 3-11 27.3**				**2nd Half: 0-2 0.0**						**Game: 23.1**
FT	**1st Half: 5-6 83.3**				**2nd Half: 8-13 61.5**						**Game: 68.4**

MT (2-3)	FG	3FG	FT	REB	F	TP	A	T	B	S	MIN
05 Kanaskie *	3-7	0-2	0-2	0-6-6	3	6	7	4	0	4	31
11 Johnson *	4-5	2-3	0-0	0-5-5	1	10	5	2	0	2	26
23 Green *	8-12	2-4	2-2	1-4-5	3	20	2	2	0	1	23
31 Yates *	6-10	0-1	2-2	3-2-5	2	14	0	0	0	2	25
45 Hudson *	5-9	0-0	1-2	3-6-9	4	11	2	3	3	1	26
02 Gilchrest	2-7	2-6	2-2	0-0-0	2	8	4	2	0	0	23
21 Hair	3-7	0-3	0-0	0-1-1	1	6	0	0	1	1	15
22 Avery	3-5	0-1	2-3	1-2-3	2	8	0	1	0	1	17
54 Hethington	3-3	0-0	2-3	1-2-3	1	8	0	0	0	1	14
TEAM				1-2-3							
Totals	**37-65**	**6-20**	**11-16**	**10-30-40**	**19**	**91**	**20**	**14**	**4**	**13**	**200**
FG	**1st Half: 16-32 50.0**				**2nd Half: 21-33 63.6**						**Game: 56.9**
3-Pt. FG	**1st Half: 4-11 36.4**				**2nd Half: 2-9 22.2**						**Game: 30.0**
FT	**1st Half: 4-4 100.0**				**2nd Half: 7-12 58.3**						**Game: 68.8**

Score by Periods	1st	2nd	Total
Tennessee Wesleyan	26	22	48
Middle Tennessee	40	51	91

Game 6 — Curb Event Center (1,516)

MIDDLE TENNESSEE 62
BELMONT 85

Nov. 26, 2007 - Nashville, Tenn.

MT (2-4)	FG	3FG	FT	REB	F	TP	A	T	B	S	MIN
31 Yates *	3-9	0-1	0-0	3-4-7	4	6	1	2	1	1	21
45 Hudson *	6-9	0-0	3-4	1-6-7	3	15	0	2	0	1	25
05 Kanaskie *	5-8	4-7	0-1	0-1-1	2	14	4	1	0	0	32
11 Johnson*	2-5	0-2	0-0	0-1-1	5	4	3	2	0	1	33
23 Green *	4-8	2-4	2-2	2-0-2	0	12	2	3	0	0	35
02 Gilchrest	0-3	0-2	2-2	0-1-1	2	2	0	2	1	0	9
21 Hair	0-3	0-0	1-2	1-0-1	2	1	0	1	0	0	11
22 Avery	1-5	0-3	2-2	1-0-1	2	4	0	1	0	3	19
54 Hethington	2-5	0-0	0-2	0-3-3	1	4	0	1	0	2	15
TEAM											
Totals	**23-55**	**6-19**	**10-15**	**8-16-24**	**21**	**62**	**10**	**15**	**2**	**8**	**200**
FG	**1st Half: 12-24 50.0**				**2nd Half: 11-31 35.5**						**Game: 41.8**
3-Pt. FG	**1st Half: 3-8 37.5**				**2nd Half: 3-11 27.3**						**Game: 31.6**
FT	**1st Half: 2-3 66.7**				**2nd Half: 8-12 66.7**						**Game: 66.7**

BU (5-2)	FG	3FG	FT	REB	F	TP	A	T	B	S	MIN
30 DOTSON *	8-10	2-2	0-0	1-5-6	1	18	1	1	0	1	24
33 PEEPLES *	3-3	0-0	2-2	0-3-3	1	8	2	2	0	1	22
20 WICKE *	1-7	1-5	0-0	1-0-1	1	3	5	1	0	2	21
24 HARE *	4-8	2-2	0-0	0-2-2	2	10	3	0	0	2	22
40 HARRIS *	0-4	0-1	4-4	3-2-5	2	4	1	0	0	0	19
02 DANSBY	5-7	1-2	3-3	2-4-6	2	14	0	2	0	1	16
03 BELCHER	2-6	1-3	0-0	3-1-4	1	5	1	0	0	0	13
12 RENFROE	3-3	1-1	5-6	1-5-6	1	12	2	3	0	1	22
13 HOUSE	1-4	0-2	2-2	1-1-2	1	4	0	2	0	0	13
14 HOUSE	1-2	0-1	0-0	0-0-0	1	2	0	1	0	0	4
23 DEJWOREK	0-0	0-0	0-0	0-0-0	2	0	1	1	0	0	8
32 CAMPBELL	1-4	0-1	3-4	1-2-3	3	5	1	2	0	2	16
TEAM				0- 2-2							
Totals	**29-58**	**8-20**	**19-21**	**13-27-40**	**18**	**85**	**17**	**15**	**0**	**10**	**200**
FG	**1st Half: 18-31 58.1**				**2nd Half: 11-27 40.7**						**Game: 50.0**
3-Pt. FG	**1st Half: 7-11 63.6**				**2nd Half: 1-9 11.1**						**Game: 40.0**
FT	**1st Half: 8-9 88.9**				**2nd Half: 11-12 91.7**						**Game: 90.5**

Score by Periods	1st	2nd	Total
Middle Tennessee	29	33	62
Belmont	51	34	85

Game 7 — Hofheinz Pavilion (3,214)

MIDDLE TENNESSEE 68
HOUSTON 83

Dec. 1, 2007 - Houston, Texas

MT (2-5)	FG	3FG	FT	REB	F	TP	A	T	B	S	MIN
31 Yates *	9-12	0-1	3-3	1-3-4	4	21	1	5	0	0	29
45 Hudson *	3-4	0-0	2-5	0-2-2	5	8	0	2	0	1	24
05 Kanaskie *	3-8	2-5	0-0	1-5-6	2	8	4	4	0	0	39
11 Johnson *	2-8	1-3	2-2	1-1-2	2	7	2	3	0	0	27
23 Green *	3-7	1-4	4-6	1-7-8	1	11	4	0	1	1	34
02 Gilchrest	1-5	1-4	0-2	0-1-1	2	3	1	1	0	1	17
21 Hair	0-1	0-0	0-0	0-0-0	5	0	0	0	0	1	6
22 Avery	2-2	2-2	0-0	1-0-1	1	6	1	1	0	0	13
54 Hethington	1-3	0-0	2-2	1-0-1	0	4	1	0	0	0	11
TEAM				2-4-6							
Totals	**24-50**	**7-19**	**13-20**	**8-23-31**	**22**	**68**	**14**	**16**	**1**	**4**	**200**
FG	**1st Half: 8-21 38.1**				**2nd Half: 16-29 55.2**						**Game: 48.0**
3-Pt. FG	**1st Half: 2-7 28.6**				**2nd Half: 5-12 41.7**						**Game: 36.8**
FT	**1st Half: 6-6 100.0**				**2nd Half: 7-14 50.0**						**Game: 65.0**

UH (7-1)	FG	3FG	FT	REB	F	TP	A	T	B	S	MIN
01 DOWELL *	2-5	2-4	3-5	1-3-4	4	9	3	2	1	1	29
42 TONEY *	2-3	0-0	0-1	2-1-3	2	4	1	1	1	0	30
00 LEWIS *	2-4	1-1	0-0	1-0-1	2	5	2	1	0	0	22
03 McKIVER *	9-15	9-14	5-8	0-2-2	3	32	2	3	0	1	31
32 PANE *	1-4	0-1	1-2	0-3-3	3	3	2	1	0	1	18
02 NIXON	3-9	2-6	6-7	0-2-2	2	14	7	3	1	0	31
05 MALONE	1-3	1-3	0-0	0-1-1	0	3	3	0	0	2	18
24 MOUKOURY	1-1	0-0	1-2	0-1-1	0	3	0	1	1	2	8
33 McGLOSTER	1-1	1-1	0-0	1-0-1	1	3	0	0	0	0	3
50 COUSIN	2-2	0-0	3-4	1-6-7	0	7	0	1	0	2	10
TEAM				0-3-3							
Totals	**24-47**	**16-30**	**19-29**	**6-22-28**	**17**	**83**	**20**	**13**	**4**	**9**	**200**
FG	**1st Half: 14-23 60.9**				**2nd Half: 10-24 41.7**						**Game: 51.1**
3-Pt. FG	**1st Half: 10-16 62.5**				**2nd Half: 6-14 42.9**						**Game: 53.3**
FT	**1st Half: 5-9 55.6**				**2nd Half: 14-20 70.0**						**Game: 65.6**

Score by Periods	1st	2nd	Total
Middle Tennessee	24	44	68
Houston	43	40	83

Game 8 — Murphy Center (2,812)

BELMONT 80
MIDDLE TENNESSEE 86 (OT)

Dec. 12, 2007 - Murfreesboro, Tennessee

BU (6-4)	FG	3FG	FT	REB	F	TP	A	T	B	S	MIN
02 DANSBY *	7-12	1-3	0-1	1-4-5	2	15	0	2	0	0	30
12 RENFROE *	1-3	1-3	3-4	1-3-4	5	6	5	2	1	3	22
20 WICKE *	4-13	2-9	0-0	0-2-2	5	10	5	2	0	0	37
24 HARE *	4-14	2-8	1-2	0-2-2	0	11	1	1	0	3	38
33 PEEPLES *	2-3	0-0	0-0	1-1-2	3	4	3	1	0	1	22
03 BELCHER	5-7	5-6	0-0	0-2-2	2	15	2	2	1	0	21
13 HOUSE	1-1	1-1	0-0	1-1-2	1	3	0	0	0	0	7
23 DEJWOREK	0-0	0-0	0-0	0-1-1	0	0	0	0	0	0	2
30 DOTSON	1-5	0-3	0-0	1-0-1	0	2	2	2	0	0	16
32 CAMPBELL	3-3	3-3	1-2	0-2-2	3	10	1	1	1	0	20
40 HARRIS	2-3	0-1	0-0	0-0-0	0	4	2	1	0	1	11
TEAM				2-2-4				1			
Totals	**30-64**	**15-37**	**5-9**	**7-20-27**	**21**	**80**	**21**	**15**	**3**	**8**	**225**
FG	**1st Half: 14-30 46.7**				**2nd Half: 13-26 50.0**						**Game: 46.9**
3-Pt. FG	**1st Half: 6-15 40.0**				**2nd Half: 9-19 47.4**						**Game: 40.5**
FT	**1st Half: 4-6 66.7**				**2nd Half: 1-2 50.0**						**Game: 55.6**

MT (3-5)	FG	3FG	FT	REB	F	TP	A	T	B	S	MIN
11 Johnson *	3-10	1-4	2-2	0-7-7	3	9	6	3	0	1	38
22 Avery *	0-1	0-0	0-0	0-0-0	1	0	1	1	0	0	9
23 Green *	2-9	0-3	6-6	2-4-6	0	10	2	2	0	2	35
31 Yates *	7-10	2-2	4-4	1-1-2	2	20	1	2	1	0	31
45 Hudson *	8-11	0-0	0-0	3-6-9	2	16	0	4	2	0	34
02 Gilchrest	0-2	0-2	0-0	0-0-0	1	0	0	1	0	1	15
05 Kanaskie	2-8	1-4	11-13	2-4-6	0	16	4	3	0	2	31
21 Hair	2-4	1-1	3-3	2-1-3	0	8	2	1	1	0	22
24 Sain	3-5	1-2	0-0	0-0-3	3	7	3	0	0	0	11
TEAM				4-2-6							
Totals	**27-60**	**6-18**	**26-28**	**14-28-42**	**9**	**86**	**19**	**17**	**4**	**6**	**226**
FG	**1st Half: 14-28 50.0**				**2nd Half: 11-26 42.3**						**Game: 45.0**
3-Pt. FG	**1st Half: 3-9 33.3**				**2nd Half: 3-9 33.3**						**Game: 33.3**
FT	**1st Half: 6-7 85.7**				**2nd Half: 12-13 92.3**						**Game: 92.9**

Score by Periods	1st	2nd	OT	Total
Belmont	38	36	6	80
Middle Tennessee	37	37	12	86

BOX SCORES

Game 9 — Sommet Center (18,071)

NO. 2 MEMPHIS 65
MIDDLE TENNESSEE 41

Dec. 15, 2007 - Nashville, Tenn.

MEM (8-0)	FG	3FG	FT	REB	F	TP	A	T	B	S	MIN
02 DOZIER *	5-11	0-1	1-2	1-6-7	2	11	2	0	5	6	25
03 DORSEY *	4-4	0-0	3-5	4-8-12	2	11	1	3	3	0	25
05 ANDERSON *	2-5	1-3	4-6	0-6-6	1	9	6	2	0	0	30
14 DOUGLAS-ROBERTS*	2-5	1-2	0-0	0-1-1	1	5	0	3	0	0	25
23 ROSE *	2-5	0-1	0-0	1-1-2	2	4	1	3	0	2	23
00 TAGGART	5-7	0-0	1-2	2-1-3	2	11	0	1	0	0	17
01 KEMP	1-3	0-2	1-2	0-0-0	0	3	0	0	0	3	14
15 ALLEN	1-6	1-4	0-0	2-1-3	1	3	2	1	0	0	17
20 MACK	2-5	1-4	3-4	0-2-2	3	8	0	1	0	1	17
32 ROBINSON	0-2	0-2	0-0	1-0-1	3	0	0	0	0	0	7
TEAM				0-1-1							
Totals	**24-53**	**4-19**	**13-21**	**11-270-38**	**17**	**65**	**12**	**14**	**8**	**12**	**200**

FG	**1st Half: 13-28 46.4**	**2nd Half: 11-25 44.0**	**Game: 45.3**
3-Pt. FG	**1st Half: 2-10 20.0**	**2nd Half: 2-9 22.2**	**Game: 21.1**
FT	**1st Half: 7-11 63.6**	**2nd Half: 6-10 60.0**	**Game: 61.9**

MT (3-6)	FG	3FG	FT	REB	F	TP	A	T	B	S	MIN
05 Kanaskie *	1-8	0-2	2-2	1-6-7	0	4	2	4	0	4	32
11 Johnson *	1-4	1-4	0-0	0-3-3	2	3	3	5	0	0	36
23 Green *	2-8	1-3	3-4	1-2-3	3	8	1	2	0	0	22
31 Yates *	2-5	1-1	0-0	1-2-3	4	5	1	0	0	0	24
45 Hudson *	4-7	0-0	0-0	0-0-0	4	8	0	0	0	0	19
02 Gilchrest	1-3	1-3	0-0	0-0-0	1	3	0	1	0	0	13
21 Hair	1-7	0-1	6-6	1-2-3	4	8	3	1	0	0	28
22 Avery	1-3	0-1	0-0	0-0-0	0	2	1	2	0	1	16
24 Sain	0-1	0-0	0-0	0-2-2	1	0	0	4	0	1	4
54 Hethington	0-2	0-0	0-0	1-1-2	1	0	0	0	0	0	6
TEAM				4-3-7				1			
Totals	**13-48**	**4-15**	**11-12**	**9-21-30**	**20**	**41**	**11**	**20**	**0**	**6**	**200**

FG	**1st Half: 6-24 25.0**	**2nd Half: 7-24 29.2**	**Game: 27.1**
3-Pt. FG	**1st Half: 0-7 0.0**	**2nd Half: 4-8 50.0**	**Game: 26.7**
FT	**1st Half: 10-10 100.0**	**2nd Half: 1-2 50.0**	**Game: 91.7**

Score by Periods	1st	2nd	Total
Memphis	35	30	65
Middle Tennessee	22	19	41

Game 10 — Murphy Center (2,806)

FLORIDA INTERNATIONAL 63
MIDDLE TENNESSEE 72

Dec. 18, 2007 - Murfreesboro, Tenn.

FIU (3-6, 0-2)	FG	3FG	FT	REB	F	TP	A	T	B	S	MIN
00 Fuller *	3-5	1-2	1-2	0-1-1	1	8	0	2	0	1	14
01 White *	1-6	1-4	0-0	1-0-1	0	3	1	1	0	0	19
02 Galindo *	6-12	2-7	0-0	3-4-7	2	14	2	2	0	0	30
03 Russell *	2-3	0-0	0-0	0-1-1	2	4	2	2	0	2	15
31 Ndiaye *	1-2	0-0	0-0	0-2-2	3	2	1	1	2	0	13
05 James	2-2	2-2	2-2	0-0-0	4	8	2	3	0	1	27
11 Nsangou	1-7	0-1	0-0	2-0-2	0	2	4	1	0	1	21
13 Essola	1-2	0-0	0-0	0-0-0	1	2	0	0	0	0	11
30 Gacesa	0-2	0-1	0-0	1-5-6	0	0	1	0	0	0	22
32 Hicks	7-14	0-0	6-8	1-5-6	2	20	0	1	2	0	28
TEAM				0-4-4							
Totals	**24-55**	**6-17**	**9-12**	**8-22-30**	**15**	**63**	**13**	**13**	**4**	**5**	**200**

FG	**1st Half: 11-30 36.7**	**2nd Half: 13-25 52.0**	**Game: 43.6**
3-Pt. FG	**1st Half: 2-10 20.0**	**2nd Half: 4-7 57.1**	**Game: 35.3**
FT	**1st Half: 3-3 100.0**	**2nd Half: 6-9 66.7**	**Game: 75.0**

MT (4-6, 1-0)	FG	3FG	FT	REB	F	TP	A	T	B	S	MIN
05 Kanaskie *	3-9	1-6	2-2	0-6-6	4	9	2	4	0	1	37
11 Johnson *	0-2	0-1	0-0	1-3-4	2	0	7	1	0	1	30
23 Green *	4-9	2-3	1-2	3-2-5	1	11	4	2	1	0	33
31 Yates *	9-18	2-2	3-3	0-2-2	3	23	1	0	0	0	37
45 Hudson *	6-7	0-0	4-7	3-5-8	4	16	0	1	0	0	26
02 Gilchrest	0-1	0-1	0-0	0-0-0	0	0	1	0	0	0	2
21 Hair	2-3	1-1	0-0	1-1-2	1	5	0	2	0	1	16
22 Avery	0-1	0-1	0-0	0-0-0	0	0	0	0	0	0	5
24 Sain	3-5	2-2	0-0	0-1-1	0	8	1	1	0	1	14
TEAM				1-4-5							
Totals	**27-55**	**8-17**	**10-14**	**9-24-33**	**15**	**72**	**16**	**11**	**1**	**4**	**200**

FG	**1st Half: 17-31 54.8**	**2nd Half: 10-24 41.7**	**Game: 49.1**
3-Pt. FG	**1st Half: 3-9 33.3**	**2nd Half: 5-8 62.5**	**Game: 47.1**
FT	**1st Half: 3-3 100.0**	**2nd Half: 7-11 63.6**	**Game: 71.4**

Score by Periods	1st	2nd	Total
Florida International	27	36	63
Middle Tennessee	40	32	72

Game 11 — Mitchell Center (2,660)

MIDDLE TENNESSEE 61
SOUTH ALABAMA 75

Dec. 22, 2007 - Mobile, Ala.

MT (4-7, 1-1)	FG	3FG	FT	REB	F	TP	A	T	B	S	MIN
31 Yates *	5-7	0-1	3-4	0-1-1	3	13	4	1	1	2	26
45 Hudson *	4-5	0-0	0-2	1-2-3	3	8	0	1	3	2	26
05 Kanaskie *	2-6	0-3	2-3	0-1-1	3	6	4	0	0	2	29
11 Johnson *	3-7	1-2	3-4	1-2-3	4	10	2	3	1	1	33
23 Green *	4-10	0-2	1-1	0-1-1	4	9	1	1	0	0	27
02 Gilchrest	0-2	0-1	0-0	1-2-3	2	0	0	1	0	0	12
21 Hair	0-1	0-1	2-2	0-1-1	5	2	2	1	1	0	14
22 Avery	0-1	0-0	0-2	0-0-0	0	0	0	0	0	0	3
24 Sain	5-8	3-6	0-0	1-3-4	0	13	1	3	0	0	20
54 Hethington	0-1	0-0	0-2	1-1-2	2	0	0	0	1	0	10
TEAM				1-1-2							
Totals	**23-48**	**4-16**	**11-20**	**6-15-21**	**26**	**61**	**14**	**11**	**7**	**7**	**200**

FG	**1st Half: 9-28 32.1**	**2nd Half: 14-20 70.0**	**Game: 47.9**
3-Pt. FG	**1st Half: 2-11 18.2**	**2nd Half: 2-5 40.0**	**Game: 25.0**
FT	**1st Half: 0-4 0.0**	**2nd Half: 11-16 68.8**	**Game: 55.0**

USA (9-3, 2-0)	FG	3FG	FT	REB	F	TP	A	T	B	S	MIN
01 COLEMAN *	2-4	0-0	0-0	2-9-11	4	4	1	2	1	0	18
21 DAVIS *	5-8	0-0	10-11	5-4-9	2	20	1	2	2	0	32
22 FORD *	0-2	0-1	0-0	0-1-1	0	0	0	0	0	0	7
05 MERRITT *	1-4	1-3	4-4	0-1-1	2	7	7	4	0	2	35
10 BENNETT *	8-13	2-5	6-7	1-1-2	1	24	5	2	0	2	36
02 HAYLES	0-1	0-0	2-2	2-0-2	4	2	0	0	0	0	9
03 TILFORD	3-9	2-3	5-5	1-3-4	2	13	1	1	0	1	30
11 ROSS	0-0	0-0	0-0	0-0-0	0	0	0	0	0	0	3
33 TABET	0-0	0-0	1-4	0-2-2	2	1	0	0	1	0	7
54 DOUGLAS	2-5	0-0	0-1	1-2-3	4	4	0	2	0	0	23
TEAM				2-1-3							
Totals	**21-46**	**5-12**	**28-34**	**14-25-39**	**21**	**75**	**15**	**13**	**4**	**5**	**200**

FG	**1st Half: 9-18 50.0**	**2nd Half: 12-28 42.9**	**Game: 45.7**
3-Pt. FG	**1st Half: 3-6 50.0**	**2nd Half: 2-6 33.3**	**Game: 41.7**
FT	**1st Half: 9-14 64.3**	**2nd Half: 19-20 95.0**	**Game: 82.4**

Score by Periods	1st	2nd	Total
Middle Tennessee	20	41	61
South Alabama	30	45	75

Game 12 — Murphy Center (3,162)

AUSTIN PEAY 78
MIDDLE TENNESSEE 75

Dec. 29, 2007 - Murfreesboro, Tenn.

APSU (7-6)	FG	3FG	FT	REB	F	TP	A	T	B	S	MIN
02 REED *	4-5	0-0	9-10	2-2-4	3	17	2	3	1	0	35
15 LOCKETT *	0-2	0-0	6-8	2-2-4	3	6	2	1	0	1	19
20 WRIGHT *	4-13	2-6	6-6	0-1-1	2	16	4	1	0	3	40
24 DUNCAN *	2-3	1-1	4-4	1-4-5	4	9	1	0	0	0	20
32 BABINGTON *	3-9	3-9	0-0	1-2-3	1	9	0	2	0	0	27
03 BROWN	0-1	0-1	0-0	1-0-1	0	0	1	1	0	0	4
10 FIELDS	3-4	0-0	4-4	2-5-7	2	10	0	1	0	6	24
11 HARRIFORD	0-2	0-2	0-0	1-0-1	1	0	0	2	0	0	8
22 CHANNELS	4-10	1-5	2-4	0-2-2	4	11	0	0	0	0	23
TEAM				3-3-6							
Totals	**20-49**	**7-24**	**31-36**	**13-21-34**	**20**	**78**	**10**	**11**	**1**	**10**	**200**

FG	**1st Half: 12-29 41.4**	**2nd Half: 8-20 40.0**	**Game: 40.8**
3-Pt. FG	**1st Half: 5-16 31.3**	**2nd Half: 2-8 25.0**	**Game: 29.2**
FT	**1st Half: 6-6 100.0**	**2nd Half: 25-30 83.3**	**Game: 86.1**

MT (4-8)	FG	3FG	FT	REB	F	TP	A	T	B	S	MIN
05 Kanaskie *	2-4	1-3	2-3	0-1-1	4	7	5	4	0	0	35
11 Johnson *	3-6	1-3	0-0	0-0-0	2	7	0	1	0	2	18
23 Green *	5-7	4-5	10-13	1-2-3	3	24	2	0	0	1	33
31 Yates *	2-9	1-2	2-2	1-1-2	5	7	0	1	0	0	19
45 Hudson *	4-6	0-0	3-5	3-4-7	4	11	1	2	1	0	26
02 Gilchrest	2-4	0-1	0-0	0-1-1	1	4	0	1	0	1	10
21 Hair	0-1	0-1	0-0	0-3-3	2	0	0	4	2	0	14
22 Avery	2-3	0-0	1-2	2-4-6	1	5	0	0	0	0	19
24 Sain	4-8	2-5	0-2	1-1-2	2	10	2	1	0	2	26
TEAM				1-2-3							
Totals	**24-48**	**9-20**	**18-27**	**9-19-28**	**24**	**75**	**10**	**14**	**3**	**6**	**200**

FG	**1st Half: 13-23 56.5**	**2nd Half: 11-25 44.0**	**Game: 50.0**
3-Pt. FG	**1st Half: 5-9 55.6**	**2nd Half: 4-11 36.4**	**Game: 45.0**
FT	**1st Half: 6-9 66.7**	**2nd Half: 12-18 66.7**	**Game: 66.7**

Score by Periods	1st	2nd	Total
Austin Peay	35	43	78
Middle Tennessee	37	38	75

BOX SCORES

Game 13 ***Diddle Arena (4,186)***

MIDDLE TENNESSEE 51

WKU 62

Jan. 2, 2008 - Bowling Green, Ky.

MT (4-9, 1-2)	FG	3FG	FT	REB	F	TP	A	T	B	S	MIN
02 DOZIER *	5-11	0-1	1-2	1-6-7	2	11	2	0	5	6	25
03 DORSEY *	4-4	0-0	3-5	4-8-12	2	11	1	3	3	0	25
05 ANDERSON *	2-5	1-3	4-6	0-6-6	1	9	6	2	0	0	30
14 DOUGLAS-ROBERTS*	2-5	1-2	0-0	0-1-1	1	5	0	3	0	0	25
23 ROSE *	2-5	0-1	0-0	1-1-2	2	4	1	3	0	2	23
00 TAGGART	5-7	0-0	1-2	2-1-3	2	11	0	1	0	0	17
01 KEMP	1-3	0-2	1-2	0-0-0	0	3	0	0	0	3	14
15 ALLEN	1-6	1-4	0-0	2-1-3	1	3	2	1	0	0	17
20 MACK	2-5	1-4	3-4	0-2-2	3	8	0	1	0	1	17
32 ROBINSON	0-2	0-2	0-0	1-0-1	3	0	0	0	0	0	7
TEAM				0-1-1							
Totals	**24-53**	**4-19**	**13-21**	**11-270-38**	**17**	**65**	**12**	**14**	**8**	**12**	**200**
FG	**1st Half: 5-22 22.7**				**2nd Half: 12-31 38.7**					**Game: 32.1**	
3-Pt. FG	**1st Half: 2-7 28.6**				**2nd Half: 3-9 33.3**					**Game: 31.3**	
FT	**1st Half: 7-9 77.8**				**2nd Half: 5-5 100.0**					**Game: 85.7**	

WKU (10-4, 2-0)	FG	3FG	FT	REB	F	TP	A	T	B	S	MIN
05 Kanaskie *	1-8	0-2	2-2	1-6-7	0	4	2	4	0	4	32
11 Johnson *	1-4	1-4	0-0	0-3-3	2	3	3	5	0	0	36
23 Green *	2-8	1-3	3-4	1-2-3	3	8	1	2	0	0	22
31 Yates *	2-5	1-1	0-0	1-2-3	4	5	1	0	0	0	24
45 Hudson *	4-7	0-0	0-0	0-0-0	4	8	0	0	0	0	19
02 Gilchrest	1-3	1-3	0-0	0-0-0	1	3	0	1	0	0	13
21 Hair	1-7	0-1	6-6	1-2-3	4	8	3	1	0	0	28
22 Avery	1-3	0-1	0-0	0-0-0	0	2	1	2	0	1	16
24 Sain	0-1	0-0	0-0	0-2-2	1	0	0	4	0	1	4
54 Hethington	0-2	0-0	0-0	1-1-2	1	0	0	0	0	0	6
TEAM				4-3-7				1			
Totals	**13-48**	**4-15**	**11-12**	**9-21-30**	**20**	**41**	**11**	**20**	**0**	**6**	**200**
FG	**1st Half: 14-28 50.0**				**2nd Half: 10-25 40.0**					**Game: 45.3**	
3-Pt. FG	**1st Half: 3-7 42.9**				**2nd Half: 1-6 16.7**					**Game: 30.8**	
FT	**1st Half: 4-4 100.0**				**2nd Half: 6-8 75.0**					**Game: 83.3**	

Score by Periods	1st	2nd	Total
Middle Tennessee	19	32	51
WKU	35	27	62



2 Broderick Gilchrest

Season/Career Highs

POINTS
2007-08: 8, vs. Tenn. Wesleyan (11/23/07)
Career: Same

REBOUNDS
2007-08: 3, at South Alabama (12/22/07)
Career: Same

FG MADE
2007-08: 2, 3X (last 12/29/07)
Career: Same

FG ATTEMPTS
2007-08: 7, vs. Tenn. Wesleyan (11/23/07)
Career: Same

3-PT. FG MADE
2007-08: 2, vs. Tenn. Wesleyan (11/23/07)
Career: Same

3-PT. FG ATTEMPTS
2007-08: 6, vs. Tenn. Wesleyan (11/23/07)
Career: Same

FT MADE
2007-08: 2, 3X (last 11/26/07)
Career: Same

FT ATTEMPTS
2007-08: 2, 5X (last 12/1/07)
Career: Same

ASSISTS
2007-08: 4, vs. Tenn. Wesleyan (11/23/07)
Career: Same

STEALS
2007-08: 1, 5X (last 12/29/07)
Career: Same

MINUTES PLAYED
2007-08: 23, vs. Tenn. Wesleyan (11/23/07)
Career: Same

MISCELLANEOUS	CAREER
Double Figure Scoring Games	0
Double Figure Rebound Games	0
Double-Doubles	0
Games Led MT in Scoring	0
Games Led MT in Rebounding	0
Games With 20+ Points	0

2007-08 Game-by-Game

	DATE	GS	MIN	FG-A	3FG-A	FT-A	O-D-T	PF	A	TO	BLK	S	PTS
SAN JOSE STATE	11/15/07		6	0-0	0-0	1-2	0-1-1	1	1	0	0	0	1
LIPSCOMB	11/16/07		8	0-2	0-1	2-2	0-0-0	1	0	0	0	0	2
APPALACHIAN ST.	11/17/07		7	2-5	0-3	0-0	0-0-0	1	2	1	0	1	4
at Tennessee	11/20/07	*	19	1-4	0-2	0-0	0-0-0	4	0	1	0	1	2
TENN. WESLEYAN	11/23/07		23	2-7	2-6	2-2	0-0-0	2	4	2	0	0	8
at Belmont	11/26/07		9	0-3	0-2	2-2	0-1-1	2	0	2	1	0	2
at Houston	12/01/07		17	1-5	1-4	0-2	0-1-1	2	1	1	0	1	3
BELMONT	12/12/07		15	0-2	0-2	0-0	0-0-0	1	0	1	0	1	0
MEMPHIS	12/15/07		13	1-3	1-3	0-0	0-0-0	1	0	1	0	0	3
FIU	12/18/07		2	0-1	0-1	0-0	0-0-0	0	1	0	0	0	0
at South Alabama	12/22/07		12	0-2	0-1	0-0	1-2-3	2	0	1	0	0	0
AUSTIN PEAY	12/29/07		10	2-4	0-1	0-0	0-1-1	1	0	1	0	1	4
at WKU	01/02/08		4	0-0	0-0	0-0	0-0-0	0	0	0	0	0	0
Totals		1	145	9-38	4-26	7-10	1-6-7	18	9	11	1	5	29

Made Blue Raider debut in opener vs. San Jose State (11/15/07) ... Has played in all 13 games and scored in nine ... Made first start at Tennessee (11/20/07) ... Scored career-high eight points vs. Tennessee Wesleyan (11/23/07) ... Had career-best three rebounds at South Alabama (12/22/07)... Tied career high for field goals made with two against Austin Peay (12/29/07).

Year	GP-GS	Min	Avg	FG-A	Pct	3FG-A	Pct	FT-A	Pct	Off-Def-Tot	Avg	PF-FO	A	TO	Blk	Stl	Pts	Avg
2007-08	13-1	145	11.2	9-38	.237	4-26	.154	7-10	.700	1-6-7	0.5	18-0	9	11	1	5	29	2.2

4 Calvin O'Neil

2007-08 Game-by-Game

	DATE	GS	MIN	FG-A	3FG-A	FT-A	O-D-T	PF	A	TO	BLK	S	PTS
vs. SAN JOSE ST.	11/15/07	*	16	2-4	0-0	6-8	4-0-4	2	0	0	0	1	10
Totals		1	16	2-4	0-0	6-8	4-0-4	2	0	0	0	1	10

Suffered season-ending knee injury early in second half of opener against San Jose State ... Will redshirt in 2007-08 and have two years of eligibility remaining.

Season/Career Highs

POINTS
2007-08: 10, vs. San Jose St. (11/15/07)
Career: 21, at Troy (2/28/07)

REBOUNDS
2007-08: 4, vs. San Jose St. (11/15/07)
Career: 8, 2X (last 11/20/06)

FG MADE
2007-08: 2, vs. San Jose St. (11/15/07)
Career: 6, 3X (last 2/28/07)

FG ATTEMPTS
2007-08: 4, vs. San Jose St. (11/15/07)
Career: 11, at Troy (2/28/07)

3-PT. FG MADE
2007-08: 0
Career: 2, 2X (last 1/27/07)

3-PT. FG ATTEMPTS
2007-08: 0
Career: 5, vs. Troy (1/6/07)

FT MADE
2007-08: 6, vs. San Jose St. (11/15/07)
Career: 8, at Troy (2/28/07)

FT ATTEMPTS
2007-08: 8, vs. San Jose St. (11/15/07)
Career: 8, at Troy (2/28/07)

ASSISTS
2007-08: 0
Career: 6, 2X (last 2/22/07)

STEALS
2007-08: 1, vs. San Jose St. (11/15/07)
Career: 3, 2X (last 2/11/06)

MINUTES PLAYED
2007-08: 16, vs. San Jose St. (11/15/07)
Career: 40, at New Orleans (1/13/07)

MISCELLANEOUS	CAREER
Double Figure Scoring Games	10
Double Figure Rebound Games	0
Double-Doubles	0
Games Led MT in Scoring	3
Games Led MT in Rebounding	4
Games With 20+ Points	0

Year	GP-GS	Min	Avg	FG-A	Pct	3FG-A	Pct	FT-A	Pct	Off-Def-Tot	Avg	PF-FO	A	TO	Blk	Stl	Pts	Avg
2005-06	21-1	217	10.3	15-50	.300	3-13	.231	11-18	.611	11-23-34	1.6	17-0	11	14	1	13	44	2.1
2006-07	32-23	913	28.5	77-187	.412	10-41	.244	47-62	.758	19-77-96	3.0	70-3	55	50	5	19	211	6.6
2007-08	1-1	16	16.0	2-4	.500	0-0	.000	6-8	.750	4-0-4	4.0	2-0	0	0	0	0	10	10.0
TOTAL	**54-25**	**1146**	**21.2**	**94-241**	**.390**	**13-54**	**.241**	**64-88**	**.727**	**34-100-134**	**2.5**	**89-3**	**66**	**64**	**6**	**32**	**265**	**4.9**

5 Kevin Kanaskie

2007-08 Game-by-Game

	DATE	GS	MIN	FG-A	3FG-A	FT-A	O-D-T	PF	A	TO	BLK	S	PTS
SAN JOSE STATE	11/15/07	*	35	2-9	1-4	6-7	0-4-4	3	2	2	0	2	11
LIPSCOMB	11/16/07	*	36	2-8	1-3	8-10	0-4-4	2	6	3	0	0	13
APPALACHIAN ST.	11/17/07	*	32	3-10	2-5	6-7	1-1-2	1	5	1	0	1	14
at Tennessee	11/20/07	*	30	3-10	1-4	2-2	0-6-6	3	2	4	0	0	9
TENN. WESLEYAN	11/23/07	*	31	3-7	0-2	0-2	0-6-6	3	7	4	0	4	6
at Belmont	11/26/07	*	32	5-8	4-7	0-1	0-1-1	2	4	1	0	0	14
at Houston	12/01/07	*	39	3-8	2-5	0-0	1-5-6	2	4	4	0	0	8
BELMONT	12/12/07		31	2-8	1-4	11-13	2-4-6	0	4	3	0	2	16
MEMPHIS	12/15/07	*	32	1-8	0-2	2-2	1-6-7	0	2	4	0	4	4
FIU	12/18/07	*	37	3-9	1-6	2-2	0-6-6	4	2	4	0	1	9
at South Alabama	12/22/07	*	29	2-6	0-3	2-3	0-1-1	3	4	0	0	2	6
AUSTIN PEAY	12/29/07	*	35	2-4	1-3	2-3	0-1-1	4	5	4	0	0	7
at WKU	01/02/08	*	38	2-9	2-5	2-2	1-3-4	2	1	3	0	0	8
Totals		12	437	33-104	16-53	43-54	6-48-54	29	48	37	0	16	125

Season/Career Highs

POINTS
2007-08: 16, vs. Belmont (12/12/07)
Career: 26, at Troy (2/22/07)

REBOUNDS
2007-08: 7, vs. Memphis (12/15/07)
Career: 8, 3X (last 3/05/07)

FG MADE
2007-08: 5, at Belmont (11/26/07)
Career: 10, at Troy (2/22/07)

FG ATTEMPTS
2007-08: 7, at Belmont (11/26/07)
Career: 20, at Troy (2/22/07)

3-PT. FG MADE
2007-08: 4, at Belmont (11/26/07)
Career: 5, 3X (last 2/22/07)

3-PT. FG ATTEMPTS
2007-08: 7, at Belmont (11/26/07)
Career: 11, 2X (last 2/22/07)

FT MADE
2007-08: 11, vs. Belmont (12/12/07)
Career: Same

FT ATTEMPTS
2007-08: 13, vs. Belmont (12/12/07)
Career: Same

ASSISTS
2007-08: 7, vs. Tenn. Wesleyan (11/23/07)
Career: 13, vs. UL-Lafayette (1/27/07)

STEALS
2007-08: 4, 2X (last 12/15/07)
Career: 4, 3X (last 12/15/07)

MINUTES PLAYED
2007-08: 39, at Houston (12/01/07)
Career: 44, vs. South Alabama (3/4/07)

MISCELLANEOUS	CAREER
Double Figure Scoring Games	27
Double Figure Rebound Games	0
Double-Doubles	2
Games Led MT in Scoring	16
Games Led MT in Rebounding	8
Games With 20+ Points	2

Preseason All-Sun Belt selection ... Father, Kurt, is associate head coach at Penn State ... Had streak of 50 consecutive starts snapped vs. Belmont (12/12) when he wasn't expected to play after sustaining a hip flexor injury earlier in the week during practice. Came off bench and sparked comeback win vs. Belmont with season-high 16 points and six rebounds in 31 minutes ... Connected on career-best 11 of 13 free throw attempts vs.Belmont (12/12) ... Career .795 free throw percentage is 10th on the career list ... Shooting 83 percent (19-of-23) from free-throw line over the last five games ... Scored 575th career point against Houston and currently has 625 points ... 100 3-pointers are 10th most all-time at Middle Tennessee ... Led team with five assists vs. Austin Peay (12/29/07) to give him 306 helpers and move past Pancakes Perry (303) into seventh on the career list. Currently has 307 career assists ... Led team in scoring for 16th time at Tennessee ... Playmaker has led team in assists eight times in 13 games ... Has scored double figures five times this season and 27 times in career ... Has hit at least one 3-pointer in 31 of last 34 games dating to last season ... Tied career high with four steals vs. Memphis (12/15/07) .... Pulled season high seven rebounds vs. Memphis.

Year	GP-GS	Min	Avg	FG-A	Pct	3FG-A	Pct	FT-A	Pct	Off-Def-Tot	Avg	PF-FO	A	TO	Blk	Stl	Pts	Avg
2005-06	28-11	618	22.1	27-84	.321	17-52	.327	39-45	.867	9-55-64	2.3	37-0	74	36	0	26	110	3. 9
2006-07	32-32	1184	37.0	114-308	.370	67-186	.360	95-123	.772	13-107-120	3.8	92-2	185	96	4	31	390	12.2
2007-08	13-12	437	33.6	33-104	.317	16-53	.302	43-54	.796	6-48-54	4.2	29-0	48	37	0	16	125	9.6
TOTAL	**73-55**	**2239**	**30.7**	**174-496**	**.351**	**100-291**	**.344**	**177-222**	**.797**	**28-210-238**	**3.3**	**158-2**	**307**	**169**	**4**	**73**	**625**	**8.6**



11 Nigel Johnson

2007-08 Game-by-Game

	DATE	GS	MIN	FG-A	3FG-A	FT-A	O-D-T	PF	A	TO	BLK	S	PTS
SAN JOSE STATE	11/15/07	*	35	4-11	2-4	0-0	0-1-1	3	5	1	0	0	10
LIPSCOMB	11/16/07	*	34	1-2	1-2	2-2	0-4-4	5	2	1	0	0	5
APPALACHIAN ST.	11/17/07	*	36	3-10	0-3	0-0	1-0-1	3	5	3	0	1	6
at Tennessee	11/20/07	*	28	3-6	1-2	0-1	0-0-0	4	2	2	0	1	7
TENN. WESLEYAN	11/23/07	*	26	4-5	2-3	0-0	0-5-5	1	5	2	0	2	10
at Belmont	11/26/07	*	33	2-5	0-2	0-0	0-1-1	5	3	2	0	1	4
at Houston	12/01/07	*	27	2-8	1-3	2-2	1-1-2	2	2	3	0	0	7
BELMONT	12/12/07	*	38	3-10	1-4	2-2	0-7-7	3	6	3	0	1	9
MEMPHIS	12/15/07	*	36	1-4	1-4	0-0	0-3-3	2	3	5	0	0	3
FIU	12/18/07	*	30	0-2	0-1	0-0	1-3-4	2	7	1	0	1	0
at South Alabama	12/22/07	*	33	3-7	1-2	3-4	1-2-3	4	2	3	1	1	10
AUSTIN PEAY	12/29/07	*	18	3-6	1-3	0-0	0-0-0	2	0	1	0	2	7
at WKU	01/02/08	*	30	4-6	2-2	0-0	2-1-3	4	1	2	0	2	10
Totals		13	404	33-82	13-35	9-11	6-28-34	40	43	29	1	12	88

Season/Career Highs

POINTS
2007-08: 10, 4X (last 1/2/08)
Career: 14, vs. Western Kentucky (12/28/06)

REBOUNDS
2007-08: 7, vs. Belmont (12/12/07)
Career: 7, 5X (last (12/12/07)

FG MADE
2007-08: 4, 3X (last 1/2/08)
Career: 4, 7X (last 1/2/08)

FG ATTEMPTS
2007-08: 11, vs. San Jose State (11/15/07)
Career: 11, 3X (last 11/15/07)

3-PT. FG MADE
2007-08: 2, 3X (last 1/2/08)
Career: 3, vs. Fla. Atlantic (2/24/07)

3-PT. FG ATTEMPTS
2007-08: 4, 3X (last 12/15/07)
Career: 7, 3X (last 1/06/07)

FT MADE
2007-08: 3, at South Alabama (12/22/07)
Career: 9, vs. Western Kentucky (12/28/06)

FT ATTEMPTS
2007-08: 4, at South Alabama (12/22/07)
Career: 10, vs. Western Kentucky (12/28/06)

ASSISTS
2007-08: 7, vs. Fla. International (12/18/07)
Career: Same

STEALS
2007-08: 2, 3X (last 1/2/08)
Career: 5, vs. Toledo (11/18/06)

MINUTES PLAYED
2007-08: 38, vs. Belmont (12/12/07)
Career: 40, 2X (last 2/28/07)

MISCELLANEOUS	CAREER
Double Figure Scoring Games	12
Double Figure Rebound Games	0
Double-Doubles	0
Games Led MT in Scoring	0
Games Led MT in Rebounding	2
Games With 20+ Points	0

Ninth in the Sun Belt in assists ... Has seen action in all 13 games and has scored in 12 ... Only player on roster to start in all 13 games ... Tied career high with seven rebounds in win vs. Belmont (12/12) ... Had career high seven assists with just one turnover in win vs. Florida International (12/18/07) ... Scored season high 10 points at WKU (1/2/08) and tied career with four field goals made ... Played season-high 38 minutes vs. Belmont (12/12) ... Tied season high with two steals vs. Austin Peay (12/29/07) ... Averaging 31.1 minutes per game and has played 33-plus minutes in seven contests.

Year	GP-GS	Min	Avg	FG-A	Pct	3FG-A	Pct	FT-A	Pct	Off-Def-Tot	Avg	PF-FO	A	TO	Blk	Stl	Pts	Avg
2006-07	32-19	877	27.4	67-199	.337	29-94	.309	56-67	.836	8-88-96	3.0	88-5	77	75	2	32	219	6.8
2007-08	13-13	404	31.1	33-82	.402	13-35	.371	9-11	.818	6-28-34	2.6	40-2	43	29	1	12	88	6.8
TOTAL	**45-32**	**1281**	**28.5**	**100-281**	**.356**	**42-129**	**.326**	**65-78**	**.833**	**14-116-130**	**2.9**	**128-7**	**120**	**104**	**3**	**44**	**307**	**6.8**

21 Dino Hair

2007-08 Game-by-Game

	DATE	GS	MIN	FG-A	3FG-A	FT-A	O-D-T	PF	A	TO	BLK	S	PTS
SAN JOSE STATE	11/15/07		6	0-3	0-0	0-0	0-0-0	2	0	1	0	1	0
LIPSCOMB	11/16/07		10	1-2	0-0	2-2	1-2-3	5	0	0	1	0	4
APPALACHIAN ST.	11/17/07		20	4-7	0-2	2-2	1-2-3	4	2	3	0	0	10
at Tennessee	11/20/07	*	11	0-1	0-0	2-4	0-2-2	1	0	3	0	1	2
TENN. WESLEYAN	11/23/07		15	3-7	0-3	0-0	0-1-1	1	0	0	1	1	6
at Belmont	11/26/07		11	0-3	0-0	1-2	1-0-1	2	0	1	0	0	1
at Houston	12/01/07		6	0-1	0-0	0-0	0-0-0	5	0	0	0	1	0
BELMONT	12/12/07		22	2-4	1-1	3-3	2-1-3	0	2	1	1	0	8
MEMPHIS	12/15/07		28	1-7	0-1	6-6	1-2-3	4	3	1	0	0	8
FIU	12/18/07		16	2-3	1-1	0-0	1-1-2	1	0	2	0	1	5
at South Alabama	12/22/07		14	0-1	0-1	2-2	0-1-1	5	2	1	1	0	2
AUSTIN PEAY	12/29/07		14	0-1	0-1	0-0	0-3-3	2	0	4	2	0	0
at WKU	01/02/08		3	0-0	0-0	0-0	0-0-0	0	0	0	0	1	0
Totals		1	176	13-40	2-10	18-21	7-15-22	32	9	17	6	6	46

Season/Career Highs

POINTS
2007-08: 10, vs. Appalachian State (11/17/07)
Career: 10, 4X (last 11/17/07)

REBOUNDS
2007-08: 3, 3X (last 12/12/07)
Career: 4, vs. Denver (2/2/07)

FG MADE
2007-08: 4, vs. Applachian State (11/17/07)
Career: Same

FG ATTEMPTS
2007-08: 7, 3X (last 12/15/07)
Career: Same

3-PT. FG MADE
2007-08: 1, 2X (last 12/18/07)
Career: 2, at Troy (2/22/07)

3-PT. FG ATTEMPTS
2007-08: 3, vs. Tenn. Wesleyan (11/23/07)
Career: 3, vs. Tenn. Wesleyan (11/23/07)

FT MADE
2007-08: 6, vs. Memphis (12/15/07)
Career: Same

FT ATTEMPTS
2007-08: 6, vs. Memphis (12/15/07)
Career: Same

ASSISTS
2007-08: 3, vs. Memphis (12/15/07)
Career: Same

STEALS
2007-08: 1, 5X (last 12/18/07)
Career: 1, 8X (last 12/18/07)

MINUTES PLAYED
2007-08: 28, vs. Memphis (12/15/07)
Career: Same

MISCELLANEOUS	CAREER
Double Figure Scoring Games	1
Double Figure Rebound Games	0
Double-Doubles	0
Games Led MT in Scoring	1
Games Led MT in Rebounding	0
Games With 20+ Points	0

Played best all-around game of the season in win vs. Belmont (12/12) ... Played career high 28 minutes vs. No. 2 Memphis and had career-best three steals and set career highs for free throws made (6) and attempted (6) ... Has connected on 11 straight free throws and shooting 86 percent from the line ... Established career high with 10 points vs. Appalachian State ... Career-high two blocked shots vs. Austin Peay (12/29/07) ... Has appeared in all 12 games.

Year	GP-GS	Min	Avg	FG-A	Pct	3FG-A	Pct	FT-A	Pct	Off-Def-Tot	Avg	PF-FO	A	TO	Blk	Stl	Pts	Avg
2006-07	26-1	140	5.4	18-41	.439	3-7	.429	10-16	.625	8-16-24	0.9	35-0	3	9	4	3	49	1.9
2007-08	13-1	176	13.5	13-40	.325	2-10	.200	18-21	.857	7-15-22	1.7	32-3	9	17	6	6	46	3.5
TOTAL	**39-2**	**316**	**8.1**	**31-81**	**.383**	**5-17**	**.294**	**28-37**	**.757**	**15-31-46**	**1.2**	**67-3**	**12**	**26**	**10**	**9**	**95**	**2.4**



22 Darren Avery

Season/Career Highs

POINTS
2007-08: 8, vs. Tenn. Wesleyan (11/23/07)
Career: 15, at ULM (2/8/07)

REBOUNDS
2007-08: 6, vs. Austin Peay (12/29/07)
Career: Same

FG MADE
2007-08: 3, 2X (last 11/23/07)
Career: 4, at ULM (2/8/07)

FG ATTEMPTS
2007-08: 5, 4X (last 1/02/08)
Career: 5, 4X (last 1/02/08)

3-PT. FG MADE
2007-08: 2, at Houston (12/01/07)
Career: 3, 2X (last 2/08/07)

3-PT. FG ATTEMPTS
2007-08: 3, at Belmont (11/26/07)
Career: 4, 2X (last 2/08/07)

FT MADE
2007-08: 2, 6X (last 1/2/08)
Career: 4, at ULM (2/08/07)

FT ATTEMPTS
2007-08: 8, vs. Lipscomb (11/16/07)
Career: Same

ASSISTS
2007-08: 1, 5X (last 1/2/08)
Career: 3, vs. Fla. International (2/15/07)

STEALS
2007-08: 3, at Belmont (11/26/07)
Career: Same

MINUTES PLAYED
2007-08: 22, at WKU (1/2/08)
Career: 28, at ULM (2/8/07)

MISCELLANEOUS	CAREER
Double Figure Scoring Games	1
Double Figure Rebound Games	0
Double-Doubles	0
Games Led MT in Scoring	0
Games Led MT in Rebounding	0
Games With 20+ Points	0

2007-08 Game-by-Game

	DATE	GS	MIN	FG-A	3FG-A	FT-A	O-D-T	PF	A	TO	BLK	S	PTS
SAN JOSE STATE	11/15/07		10	1-2	0-0	2-2	1-2-3	3	0	2	0	0	4
LIPSCOMB	11/16/07		16	1-2	0-1	2-8	0-1-1	0	1	1	0	0	4
APPALACHIAN ST.	11/17/07		17	3-5	0-0	1-1	1-2-3	3	0	3	0	1	7
at Tennessee	11/20/07		14	0-3	0-2	2-2	0-0-0	0	0	4	0	0	2
TENN. WESLEYAN	11/23/07		17	3-5	0-1	2-3	1-2-3	2	0	1	0	1	8
at Belmont	11/26/07		19	1-5	0-3	2-2	1-0-1	2	0	1	0	3	4
at Houston	12/01/07		13	2-2	2-2	0-0	1-0-1	1	1	1	0	0	6
BELMONT	12/12/07	*	9	0-1	0-0	0-0	0-0-0	1	1	1	0	0	0
MEMPHIS	12/15/07		16	1-3	0-1	0-0	0-0-0	0	1	2	0	1	2
FIU	12/18/07		5	0-1	0-1	0-0	0-0-0	0	0	0	0	0	0
at South Alabama	12/22/07		3	0-1	0-0	0-2	0-0-0	0	0	0	0	0	0
AUSTIN PEAY	12/29/07		19	2-3	0-0	1-2	2-4-6	1	0	0	0	0	5
at WKU	01/02/08	*	22	0-5	0-3	2-2	1-1-2	0	1	1	0	0	2
Totals		2	180	14-38	2-14	14-24	8-12-20	13	5	17	0	6	44

Collected first start of season against Belmont (12/12) ... Pulled career-high six rebounds vs. Austin Peay (12/29/07) and also tied season high with 19 minutes played vs. Austin Peay ... Has played in all 13 games and scored in 10 contests, including season-high eight points against Tennessee Wesleyan (11/23/07) ... Was 2-of-2 from 3-point range at Houston after misfiring on first nine attempts beyond the arc this season ... Played season-high 22 minutes at WKU.

Year	GP-GS	Min	Avg	FG-A	Pct	3FG-A	Pct	FT-A	Pct	Off-Def-Tot	Avg	PF-FO	A	TO	Blk	Stl	Pts	Avg
2006-07	30-8	360	12.0	25-64	.391	15-31	.484	5-10	.500	3-28-31	1.0	41-0	13	23	1	6	70	2.3
2007-08	13-2	180	13.8	14-38	.368	2-14	.143	14-24	.583	8-12-20	1.5	13-0	5	17	0	6	44	3.4
TOTAL	**43-10**	**540**	**12.6**	**39-102**	**.382**	**17-45**	**.378**	**19-34**	**.559**	**11-40-51**	**1.2**	**54-0**	**18**	**40**	**1**	**12**	**114**	**2.7**



23 Demetrius Green

2007-08 Game-by-Game

	DATE	GS	MIN	FG-A	3FG-A	FT-A	O-D-T	PF	A	TO	BLK	S	PTS
SAN JOSE STATE	11/15/07		19	6-6	2-2	3-4	2-4-6	3	0	4	0	1	17
LIPSCOMB	11/16/07	*	24	3-5	1-2	0-0	0-3-3	3	1	4	0	1	7
APPALACHIAN ST.	11/17/07	*	28	2-6	0-1	2-2	1-4-5	1	0	0	0	0	6
at Tennessee	11/20/07		24	0-2	0-0	2-4	0-3-3	4	1	7	0	0	2
TENN. WESLEYAN	11/23/07	*	23	8-12	2-4	2-2	1-4-5	3	2	2	0	1	20
at Belmont	11/26/07	*	35	4-8	2-4	2-2	2-0-2	0	2	3	0	0	12
at Houston	12/1/07	*	34	3-7	1-4	4-6	1-7-8	1	4	0	1	1	11
BELMONT	12/12/07	*	35	2-9	0-3	6-6	2-4-6	0	2	2	0	2	10
MEMPHIS	12/15/07	*	22	2-8	1-3	3-4	1-2-3	3	1	2	0	0	8
FIU	12/18/07	*	33	4-9	2-3	1-2	3-2-5	1	4	2	1	0	11
at South Alabama	12/22/07	*	27	4-10	0-2	1-1	0-1-1	4	1	1	0	0	9
AUSTIN PEAY	12/29/07	*	33	5-7	4-5	10-13	1-2-3	3	2	0	0	1	24
at WKU	01/02/08		27	4-10	1-4	2-3	0-3-3	1	1	2	0	0	11
Totals		10	364	47-99	16-37	38-49	14-39-53	27	21	29	2	7	148

Season/Career Highs

POINTS
2007-08: 24, vs. Austin Peay (12/29/07)
Career: Same

REBOUNDS
2007-08: 8, at Houston (12/01/07)
Career: Same

FG MADE
2007-08: 8, vs. Tenn. Wesleyan (11/23/07)
Career: Same

FG ATTEMPTS
2007-08: 12, vs. Tenn. Wesleyan (11/23/07)
Career: Same

3-PT. FG MADE
2007-08: 4, vs. Austin Peay (12/29/07)
Career: Same

3-PT. FG ATTEMPTS
2007-08: 5, vs. Austin Peay (12/29/07)
Career: Same

FT MADE
2007-08: 10, vs. Austin Peay (12/29/07)
Career: Same

FT ATTEMPTS
2007-08: 13, vs. Austin Peay (12/29/07)
Career: Same

ASSISTS
2007-08: 4, 2X (last 12/18/07)
Career: Same

STEALS
2007-08: 2, vs. Belmont (last 12/12/07)
Career: Same

MINUTES PLAYED
2007-08: 35, 2X (last 12/12/07)
Career: Same

MISCELLANEOUS	CAREER
Double Figure Scoring Games	8
Double Figure Rebound Games	0
Double-Doubles	0
Games Led MT in Scoring	4
Games Led MT in Rebounding	2
Games With 20+ Points	2

Sat out 2006-07 season after transferring from Dayton Beach Community College ... Finished runner-up to Tennessee's Chris Lofton for Mr. Basketball in Kentucky ... Was 6-for-6 from the field and scored 17 points against San Jose State in Blue Raider debut ... Converted the first eight field goals attempted as a Blue Raider ... Set career high with 24 points vs. Austin Peay (12/29/07) and led team in scoring for fourth time ... Also set career highs for 3-point field goals made (4), attempted (5), as well as free throws made (10) and attempted (13) vs. Austin Peay ... Has scored double figures in eight games ... Enjoyed strong all-around game at Houston with 11 points and career-high eight rebounds, along with career-best four assists and no turnovers ... Had a strong performance in his first Sun Belt game vs. Florida International with 11 points, four assists and five rebounds ... Six-of-six from the free-throw line and career-high two steals against Belmont (12/12) ... Averaging 12.6 points per game over the last five games, and shooting 47 percent (8-of-17) from 3-point range during this same span.

Year	GP-GS	Min	Avg	FG-A	Pct	3FG-A	Pct	FT-A	Pct	Off-Def-Tot	Avg	PF-FO	A	TO	Blk	Stl	Pts	Avg
2007-08	13-10	364	28.0	47-99	.475	16-37	.432	38-49	.776	14-39-53	4.1	27-0	21	29	2	7	148	11.4



24 Josh Sain

2007-08 Game-by-Game

	DATE	GS	MIN	FG-A	3FG-A	FT-A	O-D-T	PF	A	TO	BLK	S	PTS
LIPSCOMB	11/16/07		13	3-7	2-4	1-2	0-3-3	1	1	2	0	1	9
APPALACHIAN ST.	11/17/07		9	4-10	3-7	0-1	3-0-3	2	0	0	0	0	11
at Tennessee	11/20/07		10	1-6	0-2	0-0	0-0-0	1	0	1	0	2	2
BELMONT	12/12/07		11	3-5	1-2	0-0	0-3-3	0	3	0	0	0	7
MEMPHIS	12/15/07		4	0-1	0-0	0-0	0-2-2	1	0	4	0	1	0
FIU	12/18/07		14	3-5	2-2	0-0	0-1-1	0	1	1	0	1	8
at South Alabama	12/22/07		20	5-8	3-6	0-0	1-3-4	0	1	3	0	0	13
AUSTIN PEAY	12/29/07		26	4-8	2-5	0-2	1-1-2	2	2	1	0	2	10
at WKU	01/02/08		2	0-2	0-1	0-0	0-0-0	0	0	0	0	0	0
Totals		0	109	23-52	13-29	1-5	5-13-18	7	8	12	0	7	60

Season/Career Highs

POINTS
2007-08: 13, at South Alabama (12/22/07)
Career: Same

REBOUNDS
2007-08: 4, at South Alabama (12/22/07)
Career: Same

FG MADE
2007-08: 5, at South Alabama (12/22/07)
Career: Same

FG ATTEMPTS
2007-08: 10, vs. Appalachian State (11/17/07)
Career: Same

3-PT. FG MADE
2007-08: 3, 2X (last 12/22/07)
Career: Same

3-PT. FG ATTEMPTS
2007-08: 7, vs. Appalachian State (11/17/07)
Career: Same

FT MADE
2007-08: 1, vs. Lipscomb (11/16/07)
Career: Same

FT ATTEMPTS
2007-08: 2, 2X (last 12/29/07)
Career: Same

ASSISTS
2007-08: 3, vs. Belmont (12/12/07)
Career: Same

STEALS
2007-08: 2, at Tennessee (11/20/07)
Career: Same

MINUTES PLAYED
2007-08: 26, vs. Austin Peay (12/29/07)
Career: Same

MISCELLANEOUS	CAREER
Double Figure Scoring Games	3
Double Figure Rebound Games	0
Double-Doubles	0
Games Led MT in Scoring	1
Games Led MT in Rebounding	1
Games With 20+ Points	0

Scored double figures in consecutive games for first time in career with 10 vs. Austin Peay, after scoring career high 13 at South Alabama in previous game ... Has been Middle Tennessee's top reserve ... Shooting 50 percent (7-14) from 3-point range over the last five games ... Made Blue Raider debut with nine points in win vs. Lipscomb in the second game of the season ... Scored career-high 13 points at South Alabama (12/22/07), and established career high with four rebounds at South Alabama (12/22/07) ... Played career high 26 minutes vs. Austin Peay (12/29/07) and is averaging 20 minutes per game over the last three contests ... Has seen minutes increase in each of last three games (Florida International, South Alabama, Austin Peay) ... Led team in scoring and rebounding for first time vs. South Alabama (12/22/07) ... Scored nine points in the final 2:05 to lead a comeback bid against Appalachian State ... Returned from three-game suspension to score seven points, pull three rebounds and added three assists in 11 minutes against Belmont (12/12/07).

Year	GP-GS	Min	Avg	FG-A	Pct	3FG-A	Pct	FT-A	Pct	Off-Def-Tot	Avg	PF-FO	A	TO	Blk	Stl	Pts	Avg
2007-08	9-0	109	12.1	23-52	.442	13-29	.448	1-5	.200	5-13-18	2.0	7-0	8	12	0	7	60	6.7



31 Desmond Yates

2007-08 Game-by-Game

	DATE	GS	MIN	FG-A	3FG-A	FT-A	O-D-T	PF	A	TO	BLK	S	PTS
SAN JOSE STATE	11/15/07	*	38	6-11	1-2	3-6	0-4-4	2	1	2	2	2	16
LIPSCOMB	11/16/07	*	26	5-8	1-1	0-0	1-2-3	5	0	0	1	0	11
APPALACHIAN ST.	11/17/07	*	18	3-5	0-0	0-0	0-1-1	5	0	0	0	1	6
at Tennessee	11/20/07		31	1-3	0-0	2-2	1-5-6	4	1	4	0	0	4
TENN. WESLEYAN	11/23/07	*	25	6-10	0-1	2-2	3-2-5	2	0	0	0	2	14
at Belmont	11/26/07	*	21	3-9	0-1	0-0	3-4-7	4	1	2	1	1	6
at Houston	12/01/07	*	29	9-12	0-1	3-3	1-3-4	4	1	5	0	0	21
BELMONT	12/12/07	*	31	7-10	2-2	4-4	1-1-2	2	1	2	1	0	20
MEMPHIS	12/15/07	*	24	2-5	1-1	0-0	1-2-3	4	1	0	0	0	5
FIU	12/18/07	*	37	9-18	2-2	3-3	0-2-2	3	1	0	0	0	23
at South Alabama	12/22/07	*	26	5-7	0-1	3-4	0-1-1	3	4	1	1	2	13
AUSTIN PEAY	12/29/07	*	19	2-9	1-2	2-2	1-1-2	5	0	1	0	0	7
at WKU	01/02/08	*	38	5-11	0-1	6-7	2-3-5	3	2	3	1	0	16
Totals		12	363	63-118	8-15	28-33	14-31-45	46	13	20	7	8	162

Season/Career Highs

POINTS
2007-08: 23, 2X (last 12/18/07)
Career: 23, 3X (last 12/18/07)

REBOUNDS
2007-08: 7, at Belmont (11/26/07)
Career: 7, 2X (last 11/26/07)

FG MADE
2007-08: 9, 2X (last 12/18/07)
Career: 9, 4X (last 12/18/07)

FG ATTEMPTS
2007-08: 18, vs. Fla. International (12/18/07)
Career: Same

3-PT. FG MADE
2007-08: 2, 2X (last 12/18/07)
Career: 4, vs. Arkansas State (1/17/07)

3-PT. FG ATTEMPTS
2007-08: 2, 4X (last 12/29/07)
Career: 5, 2X (last 1/17/07)

FT MADE
2007-08: 6, at WKU (1/2/08)
Career: 15, at New Orleans (1/13/07)

FT ATTEMPTS
2007-08: 7, at WKU (1/2/08)
Career: 16, at New Orleans (1/13/07)

ASSISTS
2007-08: 4, at South Alabama (12/22/07)
Career: Same

STEALS
2007-08: 2, 3X (last 12/22/07)
Career: 2, 4X (last 12/22/07)

MINUTES PLAYED
2007-08: 38, 2X (last 1/2/08)
Career: Same

MISCELLANEOUS	CAREER
Double Figure Scoring Games	27
Double Figure Rebound Games	0
Double-Doubles	0
Games Led MT in Scoring	15
Games Led MT in Rebounding	5
Games With 20+ Points	7

Went over the 500 point mark in his 45th career game with 16 points at Western Kentucky (1/2/08) for his 27th career double figure scoring game ... Ranks 16th in the Sun Belt in scoring (12.5), sixth in field goal percentage (.534), and fourth in free throw percentage (.848) ... Leads the team in scoring with 12.5 points per game ... Has been at best over the last five games, shooting 57 percent (4-7) from 3-point range, 88 percent (14-16) from the free-throw line and averaging 12.8 points during this five-game stretch ... Tied career high with 23 points in win vs. Florida International (12/18/07), while also tying career high for field goals made (9) in the win ... Has scored 20 or more points seven times in career and team is 5-2 in those games ... Tied career high for minutes with 38 at WKU (1/2/08) and led team in scoring for 15th time with 16 points ... Tied career high with nine field goals made at Houston (12/01/07) ... Has hit 25 of last 27 free throw attempts (93 percent) ... Strong inside-out presence from the 4 position and creates mismatches with outside shooting prowess. Shooting 53 percent (8-of-15) from 3-point range ... Played career high 38 minutes in opener vs. San Jose State.

Year	GP-GS	Min	Avg	FG-A	Pct	3FG-A	Pct	FT-A	Pct	Off-Def-Tot	Avg	PF-FO	A	TO	Blk	Stl	Pts	Avg
2006-07	32-18	790	24.7	141-263	.536	19-51	.373	48-67	.716	34-76-110	3.4	88-4	6	52	14	11	349	10.9
2007-08	13-12	363	27.9	63-118	.534	8-15	.533	28-33	.848	14-31-45	3.5	46-3	13	20	7	8	162	12.5
TOTAL	**45-30**	**1153**	**25.6**	**204-381**	**.535**	**27-66**	**.409**	**76-100**	**.760**	**48-107-155**	**3.4**	**134-7**	**19**	**72**	**21**	**19**	**511**	**11.4**



45 Theryn Hudson

2007-08 Game-by-Game

	DATE	GS	MIN	FG-A	3FG-A	FT-A	O-D-T	PF	A	TO	BLK	S	PTS
SAN JOSE STATE	11/15/07	*	25	2-6	0-0	0-0	1-2-3	3	2	2	0	0	4
LIPSCOMB	11/16/07	*	21	4-7	0-0	1-4	2-3-5	4	1	0	0	0	9
APPALACHIAN ST.	11/17/07	*	24	3-6	0-0	3-6	5-3-8	4	0	4	1	1	9
at Tennessee	11/20/07		20	3-4	0-0	2-2	2-1-3	5	1	2	0	2	8
TENN. WESLEYAN	11/23/07	*	26	5-9	0-0	1-2	3-6-9	4	2	3	3	1	11
at Belmont	11/26/07	*	25	6-9	0-0	3-4	1-6-7	3	0	2	0	1	15
at Houston	12/01/07	*	24	3-4	0-0	2-5	0-2-2	5	0	2	0	1	8
BELMONT	12/12/07	*	34	8-11	0-0	0-0	3-6-9	2	0	4	2	0	16
MEMPHIS	12/15/07	*	19	4-7	0-0	0-0	0-0-0	4	0	0	0	0	8
FIU	12/18/07	*	26	6-7	0-0	4-7	3-5-8	4	0	1	0	0	16
at South Alabama	12/22/07	*	26	4-5	0-0	0-2	1-2-3	3	0	1	3	2	8
AUSTIN PEAY	12/29/07	*	26	4-6	0-0	3-5	3-4-7	4	1	2	1	0	11
at WKU	01/02/08	*	33	2-9	0-0	0-0	6-7-13	4	1	3	0	1	4
Totals		12	329	54-90	0-0	19-37	30-47-77	49	8	26	10	9	127

Season/Career Highs

POINTS
2007-08: 16, 2X (last 12/18/07)
Career: Same

REBOUNDS
2007-08: 13, at WKU (1/2/08)
Career: Same

FG MADE
2007-08: 8, vs. Belmont (12/12/07)
Career: Same

FG ATTEMPTS
2007-08: 11, vs. Belmont (12/12/07)
Career: 11, 2X (last 12/12/07)

3-PT. FG MADE
2007-08: 0
Career: Same

3-PT. FG ATTEMPTS
2007-08: 0
Career: Same

FT MADE
2007-08: 4, vs. Florida International (12/18/07)
Career: Same

FT ATTEMPTS
2007-08: 7, vs. Florida International (12/18/07)
Career: Same

ASSISTS
2007-08: 2, 2X (last 11/23/07)
Career: 2, 5X (last 11/23/07)

STEALS
2007-08: 2, 2X (last 12/22/07)
Career: 3, vs Arkansas State (1/17/07)

MINUTES PLAYED
2007-08: 34, vs. Belmont (12/12/07)
Career: Same

MISCELLANEOUS	CAREER
Double Figure Scoring Games	13
Double Figure Rebound Games	2
Double-Doubles	1
Games Led MT in Scoring	4
Games Led MT in Rebounding	16
Games With 20+ Points	0

Is tied for ninth all-time at Middle Tennessee with 46 blocks ... Career 58.1 field goal percentage is third all-time at Middle Tennessee ... Is fifth in Sun Belt with 60 percent (54-90) field goal percentage this season and is shooting 59 percent (20-of-34) from the field over last five games ... Season scoring average of 9.8 is up four points over his career scoring average of 5.8 ... Established career high for points with 16 vs. Belmont (12/12) and led team in rebounding for 13th time tying career-high with nine caroms ... Equaled career high with 16 points and led team with eight rebounds vs. Florida Interntional (12/18/07) ... Established career high with 13 rebounds, including seven offensive, at WKU (1/2/08) ... Career-best 5.9 rebounding average is 12th in the Sun Belt and almost three more per game than he averaged last season ... Connected on career-high eight field goals vs. Belmont (12/12) ... Has scored in all 13 games and has eight or more points in 11 of them ... Averaging career-best 25.3 minutes per game and played career-high 34 minutes vs. Belmont (12/12) ... Tied season high with two steals and three blocked shots at South Alabama (12/22/07) ... Experiencing career-best numbers in every statistical category ... Five of career 13 double figure scoring games have come in the last nine contests.

Year	GP-GS	Min	Avg	FG-A	Pct	3FG-A	Pct	FT-A	Pct	Off-Def-Tot	Avg	PF-FO	A	TO	Blk	Stl	Pts	Avg
2005-06	27-10	314	11.6	41-77	.532	0-0	.000	15-23	.652	23-35-58	2.1	51-1	11	15	16	3	97	3.6
2006-07	32-17	553	17.3	81-136	.596	0-0	.000	28-50	.560	38-78-116	3.6	86-2	8	35	20	9	190	5.9
2007-08	13-12	329	25.3	54-90	.600	0-0	.000	19-37	.514	30-47-77	5.9	49-2	8	26	10	9	127	9.8
TOTAL	**72-39**	**1196**	**16.6**	**176-303**	**.581**	**0-0**	**.000**	**62-110**	**.564**	**91-160-251**	**3.5**	**186-5**	**27**	**76**	**46**	**21**	**414**	**5.8**

54 Uriah Hethington

2007-08 Game-by-Game

	DATE	GS	MIN	FG-A	3FG-A	FT-A	O-D-T	PF	A	TO	BLK	S	PTS
SAN JOSE STATE	11/15/07		10	2-4	0-0	0-0	0-0-0	2	0	0	0	0	4
LIPSCOMB	11/16/07		12	2-4	0-0	0-2	0-1-1	0	0	0	0	1	4
APPALACHIAN ST.	11/17/07		9	2-3	0-0	2-2	1-0-1	0	0	0	0	1	6
at Tennessee	11/20/07	*	13	1-3	0-0	0-0	2-1-3	1	0	1	0	1	2
TENN. WESLEYAN	11/23/07		14	3-3	0-0	2-3	1-2-3	1	0	0	0	1	8
at Belmont	11/26/07		15	2-5	0-0	0-2	0-3-3	1	0	1	0	2	4
at Houston	12/01/07		11	1-3	0-0	2-2	1-0-1	0	1	0	0	0	4
MEMPHIS	12/15/07		6	0-2	0-0	0-0	1-1-2	1	0	0	0	0	0
at South Alabama	12/22/07		10	0-1	0-0	0-2	1-1-2	2	0	0	1	0	0
at WKU	01/02/08		3	0-1	0-0	0-0	0-0-0	1	0	0	0	0	0
Totals		1	103	13-29	0-0	6-13	7-9-16	11	1	2	1	6	32

Season/Career Highs

POINTS
2007-08: 8, vs. Tenn. Wesleyan (11/23/07)
Career: Same

REBOUNDS
2007-08: 3, 3X (last 11/26/07)
Career: Same

FG MADE
2007-08: 3, vs. Tenn. Wesleyan (11/23/07)
Career: Same

FG ATTEMPTS
2007-08: 5, at Belmont (11/26/07)
Career: Same

3-PT. FG MADE
2007-08: 0
Career: Same

3-PT. FG ATTEMPTS
2007-08: 0
Career: Same

FT MADE
2007-08: 2, 3X (last 12/01/07)
Career: Same

FT ATTEMPTS
2007-08: 3, vs. Tenn. Wesleyan (11/23/07)
Career: Same

ASSISTS
2007-08: 1, at Houston (12/01/07)
Career: Same

STEALS
2007-08: 2, at Belmont (11/26/07)
Career: Same

MINUTES PLAYED
2007-08: 15, at Belmont (11/26/07)
Career: Same

MISCELLANEOUS	CAREER
Double Figure Scoring Games	0
Double Figure Rebound Games	0
Double-Doubles	0
Games Led MT in Scoring	0
Games Led MT in Rebounding	0
Games With 20+ Points	0

Slowed at outset of season after missing multiple days of practice with a lower abdominal strain following a strong showing in the team's preseason scrimmages and exhibition games ... Earned first career start at Tennessee (11/20/07) ... Connected on career-high three field goals in as many attempts against Tennessee Wesleyan ... Career high eight points against Tennessee Wesleyan.

Year	GP-GS	Min	Avg	FG-A	Pct	3FG-A	Pct	FT-A	Pct	Off-Def-Tot	Avg	PF-FO	A	TO	Blk	Stl	Pts	Avg
2007-08	10-1	103	10.3	13-29	.448	0-0	.000	6-13	.462	7-9-16	1.6	11-0	1	2	1	6	32	3.2