GOBLUERAIDERS.COM

Middle Tennessee
2007-08 MEN'S BASKETBALL

10 Conference Championships, 6 NCAA Appearances, 2 NIT Appearances

Middle Tennessee Athletic Media Relations ● 1500 Greenland Drive ● Murfreesboro, Tenn. 37132 ● Fax (615) 898-5626
Tony Stinnett, Assistant Media Relations Director (Basketball Contact) ● (615) 904-8209 ● Email - stinnett@goblueraiders.com

SCHEDULE/RESULTS

Overall Record: 7-11

Home:	6-5	**Sun Belt:**	4-4
Away:	1-6	**Neutral:**	0-0

NOVEMBER

15	**San Jose State &**	**L, 77-78**
16	**Lipscomb &**	**W, 68-62**
17	**Appalachian State ^**	**L, 79-84**
20	at No. 7 Tennessee (SportSouth)	L, 40-109
23	**Tennessee Wesleyan**	**W, 91-48**
26	at Belmont	L, 62-85

DECEMBER

1	at Houston	L, 68-83
12	**Belmont**	**W, 86-80 (OT)**
15	**No. 2 Memphis ^ (ESPN2)**	**L, 41-65**
18	**Florida International ***	**W, 72-63**
22	at South Alabama	L, 61-75
29	**Austin Peay**	**L, 75-78**

JANUARY

2	at Western Ky. *	L, 51-62
5	**Denver ***	**W, 68-50**
9	**Florida Atlantic ***	**W, 61-57**
16	at Troy *	W, 65-64
19	**New Orleans * (ESPN +)**	**L, 75-82 (OT)**
24	at UL-Monroe *	L, 69-82
27	**North Texas ***	**2 PM**
31	at UL-Lafayette *	7 PM

FEBRUARY

4	at Arkansas State *	7:05 PM
7	**UALR ***	**7 PM**
9	at Florida International *	6:30 PM
14	**South Alabama ***	**7 PM**
16	**Western Ky. * (ESPN Regional)**	**3 PM**
21	at Denver *	8:30 PM
23	at Florida Atlantic *	6 PM

MARCH

1	**Troy ***	**7 PM**
5	First Round SBC !	TBA
8-11	SBC Championships %	TBA

Home games in **bold**
* - Sun Belt Conference games
! - SBC First Round Game (at higher seed, campus sites)
% - SBC Championships, Mobile, Ala.
& - First Shot Tournament, Murfreesboro, Tenn.
^ - Sun Belt Classic, Sommet Center - Nashville, Tenn.

Blue Raiders face defending SBC champs in rare Sunday afternoon contest

MIDDLE TENNESSEE
BLUE RAIDERS

Record: 7-11 (4-4 SBC)
Ranking: None
Coach: Kermit Davis
Alma Mater: Mississippi St.
Career record: 227-153/13
School record: 90-78/6
vs. UNT: 5-3
Last game: Jan. 24, 2008
Lost at ULM, 69-82
MRD: Tony Stinnett
Website: goblueraiders.com

NORTH TEXAS
MEAN GREEN

Record: 12-6 (3-4 SBC)
Ranking: None
Coach: Johnny Jones
Alma Mater: LSU
Career record: 111-110/8
School record: 98-95/7
vs. Middle Tenn.: 4-3
Last game: Jan. 19, 2008
Lost at FAU, 81-86
MRD: Stephen Howard
Website: meangreensports

GAME INFORMATION

Date: Jan. 27, 2008
Location: Murphy Center (11,520) in Murfreesboro, TN
Tipoff: 2:00 PM (CT)
Series: Tied 4-4
Radio: Blue Raider Network, 106.7-FM "The Fan"; WGNS 1450-AM, 100.5-FM, 101.9-FM
Talent: Charlie McAlexander (PXP) and Tony Stinnett (Analyst)

QUICK HITTERS: Junior center Theryn Hudson is doubtful (foot) for Sunday's game vs. North Texas ... Middle Tennessee's strength of schedule was rated No. 7 in the Ken Pomroy ratings this week - toughest among Sun Belt members ... Middle Tennessee is 56-41 all-time after Jan. 1 under Head Coach Kermit Davis ... Junior forward Desmond Yates is averaging 26 points and 7 rebounds over the last 3 games ... Blue Raider junior point guard Kevin Kanaskie is the son of Penn State associate head coach Kurt Kanaskie ... Kanaskie is fifth all-time at Middle Tennessee with 327 assists and seventh all-time with 112 3-pointers ... Davis is third on the all-time wins list at Middle Tennessee with 90.

Middle Tennessee Blue Raiders (7-11, 4-4)

Probable Starters

			Ht.	Wt.	Cl.	Hometown, Previous School	PPG	RPG	APG
G	5	Kevin Kanaskie	6-2	182	Jr.	State College, Pa. (State College HS)	10.1	4.0	3.8
G	11	Nigel Johnson	6-2	185	Jr.	Memphis, Tenn. (Tallahassee CC)	6.1	3.1	3.3
G	23	Demetrius Green	6-4	190	r-Jr.	Lexington, Ky. (Daytona Beach CC)	11.2	4.7	1.8
F	31	Desmond Yates	6-7	220	r-So.	Somerville, Tenn. (Fayette-Ware HS)	15.4	4.2	1.2
F	22	Darren Avery	6-4	200	r-So.	Corinth, Miss. (Corinth HS)	3.1	1.7	0.4

Reserves

G	0	John Hopson	5-10	180	So.	Nashville, Tenn. (Martin Luther King HS)	0.0	0.0	0.0
G	2	Broderick Gilchrest	6-0	175	Fr.	Memphis, Tenn. (Hamilton HS)	2.0	0.5	0.5
G	4	Calvin O'Neil	6-4	195	Jr.	Newark, N.J. (Lutheran Christian Academy)	10.0	4.0	0.0
F	21	Dino Hair	6-9	206	r-So.	Picayune, Miss. (Picayune Memorial HS)	3.3	1.8	0.6
G	24	Josh Sain	6-5	205	Fr.	Jackson, Tenn. (Liberty Tech Magnet School)	6.9	2.6	1.0
C	45	Theryn Hudson	6-10	250	Jr.	La Vergne, Tenn. (La Vergne HS)	9.3	5.6	0.7*
F	54	Uriah Hethington	6-8	220	Jr.	Cairo, Ga. (Okaloosa Walton JC)	2.6	1.5	0.1

*- blocked shots

Head Coach: Kermit Davis, Sixth Season (Mississippi State '82)
Assistant Coaches: Thomas Johnson (Montevallo, '77), Artie Pepelia (Wisconsin-Parkside, '94), Al Pinkins (N.C. State, 98)
Director of Operations: Brian Burg (Mt. Mercy College, 2003)

QUICK FACTS

Location	Murfreesboro, Tenn.
Founded	1911
Enrollment	23,264
President	Dr. Sidney McPhee
Director of Athletics	Chris Massaro
Nickname	Blue Raiders
Colors	Royal Blue & White
Affiliation	Division I
Conference	Sun Belt
Arena	Murphy Center
Capacity	11,520

Basketball Staff

Head Coach	Kermit Davis
Alma Mater	Mississippi State/1982
Career Record (All levels)	227-153 (13th season)
Career Record (Div. I)	161-128 (10th Season)
Record at MT	90-78 (6th Season)
Assistant Coach	Artie Pepelea
Assistant Coach	Al Pinkins
Assistant Coach	Thomas Johnson
Director of Operations	Brian Burg
Athletic Trainer	Drew Shea
MBB Secretary	Melinda Messick
Office Phone	(615) 898-2916

Media Relations

MBB Contact	Tony Stinnett
Office	(615) 904-8209
Cell	(615) 631-9521
Fax	(615) 898-5626
Email	stinnett@goblueraiders.com
Press Row	(615) 898-2807

History

Seasons of basketball	85th
First season	1913-14
All-time record	989-936
NCAA Tournament Appearances	6/2-6
Last Appearance	1989
NIT Appearances	2/2-2
Last Appearance	1988

Blue Bits

MT's All-Time Record	989-936 (.514)
Consecutive games with 3PT field goal	355
Consecutive games/opponent under 100	14
100-Point games in MT history	64
100-Point games under Davis	0
Record vs. Top 25 teams under Davis	0-9
MT's record from 1913-30	73-37 (.664)
MT's record from 1931-40	49-80 (.380)
MT's record from 1941-50	69-68 (.504)
MT's record from 1951-60	103-145 (.415)
MT's record from 1961-70	101-133 (.432)
MT's record from 1971-80	162-105 (.607)
MT's record from 1981-90	178-120 (.597)
MT's record from 1991-00	146-135 (.520)
MT's record from 2001-Present	109-114 (.489)

2007-08 SUN BELT STANDINGS (GAMES THRU 1/26)

EAST	OVERALL						SUN BELT			
STANDINGS	W	L	Pct	Stk.	L5	L10	W	L	Pct.	Stk.
South Alabama	16	3	.842	W12	5-0	10-0	8	0	1.000	W8
WKU	15	5	.750	W5	5-0	8-2	7	1	.875	W5
Middle Tennessee	**7**	**11**	**.389**	**L2**	**3-2**	**5-5**	**4**	**4**	**.500**	**L2**
Florida Atlantic	7	13	.350	W2	2-3	4-6	3	6	.333	W2
Troy	9	10	.474	L1	2-3	5-5	2	6	.250	L1
Florida International	5	13	.278	L4	1-4	2-8	2	6	.250	L4

WEST	OVERALL						SUN BELT			
STANDINGS	W	L	Pct	Stk.	L5	L10	W	L	Pct.	Stk.
UALR	13	6	.684	W1	3-2	5-5	5	3	.625	W1
Denver	8	10	.444	L1	3-2	4-6	4	3	.571	L1
New Orleans	14	6	.700	L1	3-2	7-3	4	4	.500	L1
Louisiana-Lafayette	8	11	.421	L2	2-3	6-4	4	4	.500	L4
Arkansas State	9	10	.474	W1	2-3	5-5	4	5	.444	W1
North Texas	12	6	.667	L2	3-2	6-4	3	4	.429	L2
Louisiana-Monroe	8	12	.400	W2	1-4	3-7	2	6	.250	W2

Closer look at North Texas

North Texas is the defending Sun Belt champion and enters Sunday's game with a 12-6 overall mark, 3-4 in league games. North Texas is coming off back-to-back losses in which a majority of the players on its roster, as well as coaches, were striken with the flu bug. Freshman sensation Josh White paces a balanced scoring attack with 14.4 points per game, followed by Collin Dennis at 13.8 points an outing. Five other players average 7.4 points or more for Coach Johnny Jones' Mean Green. The team is averaging 79.5 points and 40.1 rebounds per contest. North Texas started the season 8-2 and picked up a key non-conference win against Oklahoma State when the Mean Green captured an 82-73 decision early in the 07-08 season.

Statistical comparison

MT	Stat	UNT
67.2	Points	79.5
31.2	Rebounds	40.1
9.7	Offensive Rebounds	13.2
12.9	Assists	11.6
5.5	Steals	5.6
1.9	Blocks	3.7
.441	Field Goal Percentage	.460
.345	3-Point FG Percentage	.416
.702	Free Throw Percentage	.728
20.2	Free Throw Attempts	23.7
14.6	Turnovers	16.3

MT-UNT series tied 4-4

Middle Tennessee and North Texas have split the eight meetings between the teams as Sun Belt Conference members. The teams last met in the semifinals of the league's postseason tournament in 2007 with the Mean Green coming away with a 59-52 win in Lafayette, La., on their way to their first Sun Belt title. Middle Tennessee's first SBC game was against North Texas, a 105-71 win in Murfreesboro (1/6/01). The Blue Raiders are 3-0 against North Texas at Murphy Center.

Injury expected to sideline Hudson for third straight game

Middle Tennessee junior center Theryn Hudson is expected to miss his third straight game after suffering a severely strained mid-foot injury to his right foot during practice (1/17). Hudson missed the game vs. New Orleans and at Louisiana-Monroe and he is listed as doubtful for Sunday's game vs. North Texas. Hudson is averaging 9.3 points per game as well as 5.6 rebounds, which leads the team. He is second in the Sun Belt in field goal percentage (.608) and his career-best 5.6 caroms per game is good for 12th in the league standings. Hudson has appeared in 75 career games, earning 42 starts. The team has lost back-to-back games in his absence.

Non-conference schedule top 10 nationally

Middle Tennessee Coach Kermit Davis has not hesitated to put his team up against tough non-conference schedules in his six seasons leading the Blue Raiders and it seems to pay off as the grueling early-season slate has generally prepared the team for league play. This season has been no different as Middle Tennessee's non-conference strength of schedule is ranked No. 7 nationally out of 341 Division I teams in the Pomeroy ratings, and it is rated the most difficult schedule among all Sun Belt teams by Pomeroy, Sagarin and RealTime RPI ratings. The tough schedule has helped prepared the Blue Raiders for the league race as they enter the Louisiana-Monroe game with a 4-3 mark. This season; however, the Blue Raiders have faced the daunting task without two-thirds of their projected starting backcourt as all-conference performer Adam Vogelsberg opted not to play his senior season due to excessive injuries and surgeries and junior Calvin O'Neil suffered a season-ending knee injury in the season opener.

MEDIA INFORMATION

Blue Raiders On the Air

All Middle Tennessee basketball games may be heard on 106.7-FM The Fan, as well as WGNS 1450-AM, 100.5-FM, and 101.9-FM. All Blue Raider broadcasts also are carried on the web at GoBlueRaiders.com. Nine-time SEC Broadcaster of the Year Charlie McAlexander begins his first season as the Blue Raiders' play-by-by announcer in 2007-08, with assistant media relations director Tony Stinnett providing color analysis. McAlexander won the prestigious Lindsey Nelson Award in 2006 and he is the only announcer in SEC history to be named Sportscaster of the Year at four different league schools in four different states (Mississippi, Vanderbilt, Kentucky and South Carolina.) McAlexander was elected to the National Sportscasters and Sportswriters Association (NSSA) Board of Directors in 1993 and he was named President of the association in 1995.

Kermit Davis Call-in Show

The Kermit Davis Call-In Show begins Monday, Jan. 7 and airs each Monday for the remainder of the season. The weekly radio show can be heard at 106.7-FM, WGNS 1450-AM, 100.5-FM, and 101.9-FM. The show originates from Coach's Grill on 127 S.E. Broad Street in Murfreesboro from 7-to-8 p.m. The number to call with questions or comments for coach Davis is 1-866-RAIDERS.

Kermit Davis TV Show

The Kermit Davis television show airs each week on CSS, CSN49, and CSS Regional. Kermit Davis and host Chip Walters will review the previous week with commentary and highlights, as well as preview the week ahead. The show airs Monday at 6:30 a.m. on CSS and 7:30 p.m., on CSN49. The show also airs regionally and is available in 10 states and 6.3 million homes each Wednesday at 3:30 p.m., on CSS. The Kermit Davis Show is also available free ON DEMAND to all digital cable subscribers each Wednesday.

Pregame Interviews

Middle Tennessee players will not be available for any media activities on the day of the game at home or away; however, head coach Kermit Davis will be available following the team's gameday preparation practice. Media are suggested to contact Tony Stinnett in advance to arrange this interview.

Postgame Interviews

The Middle Tennessee locker room is closed at home and on the road. Requested players will be made available in the media room at all home games following a 10-minute cooling off period. Head Coach Kermit Davis will conduct his postgame radio show at press row and then he will be brought to the media room.

Tracking the Blue Raiders...

Opponent	Big Lead	Big Deficit	Best Run	Opp. Run	Record
San Jose State	2	17	15-6	13-0	0-1
Lipscomb	16	5	17-1	8-1	1-1
Appalachian State	5	15	17-7	12-1	1-2
at Tennessee	0	71	2-0	21-2	1-3
Tennessee Wesleyan	43	3	30-9	11-0	2-3
at Belmont	1	32	14-6	16-0	2-4
at Houston	2	23	4-0	14-0	2-5
Belmont	8	6	10-2	6-0	3-5
vs. Memphis	0	29	8-2	13-0	3-6
Florida International	19	0	19-4	14-5	4-6 (1-0)
at South Alabama	1	16	9-3	14-5	4-7 (1-1)
Austin Peay	2	12	10-2	8-0	4-8
at Western Kentucky	0	20	5-0	13-4	4-9 (1-2)
Denver	20	8	15-3	16-2	5-9 (2-2)
Florida Atlantic	11	4	13-4	6-0	6-9 (3-2)
at Troy	9	4	11-0	10-2	7-9 (4-2)
New Orleans	12	7	12-0	7-0	7-10 (4-3)
at UL-Monroe	5	19	8-1	19-6	7-11 (4-4)
North Texas					
at UL-Lafayette					
at Arkansas State					
UALR					
at Florida International					
South Alabama					
Western Kentucky					
at Denver					
at Florida Atlantic					
Troy					

1988 Blue Raiders honored on "Legend's Weekend"

Middle Tennessee's annual "Legend's Weekend" will take place Sunday when the Blue Raiders play host to North Texas. The 1987-88 squad will be the featured team as the 20-year anniversary of its memorable NIT run is highlighted. The 1987-88 Middle Tennessee team tied the school record for wins with 23 and earned postseason wins against Tennessee (85-80) and Georgia (69-59) before falling to Boston College (69-78) in the quarterfinals of the NIT. At least seven members of the 1987-88 team are expected to be on hand, including starters Gerald Harris, Kerry Hammonds, Randy Henry and Ty Baynham.

Blue Raiders reverse fortunes, enjoy Sun Belt success under Davis

After struggling in their first two years as a member of the Sun Belt the Blue Raiders have found success in the league under sixth-year Head Coach Kermit Davis. In fact, Middle Tennessee has the fourth-best winning percentage (55 percent) and the fourth-most wins (51) among current SBC members since the start of the 2002-03 season - Davis' first leading the Blue Raiders. Western Kentucky (67), Louisiana-Lafayette (60) and South Alabama (55) are the only SBC members with more league wins than Middle Tennessee during this stretch. Prior to Davis' hiring, Middle Tennessee had seven SBC wins in the two previous seasons combined.

League record of SBC members since 2002-03 season (including SBC Tourn.)

1.	Western Kentucky	67-26
2.	Louisiana-Lafayette	60-36
3.	South Alabama	55-38
4.	**Middle Tennessee**	**51-42**
5.	UALR	48-41
6.	New Orleans	46-49
7.	Denver	43-50
8.	Arkansas State	41-50
9.	North Texas	38-54
10.	Florida International	22-67
11.	Troy	17-27
12.	Louisiana-Monroe	14-14
13.	Florida Atlantic	14-15

Middle Tennessee among Sun Belt's best teams winning on the road

One of the biggest reasons for Middle Tennessee's turn-around in the Sun Belt has been its ability to win on the road. Prior to Kermit Davis' hiring in 2002, Middle Tennessee was 2-17 on the road in SBC games but the Blue Raiders have 22 SBC road wins since - the second-most road wins of any SBC member during his five-plus seasons leading the program. Middle Tennessee, South Alabama, Louisiana-Lafayette and Western Kentucky are the only Sun Belt teams with road records of .500 or better since the start of the 2002-03 season. The Blue Raiders were 5-4 in SBC road games in 2006-07.

League road wins of SBC members since 2002-03 season

1.	South Alabama	23
2.	**Middle Tennessee**	**22**
3.	Western Kentucky	21
4.	Louisiana-Lafayette	20
5.	UALR	18
6.	Arkansas State	14
7.	North Texas	13
8.	New Orleans	13
9.	Denver	10
10.	Troy	5
11.	Florida Atlantic	3
11.	Florida International	3
13.	Louisiana-Monroe	3

HEAD COACH KERMIT DAVIS

Kermit Davis File

In five-plus seasons at Middle Tennessee, Kermit Davis has established himself as one of the most successful men's basketball coaches in program history, and he's done so while rebuilding a program that had fallen on hard times. Prior to Davis' hiring in April, 2002, Middle Tennessee had endured losing seasons in three of the four previous years - and was one season removed from a 5-22 campaign, the worst in school history. The Blue Raiders registered four straight winning seasons under Davis to start his Blue Raider coaching career, making him only one of two of the 19 Middle Tennessee men's basketball coaches to start his Blue Raider career with four straight winning campaigns. The other was Bruce Stewart. The Blue Raiders' game against Indiana State (11/30/06) was Davis' 125th at Middle Tennessee. Davis' record after 125 games at Middle Tennessee was 71-54, making him the second-winningest coach in program history after 125 games. Davis is third on the all-time Middle Tennessee wins list with 90.

ACCOMPLISHMENTS

- 1989 Big Sky Regular Season/Tourney Champs/NCAA Regional appearance
- 1989 Big Sky Coach of the Year
- 1990 Big Sky Regular Season/Tourney Champs/NCAA Regional appearance
- 1990 Big Sky Coach of the Year
- 1994 No. 4 final ranking at Chipola
- 2000 SEC Championship/Sweet 16
- 2003 Sun Belt Coach of the Year

COACHING STOPS

●1983-84	Mississippi State
●1985-86	Southwest Mississippi CC
●1987-90	Idaho
●1991	Texas A&M
●1992-94	Chipola JC
●1995-96	Utah State
●1997	Idaho
●1998-02	LSU
●2003-present	Middle Tennessee

NOTEWORTHY

- Youngest junior college coach in the country at Southwest JC at age 24
- Youngest Division I head coach in the nation at Idaho at age 28
- Tabbed coach of the year three times in nine seasons as a Division I head coach

Kermit Davis vs ...

Alabama	0-2
Alabama State	2-0
Appalachian State	0-1
Arkansas	0-3
Arkansas-Little Rock	3-6
Arkansas State	7-2
Auburn	0-2
Austin Peay	2-4
Boise State	4-3
Baylor	1-1
Belmont	4-1
Brooklyn College	1-0
Cal Poly	0-1
Cal State-Fullerton	1-0
Centenary	2-0
Chattanooga	1-1
Christian Brothers	1-0
Cincinnati	0-1
College of Charleston	0-1
Covenant College	1-0
Cumberland	1-0
Delaware	1-0
Denver	5-3
East Carolina	0-1
Eastern Michigan	0-1
Eastern Oregon State	1-0
Eastern Washington	6-0
Florida Atlantic	4-0
Florida International	10-1
Freed-Hardeman	1-0
Gonzaga	2-1
Hawaii-Hilo	1-0
Houston	0-3
Idaho State	6-0
Indiana State	1-1
IP-Fort Wayne	3-0
IUPUI	1-0
Kansas	0-1
Kansas State	0-1
Kennesaw State	1-0
Kent State	1-1
Lambuth	1-0
Lewis-Clark State	1-0
Liberty	0-1
Lipscomb	1-0
Long Beach State	1-0
Louisiana-Lafayette	2-5
Louisiana-Monroe	0-3
Louisville	0-2
Memphis	0-3
Mercer	1-0
Mississippi Valley State	1-1
Montana	4-1
Montana State	4-1
Murray State	0-2
Nebraska	2-0
Nevada	2-4
New Mexico State	3-3
New Orleans	4-2
North Texas	5-3
Northern Arizona	4-0
Oklahoma	0-1
Pacific	0-1
Portland	1-0
Portland State	2-0
Purdue	0-2
Rice	0-3
Robert Morris	0-1
St. Martin's	1-0
Sam Houston State	1-0
San Jose State	0-1
Simon Fraser	3-0
SMU	0-2
South Alabama	4-6
South Carolina State	1-0
South Dakota State	2-0
Southern Utah	2-1
Southwest Missouri State	0-1
TCU	0-2
Tennessee	0-2
Tennessee State	3-0
Tennessee Tech	0-2
Tennessee Wesleyan	3-0
Texas	0-2
Texas College	1-0
Texas Southern	1-1
Texas Tech	2-1
Toledo	1-1
Troy	2-3
UC-Irvine	1-0
UC-San Diego	1-0
UC-Santa Barbara	0-1
UNC-Greensboro	0-1
UNLV	0-1
Utah State	1-3
UT Martin	1-0
Villanova	0-1
VCU	1-1
Western Montana	1-0
Western Kentucky	4-9
Washington	0-1
Washington State	3-1
Weber State	3-1
Whitman	1-0
Whitworth	1-0
Willamette	1-0
Wyoming	1-1
Totals	**161-128**

Kermit Davis Head Coaching Stops ...

Season	School	Record
1984-85	Southwest Miss. CC	17-9
1985-86	Southwest Miss. CC	22-11
1988-89	Idaho	25-6
1989-90	Idaho	25-6
1990-91	Texas A&M	8-21
1993-94	Chipola JC	27-5
1996-97	Idaho	13-17
2002-03	Middle Tennessee	16-14
2003-04	Middle Tennessee	17-12
2004-05	Middle Tennessee	19-12
2005-06	Middle Tennessee	16-12
2006-07	Middle Tennessee	15-17
2007-08	Middle Tennessee	7-11
Totals	**13th season**	**227-153**
Div. I	**10th season**	**161-128**
MT	**6th season**	**90-78**

HEAD COACH KERMIT DAVIS

Davis among leaders

Kermit Davis joined Bruce Stewart as the only head coaches in program history to begin their Blue Raider careers with four straight winning seasons in 2005-06. Davis moved into fourth on the Blue Raider career wins list with his 77th victory at UALR (01/20/07). He finished 2006-07 with 83 career victories and he moved into third on the all-time wins list with career win 85 vs. Tennessee Wesleyan (11/23/07). He currently has 90 wins. Jimmy Earle is the program's all-time winningest coach with 164 wins. Davis also is third in winning percentage (.536) among Blue Raider men's basketball coaches with a minimum of 50 games coached, trailing only Jimmy Earle (.614), and Bruce Stewart (.648).

Davis produces third-best wins mark after 150 games

Kermit Davis coached in 150 games in his first five seasons as Middle Tennessee's head coach and his 83-67 mark in those contests represent the third most wins for a Blue Raider head coach in his first 150 games. Bruce Stewart (101-49) and Jimmy Earle (89) are the only former Blue Raider coaches with more wins in their first 150 games.

Davis notches career win 225

Kermit Davis secured his 225th win as a head coach when Middle Tennessee beat Denver, 68-50 (1/5/08) at Murphy Center. Davis owns 160 wins in his 10th season at the Division I level and he won 66 in three years as a junior college head coach and currently has 226 career victories as a head coach.

MT All-Time Coaching Leaders By Wins

1.	Jimmy Earle	(1970-79)	164-103
2.	Bruce Stewart	(1985-91)	141-76
3.	**Kermit Davis Jr.**	**(2003 -)**	**90-78**
4.	Randy Wiel	(1997-02)	84-90
5.	Charles Greer	(1950-56)	76-104
6.	Stan Simpson	(1980-84)	71-66
7.	David Farrar	(1992-96)	61-73
8.	Ed Diddle Jr.	(1956-62)	56-80
9.	Frank Faulkinberry	(1927-33)	48-42
10.	Ken Trickey	(1966-69)	45-54
11.	Alfred Miles	(1914-15; 1923-24)	27-6
12.	Bill Stokes	(1963-65)	26-43
13.	E.W. Midgett	(1940-42)	25-35
14.	E.K. Patty	(1947-48)	24-20
15.	Guy Stephenson	(1925-26)	15-11
15.	Johnny Floyd	(1936-39)	15-34
17.	Charles Murphy	(1949)	11-12
18.	E.M. Waller	(1934-35)	7-13
19.	O.L. Freeman	(1946)	4-0

By Winning Percentage (Minimum 50 games coached)

1.	Bruce Stewart	(217 games)	.648
2.	Jimmy Earle	(267 games)	.614
3.	**Kermit Davis Jr.**	**(168 games)**	**.536**
4.	Frank Faulkinberry	(90 games)	.534
5.	Stan Simpson	(137 games)	.518
6.	Randy Wiel	(174 games)	.483
7.	Ken Trickey	(99 games)	.455
7.	David Farrar	(134 games)	.455
9.	Charles Greer	(180 games)	.422
10.	E.W. Midgett	(60 games)	.417
11.	Ed Diddle Jr.	(136 games)	.412

MIDDLE TENNESSEE UNDER DAVIS

	Overall	07-08
Overall Record	90-78	7-11
Home	52-26	6-5
Away	29-43	1-6
Neutral	9-9	0-0
vs. Sun Belt	51-42	4-4
Home	24-17	3-1
Away	22-22 *	1-3
Tourney	6-5	0-0
Nonconference	40-34	3-7
Home	28-8	3-4
Away	7-21	0-3
Neutral	5-5	0-0
In Overtime	6-7	1-1
Leading at the Half	68-14	5-2
Leading with 5:00 Left	78-12	6-0
vs. Ranked Opponents	0-9	0-2
In Televised Games	10-18	0-3
MT Shoots >50%	33-7	2-0
MT Shoots <50%	56-67	5-9
Opponent Shoots >50%	4-26	0-5
Opponent Shoots <50%	85-50	6-6
MT Outshoots Opp.	75-9	5-2
MT Outrebounds Opp.	69-31	5-2
Opp. Outrebounds MT	19-43	2-8
MT Attempts More FTs	59-15	3-2
Opp. Attempts More FTs	28-62	4-9
In November	12-15	2-4
In December	22-20	2-4
In January	27-22	3-3
In February	23-14	0-0
In March	6-6	0-0
In April	0-0	0-0
Final Margin 10 or less.	50-44	5-4
Final Margin > 20 points	17-12	1-3
MT Scores < 60 points	4-27	0-3
MT Scores 60+ points	28-33	4-4
MT Scores 70+ points	32-15	1-4
MT Scores 80+ points	18-1	1-0
MT Scores 90+ points	8-0	1-0
MT Scores 100+ points	0-0	0-0

* - includes tournament games vs. host school

No sophomore slump for Yates

Forward Desmond Yates enjoyed a successful debut campaign at the collegiate level in 2006-07, finishing the season as Middle Tennessee's second-leading scorer at 10.9 points per game and shooting 54 percent from the field. He was one of the Sun Belt's top freshmen and played in all 32 games for the Blue Raiders, starting 18. The Somerville, Tenn., native has improved his numbers across the board in 2007-08. He is currently the team's leading scorer at 15.4 points per game and he is averaging a hefty 20.9 points in Sun Belt games, which is fourth among league players. Yates is ranked eighth in the league scoring race for all games and he is currently among the SBC leaders in field goal percentage (fourth, .566), and free-throw percentage (12th, .808).

Yates' scoring binges key victories

Desmond "Boogie" Yates established a new career high with 30 points against New Orleans (1/19/08) with a personal-best 12 field goals made, and he followed that performance with his first career double double - 24 points and 10 rebounds vs. ULM (01/24/08), marking the 11th time the high-scoring sophomore has topped the 20-point mark in his career. The Blue Raiders are 7-4 in those games. They were 3-1 last season and they are 4-3 so far this season when he scores 20 or more. The only losses were to Arkansas State last season and at Houston, vs. New Orleans, and at Louisiana-Monroe this season. Yates has has registered seven of his 11 games of 20 or more points in the last 12 contests. He scored 20-plus in consecutive games for the second time in his career with 21 at Houston (12/1) and 20 against Belmont (12/12). Yates has scored double figures in 32 of 50 career games. He surpassed the 625-point mark in his 50th career game vs. ULM and currently has 626 points.

Yates not turning down charity in recent games

Ranked among the Sun Belt's leaders all season in free throw percentage, sophomore Desmond Yates' recent success at the line has allowed him to continually climb up the list. Yates had a stretch of 14 consecutive makes snapped earlier this season at South Alabama. He has connected on 39 of his last 46 attempts (85 percent) at the charity stripe. For the season, Yates is connecting on 81 percent (42-of-52) of his free-throw attempts, which is good for 12th in the Sun Belt for all games, and his 79 percent showing in league games only (26-33) is 14th in the league standings. Yates shot just 71.6 percent (48-of-67) from the free-throw line last season as a freshman.

Hudson enjoying career year

Middle Tennessee junior center Theryn Hudson has continued his development under Head Coach Kermit Davis and is enjoying a career year. Hudson, who only started playing basketball competitively as a junior at nearby La Vergne High School, has shown significant increases in all statistical categories. He had a career-high 13 rebounds at Western Kentucky (1/2/08). The 6-foot-10 Hudson is third in the Sun Belt in shooting percentage with a personal-best 61.0 percent (61-100) showing and his 5.8 rebounds per game are 13th in the SBC and 2.3 caroms per game higher than his career average of 3.5. Hudson also has developed into a more consistent scorer and his 9.6 per game average is almost four points higher than his 5.8 career scoring average. He has registered six of his 14 career double-figure scoring games this season.

Hudson has been lights out from field

Junior Theryn Hudson is fourth in the Sun Belt in field goal percentage with a 61.0 percent clip (61-of-100) showing; and his 58.5 career field goal percentage is third all-time at Middle Tennessee. The 6-foot-10 center has been on a tear since the start of Sun Belt play. During this six-game stretch, Hudson is shooting 61 percent (20-of-33) from the field. He was 8-of-11 from the field in a win vs. Belmont. He is shooting 60.8 percent (62-of-102), which is third in the league standings.

Hudson, Yates form dynamic duo

Middle Tennessee improved to 4-0 this season when center Theryn Hudson and forward Desmond Yates both score in double figures following their performances in Middle Tennessee's 68-50 win against Denver (1/5/08). Yates tied his career high of 23 points on 10-of-13 shooting from the field, while Hudson added 11 points and led the team in rebounds with six. They have also scored double figures in the same games vs. Tennessee Wesleyan (Yates -14, Hudson - 11), vs. Belmont (Yates - 20, Hudson - 16), and Florida International (Yates - 23, Hudson - 16).

Success begins inside for Blue Raiders

Middle Tennessee has been its most successful when Theryn Hudson and Desmond Yates play well. In the Blue Raiders' seven wins, the inside duo is averaging 29.0 points and 10.3 rebounds; however, in the team's 10 losses they have combined to average 20.7 points and 8.9 rebounds.

NUMEROLOGY

0

Middle Tennessee has no seniors on its 2007-08 roster.

3

Middle Tennessee head coach Kermit Davis is No. 3 on the school's all-time wins list with 90 victories.

5

Junior point guard Kevin Kanaskie is fifth on the career assist list at Middle Tennessee with 327.

11

Middle Tennessee sophomore forward Desmond Yates has 11 career games with 20 or more points. The Blue Raiders are 7-4 in those contests.

17

Middle Tennessee is averaging 17 wins per season in Kermit Davis' first five seasons leading the program. That is the second-highest average for any Blue Raider coach after his first five seasons.

26

Blue Raiders are 26-1 under Kermit Davis when scoring 80 or more points.

75-8

Middle Tennessee's record under Davis when the Blue Raiders outshoot their opponent.

112

Career 3-pointers for Kevin Kanaskie, which is seventh on the all-time list at Middle Tennessee

227

Career wins for Kermit Davis as head coach.

355

Consecutive games Middle Tennessee has made at least one 3-point field goal.

.584

Career field goal percentage for Theryn Hudson (176-of-303) which is currently third all-time at Middle Tennessee.

Blue Raiders carry on without O'Neil, Vogelsberg

Middle Tennessee is down two scholarship players it was counting on heavily prior to the 2007-08 season. Junior guard Calvin O'Neil underwent surgery on his right knee (12/7) and has begun rehab with athletic trainer Drew Shea. O'Neil suffered the season-ending injury in the season opener against San Jose State. Regarded as the team's top perimeter defender and all-around leader, O'Neil entered the season with 53 career games in his first two seasons, including 24 starts. Vogelsberg took a redshirt for the 2006-07 season after suffering a broken bone in his right foot prior to the start of the season. After taking additional time off during the summer to recover from three different surgeries in as many years, Vogelsberg informed Head Coach Kermit Davis of his decision to bypass his senior season citing the excessive injuries and pain to his body as the reasons. Vogelsberg led the team in scoring as a junior in 2005-06 and earned All-Sun Belt Conference. He was also a preseason all-SBC pick in 2006-07.

Kanaskie climbing career charts

Kevin Kanaskie continues to make a move on the Middle Tennessee career records charts. The State College, Pa., native dished out three assists at ULM (01/24/08) to move past Chris Rainey and into fifth on the career assists list with 327. He needs 15 more assists to catch Tim Gaither for fourth all-time. He is one of eight Blue Raiders to have 300 or more assists in a career. Kanaskie moved into seventh on the career 3-point field goals made list with 108 after connecting for two against New Orleans (01/19/08) and added four vs. ULM to give him 112. He has connected on 28 long-range shots so far this season and is one of only 10 players in school history to have 100 or more 3-pointers during their career. Kanaskie has hit at least one 3-pointer in 36 of the last 39 games, dating to last season. The junior guard surpassed the 675-point mark of his career with 13 at ULM and currently has 682 points.

Middle Tennessee's Career Assists Leaders

1.	463	Gerald Harris	1986-90
2.	452	Duane Washington	1985-87
3.	399	Richard Duncan	1996-99
4.	342	Tim Gaither	1992-96
5.	**327**	**Kevin Kanaskie**	**05-Present**
6.	326	Chris Rainey	1986-89
7.	313	James Johnson	1984--86
8.	303	Pancakes Perry	1979-83

Middle Tennessee's Career 3-Point Field Goal Leaders

1.	222	Robert Taylor	1989-93
2.	185	Tommy Gunn	2000-04
3.	180	Chris Rainey	1986-89
4.	172	Freddie Martinez	1996-01
5.	115	Mike Dean	2003-05
6.	114	Fats Cuyler	2003-06
7.	**112**	**Kevin Kanaskie**	**05-Present**
8.	106	Nod Carter	1995-97
9.	103	Richard Duncan	1996-99
10.	101	Tim Gaither	1992-96

Middle Tennessee's Career Field Goal Percentage Leaders

1.	.664	Warren Kidd (496-747)	1990-93
2.	.592	Jerry Beck (513-866)	1978-82
3.	**.584**	**T. Hudson (184-315)**	**2004-**
4.	.574	Bob Martin (331-577)	1976-78
5.	.573	Kyle Young (318-555)	2002-07

Middle Tennessee's Career Block Shot Leaders

1.	185	Warren Kidd	1990-93
2.	166	Lee Nosse	1997-00, '02
3.	81	Chris Ingram	1987-91
4.	59	Kyle Young	2003-07
5.	54	Tommy Gunn	2000-04
t8.	**47**	**Theryn Hudson**	**2004-Present**

Hudson cracks career marks

Center Theryn Hudson is starting to come into his own as one of the SBC's top big men in his third season in the Blue Raider program. Hudson's .584 career field goal percentage is third on the all-time Middle Tennessee list. He is third in the Sun Belt for field goal percentage this season with a .608 percent showing. Hudson is also tied for eighth on the career blocks list at Middle Tennessee with 47.

Kanaskie named to All-Sun Belt team

Middle Tennessee junior guard Kevin Kanaskie was named to the preseason All-Sun Belt Conference team, earning a spot on the third team in a vote of league coaches. He was named to the All-SBC team in 2006-07 after becoming the only player in Middle Tennessee history to lead the team in scoring (12.2), 3-point field goals made (67), and assists (185) in the same season. He led the Sun Belt in assists and assist/turnover ratio. Kanaskie scored double figures in 20 games and led the team in scoring 13 times.

Kanaskie proves it's not whether you start

Junior guard Kevin Kanaskie had his streak of 50 consecutive starts snapped when he was not in the starting lineup vs. Belmont (12/12) after suffering a hip flexor earlier in the week. He was not expected to play against the Bruins Wednesday but he urged coach Kermit Davis to give him a chance. Davis did and Kanaskie came off the bench, played 31 minutes and scored a season-high 16 points in the Blue Raiders' 86-80 overtime win. Kanaskie was 11-of-13 from the free throw line, establishing career highs for makes and attempts from the charity stripe, and he tied his season high with six rebounds in the triumph.

Blue Raiders picked third in preseason Sun Belt poll

Middle Tennessee was picked to finish third in the SBC East Division in a preseason vote of the league's head coaches. The Blue Raiders received 51 points in the voting to finish behind Western Kentucky and South Alabama, respectively. Louisiana-Monroe was the favorite to win the West.

2007-08 SBC Preseason Coaches Poll
First-place votes in parenthesis
East Division

1. Western Kentucky (13) 78
2. South Alabama 59
3. **Middle Tennessee 51**
4. Florida Atlantic 43
5. Florida International 25
6. Troy 17

West Division

1. Louisiana-Monroe (9) 85
2. North Texas (1) 71
3. Arkansas State (2) 62
4. New Orleans (1) 61
5. Louisiana-Lafayette 37
6. UALR 35
7. Denver 13

2007-08 Preseason All-SBC Team
First Team

Adrian Banks, Arkansas State, Sr., G
Carlos Monroe, Florida Atlantic, Jr., F
Bo McCalebb, New Orleans, Sr., G
Demetric Bennett, South Alabama, Sr., G
Courtney Lee, Western Kentucky, Sr., G/F

Second Team

Alex Galindo, Florida International, Jr., F
David Dees, Louisiana-Lafayette, Sr., G
Tony Hooper, Louisiana-Monroe, Jr., G
O'Darien Bassett, Troy, Sr., G
Tyrone Brazelton, Western Kentucky, Sr., G

Third Team

Elijah Millsap, Louisiana-Lafayette, So., G
Kevin Kanaskie, Middle Tennessee, Jr., G
Quincy Williams, North Texas, Sr., F
Keith Wooden, North Texas, Sr., F/C
Daon Merritt, South Alabama, Sr., G

Player of the Year

Bo McCalebb, New Orleans, Sr., G

Lending a helping hand

Blue Raider guards Kevin Kanaskie and Nigel Johnson represent two of the top assist men in the Sun Belt Conference. Kanaskie ranks third in the Sun Belt in assists with 3.78 per game and Johnson is seventh in the league standings with 3.28 helpers per game. They are also among league leaders in assist/turnover ratio with Johnson ranking seventh (1.56) and Kanaskie eighth (1.38).

Blue Raiders enjoy ringing in New Year

One constant for Middle Tennessee under sixth-year Head Coach Kermit Davis has been steady improvement throughout the season. The Blue Raiders have a 56-41 mark under Davis after Jan. 1 for a 58 percent winning ledger and they have never had a losing mark after the start of a New Year under Davis. The Blue Raiders have registered double figure victories after Jan. 1 in four of the previous five seasons under Davis and the one season they did not - 2005-06 - they still won nine games.

Middle Tennessee generally plays well with lead

Middle Tennessee has been solid at protecting leads in Head Coach Kermit Davis' six seasons. The Blue Raiders are 68-14 under Davis when they lead at the half, including a 5-2 mark this season, and they have won a staggering 87 percent (78-13) of the 86 games in which they have led with five minutes remaining, including a 6-1 mark this season.

Kanaskie in game for long haul

Junior guard Kevin Kanaskie never left the court in Middle Tennessee's 65-64 win at Troy (1/16/08) and established a season high for minutes played with 40, and he did the same at ULM (01/24/08). The State College, Pa., native has been a workhorse for the Blue Raiders after the last two seasons. His 34.7 minutes-per-game this season is third in the Sun Belt and he has logged 35 or more minutes 10 times. Kanaskie played 1,184 minutes in 2006-07, which were the most minutes played by a Blue Raider in program history. His 37.0 minute-per-game average in 2006-07 was fourth-most for a single season. His career high for minutes played is 44 against South Alabama in an overtime win in the Sun Belt Tournament quarterfinals in 2006-07. Kanaskie's 2,426 minutes played are currently 14th most all-time at Middle Tennessee and his 31.1 career average is 10th all-time.

Guards on the 'rebound'

Middle Tennessee's guards have been among the top collection of starting perimeter players in the SBC in regard to rebounding this season. Junior Demetrius Green had a career-high nine rebounds to lead th e Blue Raiders in that category at Troy (1/16/08) and he is currently 19th overall in the league standings for Sun Belt games only in rebounding with 5.1 per game. Good rebounding guards are the norm under Head Coach Kermit Davis at Middle Tennessee and this year is no different as two of the top three rebounders on the team, and three of the top five, are guards. Green is second on the team in rebounding in all games at 4.7 per game, while Kevin Kanaskie's 4.0 caroms per game are third. Nigel Johnson averages 3.1 rebounds, which is fifth on the team. The three Blue Raider starting guards (Green, Johnson, Kanaskie) combine to average 11.8 rebounds per game in all games and 12.6 in conference games only. Green has pulled five or more rebounds in a game 11 times, Kanaskie has five or more in seven games, and Johnson has pulled five or more five times.

Sain providing big spark off Blue Raider bench

Freshman Josh Sain, who is averaging 6.8 points, has been a consistent contributor off the Blue Raider bench and he enjoyed one of his best game so far with 13 points and five rebounds in 28 minutes of action vs. New Orleans. The 13 points and five rebounds tied his career high and the 28 minutes were a personal best. Sain also had a strong game vs. South Alabama (12/22/07) with 13 points, four rebounds, and 20 minutes. Sain once again established a new career high for minutes played in his next game when he logged 26 vs. Austin Peay to go along with 10 points. It marked the first time he has scored double figures in consecutive games in his young college career. He led the Blue Raiders in scoring and rebounding for the first time in his career at South Alabama.

Did you know?

Middle Tennessee has hit at least one 3-pointer in 355 consecutive games. The last time the Blue Raiders failed to hit a shot from beyond the arc was Jan. 20, 1996 at Morehead State.

2007-08 SBC Statistics

Through Jan. 12

Team

	All	SBC
Scoring	8th (67.1)	11th (64.7)
Scoring Defense	9th (72.1)	3rd (64.7)
Scoring Margin	11th (-5.0)	7th (0.0)
Field Goal %	8th (.445)	6th (.452)
Field Goal % Def.	13th (.467)	4th (.428)
Free Throw %	8th (.701)	10th (.672)
3-Pt. Field Goal %	12th (.338)	8th (.343)
3-Pt. Field Goal % Def.	12th (.374)	4th (.309)
Rebounding Margin	9th (-1.6)	8th (-1.9)
Assists	9th (12.8)	8th (12.9)
Assist/Turnover Ratio	7th (0.86)	5th (1.01)
Steals	11th (5.65)	13th (4.00)
Blocks	13th (1.88)	13th (1.86)

Individual

	All	SBC
Scoring		
Desmond Yates	8th (14.9)	4th (20.4)
Demetrius Green	21st (11.2)	NA
Kevin Kanaskie	26th (9.9)	NA
Rebounds		
Theryn Hudson	12th (5.6)	7th (6.2)
Demetrius Green	19th (4.6)	16th (5.0)
Field Goal Percentage		
Theryn Hudson	2nd (.608)	3rd (.606)
Desmond Yates	4th (.571)	4th (.600)
Free-Throw Percentage		
Desmond Yates	12th (.813)	14th (.793)
Assists		
Kevin Kanaskie	3rd (3.82)	4th (3.43)
Nigel Johnson	7th (3.29)	6th (3.29)
Assist/Turnover Ratio		
Nigel Johnson	7th (1.56)	4th (1.77)
Kevin Kanaskie	8th (1.38)	7th (1.41)

Blue Raiders enjoy one of best shooting halves ever

Middle Tennessee's 72.7 second-half shooting percentage against Denver was the third-highest in school history for one half and the highest shooting mark for a Blue Raider team in more than 25 years. The single-half record for field goal percentage is 83 percent vs. Akron (2/4/82) and second is 80 percent vs. Tennessee Tech (1/8/81). Each of those marks were also established in the second half. Middle Tennessee's hot-shooting performance in the second half included hitting 13-of-14 shots during one stretch. After the first shot of the half was off the mark, Middle Tennessee players hit six straight before their next miss and then followed with seven consecutive makes before missing another field. Yates was 5-of-5 in the second half, while Demetrius Green was 5-of-6 and Kevin Kanaskie was 3-of-4.

Green enjoys complete game vs. Austin Peay

Junior guard Demetrius Green has provided Middle Tennessee with its most consistent guard play and he delivered his best game as a Blue Raider vs. Austin Peay (12/29/07). Green scored a career-best 24 points - the second-most points by a Blue Raider this season - and he also established career bests for 3-point field goals made (4) and attempted (5). The Lexington, Ky., native was 10-of-13 from the free-throw line, also personal bests.

Blue Raiders are starting to find 3-point stroke

Middle Tennessee knocked down a season-high nine 3-point field goals against Austin Peay (12/29/07) with junior guard Demetrius Green leading the way with a career-best four treys. The Blue Raiders were 9-of-20 from behind the arc for a 45 percent clip. The nine 3-pointers were the most for the Blue Raiders since they connected for the same amount at Troy (2/22/07) and were just one shy of the most they made in a game all of last season. The Blue Raiders continued their shooting trend vs. Denver when they shot a season-high 62.5 percent beyond the arc (5-of-8). Middle Tennessee's top three shooting games beyond the arc this season have taken place in the last seven contests and the Blue Raiders are shooting 40 percent as a team from 3-point range during this stretch.

What's in a name?

Junior forward Desmond Yates' nickname is "Boogie," which he says was given to him by his grandmother when he was 1-year-old. Yates isn't sure why his grandmother gave him the particular nickname but he has always liked it and prefers to go by "Boogie," as opposed to Desmond.

2007-08 FIRSTS

Opponent	First Points	How	Time	First Sub	Time
San Jose State	O'Neil	Free Throw	19:43	Green	16:56
Lipscomb	Green	3-Pointer	19:19	Hethington	15:45
Appalachian State	Kanaskie	Jumper	17:45	Avery	13:28
at Tennessee	Yates	Dunk	15:49	Yates	17:34
Tennessee Wesleyan	Yates	Free Throw	18:06	Gilchrest	15:00
at Belmont	Johnson	Layup	17:37	Hethington	15:37
at Houston	Yates	Jumper	19:38	Hair	13:23
Belmont	Green	Free Throw	19:16	Hair	16:15
vs. Memphis	Green	Layup	18:52	Hair	16:26
Florida International	Hudson	Jumper	19:21	Avery	12:48
at South Alabama	Green	Layup	16:18	Hair	13:14
Austin Peay	Hudson	Dunk	19:45	Hair	15:19
at Western Kentucky	Avery	Free Throw	17:57	Green	14:23
Denver	Johnson	Jumper	19:32	Green	14:29
Florida Atlantic	Hudson	Jumper	17:52	Green	13:08
at Troy	Yates	Layup	18:03	Sain	13:37
New Orleans	Kanaskie	3-Pointer	16:33	Sain	12:07
at Louisiana-Monroe	Kanaskie	3-Pointer	18:01	Green	12:36
North Texas					
at Louisiana-Lafayette					
at Arkansas State					
UALR					
at Florida International					
South Alabama					
Western Kentucky					
at Denver					
at Florida Atlantic					
Troy					

Blue Raider defense strong vs. No. 2 Memphis

After being lit up on the scoreboard and in regard to defensive field goal percentage in the early going, Middle Tennessee's defense has been more representative in the last four games. The Blue Raiders continued their strong defensive play against No. 2 Memphis, holding the high-octane Tigers to 65 points, which was almost 20 points below their 82-point-per-game average. The Blue Raiders held the Tigers' two leading scorers - Chris Douglas-Roberts and Derrick Rose to 17 points below their combined season average of 36 points per game between them. After holding Memphis to 65 points, Middle Tennessee clamped down and allowed just 63 points to Florida International.

Blue Raider defense - Part II

Middle Tennessee's defense pitched another gem at Western Kentucky in a 62-51 setback (1/2/08). The Blue Raiders held the high-octane Hilltoppers to 45.3 percent shooting, four 3-pointers, and the 62 points were not only the second fewest they had scored overall all season and the fewest they have scored at Diddle Arena this season. The 62 points were also 17 below their season average of 79 entering the game. Key in the defensive showpiece was the play of Darren Avery and Demetrius Green, who teamed to limit Courtney Lee to six points - 15 below the 21 he was averaging entering the game.

Blue Raider defense - Part III

Middle Tennessee's trademark defense was once again on display in the 65-64 win at Troy (1/16/08). Troy entered the game as the Sun Belt's top offensive team at 82 points per game but was held almost 20 points below its average. The Blue Raiders held the Trojans to 40 percent shooting from the field and just nine second-half field goals.

Who says you can't get something for free?

Middle Tennessee took advantage of charity in its 86-80 overtime win against Belmont (12/12) when the Blue Raiders shot a sizzling 93 percent (26-of-28) from the charity stripe. In fact, Kevin Kanaskie, who set career marks for free throws made (11) and attempted (13) in the game was the only Blue Raider to miss from the free-throw line. Demetrius Green was 6-of-6 in the game and Desmond Yates connected on all four of his attempts. Yates had a stretch of 15 straight free throws made snapped against South Alabama earlier this season.

Don't count them out

Middle Tennessee has been a strong offensive team in the second half of games so far this season. The Blue Raiders are averaging 36.1 points after intermission. They have scored 41 or more points in the second half six times, including 51 vs. Tennessee Wesleyan, 48 vs. Appalachian State, 47 vs. San Jose State, 44 vs. Houston, 41 vs. South Alabama, and 41 vs. Denver.

80 points or more is usually good news for Blue Raiders

When Middle Tennessee has been able to light up the scoreboard under Head Coach Kermit Davis the results have been staggering. Middle Tennessee has won 96 percent of the 27 games in which it has scored 80 or more points in Davis' five-plus seasons. The Blue Raiders are 26-1 in such games, including a 2-0 mark this season. The only time Middle Tennessee failed to win under Davis when scoring more than 80 was an 85-83 overtime setback at Western Kentucky, Feb. 24, 2005. The Blue Raiders have won 11 straight overall when scoring 80 or more points.

Outshooting opposition a key

Outshooting the opposition does not guarantee victory for Middle Tennessee but it is a trend that comes as close to perfection as any under coach Kermit Davis. The Blue Raiders are 75-9 overall under Davis when the shooting percentage is higher than the opponent. Middle Tennessee had won 29 straight when outshooting the opposition before suffering a 75-69 overtime setback to Toledo last season, despite shooting 58 percent from the field. Overall, Middle Tennessee has won 47 of the last 54 games played when it has a higher shooting percentage than the opposition.

Green strong in Raider debut

Junior guard Demetrius Green's long-awaited debut lived up the hype. Green sat out the 2006-07 season after transferring from Daytona Beach Community College but he made up for lost time with a sensational debut for the Blue Raiders. Green scored 17 points and pulled six rebounds, both game highs, against San Jose State in the season opener. He was 6-of-6 from the field, including 2-of-2 from 3-point range.

Blue Raiders ink two during NCAA Early Signing Period

Middle Tennessee signed two players to national letters of intent during the NCAA Early Signing Period, which began Wednesday (11/14). The Blue Raiders landed in-state prospect DeMario Williams from Culleoka High School, and they also signed Aundra Williams, a highly-regarded forward from Orlando, Fla. DeMario Williams is a top-10 prospect in Tennessee and he averaged 18 points, eight assists and eight rebounds in 2006-07. The 6-3 point guard is a two-time Mr. Basketball Finalist. He is one of two players to be named Mr. Basketball Finalist in Tennessee as a sophomore and junior. The other was former North Carolina standout and NBA first-round pick Brandan Wright. Aundra Williams is a 6-8, 235-pound forward at Boone High in Orlando, Fla.

Players shine in Raider debuts

While Demetrius Green made the most noise in his Blue Raider debut, he was not the only Middle Tennessee player to debut during the First Shot Exempt Tournament. All three Blue Raider newcomers debuted in the tournament and they scored. In addition to Green, Broderick Gilchrest and Uriah Hethington saw action against San Jose State. Gilchrest, a freshman from Memphis, played six minutes and had one point against the Spartans and Hethington, a 6-8 junior forward from Cairo, Ga., played 10 minutes and had four points.

Attendance record falls at Sommet Center

Middle Tennessee established a new "home" attendance record when 18,071 attended its game vs. No. 2 Memphis in the Sun Belt Classic at the Sommet Center in downtown Nashville, Dec. 15. The previous record for a Blue Raider home basketball was 11,807 vs. Western Kentucky, Feb. 26, 2004. That mark still stands as the all-time record at Murphy Center; however, since the game against Memphis was a designated home game for Middle Tennessee it does count on the home attendance. The sellout also set a new record for a regular-season game at the Sommet Center. The previous record was 8,118 when Tennessee played Oklahoma State in the facility, Dec. 18, 2006.

Boyd declared eligible by NCAA

Middle Tennessee freshman guard Antwaun Boyd has been cleared by the NCAA Clearinghouse and declared eligible. A heralded member of Middle Tennessee's 2007 signing class, Boyd will take a redshirt season in 2007-08. He was enrolled at Middle Tennessee as a part-time student in the fall but could not participate in team activities. He was granted partial eligibility by the NCAA following the fall semester and was able to begin practicing with the team while his case was being appealed. Boyd was ranked as one of the Top 10 players in Indiana by numerous rankings and recruiting services after a stellar career at Anderson High School in Anderson, Ind. He was selected to play in the Hoosiers Reunion All-Star Classic and was a McDonald's All-American nominee. Boyd led Anderson to a 24-2 record and a No. 3 state ranking as a junior, when he averaged 17 points, seven rebounds and four assists, and he averaged 20 points, eight rebounds and three assists as a senior.

TV/RADIO SPEED CHART

0 - JOHN HOPSON
5-10 ■ 180 ■ SO
Nashville, Tenn.

2 - BRODERICK GILCHREST
6-0 ■ 175 ■ FR
Memphis, Tenn.

4 - CALVIN O'NEIL
6-4 ■ 195 ■ JR
Newark, N.J.

5 - KEVIN KANASKIE
6-2 ■ 182 ■ JR
State College, Pa.

11 - NIGEL JOHNSON
6-2 ■ 185 ■ JR
Memphis, Tenn.

21 - DINO HAIR
6-9 ■ 206 ■ SO
Picayune, Miss.

22 - DARREN AVERY
6-4 ■ 200 ■ SO
Corinth, Miss.

23 - DEMETRIUS GREEN
6-4 ■ 190 ■ JR
Lexington, Ky.

24 - JOSH SAIN
6-5 ■ 205 ■ FR
Jackson, Tenn.



31 - DESMOND YATES
6-7 ■ 220 ■ SO
Somerville, Tenn.

45 - THERYN HUDSON
6-10 ■ 250 ■ JR
La Vergne, Tenn.

54 - URIAH HETHINGTON
6-8 ■ 220 ■ JR
Cairo, Ga.

KERMIT DAVIS
Head Coach
Sixth season

THOMAS JOHNSON
Assistant Coach
Second season

ARTIE PEPELEA
Assistant Coach
Second season

AL PINKINS
Assistant Coach
Fifth season

BRIAN BURG
Director of Operations
First season

ROSTER

NUMERICAL LISTING

NO.	NAME	POS.	HT.	WT.	CL	HOMETOWN/LAST SCHOOL
0	John Hopson	G	5-10	180	So.	Nashville, Tenn./Martin Luther King HS
2	Broderick Gilchrest	G	6-0	175	Fr.	Memphis, Tenn./Hamilton HS
4	Calvin O'Neil	G	6-4	195	Jr.	Newark, N.J./Lutheran Christian Academy
5	Kevin Kanaskie	G	6-2	182	Jr.	State College, Pa./State College HS
11	Nigel Johnson	G	6-2	185	Jr.	Memphis, Tenn./Tallahassee CC
21	Dino Hair	F	6-9	206	r-So.	Picayune, Miss./Picayune Memorial HS
22	Darren Avery	G	6-4	200	r-So.	Corinth, Miss./Corinth HS
23	Demetrius Green	G	6-4	190	r-Jr.	Lexington, Ky./Daytona Beach CC
24	Josh Sain	G/F	6-5	205	Fr.	Jackson, Tenn./Liberty Tech Magnet HS
31	Desmond Yates	F	6-7	220	r-So.	Somerville, Tenn./Fayette-Ware HS
45	Theryn Hudson	C	6-10	250	Jr.	La Vergne, Tenn./La Vergne HS
54	Uriah Hethington	F	6-8	220	Jr.	Cairo, Ga./Okaloosa Walton JC

ALPHABETICAL LISTING

NO.	NAME	POS.	HT.	WT.	CL	HOMETOWN/LAST SCHOOL
22	Darren Avery	G	6-4	200	r-So.	Corinth, Miss./Corinth HS
2	Broderick Gilchrest	G	6-0	175	Fr.	Memphis, Tenn./Hamilton HS
23	Demetrius Green	G	6-4	190	r-Jr.	Lexington, Ky./Daytona Beach CC
21	Dino Hair	F	6-9	206	r-So.	Picayune, Miss./Picayune Memorial HS
54	Uriah Hethington	F	6-8	220	Jr.	Cairo, Ga./Okaloosa Walton JC
0	John Hopson	G	5-10	180	So.	Nashville, Tenn./Martin Luther King HS
45	Theryn Hudson	C	6-10	250	Jr.	La Vergne, Tenn./La Vergne HS
11	Nigel Johnson	G	6-2	185	Jr.	Memphis, Tenn./Tallahassee CC
5	Kevin Kanaskie	G	6-2	182	Jr.	State College, Pa./State College HS
4	Calvin O'Neil	G	6-4	195	Jr.	Newark, N.J./Lutheran Christian Academy
24	Josh Sain	G/F	6-5	205	Fr.	Jackson, Tenn./Liberty Tech Magnet HS
31	Desmond Yates	F	6-7	220	r-So.	Somerville, Tenn./Fayette-Ware HS

COACHING STAFF

Head Coach: Kermit Davis (Mississippi State, 1982)
Assistant Coach: Thomas Johnson (Montevallo, 1977)
Assistant Coach: Artie Pepelea (Wisconsin-Parkside, 1994)
Assistant Coach: Al Pinkins (North Carolina State, 1998)
Director of Operations: Brian Burg (Mt. Mercy College, 2003)

Pronunciation Guide

Broderick Gilchrest . . . Broad-er-rick GIL-crest
Dino Hair . . . . . Dean-OH
Theryn Hudson . . . . . THAIR-an
Uriah Hethington . . . . . Your-RYE-uh
Kevin Kanaskie . . . . . Kuh-NAS-key

07-08 TRENDS

Overall Record	7-11, 4-4
When the Blue Raiders ...	**they are...**
Play day games	0-0
Play night games	7-11
Lead at halftime	5-2
Trail at halftime	2-9
Tied at halftime	0-0
Lead with 5:00 remaining	6-0
Trail with 5:00 remaining	1-10
Tied with 5:00 remaining	0-1
In overtime	1-0
Shoot better from field than opponent	5-2
Shoot worse from field than opponent	2-8
Shoot same from field as opponent	0-1
Shoot better from 3-point than opponent	5-4
Shoot worse from 3-point than opponent	2-7
Shoot same from 3-point as opponent	0-0
Shoot better from line than opponent	3-6
Shoot worse from line than opponent	4-5
Shoot same from line as opponent	0-0
Outrebound opponent	5-2
Are outrebounded by opponent	2-8
Are even in rebounds with opponent	0-1
Have more offensive rebounds than opponent	5-3
Have fewer offensive rebounds than opponent	1-6
Have the same number of offensive rebounds	1-2
Have more defensive rebounds than opponent	5-1
Have fewer defensive rebounds than opponent	2-10
Have the same number of defensive rebounds	0-0
Have more assists than opponent	5-2
Have fewer assists than opponent	1-8
Have same number of assists	1-1
Commit fewer turnovers than opponent	5-3
Commit more turnovers than opponent	2-5
Commit the same number of turnovers	0-3
Bench outscores opponent's	4-2
Bench is outscored by opponent's	3-9
Bench points are even	0-0
Shoot 50 percent or better	2-1
Shoot less than 50 percent	5-10
Allow opponent to shoot 50 percent or better	0-5
Hold opponent to below 50 percent	7-6

Points Scored/Allowed Summary

Record When Scoring		Record When Allowing
0-2	**40-49**	1-0
0-1	**50-59**	2-0
4-4	**60-69**	3-2
1-4	**70-79**	0-3
1-0	**80-89**	1-5
1-0	**90-99**	0-0
0-0	**100+**	0-1

Record When Margin Is ...

1 (pt.)	2	3	4	5	6
1-1	0-0	0-1	1-0	0-1	2-0
7	**8**	**9**	**10-15**	**16-20**	**20+**
0-1	0-0	1-0	0-4	1-0	1-3

Record By Month

Nov.	Dec.	Jan.	Feb.	March
2-4	2-4	3-3	0-0	0-0

Record By Day of the Week

Sun.	Mon.	Tue.	Wed.	Thurs.	Fri.	Sat.
0-0	0-1	1-1	3-1	0-2	2-0	1-6

Starters/Non-Starters Production Summary

	Starters Total/%Team	Bench Total/% Team
Minutes	2577/70.6	1073/29.4
Points	863/71.4	346/28.6
Rebounds	359/63.9	203/36.1

Miscellaneous Statistics

		Games	Double Figure Scoring	20-Pt. Games	Double Figure Reb(Ast)	Double Doubles
2	Gilchrest	18	0	0	0	0
4	O'Neil	1	1	0	0	0
5	Kanaskie	18	9	0	0	0
11	Johnson	18	4	0	0	0
21	Hair	18	1	0	0	0
22	Avery	18	0	0	0	0
23	Green	18	12	2	0	0
24	Sain	14	5	0	0	0
31	Yates	18	13	7	1	1
45	Hudson	16	6	0	1	0
54	Hethington	13	0	0	0	0

Starting Lineups

Kanaskie, Johnson, Green, Yates, Hudson 4-6
Kanaskie, Johnson, Avery, Yates, Hudson 2-1
Johnson, Avery, Green, Yates, Hudson 1-0
Kanaskie, Johnson, Sain, Avery, Yates 0-1
Kanaskie, Johnson, Green, Avery, Yates 0-1
Kanaskie, Johnson, Gilchrest, Hair, Hethington 0-1
Kanaskie, Johnson, O'Neil, Yates, Hudson 0-1

TEAM HIGHS/LOWS

MIDDLE TENNESSEE HIGHS

POINTS	91	vs. Tennessee Wesleyan (11/23/07)
FG MADE	37	vs. Tennessee Wesleyan (11/23/07)
FG ATT.	67	vs. Appalachian State (11/17/07)
FG PCT	.587 (27-46)	vs. Denver (01/05/08)
3FG MADE	9	vs. Austin Peay (12/29/07)
3FG ATTEMPTS	21	vs. Appalachian State (11/17/07)
3FG PCT	.625 (5-8)	vs. Denver (01/05/08)
FT MADE	26	vs. Belmont (12/12/07)
FT ATT.	32	vs. Lipscomb (11/16/07)
FT PCT.	.929 (26-28)	vs. Belmont (12/12/07)
REBOUNDS	42	vs. Belmont (12/12/07)
ASSISTS	20	vs. Tennessee Wesleyan (11/23/07)
STEALS	13	vs. Tennessee Wesleyan (11/23/07)
BLOCKS	4	2X (last 12/12/07)
TURNOVERS	29	at Tennessee (11/20/07)
FOULS	27	at Tennessee (11/20/07)

OPPONENT HIGHS

POINTS	109	at Tennessee (11/20/07)
FG MADE	37	at Tennessee (11/20/07)
FG ATT.	65	vs. New Orleans (01/19/08)
FG PCT.	.684 (26-38)	vs. Appalachian State (11/17/07)
3FG MADE	16	2X (last 12/01/07)
3FG ATT.	37	vs. Belmont (12/12/07)
3FG PCT.	.667 (8-12)	vs. Appalachian State (11/17/07)
FT MADE	31	vs. Austin Peay (12/29/07)
FT ATT.	36	vs. Austin Peay (12/29/07)
FT PCT.	.905 (19-21)	at Belmont (11/26/07)
REBOUNDS	43	vs. Lipscomb (11/16/07)
ASSISTS	30	at Tennessee (11/20/07)
STEALS	18	at Tennessee (11/20/07)
BLOCKS	8	vs. Memphis (12/15/07)
TURNOVERS	23	2X (last 11/20/07)
FOULS	25	vs. Lipscomb (11/16/07)

MIDDLE TENNESSEE LOWS

POINTS	40	at Tennessee (11/20/07)
FG MADE	13	2X (last 12/15/07)
FG ATT.	42	at Tennessee (11/20/07)
FG PCT	.271 (13-48)	vs. Memphis (12/15/07)
3FG MADE	2	at Tennessee (11/20/07)
3FG ATTEMPTS	8	vs. Denver (01/05/08)
3FG PCT	.167 (2-12)	at Tennessee (11/20/07)
FT MADE	9	vs. Denver (01/05/08)
FT ATT.	12	2X (last 01/05/08)
FT PCT.	.550 (11-20)	at South Alabama (12/22/07)
REBOUNDS	21	at South Alabama (last 12/22/07)
ASSISTS	7	2X (last 01/02/07)
STEALS	3	4X (last 01/19/08)
BLOCKS	0	4X (last 01/19/08)
TURNOVERS	9	vs. Florida Atlantic (01/09/08)
FOULS	19	vs. Tennessee Wesleyan (11/23/07)

OPPONENT LOWS

POINTS	48	vs. Tennessee Wesleyan (11/23/07)
FG MADE	14	vs. Denver (01/05/08)
FG ATT.	36	vs. Denver (01/05/08)
FG PCT.	.333 (16-48)	vs. Tennessee Wesleyan (11/23/07)
3FG MADE	3	2X (last 11/23/07)
3FG ATT.	12	2X (last 12/22/07)
3FG PCT.	.182 (4-22)	vs. Florida Atlantic (01/09/08)
FT MADE	5	vs. Belmont (12/12/07)
FT ATT.	9	vs. Belmont (12/12/07)
FT PCT.	.556 (5-9)	vs. Belmont (12/12/07)
REBOUNDS	17	vs. Denver (01/05/08)
ASSISTS	5	vs. Lipscomb (11/16/07)
STEALS	1	vs. Lipscomb (11/16/07)
BLOCKS	0	4X (last 01/19/08)
TURNOVERS	9	2X (last 01/24/07)
FOULS	14	at Tennessee (11/30/07)

The Last Time a Blue Raider ...

Scored 30+ Points
Desmond Yates (30) vs. New Orleans (1/19/08)
Scored 40+ Points
Milton Dean (41) vs. Southeast Missouri (1/14/94)
Grabbed 15+ Rebounds
Lee Nosse vs. New Mexico State (15) (1/10/02)
Grabbed 20+ Rebounds
Napoleon Rhodes vs. UNC-Greensboro (20) (11/30/02)
Made 5+ Three-pointers
Kevin Kanaskie vs. Troy (5-11) (02/22/07)
Tallied 10+ Assists
Kevin Kanaskie vs. Florida Atlantic (11) (02/24/07)
Had a Double-Double
Desmond Yates vs. Louisiana-Monroe (24 points, 10 rebounds) (01/24/08)

The Last Time the Blue Raiders ...

Scored 100+ Points
vs. Bryan College (115-59) (11/17/01)
Allowed 100+ Points
at Tennessee (109-40) (11/20/07)
Scored 50 or Less Points
vs. Memphis (41) (12/15/07)
Held a Team Under 50 Points
vs. Tennessee Wesleyan (48) (11/23/07)
Shot Better Than 55%
vs. Denver (.587) (27-46) (01/05/08)
Held Opponent Under 40%
vs. Denver (.389) (14-36) (01/05/08)
Beat an Opponent by 20+ Points
vs. Tennessee Wesleyan (43) (11/23/07)
Had 45+ Rebounds
vs. South Dakota State (46) (02/13/06)

GAME-BY-GAME LEADERS

Opponent	Result	Points	Rebounds	Assists	Steals	Blocks
San Jose State	L, 77-78	Green (17)	Green (6)	Johnson (5)	Kanaskie, Yates (2)	Yates (2)
Lipscomb	W, 68-62	Kanaskie (13)	Hudson (5)	Kanaskie (6)	Two with (1)	Two with (1)
Appalachian State	L, 79-84	Kanaskie (14)	Hudson (8)	Kanaskie, Johnson (5)	Seven with (1)	Hudson (1)
at Tennessee	L, 40-109	Kanaskie (9)	Kanaskie, Yates (6)	Kanaskie, Johnson (2)	Sain, Hudson (2)	0
Tennessee Wesleyan	W, 91-48	Green (20)	Hudson (9)	Kanaskie (7)	Kanaskie (4)	Hudson (3)
at Belmont	L, 62-85	Hudson (15)	Hudson, Yates (7)	Kanaskie (4)	Avery (3)	Yates, Gilchrest (1)
at Houston	L, 68-83	Yates (21)	Green (8)	Kanaskie, Green (4)	4 with (4)	Green (1)
Belmont	W, 86-80 (OT)	Yates (20)	Hudson (9)	Johnson (6)	Kanaskie, Green (2)	Hudson (2)
vs. Memphis	L, 41-65	Green, Hudson, Hair (8)	Kanaskie (7)	Johnson, Hair (3)	Kanaskie (4)	0
Florida International	W, 72-63	Yates (23)	Hudson (8)	Johnson (7)	Four with (1)	Green (1)
at South Alabama	L, 61-75	Sain, Yates (13)	Sain (4)	Yates (4)	Hudson, Kanaskie, Yates (2)	Hudson (3)
Austin Peay	L, 75-78	Green (24)	Hudson (7)	Kanaskie (5)	Johnson, Sain (2)	Hair (2)
at WKU	L, 51-62	Yates (16)	Hudson (13)	Yates (2)	Johnson (2)	Yates (1)
Denver	W, 68-50	Yates (23)	Hudson (6)	Kanaskie (9)	Three with (1)	Green(2)
Florida Atlantic	W, 61-57	Yates (14)	Yates (7)	Johnson, Green (3)	Four with (1)	Yates, Hudson (1)
at Troy	W, 65-64	Yates (24)	Green (9)	Kanaskie, Johnson (4)	Kanaskie (2)	0
New Orleans	L, 75-82 (OT)	Yates (30)	Hair (8)	Johnson (4)	Johnson (2)	0
at UL-Monroe	L, 69-82	Yates (24)	Yates (10)	4 with (3)	Green (2)	3 with (1)
North Texas						
at UL-Lafayette						
at Arkansas State						
UALR						
at Florida International						
South Alabama						
WKU						
at Denver						
at Florida Atlantic						
Troy						

INDIVIDUAL SUPERLATIVES

POINTS	30	Yates	vs. New Orleans (01/19/08)
FIELD GOALS MADE	12	Yates	vs. New Orleans (01/19/08)
FIELD GOALS ATT	20	Yates	vs. New Orleans (01/19/08)
FG PCT (min 5 made)	1.000 (6-6)	Green	vs. San Jose State (11/15/07)
3 PT FG MADE	4	Kanaskie 2X, Green	at ULM (01/24/08); vs. Austin Peay (12/29/07)
3 PT FG ATTEMPTS	7	Kanaskie 2X	at Belmont (11/26/07), at ULM (01/24/08)
3 PT FG PCT (min 2 made)	1.000 (2-2)	Four players (2-2)	Yates, Avery, Green, Sain
FT MADE	11	Kanaskie	vs. Belmont (12/12/07)
FT ATT	13	Kanaskie, Green	vs. Belmont (12/12/07); vs. Austin Peay (12/29/07)
FT PCT (min 5 made)	1.000 (6-6)	Green; Hair	vs. Belmont (12/12/07); vs. Memphis (12/15/07)
REBOUNDS	13	Hudson	at WKU (1/2/08)
ASSISTS	9	Kanaskie	vs. Denver (01/05/08)
STEALS	4	Kanaskie (2X)	vs. Tennessee Wesleyan (11/23/07), vs. Memphis (12/15/07)
BLOCKED SHOTS	3	Hudson	vs. Tennessee Wesleyan (11/23/07)

GAME-BY-GAME

Opponent	W/L	FG-FGA	Pct.	3PT-A	Pct.	FT-FTA	Pct.	OR	DR	Tot.	PF	AST	TO	BLK	STL	1H	2H	OT	PTS
at MIDDLE TENNESSEE	L	25-56	.446	6-12	.500	21-29	.724	10	19	29	24	11	14	2	7	30	47	-	77
San Jose State		28-45	.622	7-13	.538	15-24	.625	5	24	29	24	15	20	2	6	39	39	-	78
at MIDDLE TENNESSEE	W	22-47	.468	6-14	.429	18-32	.563	5	25	30	26	12	11	2	3	30	38	-	68
Lipscomb		19-54	.352	3-15	.200	21-33	.636	15	28	43	25	5	13	0	1	31	31	-	62
at MIDDLE TENNESSEE	L	29-67	.433	5-21	.238	16-21	.762	17	13	30	26	14	15	1	7	31	48	-	79
Appalachian State		26-38	.684	8-12	.667	24-32	.750	3	24	27	21	15	23	1	5	35	49	-	84
MIDDLE TENNESSEE	L	13-42	.310	2-12	.167	12-17	.706	6	18	24	27	7	29	0	8	21	19	-	40
at Tennessee		37-57	.649	16-28	.571	19-28	.679	6	25	31	14	30	9	2	18	61	48	-	109
at MIDDLE TENNESSEE	W	37-65	.569	6-20	.300	11-16	.688	10	30	40	19	20	14	4	13	40	51	-	91
Tennessee Wesleyan		16-48	.333	3-13	.231	13-19	.684	6	20	26	18	8	23	1	10	26	22	-	48
MIDDLE TENNESSEE	L	23-55	.418	6-19	.316	10-15	.667	8	16	24	21	10	15	2	8	29	33	-	62
at Belmont		29-58	.500	8-20	.400	19-21	.905	13	27	40	18	17	15	0	10	51	34	-	85
MIDDLE TENNESSEE	L	24-50	.480	7-19	.368	13-20	.650	8	23	31	22	14	16	1	4	24	44	-	68
at Houston		24-47	.511	16-30	.533	19-29	.655	6	22	28	17	20	13	4	9	43	40	-	83
at MIDDLE TENNESSEE	W	27-60	.450	6-18	.333	26-28	.928	14	28	42	9	19	17	4	6	37	37	12	86
Belmont		30-64	.469	15-37	.405	5-9	.556	7	20	27	21	21	15	3	8	38	36	6	80
vs MIDDLE TENNESSEE	L	13-48	.271	4-15	.267	11-12	.917	9	21	30	20	11	20	0	6	22	19	-	41
Memphis		24-53	.453	4-19	.211	13-21	.619	11	27	38	17	12	14	8	12	35	30	-	65
at MIDDLE TENNESSEE	W	27-55	.491	8-17	.471	10-14	.714	9	24	33	15	16	11	1	4	40	32	-	72
Florida International		24-55	.436	6-17	.353	9-12	.750	8	22	30	15	13	13	4	5	27	36	-	63
MIDDLE TENNESSEE	L	23-48	.479	11-20	.250	11-20	.550	6	15	21	26	14	11	7	7	20	41	-	61
at South Alabama		21-46	.457	5-12	.417	28-34	.824	14	25	39	21	15	13	4	5	30	45	-	75
at MIDDLE TENNESSEE	L	24-48	.500	9-20	.450	18-27	.667	9	19	28	24	10	14	3	6	37	38	-	75
Austin Peay		20-49	.408	7-24	.292	31-36	.861	13	21	34	20	10	11	1	10	35	43	-	78
MIDDLE TENNESSEE	L	17-53	.321	5-16	.313	12-14	.857	12	19	31	15	7	14	1	4	19	32	-	51
at Western Kentucky		24-53	.453	4-13	.308	10-12	.833	11	26	37	17	9	14	3	10	35	27	-	62
at MIDDLE TENNESSEE	W	27-46	.587	5-8	.625	9-12	.750	8	20	28	16	14	12	2	3	27	41	-	68
Denver		14-36	.389	5-19	.263	17-21	.810	3	14	17	16	6	14	3	4	24	26	-	50
at MIDDLE TENNESSEE	W	21-53	.396	5-17	.294	14-20	.700	10	22	32	21	10	9	2	4	30	31	-	61
Florida Atlantic		19-46	.413	4-22	.182	15-22	.682	10	28	38	22	10	13	0	4	25	32	-	57
MIDDLE TENNESSEE	W	22-45	.489	5-16	.313	16-24	.667	10	23	33	18	14	20	0	3	39	26	-	65
at Troy		21-52	.404	10-23	.435	12-15	.800	11	18	29	19	9	16	4	11	34	30	-	64
at MIDDLE TENNESSEE	L	28-65	.431	5-18	.278	14-24	.583	13	31	41	25	15	12	0	3	28	38	9	75
New Orleans		28-65	.431	4-17	.235	22-30	.733	10	32	42	24	10	12	0	6	24	42	16	82
MIDDLE TENNESSEE	L	24-62	.387	8-18	.444	13-18	.722	14	21	35	20	15	10	3	3	32	37	-	69
at UL-Monroe		26-60	.433	15-33	.455	15-24	.625	16	26	42	15	14	9	3	3	46	36	-	82
at MIDDLE TENNESSEE																			
North Texas																			
MIDDLE TENNESSEE																			
at UL-Lafayette																			
MIDDLE TENNESSEE																			
at Arkansas State																			
at MIDDLE TENNESSEE																			
UALR																			
MIDDLE TENNESSEE																			
at Florida International																			
at MIDDLE TENNESSEE																			
South Alabama																			
at MIDDLE TENNESSEE																			
Western Kentucky																			
MIDDLE TENNESSEE																			
at Denver																			
MIDDLE TENNESSEE																			
at Florida Atlantic																			
at MIDDLE TENNESSEE																			
Troy																			

2007-08 STATISTICS

SEASON BOX SCORE
OVERALL RECORD: 7-11 (HOME: 6-5, AWAY: 1-6, NEUTRAL: 0-0)

No	Player	GP	GS	Min	Avg	FG	FGA	Pct	3FG	3FGA	Pct	FT	FTA	Pct	OR	DR	Tot	Avg.	PF	FO	A	TO	Blk	Stl	Pts	Avg
31	Yates,Desmond	18	17	534	29.7	111	196	.566	13	23	.565	42	52	.808	30	46	76	4.2	65	4	22	27	9	9	277	15.4
23	Green,Demetrius	18	12	524	29.1	65	146	.445	18	49	.367	53	70	.757	20	65	85	4.7	32	0	33	41	4	12	201	11.2
05	Kanaskie,Kevin	18	17	624	34.7	48	143	.336	28	79	.354	58	77	.753	8	64	72	4.0	41	1	68	47	0	19	182	10.1
04	O'Neil,Calvin	1	1	16	16.0	2	4	.500	0	0	.000	6	8	.750	4	0	4	4.0	2	0	0	0	0	1	10	10.0
45	Hudson,Theryn	16	15	399	24.9	62	102	.608	0	0	.000	25	47	.532	36	54	90	5.6	62	3	9	30	11	9	149	9.3
24	Sain,Josh	14	1	210	15.0	38	89	.427	16	44	.364	4	10	.400	11	26	37	2.6	16	0	14	20	1	9	96	6.9
11	Johnson,Nigel	18	18	545	30.3	39	99	.394	16	42	.381	15	20	.750	8	47	55	3.1	59	4	59	37	1	16	109	6.1
21	Hair,Dino	18	1	244	13.6	17	53	.321	2	13	.154	23	30	.767	10	22	32	1.8	40	3	10	23	7	6	59	3.3
22	Avery,Darren	18	6	264	14.7	19	53	.358	4	16	.250	14	24	.583	12	18	30	1.7	24	0	8	18	0	7	56	3.1
54	Hethington,Uriah	13	1	115	8.8	14	34	.412	0	0	.000	6	13	.462	8	11	19	1.5	12	0	1	3	1	6	34	2.6
02	Gilchrest,Broderick	18	1	174	9.7	11	45	.244	5	30	.167	9	12	.750	1	8	9	0.5	21	0	9	14	1	5	36	2.0
00	Hopson,John	4	1	2	0.5	0	1	.000	0	0	.000	0	0	.000	0	0	0	0.0	0	0	0	0	0	0	0	0.0
TM	TEAM.....														27	26	53	3.1	0			4				
	Total.....	**18**				**426**	**965**	**.441**	**102**	**296**	**.345**	**255**	**363**	**.702**	**175**	**387**	**562**	**31.2**	**374**	**15**	**233**	**264**	**35**	**99**	**1209**	**67.2**
	Opponents.....	**18**				**430**	**926**	**.464**	**140**	**367**	**.381**	**307**	**422**	**.727**	**168**	**429**	**597**	**33.2**	**344**	**-**	**239**	**260**	**43**	**137**	**1307**	**72.6**

SCORE BY PERIODS:	1st	2nd	OT	Total
Middle Tennessee	536	652	21	1209
Opponents	639	646	22	1307

DEADBALL REBOUNDS	Off	Def	Total
Middle Tennessee	42	1	43
Opponents	55	1	56

SUN BELT CONFERENCE -ONLY SEASON BOX SCORE
SUN BELT RECORD: 4-4 (HOME: 3-1, AWAY: 1-3)

No	Player	GP	GS	Min	Avg	FG	FGA	Pct	3FG	3FGA	Pct	FT	FTA	Pct	OR	DR	Tot	Avg.	PF	FO	A	TO	Blk	Stl	Pts	Avg
31	Yates,Desmond	8	8	272	34.0	67	114	.588	7	12	.583	26	33	.788	18	21	39	4.9	28	1	16	11	4	3	167	20.9
23	Green,Demetrius	8	4	247	30.9	30	76	.395	5	21	.238	19	27	.704	9	32	41	5.1	11	0	18	17	3	5	84	10.5
05	Kanaskie,Kevin	8	8	291	36.4	22	63	.349	15	40	.375	21	30	.700	3	26	29	3.6	21	1	27	17	0	6	80	10.0
45	Hudson,Theryn	6	6	155	25.8	20	33	.606	0	0	.000	10	19	.526	16	21	37	6.2	24	1	2	9	4	3	50	8.3
24	Sain,Josh	8	1	137	17.1	23	52	.442	8	24	.333	3	5	.600	7	17	24	3.0	9	0	8	12	1	3	57	7.1
11	Johnson,Nigel	8	8	234	29.3	13	32	.406	6	12	.500	9	13	.692	6	25	31	3.9	29	2	26	14	1	8	41	5.1
21	Hair,Dino	8	0	101	12.6	6	17	.353	1	5	.200	7	11	.636	4	9	13	1.6	14	1	3	9	2	2	20	2.5
22	Avery,Darren	8	5	114	14.3	5	22	.227	2	6	.333	2	4	.500	5	7	12	1.5	11	0	4	2	0	1	14	1.8
02	Gilchrest,Broderick	8	0	47	5.9	2	10	.200	1	6	.167	2	2	1.000	1	4	5	0.6	5	0	1	4	0	0	7	0.9
54	Hethington,Uriah	5	0	25	5.0	1	7	.143	0	0	.000	0	2	.000	2	3	5	1.0	4	0	0	1	1	0	2	0.4
00	Hopson,John	3	1	2	0.7	0	1	.000	0	0	.000	0	0	.000	0	0	0	0.0	0	0	0	0	0	0	0	0.0
TM	TEAM.....														8	10	18	2.6	0			3				
	Total.....	**8**				**189**	**427**	**.443**	**45**	**126**	**.357**	**99**	**146**	**.678**	**79**	**175**	**254**	**31.8**	**156**	**6**	**105**	**99**	**16**	**31**	**522**	**65.2**
	Opponents.....	**8**				**177**	**413**	**.429**	**53**	**156**	**.340**	**128**	**170**	**.753**	**83**	**191**	**274**	**34.2**	**149**	**-**	**86**	**104**	**21**	**48**	**535**	**66.9**

SCORE BY PERIODS:	1st	2nd	OT	Total
Middle Tennessee	235	278	9	522
Opponents	245	274	16	535

DEADBALL REBOUNDS	Off	Def	Total
Middle Tennessee	14	1	15
Opponents	19	1	20

INDIVIDUAL PLAYER HIGHS

#0 JOHN HOPSON

	Season	Career
Points	0	Same
Field Goals	0	Same
3-Pt Field Goals	0	Same
Rebounds	0	1, vs. Fla. International (2/15/07)
Assists	0	Same
Blocked Shots	0	Same
Steals	1, vs. Belmont (12/12/07)	Same
Minutes	0	5, 2X

#2 BRODERICK GILCHREST

	Season	Career
Points	8, vs. Tenn. Wesleyan (11/23/07)	Same
Field Goals	2, 3X (last 12/29/07)	Same
3-Pt Field Goals	2, vs. Tenn. Wesleyan (11/23/07)	Same
Rebounds	3, at South Alabama (12/22/07)	Same
Assists	4, vs. Tenn. Wesleyan (11/23/07)	Same
Blocked Shots	1, at Belmont (11/26/07)	Same
Steals	1, 4X (last 12/29/07)	Same
Minutes	23, vs. Tenn. Wesleyan (11/23/07)	Same

#4 CALVIN O'NEIL

	Season	Career
Points	10, vs. San Jose St. (11/15/07)	21, at Troy (2/28/07)
Field Goals	2, vs. San Jose St. (11/15/07)	6, 3X (last 2/28/07)
3-Pt Field Goals	0	2, 2X (last 1/27/07)
Rebounds	0	8, 2X (last 11/20/06)
Assists	0	6, 2X (last 2/22/07)
Blocked Shots	0	1, 6X (last 2/28/07)
Steals	1, vs. San Jose St. (11/15/07)	3, 2X (last 2/11/06)
Minutes	16, vs. San Jose St. (11/15/07)	40, at New Orleans (1/13/07)

#5 KEVIN KANASKIE

	Season	Career
Points	16, vs. Belmont (12/12/07)	26, at Troy (2/22/07)
Field Goals	5, at Belmont (11/26/07)	10, at Troy (2/22/07)
3-Pt Field Goals	4, 2X (last 01/24/08)	5, 3X (last 2/22/07)
Rebounds	7, vs. Memphis (12/15/07)	8, 3X (last 3/5/07)
Assists	9, vs. Denver (01/05/08)	13, vs. UL-Lafayette (1/27/07)
Blocked Shots	0	1, 4X (last 2/3/07)
Steals	4, 2X (last 12/15/07)	4, 3X (last 12/15/07)
Minutes	40, 2X (last 01/24/08)	44, vs. South Ala. (03/04/07)

#11 NIGEL JOHNSON

	Season	Career
Points	10, 4X (last 01/02/08)	14, vs. Western Ky. (12/28/06)
Field Goals	4, 3X (last 01/02/08)	4, 6X (last 01/02/08)
3-Pt Field Goals	2, 3X (last 01/02/08)	3, vs. Florida Atlantic (2/24/07)
Rebounds	7, vs. Belmont (12/12/07)	7, 5X (last 12/12/07)
Assists	7, vs. Fla. International (12/18/07)	Same
Blocked Shots	1, at South Alabama (12/22/07)	1, 3X (last 12/22/07)
Steals	2, 4X (last 01/02/08)	5, vs. Toledo (11/18/06)
Minutes	38, vs. Belmont (12/12/07)	40, 2X (last 2/28/07)

#21 DINO HAIR

	Season	Career
Points	10, vs. App. St. (11/17/07)	Same
Field Goals	7, vs. New Orleans (01/19/08)	Same
3-Pt Field Goals	1, 2X (last 12/18/07)	2, at Troy (2/22/07)
Rebounds	8, vs. New Orleans (01/19/08)	Same
Assists	3, vs. Memphis (12/15/07)	Same
Blocked Shots	2, vs. Austin Peay (12/29/07)	Same
Steals	1, 4X (last 12/18/07)	1, 7X (last 12/18/07)
Minutes	28, vs. Memphis (12/15/07)	Same

#22 DARREN AVERY

	Season	Career
Points	8, vs. Tenn. Wesleyan (11/23/07)	15, at UL-Monroe (2/8/07)
Field Goals	3, 2X (last 11/23/07)	4, at UL-Monroe (2/8/07)
3-Pt Field Goals	2, at Houston (12/1/07)	3, 2X (last 2/8/07)
Rebounds	6, vs. Austin Peay (12/29/07)	Same
Assists	2, at UL-Monroe (01/24/08)	3, vs. Fla. International (2/15/07)
Blocked Shots	0	1, vs. UL-Lafayette (1/27/07)
Steals	3, at Belmont (11/26/07)	Same
Minutes	23, at ULM (01/24/08)	28, at UL-Monroe (2/8/07)

#23 DEMETRIUS GREEN

	Season	Career
Points	24, vs. Austin Peay (12/29/07)	Same
Field Goals	8, vs. Tenn. Wesleyan (11/23/07)	Same
3-Pt Field Goals	4, vs. Austin Peay (12/29/07)	Same
Rebounds	9, at Troy (01/16/08)	Same
Assists	4, 2X (last 12/18/07)	Same
Blocked Shots	2, vs. Denver (01/05/08)	Same
Steals	2, 2X (last 01/24/08)	Same
Minutes	43, vs. New Orleans (01/19/08)	Same

#24 JOSH SAIN

	Season	Career
Points	13, 2X (Last 01/19/08))	Same
Field Goals	6, vs. New Orleans (01/19/08)	Same
3-Pt Field Goals	3, 2X (last 12/22/07)	Same
Rebounds	5, 2X (last 01/19/08)	Same
Assists	3, vs. Belmont (12/12/07)	Same
Blocked Shots	1, at UL-Monroe (01/24/08)	Same
Steals	1, vs. Lipscomb (11/16/07)	Same
Minutes	28, vs. New Orleans (01/19/08)	Same

#31 DESMOND YATES

	Season	Career
Points	30, vs. New Orleans (01/19/08)	Same
Field Goals	12, vs. New Orleans (01/19/08)	Same
3-Pt Field Goals	2, 3X (last 01/19/08)	4, vs. Arkansas State (1/17/07)
Rebounds	10, at UL-Monroe (01/24/08)	Same
Assists	4, at South Alabama (12/22/07)	Same
Blocked Shots	2, vs. San Jose. St. (11/15/07)	2, 3X (last 11/15/07)
Steals	2, 3X (last 12/22/07)	2, 4X (last 12/22/07)
Minutes	39, vs. New Orleans (01/19/08)	Same

#45 THERYN HUDSON

	Season	Career
Points	16, 2X (last 12/18/07)	Same
Field Goals	8, vs. Belmont (12/12/07)	Same
3-Pt Field Goals	0	Same
Rebounds	13, at WKU (01/02/08)	Same
Assists	2, 2X (last 11/23/07)	2, 5X (last 11/23/07)
Blocked Shots	3, 2X (last 12/22/07)	3, 3X (last 12/22/07)
Steals	2, at South Alabama (12/22/07)	3, vs. Arkansas State (1/17/07)
Minutes	34, vs. Belmont (12/12/07)	30, vs. Cumberland (11/13/06)

#54 URIAH HETHINGTON

	Season	Career
Points	8, vs. Tenn. Wesleyan (11/23/07)	Same
Field Goals	3, vs. Tenn. Wesleyan (11/23/07)	Same
3-Pt Field Goals	0	Same
Rebounds	3, 3X (last 11/26/07)	Same
Assists	0	Same
Blocked Shots	1, at South Alabama (12/22/07)	Same
Steals	2, at Belmont (last 11/26/07)	Same
Minutes	15, at Belmont (11/26/07)	Same

BOX SCORES

Game 1 — Murphy Center (2,745)

SAN JOSE STATE 78
MIDDLE TENNESSEE 77

Nov. 15, 2007 - Murfreesboro, Tenn.

SJSU (1-0)	FG	3FG	FT	REB	F	TP	A	T	B	S	MIN
01 Pierce *	5-10	3-7	0-0	0-4-4	3	13	1	4	0	0	28
05 Graham *	5-7	1-1	5-7	1-2-3	1	16	4	8	0	3	34
22 Webster *	6-7	0-0	3-8	1-5-6	4	15	3	2	1	0	32
24 Hill *	3-6	1-2	2-2	1-0-1	3	9	3	0	0	1	23
40 Caballero *	1-1	0-0	0-0	0-0-0	4	2	2	0	0	0	6
11 Goins	0-1	0-1	0-0	0-0-0	0	0	1	0	0	0	2
20 Wright	4-5	0-0	0-0	0-3-3	1	8	1	2	0	1	16
21 Thomas	1-2	0-0	3-5	0-4-4	2	5	0	1	0	1	13
32 Peterson	2-2	2-2	2-2	0-3-3	2	8	0	1	0	0	13
44 Holloway	1-3	0-0	0-0	1-1-2	4	2	0	1	1	0	29
50 Fleming	0-1	0-0	0-0	0-0-0	0	0	0	1	0	0	4
TEAM				1-2-3							
Totals	**28-45**	**7-13**	**15-24**	**5-24-29**	**24**	**78**	**15**	**20**	**2**	**6**	**200**
FG	**1st Half: 16-24 66.7**				**2nd Half: 12-21 57.1**						**Game: 62.2**
3-Pt. FG	**1st Half: 4-7 57.1**				**2nd Half: 3-6 50.0**						**Game: 53.8**
FT	**1st Half: 15-24 62.5**				**2nd Half: 12-18 66.7**						**Game: 62.5**

MT (0-1)	FG	3FG	FT	REB	F	TP	A	T	B	S	MIN
04 O'Neil *	2-4	0-0	6-8	4-0-4	2	10	0	0	0	1	16
05 Kanaskie *	2-9	1-4	6-7	0-4-4	3	11	2	2	0	2	35
11 Johnson *	4-11	2-4	0-0	0-1-1	3	10	5	1	0	0	35
31 Yates *	6-11	1-2	3-6	0-4-4	2	16	1	2	2	2	38
45 Hudson *	2-6	0-0	0-0	1-2-3	3	4	2	2	0	0	25
02 Gilchrest	0-0	0-0	1-2	0-1-1	1	1	1	0	0	0	6
21 Hair	0-3	0-0	0-0	0-0-0	2	0	0	1	0	1	6
22 Avery	1-2	0-0	2-2	1-2-3	3	4	0	2	0	0	10
23 Green	6-6	2-2	3-4	2-4-6	3	17	0	4	0	1	19
54 Hethington	2-4	0-0	0-0	0-0-0	2	4	0	0	0	0	10
TEAM				2-1-3							
Totals	**25-56**	**6-12**	**21-29**	**10-19-29**	**24**	**77**	**11**	**14**	**2**	**7**	**200**
FG	**1st Half: 8-26 30.8**				**2nd Half: 17-30 56.7**						**Game: 44.6**
3-Pt. FG	**1st Half: 2-5 40.0**				**2nd Half: 4-7 57.1**						**Game: 50.0**
FT	**1st Half: 12-17 70.6**				**2nd Half: 9-12 75.0**						**Game: 72.4**

Score by Periods	1st	2nd	Total
San Jose State	39	39	78
Middle Tennessee	30	47	77

Game 2 — Murphy Center (3,010)

LIPSCOMB 62
MIDDLE TENNESSEE 68

Nov. 16, 2007 - Murfreesboro, Tenn.

LIPSCOMB (0-4)	FG	3FG	FT	REB	F	TP	A	T	B	S	MIN
14 ARD *	4-16	1-6	6-10	2-1-3	3	15	2	3	0	0	30
20 DANIELS *	0-5	0-3	0-0	0-2-2	3	0	0	2	0	0	28
35 BROWN *	4-6	1-2	1-2	3-10-13	4	10	1	0	0	0	32
40 RFAFF *	2-5	0-0	2-2	2-0-2	5	6	0	1	0	0	16
42 LUSK *	5-6	1-1	5-10	1-1-2	0	16	1	1	0	1	34
00 SLATER	0-3	0-2	3-3	0-4-4	3	3	0	2	0	0	13
03 SEAFORD	0-2	0-1	0-0	0-2-2	0	0	1	0	0	0	10
34 HODZIG	2-6	0-0	3-4	3-4-7	3	7	0	1	0	0	16
43 HOPKINS	2-5	0-0	1-2	2-4-6	4	5	0	3	0	0	21
TEAM				2-0-2							
Totals	**19-54**	**3-15**	**21-33**	**15-28-43**	**25**	**62**	**5**	**13**	**0**	**1**	**200**
FG	**1st Half: 10-24 41.7**				**2nd Half: 9-30 30.0**						**Game: 35.2**
3-Pt. FG	**1st Half: 2-6 33.3**				**2nd Half: 1-9 11.1**						**Game: 20.0**
FT	**1st Half: 9-11 81.8**				**2nd Half: 12-22 54.5**						**Game: 63.6**

MT (1-1)	FG	3FG	FT	REB	F	TP	A	T	B	S	MIN
05 Kanaskie *	2-8	1-3	8-10	0-4-4	2	13	6	3	0	0	36
11 Johnson *	1-2	1-2	2-2	0-4-4	5	5	2	1	0	0	34
23 Green *	3-5	1-2	0-0	0-3-3	3	7	1	4	0	1	24
31 Yates *	5-8	1-1	0-0	1-2-3	5	11	0	0	1	0	26
45 Hudson *	4-7	0-0	1-4	2-3-5	4	9	1	0	0	0	21
02 Gilchrest	0-2	0-1	2-2	0-0-0	1	2	0	0	0	0	8
21 Hair	1-2	0-0	2-2	1-2-3	5	4	0	0	1	0	10
22 Avery	1-2	0-1	2-8	0-1-1	0	4	1	1	0	0	16
24 Sain	3-7	2-4	1-2	0-3-3	1	9	1	2	0	1	13
54 Hethington	2-4	0-0	0-2	0-1-1	0	4	0	0	0	1	12
TEAM				1-2-3							
Totals	**22-47**	**6-14**	**18-32**	**5-25-30**	**26**	**68**	**12**	**11**	**2**	**3**	**200**
FG	**1st Half: 11-28 39.3**				**2nd Half: 11-19 57.9**						**Game: 46.8**
3-Pt. FG	**1st Half: 3-8 37.5**				**2nd Half: 3-6 50.0**						**Game: 42.9**
FT	**1st Half: 5-10 50.0**				**2nd Half: 13-22 59.1**						**Game: 56.3**

Score by Periods	1st	2nd	Total
Lipscomb	31	31	62
Middle Tennessee	30	38	68

Game 3 — Murphy Center (3,605)

APPALACHIAN STATE 84
MIDDLE TENNESSEE 79

Nov. 17, 2007 - Murfreesboro, Tenn.

APP ST. (2-2)	FG	3FG	FT	REB	F	TP	A	T	B	S	MIN
01 ABRAHAM *	0-1	0-1	3-4	0-1-1	2	3	3	0	0	0	20
02 CLAYTON *	5-7	0-0	5-5	1-5-6	3	15	2	4	0	3	28
21 BERMUDEZ *	4-5	1-1	2-3	0-4-4	3	11	1	3	0	0	21
23 BRAND *	3-4	2-3	5-8	0-4-4	4	13	2	4	0	0	40
55 MINTER *	3-5	0-0	5-6	1-3-4	4	11	3	4	1	0	19
00 SIMS	2-5	1-2	4-4	0-2-2	0	9	2	2	0	1	21
15 BOOTH	0-0	0-0	0-0	0-0-0	0	0	0	0	0	0	2
32 BUTTS	1-1	0-0	0-2	1-2-3	2	2	0	0	0	0	6
40 BOWNE	4-5	0-0	0-0	0-1-1	2	8	2	3	0	0	20
41 McL-WILLIAMS	4-5	4-5	0-0	0-0-0	1	12	0	2	0	1	23
TEAM				0- 2-2				1			
Totals	**26-38**	**8-12**	**24-32**	**3-24-27**	**21**	**84**	**15**	**23**	**1**	**5**	**200**
FG	**1st Half: 14-18 77.8**				**2nd Half: 12-20 60.0**						**Game: 68.4**
3-Pt. FG	**1st Half: 4-7 57.1**				**2nd Half: 4-5 80.0**						**Game: 66.7**
FT	**1st Half: 3-7 42.9**				**2nd Half: 21-25 84.0**						**Game: 75.0**

MT (1-2)	FG	3FG	FT	REB	F	TP	A	T	B	S	MIN
05 Kanaskie *	3-10	2-5	6-7	1-1-2	1	14	5	1	0	1	32
11 Johnson *	3-10	0-3	0-0	1-0-1	3	6	5	3	0	1	36
23 Green *	2-6	0-1	2-2	1-4-5	1	6	0	0	0	0	28
31 Yates *	3-5	0-0	0-0	0-1-1	5	6	0	0	0	1	18
45 Hudson *	3-6	0-0	3-6	5-3-8	4	9	0	4	1	1	24
02 Gilchrest	2-5	0-3	0-0	0-0-0	1	4	2	1	0	1	7
21 Hair	4-7	0-2	2-2	1-2-3	4	10	2	3	0	0	20
22 Avery	3-5	0-0	1-1	1-2-3	3	7	0	3	0	1	17
24 Sain	4-10	3-7	0-1	3-0-3	2	11	0	0	0	0	9
54 Hethington	2-3	0-0	2-2	1-0-1	2	6	0	0	0	1	9
TEAM				3-0 -3							
Totals	**29-67**	**5-21**	**16-21**	**17-13-30**	**26**	**79**	**14**	**15**	**1**	**7**	**200**
FG	**1st Half: 12-24 50.0**				**2nd Half: 17-43 39.5**						**Game: 43.3**
3-Pt. FG	**1st Half: 0-7 0.0**				**2nd Half: 5-14 35.7**						**Game: 23.8**
FT	**1st Half: 7-9 77.8**				**2nd Half: 9-12 75.0**						**Game: 76.2**

Score by Periods	1st	2nd	Total
Appalachian State	35	49	84
Middle Tennessee	31	48	79

Game 4 — Thompson-Boling Arena (18,592)

MIDDLE TENNESSEE 40
NO. 7 TENNESSEE 109

Nov. 20, 2007 - Knoxville, Tenn.

MT (1-3)	FG	3FG	FT	REB	F	TP	A	T	B	S	MIN
21 Hair *	0-1	0-0	2-4	0-2-2	1	2	0	3	0	1	11
54 Hethington *	1-3	0-0	0-0	2-1-3	1	2	0	1	0	1	13
02 Gilchrest *	1-4	0-2	0-0	0-0-0	4	2	0	1	0	1	19
05 Kanaskie *	3-10	1-4	2-2	0-6-6	3	9	2	4	0	0	30
11 Johnson *	3-6	1-2	0-1	0-0-0	4	7	2	2	0	1	28
22 Avery	0-3	0-2	2-2	0-0-0	0	2	0	4	0	0	14
23 Green	0-2	0-0	2-4	0-3-3	4	2	1	7	0	0	24
24 Sain	1-6	0-2	0-0	0-0-0	1	2	0	1	0	2	10
31 Yates	1-3	0-0	2-2	1-5-6	4	4	1	4	0	0	31
45 Hudson	3-4	0-0	2-2	2-1-3	5	8	1	2	0	2	20
Totals	**13-42**	**2-12**	**12-17**	**6-18-24**	**27**	**40**	**7**	**29**	**0**	**8**	**200**
FG	**1st Half: 6-22 27.3**				**2nd Half: 7-20 35.0**						**Game: 31.0**
3-Pt. FG	**1st Half: 2-7 28.6**				**2nd Half: 0-5 0.0**						**Game: 16.7**
FT	**1st Half: 7-9 77.8**				**2nd Half: 6-10 60.0**						**Game: 70.6**

UT (4-0)	FG	3FG	FT	REB	F	TP	A	T	B	S	MIN
01 Smith *	4-5	0-0	3-4	0-2-2	2	11	2	1	0	1	21
04 Chism *	2-6	0-1	1-2	2-3-5	2	5	2	0	0	1	13
02 Smith *	11-15	7-11	3-4	0-3-3	0	32	3	1	0	2	19
05 Lofton *	6-9	5-8	0-0	0-3-3	0	17	7	0	1	0	23
15 Howell *	3-4	3-4	0-0	1-2-3	1	9	7	0	0	3	21
12 Smith	3-4	0-0	6-7	0-2-2	3	12	2	0	0	2	16
22 Pearl	0-0	0-0	0-0	0-0-0	1	0	0	2	0	1	8
23 Tatum	3-6	1-2	2-4	0-2-2	2	9	1	3	0	4	20
24 Wild	0-0	0-0	0-0	0-0-0	0	0	0	0	0	1	4
25 Tabb	1-1	0-0	0-0	0-3-3	0	2	1	0	0	1	15
32 Crews	3-4	0-0	3-5	0-3-3	3	9	3	2	0	1	22
34 Childress	1-3	0-2	1-2	2-2-4	0	3	1	0	1	1	14
40 Daniels-Mulholland	0-0	0-0	0-0	0-0-0	0	0	0	0	0	0	2
Totals	37-57	16-28	19-28	6-25-31	14	109	30	9	2	18	200
FG	**1st Half: 20-32 62.5**				**2nd Half: 17-25 68.0**						**Game: 64.9**
3-Pt. FG	**1st Half: 8-15 53.3**				**2nd Half: 8-13 61.5**						**Game: 57.1**
FT	**1st Half: 13-18 72.2**				**2nd Half: 6-10 60.0**						**Game: 67.9**

Score by Periods	1st	2nd	Total
Middle Tennessee	21	19	40
Tennessee	61	48	109

BOX SCORES

Game 5 — *Murphy Center (2,492)*

TENNESSEE WESLEYAN 48

MIDDLE TENNESSEE 91

Nov. 23, 2007 - Murfreesboro, Tenn.

TW (1-4)	FG	3FG	FT	REB	F	TP	A	T	B	S	MIN
03 Gulmire *	1-7	1-3	0-0	0-3-3	3	3	1	3	0	1	31
11 Gaskin *	7-13	1-4	4-6	1-1-2	3	19	2	2	1	2	32
12 Miller *	0-4	0-2	2-2	1-2-3	0	2	1	3	0	0	22
23 Jackson *	1-5	0-1	1-2	1-2-3	2	3	0	3	0	3	24
32 Towry *	2-3	0-0	2-3	1-4-5	2	6	1	2	0	1	23
02 Adams	0-0	0-0	0-0	0-0-0	2	0	0	1	0	1	8
05 Armstrong	0-0	0-0	0-0	0-1-1	0	0	0	3	0	0	9
15 Overstreet	1-5	1-2	2-2	0-0-0	1	5	0	1	0	0	17
25 Maclin	3-7	0-1	2-4	1-3-4	3	8	2	4	0	1	20
33 Suiter	1-4	0-0	0-0	0-2-2	2	2	1	1	0	1	14
TEAM				1-2-3							
Totals	**16-48**	**3-13**	**13-19**	**6-20-26**	**18**	**48**	**8**	**23**	**1**	**10**	**200**
FG	**1st Half: 9-29 31.0**				**2nd Half: 7-19 36.8**						**Game: 33.3**
3-Pt. FG	**1st Half: 3-11 27.3**				**2nd Half: 0-2 0.0**						**Game: 23.1**
FT	**1st Half: 5-6 83.3**				**2nd Half: 8-13 61.5**						**Game: 68.4**

MT (2-3)	FG	3FG	FT	REB	F	TP	A	T	B	S	MIN
05 Kanaskie *	3-7	0-2	0-2	0-6-6	3	6	7	4	0	4	31
11 Johnson *	4-5	2-3	0-0	0-5-5	1	10	5	2	0	2	26
23 Green *	8-12	2-4	2-2	1-4-5	3	20	2	2	0	1	23
31 Yates *	6-10	0-1	2-2	3-2-5	2	14	0	0	0	2	25
45 Hudson *	5-9	0-0	1-2	3-6-9	4	11	2	3	3	1	26
02 Gilchrest	2-7	2-6	2-2	0-0-0	2	8	4	2	0	0	23
21 Hair	3-7	0-3	0-0	0-1-1	1	6	0	0	1	1	15
22 Avery	3-5	0-1	2-3	1-2-3	2	8	0	1	0	1	17
54 Hethington	3-3	0-0	2-3	1-2-3	1	8	0	0	0	1	14
TEAM				1-2-3							
Totals	**37-65**	**6-20**	**11-16**	**10-30-40**	**19**	**91**	**20**	**14**	**4**	**13**	**200**
FG	**1st Half: 16-32 50.0**				**2nd Half: 21-33 63.6**						**Game: 56.9**
3-Pt. FG	**1st Half: 4-11 36.4**				**2nd Half: 2-9 22.2**						**Game: 30.0**
FT	**1st Half: 4-4 100.0**				**2nd Half: 7-12 58.3**						**Game: 68.8**

Score by Periods	1st	2nd	Total
Tennessee Wesleyan	26	22	48
Middle Tennessee	40	51	91

Game 6 — *Curb Event Center (1,516)*

MIDDLE TENNESSEE 62

BELMONT 85

Nov. 26, 2007 - Nashville, Tenn.

MT (2-4)	FG	3FG	FT	REB	F	TP	A	T	B	S	MIN
31 Yates *	3-9	0-1	0-0	3-4-7	4	6	1	2	1	1	21
45 Hudson *	6-9	0-0	3-4	1-6-7	3	15	0	2	0	1	25
05 Kanaskie *	5-8	4-7	0-1	0-1-1	2	14	4	1	0	0	32
11 Johnson*	2-5	0-2	0-0	0-1-1	5	4	3	2	0	1	33
23 Green *	4-8	2-4	2-2	2-0-2	0	12	2	3	0	0	35
02 Gilchrest	0-3	0-2	2-2	0-1-1	2	2	0	2	1	0	9
21 Hair	0-3	0-0	1-2	1-0-1	2	1	0	1	0	0	11
22 Avery	1-5	0-3	2-2	1-0-1	2	4	0	1	0	3	19
54 Hethington	2-5	0-0	0-2	0-3-3	1	4	0	1	0	2	15
TEAM											
Totals	**23-55**	**6-19**	**10-15**	**8-16-24**	**21**	**62**	**10**	**15**	**2**	**8**	**200**
FG	**1st Half: 12-24 50.0**				**2nd Half: 11-31 35.5**						**Game: 41.8**
3-Pt. FG	**1st Half: 3-8 37.5**				**2nd Half: 3-11 27.3**						**Game: 31.6**
FT	**1st Half: 2-3 66.7**				**2nd Half: 8-12 66.7**						**Game: 66.7**

BU (5-2)	FG	3FG	FT	REB	F	TP	A	T	B	S	MIN
30 DOTSON *	8-10	2-2	0-0	1-5-6	1	18	1	1	0	1	24
33 PEEPLES *	3-3	0-0	2-2	0-3-3	1	8	2	2	0	1	22
20 WICKE *	1-7	1-5	0-0	1-0-1	1	3	5	1	0	2	21
24 HARE *	4-8	2-2	0-0	0-2-2	2	10	3	0	0	2	22
40 HARRIS *	0-4	0-1	4-4	3-2-5	2	4	1	0	0	0	19
02 DANSBY	5-7	1-2	3-3	2-4-6	2	14	0	2	0	1	16
03 BELCHER	2-6	1-3	0-0	3-1-4	1	5	1	0	0	0	13
12 RENFROE	3-3	1-1	5-6	1-5-6	1	12	2	3	0	1	22
13 HOUSE	1-4	0-2	2-2	1-1-2	1	4	0	2	0	0	13
14 HOUSE	1-2	0-1	0-0	0-0-0	1	2	0	1	0	0	4
23 DEJWOREK	0-0	0-0	0-0	0-0-0	2	0	1	1	0	0	8
32 CAMPBELL	1-4	0-1	3-4	1-2-3	3	5	1	2	0	2	16
TEAM				0- 2-2							
Totals	**29-58**	**8-20**	**19-21**	**13-27-40**	**18**	**85**	**17**	**15**	**0**	**10**	**200**
FG	**1st Half: 18-31 58.1**				**2nd Half: 11-27 40.7**						**Game: 50.0**
3-Pt. FG	**1st Half: 7-11 63.6**				**2nd Half: 1-9 11.1**						**Game: 40.0**
FT	**1st Half: 8-9 88.9**				**2nd Half: 11-12 91.7**						**Game: 90.5**

Score by Periods	1st	2nd	Total
Middle Tennessee	29	33	62
Belmont	51	34	85

Game 7 — *Hofheinz Pavilion (3,214)*

MIDDLE TENNESSEE 68

HOUSTON 83

Dec. 1, 2007 - Houston, Texas

MT (2-5)	FG	3FG	FT	REB	F	TP	A	T	B	S	MIN
31 Yates *	9-12	0-1	3-3	1-3-4	4	21	1	5	0	0	29
45 Hudson *	3-4	0-0	2-5	0-2-2	5	8	0	2	0	1	24
05 Kanaskie *	3-8	2-5	0-0	1-5-6	2	8	4	4	0	0	39
11 Johnson *	2-8	1-3	2-2	1-1-2	2	7	2	3	0	0	27
23 Green *	3-7	1-4	4-6	1-7-8	1	11	4	0	1	1	34
02 Gilchrest	1-5	1-4	0-2	0-1-1	2	3	1	1	0	1	17
21 Hair	0-1	0-0	0-0	0-0-0	5	0	0	0	0	1	6
22 Avery	2-2	2-2	0-0	1-0-1	1	6	1	1	0	0	13
54 Hethington	1-3	0-0	2-2	1-0-1	0	4	1	0	0	0	11
TEAM				2-4-6							
Totals	**24-50**	**7-19**	**13-20**	**8-23-31**	**22**	**68**	**14**	**16**	**1**	**4**	**200**
FG	**1st Half: 8-21 38.1**				**2nd Half: 16-29 55.2**						**Game: 48.0**
3-Pt. FG	**1st Half: 2-7 28.6**				**2nd Half: 5-12 41.7**						**Game: 36.8**
FT	**1st Half: 6-6 100.0**				**2nd Half: 7-14 50.0**						**Game: 65.0**

UH (7-1)	FG	3FG	FT	REB	F	TP	A	T	B	S	MIN
01 DOWELL *	2-5	2-4	3-5	1-3-4	4	9	3	2	1	1	29
42 TONEY *	2-3	0-0	0-1	2-1-3	2	4	1	1	1	0	30
00 LEWIS *	2-4	1-1	0-0	1-0-1	2	5	2	1	0	0	22
03 McKIVER *	9-15	9-14	5-8	0-2-2	3	32	2	3	0	1	31
32 PANE *	1-4	0-1	1-2	0-3-3	3	3	2	1	0	1	18
02 NIXON	3-9	2-6	6-7	0-2-2	2	14	7	3	1	0	31
05 MALONE	1-3	1-3	0-0	0-1-1	0	3	3	0	0	2	18
24 MOUKOURY	1-1	0-0	1-2	0-1-1	0	3	0	1	1	2	8
33 McGLOSTER	1-1	1-1	0-0	1-0-1	1	3	0	0	0	0	3
50 COUSIN	2-2	0-0	3-4	1-6-7	0	7	0	1	0	2	10
TEAM				0-3-3							
Totals	**24-47**	**16-30**	**19-29**	**6-22-28**	**17**	**83**	**20**	**13**	**4**	**9**	**200**
FG	**1st Half: 14-23 60.9**				**2nd Half: 10-24 41.7**						**Game: 51.1**
3-Pt. FG	**1st Half: 10-16 62.5**				**2nd Half: 6-14 42.9**						**Game: 53.3**
FT	**1st Half: 5-9 55.6**				**2nd Half: 14-20 70.0**						**Game: 65.6**

Score by Periods	1st	2nd	Total
Middle Tennessee	24	44	68
Houston	43	40	83

Game 8 — *Murphy Center (2,812)*

BELMONT 80

MIDDLE TENNESSEE 86 (OT)

Dec. 12, 2007 - Murfreesboro, Tennessee

BU (6-4)	FG	3FG	FT	REB	F	TP	A	T	B	S	MIN
02 DANSBY *	7-12	1-3	0-1	1-4-5	2	15	0	2	0	0	30
12 RENFROE *	1-3	1-3	3-4	1-3-4	5	6	5	2	1	3	22
20 WICKE *	4-13	2-9	0-0	0-2-2	5	10	5	2	0	0	37
24 HARE *	4-14	2-8	1-2	0-2-2	0	11	1	1	0	3	38
33 PEEPLES *	2-3	0-0	0-0	1-1-2	3	4	3	1	0	1	22
03 BELCHER	5-7	5-6	0-0	0-2-2	2	15	2	2	1	0	21
13 HOUSE	1-1	1-1	0-0	1-1-2	1	3	0	0	0	0	7
23 DEJWOREK	0-0	0-0	0-0	0-1-1	0	0	0	0	0	0	2
30 DOTSON	1-5	0-3	0-0	1-0-1	0	2	2	2	0	0	16
32 CAMPBELL	3-3	3-3	1-2	0-2-2	3	10	1	1	1	0	20
40 HARRIS	2-3	0-1	0-0	0-0-0	0	4	2	1	0	1	11
TEAM				2-2-4				1			
Totals	**30-64**	**15-37**	**5-9**	**7-20-27**	**21**	**80**	**21**	**15**	**3**	**8**	**225**
FG	**1st Half: 14-30 46.7**				**2nd Half: 13-26 50.0**						**Game: 46.9**
3-Pt. FG	**1st Half: 6-15 40.0**				**2nd Half: 9-19 47.4**						**Game: 40.5**
FT	**1st Half: 4-6 66.7**				**2nd Half: 1-2 50.0**						**Game: 55.6**

MT (3-5)	FG	3FG	FT	REB	F	TP	A	T	B	S	MIN
11 Johnson *	3-10	1-4	2-2	0-7-7	3	9	6	3	0	1	38
22 Avery *	0-1	0-0	0-0	0-0-0	1	0	1	1	0	0	9
23 Green *	2-9	0-3	6-6	2-4-6	0	10	2	2	0	2	35
31 Yates *	7-10	2-2	4-4	1-1-2	2	20	1	2	1	0	31
45 Hudson *	8-11	0-0	0-0	3-6-9	2	16	0	4	2	0	34
02 Gilchrest	0-2	0-2	0-0	0-0-0	1	0	0	1	0	1	15
05 Kanaskie	2-8	1-4	11-13	2-4-6	0	16	4	3	0	2	31
21 Hair	2-4	1-1	3-3	2-1-3	0	8	2	1	1	0	22
24 Sain	3-5	1-2	0-0	0-0-3	3	7	3	0	0	0	11
TEAM				4-2-6							
Totals	**27-60**	**6-18**	**26-28**	**14-28-42**	**9**	**86**	**19**	**17**	**4**	**6**	**226**
FG	**1st Half: 14-28 50.0**				**2nd Half: 11-26 42.3**						**Game: 45.0**
3-Pt. FG	**1st Half: 3-9 33.3**				**2nd Half: 3-9 33.3**						**Game: 33.3**
FT	**1st Half: 6-7 85.7**				**2nd Half: 12-13 92.3**						**Game: 92.9**

Score by Periods	1st	2nd	OT	Total
Belmont	38	36	6	80
Middle Tennessee	37	37	12	86

BOX SCORES

Game 9 — *Sommet Center (18,071)*

NO. 2 MEMPHIS 65

MIDDLE TENNESSEE 41

Dec. 15, 2007 - Nashville, Tenn.

MEM (8-0)	FG	3FG	FT	REB	F	TP	A	T	B	S	MIN
02 DOZIER *	5-11	0-1	1-2	1-6-7	2	11	2	0	5	6	25
03 DORSEY *	4-4	0-0	3-5	4-8-12	2	11	1	3	3	0	25
05 ANDERSON *	2-5	1-3	4-6	0-6-6	1	9	6	2	0	0	30
14 DOUGLAS-ROBERTS*	2-5	1-2	0-0	0-1-1	1	5	0	3	0	0	25
23 ROSE *	2-5	0-1	0-0	1-1-2	2	4	1	3	0	2	23
00 TAGGART	5-7	0-0	1-2	2-1-3	2	11	0	1	0	0	17
01 KEMP	1-3	0-2	1-2	0-0-0	0	3	0	0	0	3	14
15 ALLEN	1-6	1-4	0-0	2-1-3	1	3	2	1	0	0	17
20 MACK	2-5	1-4	3-4	0-2-2	3	8	0	1	0	1	17
32 ROBINSON	0-2	0-2	0-0	1-0-1	3	0	0	0	0	0	7
TEAM				0-1-1							
Totals	**24-53**	**4-19**	**13-21**	**11-270-38**	**17**	**65**	**12**	**14**	**8**	**12**	**200**

FG	**1st Half: 13-28 46.4**	**2nd Half: 11-25 44.0**	**Game: 45.3**
3-Pt. FG	**1st Half: 2-10 20.0**	**2nd Half: 2-9 22.2**	**Game: 21.1**
FT	**1st Half: 7-11 63.6**	**2nd Half: 6-10 60.0**	**Game: 61.9**

MT (3-6)	FG	3FG	FT	REB	F	TP	A	T	B	S	MIN
05 Kanaskie *	1-8	0-2	2-2	1-6-7	0	4	2	4	0	4	32
11 Johnson *	1-4	1-4	0-0	0-3-3	2	3	3	5	0	0	36
23 Green *	2-8	1-3	3-4	1-2-3	3	8	1	2	0	0	22
31 Yates *	2-5	1-1	0-0	1-2-3	4	5	1	0	0	0	24
45 Hudson *	4-7	0-0	0-0	0-0-0	4	8	0	0	0	0	19
02 Gilchrest	1-3	1-3	0-0	0-0-0	1	3	0	1	0	0	13
21 Hair	1-7	0-1	6-6	1-2-3	4	8	3	1	0	0	28
22 Avery	1-3	0-1	0-0	0-0-0	0	2	1	2	0	1	16
24 Sain	0-1	0-0	0-0	0-2-2	1	0	0	4	0	1	4
54 Hethington	0-2	0-0	0-0	1-1-2	1	0	0	0	0	0	6
TEAM				4-3-7				1			
Totals	**13-48**	**4-15**	**11-12**	**9-21-30**	**20**	**41**	**11**	**20**	**0**	**6**	**200**

FG	**1st Half: 6-24 25.0**	**2nd Half: 7-24 29.2**	**Game: 27.1**
3-Pt. FG	**1st Half: 0-7 0.0**	**2nd Half: 4-8 50.0**	**Game: 26.7**
FT	**1st Half: 10-10 100.0**	**2nd Half: 1-2 50.0**	**Game: 91.7**

Score by Periods	1st	2nd	Total
Memphis	35	30	65
Middle Tennessee	22	19	41

Game 10 — *Murphy Center (2,806)*

FLORIDA INTERNATIONAL 63

MIDDLE TENNESSEE 72

Dec. 18, 2007 - Murfreesboro, Tenn.

FIU (3-6, 0-2)	FG	3FG	FT	REB	F	TP	A	T	B	S	MIN
00 Fuller *	3-5	1-2	1-2	0-1-1	1	8	0	2	0	1	14
01 White *	1-6	1-4	0-0	1-0-1	0	3	1	1	0	0	19
02 Galindo *	6-12	2-7	0-0	3-4-7	2	14	2	2	0	0	30
03 Russell *	2-3	0-0	0-0	0-1-1	2	4	2	2	0	2	15
31 Ndiaye *	1-2	0-0	0-0	0-2-2	3	2	1	1	2	0	13
05 James	2-2	2-2	2-2	0-0-0	4	8	2	3	0	1	27
11 Nsangou	1-7	0-1	0-0	2-0-2	0	2	4	1	0	1	21
13 Essola	1-2	0-0	0-0	0-0-0	1	2	0	0	0	0	11
30 Gacesa	0-2	0-1	0-0	1-5-6	0	0	1	0	0	0	22
32 Hicks	7-14	0-0	6-8	1-5-6	2	20	0	1	2	0	28
TEAM				0-4-4							
Totals	**24-55**	**6-17**	**9-12**	**8-22-30**	**15**	**63**	**13**	**13**	**4**	**5**	**200**

FG	**1st Half: 11-30 36.7**	**2nd Half: 13-25 52.0**	**Game: 43.6**
3-Pt. FG	**1st Half: 2-10 20.0**	**2nd Half: 4-7 57.1**	**Game: 35.3**
FT	**1st Half: 3-3 100.0**	**2nd Half: 6-9 66.7**	**Game: 75.0**

MT (4-6, 1-0)	FG	3FG	FT	REB	F	TP	A	T	B	S	MIN
05 Kanaskie *	3-9	1-6	2-2	0-6-6	4	9	2	4	0	1	37
11 Johnson *	0-2	0-1	0-0	1-3-4	2	0	7	1	0	1	30
23 Green *	4-9	2-3	1-2	3-2-5	1	11	4	2	1	0	33
31 Yates *	9-18	2-2	3-3	0-2-2	3	23	1	0	0	0	37
45 Hudson *	6-7	0-0	4-7	3-5-8	4	16	0	1	0	0	26
02 Gilchrest	0-1	0-1	0-0	0-0-0	0	0	1	0	0	0	2
21 Hair	2-3	1-1	0-0	1-1-2	1	5	0	2	0	1	16
22 Avery	0-1	0-1	0-0	0-0-0	0	0	0	0	0	0	5
24 Sain	3-5	2-2	0-0	0-1-1	0	8	1	1	0	1	14
TEAM				1-4-5							
Totals	**27-55**	**8-17**	**10-14**	**9-24-33**	**15**	**72**	**16**	**11**	**1**	**4**	**200**

FG	**1st Half: 17-31 54.8**	**2nd Half: 10-24 41.7**	**Game: 49.1**
3-Pt. FG	**1st Half: 3-9 33.3**	**2nd Half: 5-8 62.5**	**Game: 47.1**
FT	**1st Half: 3-3 100.0**	**2nd Half: 7-11 63.6**	**Game: 71.4**

Score by Periods	1st	2nd	Total
Florida International	27	36	63
Middle Tennessee	40	32	72

Game 11 — *Mitchell Center (2,660)*

MIDDLE TENNESSEE 61

SOUTH ALABAMA 75

Dec. 22, 2007 - Mobile, Ala.

MT (4-7, 1-1)	FG	3FG	FT	REB	F	TP	A	T	B	S	MIN
31 Yates *	5-7	0-1	3-4	0-1-1	3	13	4	1	1	2	26
45 Hudson *	4-5	0-0	0-2	1-2-3	3	8	0	1	3	2	26
05 Kanaskie *	2-6	0-3	2-3	0-1-1	3	6	4	0	0	2	29
11 Johnson *	3-7	1-2	3-4	1-2-3	4	10	2	3	1	1	33
23 Green *	4-10	0-2	1-1	0-1-1	4	9	1	1	0	0	27
02 Gilchrest	0-2	0-1	0-0	1-2-3	2	0	0	1	0	0	12
21 Hair	0-1	0-1	2-2	0-1-1	5	2	2	1	1	0	14
22 Avery	0-1	0-0	0-2	0-0-0	0	0	0	0	0	0	3
24 Sain	5-8	3-6	0-0	1-3-4	0	13	1	3	0	0	20
54 Hethington	0-1	0-0	0-2	1-1-2	2	0	0	0	1	0	10
TEAM				1-1-2							
Totals	**23-48**	**4-16**	**11-20**	**6-15-21**	**26**	**61**	**14**	**11**	**7**	**7**	**200**

FG	**1st Half: 9-28 32.1**	**2nd Half: 14-20 70.0**	**Game: 47.9**
3-Pt. FG	**1st Half: 2-11 18.2**	**2nd Half: 2-5 40.0**	**Game: 25.0**
FT	**1st Half: 0-4 0.0**	**2nd Half: 11-16 68.8**	**Game: 55.0**

USA (9-3, 2-0)	FG	3FG	FT	REB	F	TP	A	T	B	S	MIN
01 COLEMAN *	2-4	0-0	0-0	2-9-11	4	4	1	2	1	0	18
21 DAVIS *	5-8	0-0	10-11	5-4-9	2	20	1	2	2	0	32
22 FORD *	0-2	0-1	0-0	0-1-1	0	0	0	0	0	0	7
05 MERRITT *	1-4	1-3	4-4	0-1-1	2	7	7	4	0	2	35
10 BENNETT *	8-13	2-5	6-7	1-1-2	1	24	5	2	0	2	36
02 HAYLES	0-1	0-0	2-2	2-0-2	4	2	0	0	0	0	9
03 TILFORD	3-9	2-3	5-5	1-3-4	2	13	1	1	0	1	30
11 ROSS	0-0	0-0	0-0	0-0-0	0	0	0	0	0	0	3
33 TABET	0-0	0-0	1-4	0-2-2	2	1	0	0	1	0	7
54 DOUGLAS	2-5	0-0	0-1	1-2-3	4	4	0	2	0	0	23
TEAM				2-1-3							
Totals	**21-46**	**5-12**	**28-34**	**14-25-39**	**21**	**75**	**15**	**13**	**4**	**5**	**200**

FG	**1st Half: 9-18 50.0**	**2nd Half: 12-28 42.9**	**Game: 45.7**
3-Pt. FG	**1st Half: 3-6 50.0**	**2nd Half: 2-6 33.3**	**Game: 41.7**
FT	**1st Half: 9-14 64.3**	**2nd Half: 19-20 95.0**	**Game: 82.4**

Score by Periods	1st	2nd	Total
Middle Tennessee	20	41	61
South Alabama	30	45	75

Game 12 — *Murphy Center (3,162)*

AUSTIN PEAY 78

MIDDLE TENNESSEE 75

Dec. 29, 2007 - Murfreesboro, Tenn.

APSU (7-6)	FG	3FG	FT	REB	F	TP	A	T	B	S	MIN
02 REED *	4-5	0-0	9-10	2-2-4	3	17	2	3	1	0	35
15 LOCKETT *	0-2	0-0	6-8	2-2-4	3	6	2	1	0	1	19
20 WRIGHT *	4-13	2-6	6-6	0-1-1	2	16	4	1	0	3	40
24 DUNCAN *	2-3	1-1	4-4	1-4-5	4	9	1	0	0	0	20
32 BABINGTON *	3-9	3-9	0-0	1-2-3	1	9	0	2	0	0	27
03 BROWN	0-1	0-1	0-0	1-0-1	0	0	1	1	0	0	4
10 FIELDS	3-4	0-0	4-4	2-5-7	2	10	0	1	0	6	24
11 HARRIFORD	0-2	0-2	0-0	1-0-1	1	0	0	2	0	0	8
22 CHANNELS	4-10	1-5	2-4	0-2-2	4	11	0	0	0	0	23
TEAM				3-3-6							
Totals	**20-49**	**7-24**	**31-36**	**13-21-34**	**20**	**78**	**10**	**11**	**1**	**10**	**200**

FG	**1st Half: 12-29 41.4**	**2nd Half: 8-20 40.0**	**Game: 40.8**
3-Pt. FG	**1st Half: 5-16 31.3**	**2nd Half: 2-8 25.0**	**Game: 29.2**
FT	**1st Half: 6-6 100.0**	**2nd Half: 25-30 83.3**	**Game: 86.1**

MT (4-8)	FG	3FG	FT	REB	F	TP	A	T	B	S	MIN
05 Kanaskie *	2-4	1-3	2-3	0-1-1	4	7	5	4	0	0	35
11 Johnson *	3-6	1-3	0-0	0-0-0	2	7	0	1	0	2	18
23 Green *	5-7	4-5	10-13	1-2-3	3	24	2	0	0	1	33
31 Yates *	2-9	1-2	2-2	1-1-2	5	7	0	1	0	0	19
45 Hudson *	4-6	0-0	3-5	3-4-7	4	11	1	2	1	0	26
02 Gilchrest	2-4	0-1	0-0	0-1-1	1	4	0	1	0	1	10
21 Hair	0-1	0-1	0-0	0-3-3	2	0	0	4	2	0	14
22 Avery	2-3	0-0	1-2	2-4-6	1	5	0	0	0	0	19
24 Sain	4-8	2-5	0-2	1-1-2	2	10	2	1	0	2	26
TEAM				1-2-3							
Totals	**24-48**	**9-20**	**18-27**	**9-19-28**	**24**	**75**	**10**	**14**	**3**	**6**	**200**

FG	**1st Half: 13-23 56.5**	**2nd Half: 11-25 44.0**	**Game: 50.0**
3-Pt. FG	**1st Half: 5-9 55.6**	**2nd Half: 4-11 36.4**	**Game: 45.0**
FT	**1st Half: 6-9 66.7**	**2nd Half: 12-18 66.7**	**Game: 66.7**

Score by Periods	1st	2nd	Total
Austin Peay	35	43	78
Middle Tennessee	37	38	75

BOX SCORES

Game 13 — Diddle Arena (4,186)

MIDDLE TENNESSEE 51
WKU 62

Jan. 2, 2008 - Bowling Green, Ky.

MT (4-9, 1-2)	FG	3FG	FT	REB	F	TP	A	T	B	S	MIN
31 Yates *	5-11	0-1	6-7	2-3-5	3	16	2	3	1	0	38
45 Hudson *	2-9	0-0	0-0	6-7-13	4	4	1	3	0	1	33
05 Kanaskie *	2-9	2-5	2-2	1-3-4	2	8	1	3	0	0	38
11 Johnson *	4-6	2-2	0-0	2-1-3	4	10	1	2	0	2	30
22 Avery *	0-5	0-3	2-2	1-1-2	0	2	1	1	0	0	22
02 Gilchrest	0-0	0-0	0-0	0-0-0	0	0	0	0	0	0	4
21 Hair	0-0	0-0	0-0	0-0-0	0	0	0	0	0	1	3
23 Green	4-10	1-4	2-3	0-3-3	1	11	1	2	0	0	27
24 Sain	0-2	0-1	0-0	0-0-0	0	0	0	0	0	0	2
54 Hethington	0-1	0-0	0-0	0-0-0	1	0	0	0	0	0	3
Totals	**17-53**	**5-16**	**12-14**	**12-19-31**	**15**	**51**	**7**	**14**	**1**	**4**	**200**

FG	**1st Half: 5-22 22.7**	**2nd Half: 12-31 38.7**	**Game: 32.1**
3-Pt. FG	**1st Half: 2-7 28.6**	**2nd Half: 3-9 33.3**	**Game: 31.3**
FT	**1st Half: 7-9 77.8**	**2nd Half: 5-5 100.0**	**Game: 85.7**

WKU (10-4, 2-0)	FG	3FG	FT	REB	F	TP	A	T	B	S	MIN
35 Magley *	1-5	0-0	0-0	2-5-7	3	2	0	0	3	1	23
40 Evans *	3-6	0-2	2-2	2-4-6	2	8	0	1	0	1	26
03 Brazelton *	6-9	1-1	0-0	0-1-1	4	13	3	2	0	0	23
05 Rogers *	3-6	1-4	0-0	0-5-5	2	7	1	0	0	1	29
32 Lee *	2-6	1-2	1-1	0-3-3	3	6	2	3	0	0	22
01 Gabou	0-0	0-0	0-0	0-0-0	0	0	0	0	0	0	2
04 Slaughter	2-5	1-2	2-2	0-2-2	1	7	0	4	0	2	19
14 Howard	0-2	0-1	0-0	0-0-0	0	0	0	0	0	0	2
20 Mendez-Valdez	2-6	0-1	1-1	0-1-1	1	5	2	0	0	3	23
21 Siakam	0-2	0-0	2-4	2-1-3	0	2	0	1	0	1	8
23 Walker	2-2	0-0	0-0	0-2-2	1	4	0	0	0	0	12
30 Pettigrew	3-4	0-0	2-2	2-1-3	0	8	0	1	0	1	9
41 Maresca	0-0	0-0	0-0	0-0-0	0	0	1	2	0	0	2
Totals	**24-53**	**4-13**	**10-12**	**11-26-37**	**17**	**62**	**9**	**14**	**3**	**10**	**200**

FG	**1st Half: 14-28 50.0**	**2nd Half: 10-25 40.0**	**Game: 45.3**
3-Pt. FG	**1st Half: 3-7 42.9**	**2nd Half: 1-6 16.7**	**Game: 30.8**
FT	**1st Half: 4-4 100.0**	**2nd Half: 6-8 75.0**	**Game: 83.3**

Score by Periods	1st	2nd	Total
Middle Tennessee	19	32	51
WKU	35	27	62

Game 14 — Murphy Center (3,108)

DENVER 50
MIDDLE TENNESSEE 68

Jan. 5, 2008 - Murfreesboro, Tenn.

DU (6-8, 2-1)	FG	3FG	FT	REB	F	TP	A	T	B	S	MIN
03 Kummer *	3-7	2-5	4-4	0-2-2	1	12	1	2	1	1	38
11 Lewis *	0-3	0-2	0-0	0-0-0	2	0	0	1	0	1	21
12 Tanner *	4-7	1-2	6-10	1-1-2	3	15	1	4	0	0	35
15 Jackson *	1-5	1-5	0-0	0-1-1	0	3	1	2	0	1	23
24 Rohnert *	2-6	0-2	6-6	1-4-5	2	10	1	1	0	1	35
10 Lewis	3-5	0-0	1-1	1-1-2	5	7	1	0	1	0	19
32 McNally	1-3	1-3	0-0	0-1-1	3	3	1	3	1	0	27
35 Peter-Denman	0-0	0-0	0-0	0-0-0	0	0	0	0	0	0	2
TEAM				0- 4-4				1			
Totals	**14-36**	**5-19**	**17-21**	**3-14-17**	**16**	**50**	**6**	**14**	**3**	**4**	**200**

FG	**1st Half: 6-17 35.3**	**2nd Half: 8-19 42.1**	**Game: 38.9**
3-Pt. FG	**1st Half: 5-12 41.7**	**2nd Half: 0-7 0.0**	**Game: 26.3**
FT	**1st Half: 7-9 77.8**	**2nd Half: 10-12 83.3**	**Game: 81.0**

MT (5-9, 2-2)	FG	3FG	FT	REB	F	TP	A	T	B	S	MIN
05 Kanaskie *	4-6	3-4	2-2	0-3-3	1	13	9	3	0	1	39
11 Johnson *	1-2	0-0	0-0	0-2-2	2	2	2	1	0	0	24
22 Avery *	0-3	0-0	0-0	1-2-3	2	0	0	0	0	0	15
31 Yates *	10-13	1-1	2-2	0-3-3	3	23	2	0	0	0	33
45 Hudson *	4-6	0-0	3-4	3-3-6	4	11	0	1	0	0	24
00 Hopson	0-1	0-0	0-0	0-0-0	0	0	0	0	0	0	1
02 Gilchrest	1-1	1-1	0-0	0-1-1	0	3	0	0	0	0	7
21 Hair	0-0	0-0	0-0	0-0-0	1	0	0	0	0	0	5
23 Green	5-11	0-2	2-3	2-3-5	1	12	1	2	2	1	34
24 Sain	2-3	0-0	0-1	2-3-5	2	4	0	3	0	1	16
54 Hethington	0-0	0-0	0-0	0-0-0	0	0	0	0	0	0	2
TEAM								2			
Totals	**27-46**	**5-8**	**9-12**	**8-20-28**	**16**	**68**	**14**	**12**	**2**	**3**	**200**

FG	**1st Half: 11-24 45.8**	**2nd Half: 16-22 72.7**	**Game: 58.7**
3-Pt. FG	**1st Half: 1-3 33.3**	**2nd Half: 4-5 80.0**	**Game: 62.5**
FT	**1st Half: 4-5 80.0**	**2nd Half: 5-7 71.4**	**Game: 75.0**

Score by Periods	1st	2nd	Total
Denver	24	26	50
Middle Tennessee	27	41	68

Game 15 — Murphy Center (2,498)

FLORIDA ATLANTIC 57
MIDDLE TENNESSEE 61

Jan. 9, 2008 - Murfreesboro, Tenn.

FAU (4-12, 0-5)	FG	3FG	FT	REB	F	TP	A	T	B	S	MIN
04 ALARCON *	1-5	0-4	0-0	0-0-0	3	2	0	3	0	1	29
12 NWOJI *	2-6	0-4	2-2	1-3-4	1	6	4	2	0	0	34
21 PARMER *	6-12	2-6	2-2	2-6-8	3	16	2	1	0	0	37
23 HUGHLEY *	1-4	1-3	0-0	2-1-3	4	3	1	0	0	1	16
32 MONROE *	5-9	0-0	5-7	1-8-9	3	15	0	2	0	1	26
00 SIMMONS	0-0	0-0	0-0	0-0-0	3	0	0	0	0	0	3
11 KONE	1-2	0-0	3-4	0-2-2	1	5	0	1	0	0	8
22 PERKINS	1-3	0-2	1-3	3-3-6	2	3	1	1	0	0	20
25 GRAHAM III	2-4	1-3	1-2	0-0-0	2	6	2	2	0	1	19
40 ROYSTER	0-1	0-0	1-2	0-1-1	0	1	0	0	0	0	6
55 OWENS	0-0	0-0	0-0	0-0-0	0	0	0	0	0	0	2
TEAM				1-4-5				1			
Totals	**19-46**	**4-22**	**15-22**	**10-28-38**	**22**	**57**	**10**	**13**	**0**	**4**	**200**

FG	**1st Half: 8-20 40.0**	**2nd Half: 11-26 42.3**	**Game: 41.3**
3-Pt. FG	**1st Half: 2-10 20.0**	**2nd Half: 2-12 18.2**	**Game: 18.2**
FT	**1st Half: 7-12 58.3**	**2nd Half: 8-10 80.0**	**Game: 68.2**

MT (6-9, 3-2)	FG	3FG	FT	REB	F	TP	A	T	B	S	MIN
05 Kanaskie *	3-12	1-5	3-6	0-3-3	2	10	1	1	0	0	37
11 Johnson *	2-3	1-1	2-3	1-5-6	3	7	3	4	0	1	31
22 Avery *	1-1	1-1	0-0	0-1-1	4	3	1	0	0	1	18
31 Yates *	5-11	1-2	3-3	4-3-7	4	14	1	1	1	0	29
45 Hudson *	3-4	0-0	0-0	1-3-4	5	6	0	1	1	0	22
02 Gilchrest	0-2	0-2	0-0	0-1-1	0	0	0	1	0	0	5
21 Hair	0-2	0-2	0-0	1-0-1	0	0	0	0	0	0	6
23 Green	3-8	0-1	5-6	1-4-5	1	11	3	1	0	1	30
24 Sain	4-10	1-3	1-2	2-2-4	2	10	1	0	0	1	22
Totals	**21-53**	**5-17**	**14-20**	**10-22-32**	**21**	**61**	**10**	**9**	**2**	**4**	**200**

FG	**1st Half: 12-33 36.4**	**2nd Half: 9-20 45.0**	**Game: 39.6**
3-Pt. FG	**1st Half: 4-14 28.6**	**2nd Half: 1-3 33.3**	**Game: 29.4**
FT	**1st Half: 2-2 100.0**	**2nd Half: 12-18 66.7**	**Game: 70.0**

Score by Periods	1st	2nd	Total
Florida Atlantic	25	32	57
Middle Tennessee	30	31	61

Game 16 — Trojan Arena (2,045)

MIDDLE TENNESSEE 65
TROY 64

Jan. 16, 2008 - Troy, Ala.

MT (7-9, 4-2)	FG	3FG	FT	REB	F	TP	A	T	B	S	MIN
31 Yates *	11-15	0-0	2-3	4-2-6	4	24	0	2	0	0	32
45 Hudson *	1-2	0-0	3-6	2-1-3	4	5	1	2	0	0	24
05 Kanaskie *	2-5	2-5	3-5	0-4-4	2	9	4	6	0	2	40
11 Johnson *	1-4	1-3	4-6	0-6-6	4	7	4	2	0	1	32
23 Green *	5-8	2-4	2-2	2-7-9	0	14	2	6	0	0	32
02 Gilchrest	1-2	0-1	0-0	0-0-0	1	2	0	1	0	0	7
21 Hair	0-1	0-0	2-2	0-0-0	2	2	1	0	0	0	12
22 Avery	0-2	0-0	0-0	0-1-1	1	0	0	0	0	0	7
24 Sain	1-6	0-3	0-0	0-1-1	0	2	2	1	0	0	14
TEAM				2-1-3							
Totals	**22-45**	**5-16**	**16-24**	**10-23-33**	**18**	**65**	**14**	**20**	**0**	**3**	**200**

FG	**1st Half: 14-25 56.0**	**2nd Half: 8-20 40.0**	**Game: 48.9**
3-Pt. FG	**1st Half: 4-8 50.0**	**2nd Half: 1-8 12.5**	**Game: 31.3**
FT	**1st Half: 7-12 58.3**	**2nd Half: 9-12 75.0**	**Game: 66.7**

TROY (8-9, 1-5)	FG	3FG	FT	REB	F	TP	A	T	B	S	MIN
25 Macon *	2-7	0-2	0-1	1-5-6	3	4	0	3	1	0	25
13 Jervis *	1-4	0-0	0-0	0-3-3	2	2	0	1	0	0	16
05 Odem *	1-5	1-4	2-2	0-1-1	1	5	0	1	0	2	20
15 Bassett *	8-14	4-5	5-6	3-3-6	2	25	2	5	1	2	34
44 Jonus *	3-7	2-6	5-6	0-3-3	2	13	3	1	0	1	33
01 Williams	0-0	0-0	0-0	0-0-0	0	0	1	1	0	0	3
02 Telfair	0-1	0-0	0-0	1-2-3	3	0	0	2	0	3	13
03 Ware	0-1	0-0	0-0	1-0-1	0	0	0	0	0	0	4
14 Hazzard	0-0	0-0	0-0	0-0-0	1	0	1	0	0	0	8
24 Vogler	1-4	1-2	0-0	1-0-1	1	3	2	1	0	1	20
33 Acker	5-9	2-4	0-0	3-1-4	4	12	0	1	2	2	24
Totals	**21-52**	**10-23**	**12-15**	**11-18-29**	**19**	**64**	**9**	**16**	**4**	**11**	**200**

FG	**1st Half: 12-28 42.9**	**2nd Half: 9-24 37.5**	**Game: 40.4**
3-Pt. FG	**1st Half: 4-12 33.3**	**2nd Half: 6-11 54.5**	**Game: 43.5**
FT	**1st Half: 6-7 85.7**	**2nd Half: 6-8 75.0**	**Game: 80.0**

Score by Periods	1st	2nd	Total
Middle Tennessee	39	26	65
Troy	34	30	64

BOX SCORES

Game 17 ***Murphy Center (4,411)***
NEW ORLEANS 82
MIDDLE TENNESSEE 75 (OT)

Jan. 19, 2008 - Murfreesboro, Tenn.

UNO (14-5, 4-3)	FG	3FG	FT	REB	F	TP	A	T	B	S	MIN
00 Dykes *	2-6	0-2	0-0	1-2-3	5	4	1	2	0	0	26
01 McCalebb *	12-24	1-4	3-6	0-2-2	4	28	2	1	0	0	40-
15 Manning *	1-3	0-0	1-2	0-10-10	1	3	1	1	0	0	25
32 Elias *	1-3	0-0	0-2	1-3-4	3	2	0	3	0	0	16
44 Reynolds *	1-4	0-1	8-8	0-3-3	3	10	1	2	0	0	28
10 Parlow	3-11	2-6	0-0	2-3-5	1	8	1	0	0	5	28
13 Tyrna	0-0	0-0	1-2	1-2-3	1	1	0	0	0	0	8
23 Worley, T.J	2-3	1-1	2-2	1-0-1	1	7	0	0	0	1	11
24 Myers	5-10	0-3	4-4	1-2-3	2	14	4	0	0	0	20
30 Souleymane	1-1	0-0	3-4	2-3-5	3	5	0	3	0	0	23
33 Garrison	0-0	0-0	0-0	0-0-0	0	0	0	0	0	0	0+
TEAM				1-2-3							
Totals	**28-65**	**4-17**	**22-30**	**10-32-42**	**24**	**82**	**10**	**12**	**0**	**6**	**225**

FG 1st Half: 8-20 40.0 2nd Half: 15-38 39.5 Game: 43.1
3-Pt. FG 1st Half: 1-5 20.0 2nd Half: 2-10 20.0 Game: 23.5
FT 1st Half: 7-8 87.5 2nd Half: 10-15 66.7 Game: 73.3

MT (7-10, 4-3)	FG	3FG	FT	REB	F	TP	A	T	B	S	MIN
05 Kanaskie *	2-5	2-5	6-8	0-2-2	5	12	3	0	0	0	31
11 Johnson *	1-3	0-0	0-0	0-6-6	5	2	4	0	0	2	29
22 Avery *	2-5	0-0	0-0	2-1-3	2	4	0	1	0	0	21
23 Green *	2-10	0-4	1-2	0-7-7	1	5	3	3	0	1	43
31 Yates *	12-20	2-3	4-7	3-2-5	5	30	3	2	0	0	39
02 Gilchrest	0-1	0-0	0-0	0-0-0	0	0	0	0	0	0	6
21 Hair	2-7	0-1	3-7	2-6-8	4	7	0	3	0	0	24
24 Sain	6-11	1-5	0-0	2-3-5	2	13	2	1	0	0	28
54 Hethington	1-3	0-0	0-0	0-1-1	1	2	0	1	0	0	4
TEAM				1-3-4				1			
Totals	**28-65**	**5-18**	**14-24**	**10-31-41**	**25**	**75**	**15**	**12**	**0**	**3**	**225**

FG 1st Half: 10-26 38.5 2nd Half: 14-29 48.3 Game: 43.1
3-Pt. FG 1st Half: 3-7 42.9 2nd Half: 1-7 14.3 Game: 27.8
FT 1st Half: 5-8 62.5 2nd Half: 9-16 56.3 Game: 58.3

Score by Periods	1st	2nd	OT	Total
New Orleans	24	42	16	82
Middle Tennessee	28	38	9	75

Game 18 ***Fant-Ewing Coliseum (2,150)***
MIDDLE TENNESSEE 69
UL-MONROE 82

Jan. 24, 2008 - Monroe, La.

MT (7-11, 4-4)	FG	3FG	FT	REB	F	TP	A	T	B	S	MIN
24 Sain *	2-7	1-4	2-2	0-4-4	3	7	1	3	1	0	21
31 Yates *	10-19	1-2	3-4	5-5-10	3	24	3	2	1	1	38
05 Kanaskie *	4-11	4-7	1-2	2-4-6	2	13	3	0	0	0	40
11 Johnson *	1-5	1-3	0-0	1-0-1	5	3	3	1	0	0	25
22 Avery *	2-4	1-1	0-0	1-1-2	2	5	2	0	0	0	23
00 Hopson	0-0	0-0	0-0	0-0-0	0	0	0	0	0	0	1
02 Gilchrest	0-1	0-0	2-2	0-0-0	2	2	0	1	0	0	4
21 Hair	2-3	0-0	0-0	0-1-1	1	4	0	3	1	0	21
23 Green	3-10	0-1	5-8	1-5-6	2	11	3	0	0	2	21
54 Hethington	0-2	0-0	0-0	1-1-2	0	0	0	0	0	0	6
TEAM				3-0-3							
Totals	**24-62**	**8-18**	**13-18**	**14-21-35**	**20**	**69**	**15**	**10**	**3**	**3**	**200**

FG 1st Half: 11-33 33.3 2nd Half: 13-29 44.8 Game: 38.7
3-Pt. FG 1st Half: 1-7 14.3 2nd Half: 7-11 63.6 Game: 44.4
FT 1st Half: 9-9 100.0 2nd Half: 4-9 44.4 Game: 72.2

ULM (8-12, 2-4)	FG	3FG	FT	REB	F	TP	A	T	B	S	MIN
20 Nweke *	2-4	0-0	3-4	2-4-6	4	7	0	1	0	0	21
00 Hooper *	8-18	5-14	3-4	0-1-1	1	24	5	3	1	3	32
02 Brasher *	4-8	3-4	2-4	8-9-17	3	13	0	1	0	0	32
05 Brown *	5-12	5-8	4-7	0-2-2	1	19	1	2	0	0	33
12 Averette *	0-5	0-1	0-0	0-4-4	2	0	7	1	0	0	29
23 Payne	5-10	2-6	2-3	1-1-2	1	14	0	1	0	0	25
24 Boatner	0-0	0-0	0-0	0-0-0	0	0	0	0	0	0	1
32 Hampton	1-2	0-0	1-2	2-5-7	2	3	1	0	1	0	19
50 Melendez	1-1	0-0	0-0	1-0-1	1	2	0	0	1	0	8
TEAM				2-0-2							
Totals	**26-60**	**15-33**	**15-24**	**16-26-42**	**15**	**82**	**14**	**9**	**3**	**3**	**200**

FG 1st Half: 14-28 50.0 2nd Half: 12-32 37.5 Game: 43.3
3-Pt. FG 1st Half: 11-17 64.7 2nd Half: 4-16 25.0 Game: 45.5
FT 1st Half: 7-12 58.3 2nd Half: 8-12 66.7 Game: 62.5

Score by Periods	1st	2nd	Total
Middle Tennessee	32	37	69
UL-Monroe	46	36	82



2 Broderick Gilchrest

SEASON/CAREER HIGHS

POINTS
2007-08: 8, vs. Tenn. Wesleyan (11/23/07)
Career: Same

REBOUNDS
2007-08: 3, at South Alabama (12/22/07)
Career: Same

FG MADE
2007-08: 2, 3X (last 12/29/07)
Career: Same

FG ATTEMPTS
2007-08: 7, vs. Tenn. Wesleyan (11/23/07)
Career: Same

3-PT. FG MADE
2007-08: 2, vs. Tenn. Wesleyan (11/23/07)
Career: Same

3-PT. FG ATTEMPTS
2007-08: 6, vs. Tenn. Wesleyan (11/23/07)
Career: Same

FT MADE
2007-08: 2, 4X (last 01/24/08)
Career: Same

FT ATTEMPTS
2007-08: 2, 6X (last 01/24/08)
Career: Same

ASSISTS
2007-08: 4, vs. Tenn. Wesleyan (11/23/07)
Career: Same

STEALS
2007-08: 1, 5X (last 12/29/07)
Career: Same

MINUTES PLAYED
2007-08: 23, vs. Tenn. Wesleyan (11/23/07)
Career: Same

MISCELLANEOUS	CAREER
Double Figure Scoring Games	0
Double Figure Rebound Games	0
Double-Doubles	0
Games Led MT in Scoring	0
Games Led MT in Rebounding	0
Games With 20+ Points	0

2007-08 Game-by-Game

	DATE	GS	MIN	FG-A	3FG-A	FT-A	O-D-T	PF	A	TO	BLK	S	PTS
SAN JOSE STATE	11/15/07		6	0-0	0-0	1-2	0-1-1	1	1	0	0	0	1
LIPSCOMB	11/16/07		8	0-2	0-1	2-2	0-0-0	1	0	0	0	0	2
APPALACHIAN ST.	11/17/07		7	2-5	0-3	0-0	0-0-0	1	2	1	0	1	4
at Tennessee	11/20/07	*	19	1-4	0-2	0-0	0-0-0	4	0	1	0	1	2
TENN. WESLEYAN	11/23/07		23	2-7	2-6	2-2	0-0-0	2	4	2	0	0	8
at Belmont	11/26/07		9	0-3	0-2	2-2	0-1-1	2	0	2	1	0	2
at Houston	12/01/07		17	1-5	1-4	0-2	0-1-1	2	1	1	0	1	3
BELMONT	12/12/07		15	0-2	0-2	0-0	0-0-0	1	0	1	0	1	0
MEMPHIS	12/15/07		13	1-3	1-3	0-0	0-0-0	1	0	1	0	0	3
FIU	12/18/07		2	0-1	0-1	0-0	0-0-0	0	1	0	0	0	0
at South Alabama	12/22/07		12	0-2	0-1	0-0	1-2-3	2	0	1	0	0	0
AUSTIN PEAY	12/29/07		10	2-4	0-1	0-0	0-1-1	1	0	1	0	1	4
at WKU	01/02/08		4	0-0	0-0	0-0	0-0-0	0	0	0	0	0	0
DENVER	01/05/08		7	1-1	1-1	0-0	0-1-1	0	0	0	0	0	3
FLA ATLANTIC	01/09/08		5	0-2	0-2	0-0	0-1-1	0	0	1	0	0	0
at Troy Trojans	01/16/08		7	1-2	0-1	0-0	0-0-0	1	0	1	0	0	2
NEW ORLEANS	01/19/08		6	0-1	0-0	0-0	0-0-0	0	0	0	0	0	0
at ULM	01/24/08		4	0-1	0-0	2-2	0-0-0	2	0	1	0	0	2
Totals		1	174	11-45	5-30	9-12	1-8-9	21	9	14	1	5	36

Made Blue Raider debut in opener vs. San Jose State (11/15/07) ... Has played in all 18 games and scored in 12 ... Made first start at Tennessee (11/20/07) ... Scored career-high eight points vs. Tennessee Wesleyan (11/23/07) ... Had career-best three rebounds at South Alabama (12/22/07)... Tied career high for field goals made with two against Austin Peay (12/29/07).

Year	GP-GS	Min	Avg	FG-A	Pct	3FG-A	Pct	FT-A	Pct	Off-Def-Tot	Avg	PF-FO	A	TO	Blk	Stl	Pts	Avg
2007-08	18-1	174	9.7	11-45	.244	5-30	.167	9-12	.750	1-8-9	0.5	21-0	9	14	1	5	36	2.0

4 Calvin O'Neil

2007-08 Game-by-Game

	DATE	GS	MIN	FG-A	3FG-A	FT-A	O-D-T	PF	A	TO	BLK	S	PTS
vs. SAN JOSE ST.	11/15/07	*	16	2-4	0-0	6-8	4-0-4	2	0	0	0	1	10
Totals		1	16	2-4	0-0	6-8	4-0-4	2	0	0	0	1	10

Season/Career Highs

POINTS
2007-08: 10, vs. San Jose St. (11/15/07)
Career: 21, at Troy (2/28/07)

REBOUNDS
2007-08: 4, vs. San Jose St. (11/15/07)
Career: 8, 2X (last 11/20/06)

FG MADE
2007-08: 2, vs. San Jose St. (11/15/07)
Career: 6, 3X (last 2/28/07)

FG ATTEMPTS
2007-08: 4, vs. San Jose St. (11/15/07)
Career: 11, at Troy (2/28/07)

3-PT. FG MADE
2007-08: 0
Career: 2, 2X (last 1/27/07)

3-PT. FG ATTEMPTS
2007-08: 0
Career: 5, vs. Troy (1/6/07)

FT MADE
2007-08: 6, vs. San Jose St. (11/15/07)
Career: 8, at Troy (2/28/07)

FT ATTEMPTS
2007-08: 8, vs. San Jose St. (11/15/07)
Career: 8, at Troy (2/28/07)

ASSISTS
2007-08: 0
Career: 6, 2X (last 2/22/07)

STEALS
2007-08: 1, vs. San Jose St. (11/15/07)
Career: 3, 2X (last 2/11/06)

MINUTES PLAYED
2007-08: 16, vs. San Jose St. (11/15/07)
Career: 40, at New Orleans (1/13/07)

MISCELLANEOUS	CAREER
Double Figure Scoring Games	10
Double Figure Rebound Games	0
Double-Doubles	0
Games Led MT in Scoring	3
Games Led MT in Rebounding	4
Games With 20+ Points	0

Suffered season-ending knee injury early in second half of opener against San Jose State ... Will redshirt in 2007-08 and have two years of eligibility remaining.

Year	GP-GS	Min	Avg	FG-A	Pct	3FG-A	Pct	FT-A	Pct	Off-Def-Tot	Avg	PF-FO	A	TO	Blk	Stl	Pts	Avg
2005-06	21-1	217	10.3	15-50	.300	3-13	.231	11-18	.611	11-23-34	1.6	17-0	11	14	1	13	44	2.1
2006-07	32-23	913	28.5	77-187	.412	10-41	.244	47-62	.758	19-77-96	3.0	70-3	55	50	5	19	211	6.6
2007-08	1-1	16	16.0	2-4	.500	0-0	.000	6-8	.750	4-0-4	4.0	2-0	0	0	0	0	10	10.0
TOTAL	**54-25**	**1146**	**21.2**	**94-241**	**.390**	**13-54**	**.241**	**64-88**	**.727**	**34-100-134**	**2.5**	**89-3**	**66**	**64**	**6**	**32**	**265**	**4.9**

5 Kevin Kanaskie

Season/Career Highs

POINTS
2007-08: 16, vs. Belmont (12/12/07)
Career: 26, at Troy (2/22/07)

REBOUNDS
2007-08: 7, vs. Memphis (12/15/07)
Career: 8, 3X (last 3/05/07)

FG MADE
2007-08: 5, at Belmont (11/26/07)
Career: 10, at Troy (2/22/07)

FG ATTEMPTS
2007-08: 12, vs. Florida Atlantic (01/09/08)
Career: 20, at Troy (2/22/07)

3-PT. FG MADE
2007-08: 4, 2X (last 01/24/08)
Career: 5, 3X (last 2/22/07)

3-PT. FG ATTEMPTS
2007-08: 7, 2X (last 01/24/08)
Career: 11, 2X (last 2/22/07)

FT MADE
2007-08: 11, vs. Belmont (12/12/07)
Career: Same

FT ATTEMPTS
2007-08: 13, vs. Belmont (12/12/07)
Career: Same

ASSISTS
2007-08: 9, vs. Denver (01/05/08)
Career: 13, vs. UL-Lafayette (1/27/07)

STEALS
2007-08: 4, 2X (last 12/15/07)
Career: 4, 3X (last 12/15/07)

MINUTES PLAYED
2007-08: 40, 2X (last 01/24/08)
Career: 44, vs. South Alabama (3/4/07)

MISCELLANEOUS	CAREER
Double Figure Scoring Games	31
Double Figure Rebound Games	0
Double-Doubles	2
Games Led MT in Scoring	16
Games Led MT in Rebounding	8
Games With 20+ Points	2

2007-08 Game-by-Game

	DATE	GS	MIN	FG-A	3FG-A	FT-A	O-D-T	PF	A	TO	BLK	S	PTS
SAN JOSE STATE	11/15/07	*	35	2-9	1-4	6-7	0-4-4	3	2	2	0	2	11
LIPSCOMB	11/16/07	*	36	2-8	1-3	8-10	0-4-4	2	6	3	0	0	13
APPALACHIAN ST.	11/17/07	*	32	3-10	2-5	6-7	1-1-2	1	5	1	0	1	14
at Tennessee	11/20/07	*	30	3-10	1-4	2-2	0-6-6	3	2	4	0	0	9
TENN. WESLEYAN	11/23/07	*	31	3-7	0-2	0-2	0-6-6	3	7	4	0	4	6
at Belmont	11/26/07	*	32	5-8	4-7	0-1	0-1-1	2	4	1	0	0	14
at Houston	12/01/07	*	39	3-8	2-5	0-0	1-5-6	2	4	4	0	0	8
BELMONT	12/12/07		31	2-8	1-4	11-13	2-4-6	0	4	3	0	2	16
MEMPHIS	12/15/07	*	32	1-8	0-2	2-2	1-6-7	0	2	4	0	4	4
FIU	12/18/07	*	37	3-9	1-6	2-2	0-6-6	4	2	4	0	1	9
at South Alabama	12/22/07	*	29	2-6	0-3	2-3	0-1-1	3	4	0	0	2	6
AUSTIN PEAY	12/29/07	*	35	2-4	1-3	2-3	0-1-1	4	5	4	0	0	7
at WKU	01/02/08	*	38	2-9	2-5	2-2	1-3-4	2	1	3	0	0	8
DENVER	01/05/08	*	39	4-6	3-4	2-2	0-3-3	1	9	3	0	1	13
FLA. ATLANTIC	01/09/08	*	37	3-12	1-5	3-6	0-3-3	2	1	1	0	0	10
at Troy Trojans	01/16/08	*	40	2-5	2-5	3-5	0-4-4	2	4	6	0	2	9
NEW ORLEANS	01/19/08	*	31	2-5	2-5	6-8	0-2-2	5	3	0	0	0	12
at ULM	01/24/08	*	40	4-11	4-7	1-2	2-4-6	2	3	0	0	0	13
Totals		17	624	48-143	28-79	58-77	8-64-72	41	68	47	0	19	182

Preseason All-Sun Belt selection ... Father, Kurt, is associate head coach at Penn State ... Is third in the Sun Belt in assists (3.8 per game) ... Had streak of 50 consecutive starts snapped vs. Belmont (12/12) when he wasn't expected to play after sustaining a hip flexor injury earlier in the week during practice. Came off bench and sparked comeback win vs. Belmont with season-high 16 points and six rebounds in 31 minutes ... Connected on career-best 11-of-13 free throw attempts vs.Belmont (12/12) ... Surpassed 675 career points with 13 vs. ULM (01/24/08) and currently has 682 ... Connected on both ends of a one-and-one with four seconds remaining to lead team to 65-64 road win at Troy (01/16/08) ... 112 3-pointers are seventh all-time at Middle Tennessee ... Supplied three assists vs. ULM to move past Chris Rainey for fifth on the all-time list with 327 ... Led team in scoring for 16th time at Tennessee ... Playmaker has led team in assists 10 times in 18 games ... Has scored double figures nine times this season and 31 times in career ... Has hit at least one 3-pointer in 36 of last 39 games dating to last season ... Tied career high with four steals vs. Memphis (12/15/07) .... Pulled season high seven rebounds vs. Memphis ... Career 31.1 minutes per game average is 10th all-time at Middle Tennessee ... Played season high 40 minutes in win at Troy (01/16/08) and tied mark with 40 minutes vs. ULM (01/24/08).

Year	GP-GS	Min	Avg	FG-A	Pct	3FG-A	Pct	FT-A	Pct	Off-Def-Tot	Avg	PF-FO	A	TO	Blk	Stl	Pts	Avg
2005-06	28-11	618	22.1	27-84	.321	17-52	.327	39-45	.867	9-55-64	2.3	37-0	74	36	0	26	110	3. 9
2006-07	32-32	1184	37.0	114-308	.370	67-186	.360	95-123	.772	13-107-120	3.8	92-2	185	96	4	31	390	12.2
2007-08	18-17	624	34.7	48-143	.336	28-79	.354	58-77	.753	8-64-72	4.0	41-1	68	47	0	19	182	10.1
TOTAL	**78-60**	**2426**	**31.1**	**189-535**	**.353**	**112-317**	**.353**	**192-244**	**.787**	**30-226-256**	**3.3**	**170-3**	**327**	**179**	**4**	**76**	**682**	**8.7**



11 Nigel Johnson

2007-08 Game-by-Game

	DATE	GS	MIN	FG-A	3FG-A	FT-A	O-D-T	PF	A	TO	BLK	S	PTS
SAN JOSE STATE	11/15/07	*	35	4-11	2-4	0-0	0-1-1	3	5	1	0	0	10
LIPSCOMB	11/16/07	*	34	1-2	1-2	2-2	0-4-4	5	2	1	0	0	5
APPALACHIAN ST.	11/17/07	*	36	3-10	0-3	0-0	1-0-1	3	5	3	0	1	6
at Tennessee	11/20/07	*	28	3-6	1-2	0-1	0-0-0	4	2	2	0	1	7
TENN. WESLEYAN	11/23/07	*	26	4-5	2-3	0-0	0-5-5	1	5	2	0	2	10
at Belmont	11/26/07	*	33	2-5	0-2	0-0	0-1-1	5	3	2	0	1	4
at Houston	12/01/07	*	27	2-8	1-3	2-2	1-1-2	2	2	3	0	0	7
BELMONT	12/12/07	*	38	3-10	1-4	2-2	0-7-7	3	6	3	0	1	9
MEMPHIS	12/15/07	*	36	1-4	1-4	0-0	0-3-3	2	3	5	0	0	3
FIU	12/18/07	*	30	0-2	0-1	0-0	1-3-4	2	7	1	0	1	0
at South Alabama	12/22/07	*	33	3-7	1-2	3-4	1-2-3	4	2	3	1	1	10
AUSTIN PEAY	12/29/07	*	18	3-6	1-3	0-0	0-0-0	2	0	1	0	2	7
at WKU	01/02/08	*	30	4-6	2-2	0-0	2-1-3	4	1	2	0	2	10
DENVER	01/05/08	*	24	1-2	0-0	0-0	0-2-2	2	2	1	0	0	2
FLA. ATLANTIC	01/09/08	*	31	2-3	1-1	2-3	1-5-6	3	3	4	0	1	7
at Troy Trojans	01/16/08	*	32	1-4	1-3	4-6	0-6-6	4	4	2	0	1	7
NEW ORLEANS	01/19/08	*	29	1-3	0-0	0-0	0-6-6	5	4	0	0	2	2
at ULM	01/24/08	*	25	1-5	1-3	0-0	1-0-1	5	3	1	0	0	3
Totals		18	545	39-99	16-42	15-20	8-47-55	59	59	37	1	16	109

Season/Career Highs

POINTS
2007-08: 10, 4X (last 1/2/08)
Career: 14, vs. Western Kentucky (12/28/06)

REBOUNDS
2007-08: 7, vs. Belmont (12/12/07)
Career: 7, 5X (last (12/12/07)

FG MADE
2007-08: 4, 3X (last 1/2/08)
Career: 4, 7X (last 1/2/08)

FG ATTEMPTS
2007-08: 11, vs. San Jose State (11/15/07)
Career: 11, 3X (last 11/15/07)

3-PT. FG MADE
2007-08: 2, 3X (last 1/2/08)
Career: 3, vs. Fla. Atlantic (2/24/07)

3-PT. FG ATTEMPTS
2007-08: 4, 3X (last 12/15/07)
Career: 7, 3X (last 1/06/07)

FT MADE
2007-08: 4, at Troy (01/16/08)
Career: 9, vs. Western Kentucky (12/28/06)

FT ATTEMPTS
2007-08: 6, at Troy (01/16/08)
Career: 10, vs. Western Kentucky (12/28/06)

ASSISTS
2007-08: 7, vs. Fla. International (12/18/07)
Career: Same

STEALS
2007-08: 2, 4X (last 01/19/08)
Career: 5, vs. Toledo (11/18/06)

MINUTES PLAYED
2007-08: 38, vs. Belmont (12/12/07)
Career: 40, 2X (last 2/28/07)

MISCELLANEOUS	CAREER
Double Figure Scoring Games	12
Double Figure Rebound Games	0
Double-Doubles	0
Games Led MT in Scoring	0
Games Led MT in Rebounding	2
Games With 20+ Points	0

Seventh in the Sun Belt in assists (3.3) ... Has seen action in all 18 games and has scored in 17 ... Only player on roster to start in all 18 games ... Tied career high with seven rebounds in win vs. Belmont (12/12) ... Had career high seven assists with just one turnover in win vs. Florida International (12/18/07) ... Scored season high 10 points at WKU (1/2/08) and tied career with four field goals made ... Played season-high 38 minutes vs. Belmont (12/12) ... Tied season high with two steals vs. Austin Peay (12/29/07) ... Averaging 30.3 minutes per game and has played 33-plus minutes in seven contests.

Year	GP-GS	Min	Avg	FG-A	Pct	3FG-A	Pct	FT-A	Pct	Off-Def-Tot	Avg	PF-FO	A	TO	Blk	Stl	Pts	Avg
2006-07	32-19	877	27.4	67-199	.337	29-94	.309	56-67	.836	8-88-96	3.0	88-5	77	75	2	32	219	6.8
2007-08	18-18	545	30.3	39-99	.394	16-42	.381	15-20	.750	8-47-55	3.1	59-4	59	37	1	16	109	6.1
TOTAL	**50-37**	**1422**	**28.4**	**106-298**	**.356**	**45-136**	**.330**	**71-87**	**.816**	**16-135-151**	**3.0**	**147-9**	**136**	**112**	**3**	**48**	**328**	**6.6**

21 Dino Hair

Season/Career Highs

POINTS
2007-08: 10, vs. Appalachian State (11/17/07)
Career: 10, 4X (last 11/17/07)

REBOUNDS
2007-08: 8, vs. New Orleans (01/19/08)
Career: Same

FG MADE
2007-08: 4, vs. Applachian State (11/17/07)
Career: Same

FG ATTEMPTS
2007-08: 7, 4X (last 01/19/08)
Career: Same

3-PT. FG MADE
2007-08: 1, 2X (last 12/18/07)
Career: 2, at Troy (2/22/07)

3-PT. FG ATTEMPTS
2007-08: 3, vs. Tenn. Wesleyan (11/23/07)
Career: 3, vs. Tenn. Wesleyan (11/23/07)

FT MADE
2007-08: 6, vs. Memphis (12/15/07)
Career: Same

FT ATTEMPTS
2007-08: 7, vs. New Orleans (01/19/08)
Career: Same

ASSISTS
2007-08: 3, vs. Memphis (12/15/07)
Career: Same

STEALS
2007-08: 1, 5X (last 12/18/07)
Career: 1, 8X (last 12/18/07)

MINUTES PLAYED
2007-08: 28, vs. Memphis (12/15/07)
Career: Same

MISCELLANEOUS	CAREER
Double Figure Scoring Games	1
Double Figure Rebound Games	0
Double-Doubles	0
Games Led MT in Scoring	1
Games Led MT in Rebounding	1
Games With 20+ Points	0

2007-08 Game-by-Game

	DATE	GS	MIN	FG-A	3FG-A	FT-A	O-D-T	PF	A	TO	BLK	S	PTS
SAN JOSE STATE	11/15/07		6	0-3	0-0	0-0	0-0-0	2	0	1	0	1	0
LIPSCOMB	11/16/07		10	1-2	0-0	2-2	1-2-3	5	0	0	1	0	4
APPALACHIAN ST.	11/17/07		20	4-7	0-2	2-2	1-2-3	4	2	3	0	0	10
at Tennessee	11/20/07	*	11	0-1	0-0	2-4	0-2-2	1	0	3	0	1	2
TENN. WESLEYAN	11/23/07		15	3-7	0-3	0-0	0-1-1	1	0	0	1	1	6
at Belmont	11/26/07		11	0-3	0-0	1-2	1-0-1	2	0	1	0	0	1
at Houston	12/01/07		6	0-1	0-0	0-0	0-0-0	5	0	0	0	1	0
BELMONT	12/12/07		22	2-4	1-1	3-3	2-1-3	0	2	1	1	0	8
MEMPHIS	12/15/07		28	1-7	0-1	6-6	1-2-3	4	3	1	0	0	8
FIU	12/18/07		16	2-3	1-1	0-0	1-1-2	1	0	2	0	1	5
at South Alabama	12/22/07		14	0-1	0-1	2-2	0-1-1	5	2	1	1	0	2
AUSTIN PEAY	12/29/07		14	0-1	0-1	0-0	0-3-3	2	0	4	2	0	0
at WKU	01/02/08		3	0-0	0-0	0-0	0-0-0	0	0	0	0	1	0
DENVER	01/05/08		5	0-0	0-0	0-0	0-0-0	1	0	0	0	0	0
FLA. ATLANTIC	01/09/08		6	0-2	0-2	0-0	1-0-1	0	0	0	0	0	0
at Troy Trojans	01/16/08		12	0-1	0-0	2-2	0-0-0	2	1	0	0	0	2
NEW ORLEANS	01/19/08		24	2-7	0-1	3-7	2-6-8	4	0	3	0	0	7
at ULM	01/24/08		21	2-3	0-0	0-0	0-1-1	1	0	3	1	0	4
Totals		1	244	17-53	2-13	23-30	10-22-32	40	10	23	7	6	59

Played best all-around game of the season in win vs. Belmont (12/12) ... Led team in rebounding for first time in career with eight vs. New Orleans (01/19/08) ... Played career high 28 minutes vs. No. 2 Memphis and had career-best three steals and set career highs for free throws made (6) and attempted (6) ... Had streak of 14 consecutive made free throws snapped vs. New Orleans ... Established career high with 10 points vs. Appalachian State ... Career-high two blocked shots vs. Austin Peay (12/29/07) ... Has appeared in all 18 games.

Year	GP-GS	Min	Avg	FG-A	Pct	3FG-A	Pct	FT-A	Pct	Off-Def-Tot	Avg	PF-FO	A	TO	Blk	Stl	Pts	Avg
2006-07	26-1	140	5.4	18-41	.439	3-7	.429	10-16	.625	8-16-24	0.9	35-0	3	9	4	3	49	1.9
2007-08	18-1	244	13.6	17-53	.321	2-13	.154	23-30	.767	10-22-32	1.8	40-3	10	23	7	6	59	3.3
TOTAL	**44-2**	**384**	**8.7**	**35-94**	**.351**	**5-20**	**.250**	**33-46**	**.717**	**18-38-57**	**1.3**	**75-3**	**13**	**32**	**11**	**9**	**108**	**2.5**



22 Darren Avery

Season/Career Highs

POINTS
2007-08: 8, vs. Tenn. Wesleyan (11/23/07)
Career: 15, at ULM (2/8/07)

REBOUNDS
2007-08: 6, vs. Austin Peay (12/29/07)
Career: Same

FG MADE
2007-08: 3, 2X (last 11/23/07)
Career: 4, at ULM (2/8/07)

FG ATTEMPTS
2007-08: 5, 4X (last 1/02/08)
Career: 5, 4X (last 1/02/08)

3-PT. FG MADE
2007-08: 2, at Houston (12/01/07)
Career: 3, 2X (last 2/08/07)

3-PT. FG ATTEMPTS
2007-08: 3, at Belmont (11/26/07)
Career: 4, 2X (last 2/08/07)

FT MADE
2007-08: 2, 6X (last 1/2/08)
Career: 4, at ULM (2/08/07)

FT ATTEMPTS
2007-08: 8, vs. Lipscomb (11/16/07)
Career: Same

ASSISTS
2007-08: 2, at ULM (01/24/08)
Career: 3, vs. Fla. International (2/15/07)

STEALS
2007-08: 3, at Belmont (11/26/07)
Career: Same

MINUTES PLAYED
2007-08: 23, at ULM (01/24/08)
Career: 28, at ULM (2/8/07)

MISCELLANEOUS	CAREER
Double Figure Scoring Games	1
Double Figure Rebound Games	0
Double-Doubles	0
Games Led MT in Scoring	0
Games Led MT in Rebounding	0
Games With 20+ Points	0

2007-08 Game-by-Game

	DATE	GS	MIN	FG-A	3FG-A	FT-A	O-D-T	PF	A	TO	BLK	S	PTS
SAN JOSE STATE	11/15/07		10	1-2	0-0	2-2	1-2-3	3	0	2	0	0	4
LIPSCOMB	11/16/07		16	1-2	0-1	2-8	0-1-1	0	1	1	0	0	4
APPALACHIAN ST.	11/17/07		17	3-5	0-0	1-1	1-2-3	3	0	3	0	1	7
at Tennessee	11/20/07		14	0-3	0-2	2-2	0-0-0	0	0	4	0	0	2
TENN. WESLEYAN	11/23/07		17	3-5	0-1	2-3	1-2-3	2	0	1	0	1	8
at Belmont	11/26/07		19	1-5	0-3	2-2	1-0-1	2	0	1	0	3	4
at Houston	12/01/07		13	2-2	2-2	0-0	1-0-1	1	1	1	0	0	6
BELMONT	12/12/07	*	9	0-1	0-0	0-0	0-0-0	1	1	1	0	0	0
MEMPHIS	12/15/07		16	1-3	0-1	0-0	0-0-0	0	1	2	0	1	2
FIU	12/18/07		5	0-1	0-1	0-0	0-0-0	0	0	0	0	0	0
at South Alabama	12/22/07		3	0-1	0-0	0-2	0-0-0	0	0	0	0	0	0
AUSTIN PEAY	12/29/07		19	2-3	0-0	1-2	2-4-6	1	0	0	0	0	5
at WKU	01/02/08	*	22	0-5	0-3	2-2	1-1-2	0	1	1	0	0	2
DENVER	01/05/08	*	15	0-3	0-0	0-0	1-2-3	2	0	0	0	0	0
FLA. ATLANTIC	01/09/08	*	18	1-1	1-1	0-0	0-1-1	4	1	0	0	1	3
at Troy Trojans	01/16/08		7	0-2	0-0	0-0	0-1-1	1	0	0	0	0	0
NEW ORLEANS	01/19/08	*	21	2-5	0-0	0-0	2-1-3	2	0	1	0	0	4
at ULM	01/24/08	*	23	2-4	1-1	0-0	1-1-2	2	2	0	0	0	5
Totals		6	264	19-53	4-16	14-24	12-18-30	24	8	18	0	7	56

Collected first start of season against Belmont (12/12) and started three straight in conference play before coming off the bench against Troy ... Has emerged as a strong defensive presence for the Blue Raiders and primarily plays as an undersized forward at the 4 position ... Pulled career-high six rebounds vs. Austin Peay (12/29/07) and also tied season high with 19 minutes played vs. Austin Peay ... Has played in all 18 games and scored in 13 contests, including season-high eight points against Tennessee Wesleyan (11/23/07) ... Was 2-of-2 from 3-point range at Houston after misfiring on first nine attempts beyond the arc this season ... Played season-high 23 minutes at UL-Monroe.

Year	GP-GS	Min	Avg	FG-A	Pct	3FG-A	Pct	FT-A	Pct	Off-Def-Tot	Avg	PF-FO	A	TO	Blk	Stl	Pts	Avg
2006-07	30-8	360	12.0	25-64	.391	15-31	.484	5-10	.500	3-28-31	1.0	41-0	13	23	1	6	70	2.3
2007-08	18-6	264	14.7	19-53	.358	4-16	.250	14-24	.583	12-18-30	1.7	24-0	8	18	0	8	56	3.1
TOTAL	**48-14**	**624**	**13.0**	**44-117**	**.376**	**19-47**	**.404**	**19-34**	**.559**	**15-46-61**	**1.3**	**65-0**	**21**	**41**	**1**	**13**	**126**	**2.6**



23 Demetrius Green

2007-08 Game-by-Game

	DATE	GS	MIN	FG-A	3FG-A	FT-A	O-D-T	PF	A	TO	BLK	S	PTS
SAN JOSE STATE	11/15/07		19	6-6	2-2	3-4	2-4-6	3	0	4	0	1	17
LIPSCOMB	11/16/07	*	24	3-5	1-2	0-0	0-3-3	3	1	4	0	1	7
APPALACHIAN ST.	11/17/07	*	28	2-6	0-1	2-2	1-4-5	1	0	0	0	0	6
at Tennessee	11/20/07		24	0-2	0-0	2-4	0-3-3	4	1	7	0	0	2
TENN. WESLEYAN	11/23/07	*	23	8-12	2-4	2-2	1-4-5	3	2	2	0	1	20
at Belmont	11/26/07	*	35	4-8	2-4	2-2	2-0-2	0	2	3	0	0	12
at Houston	12/1/07	*	34	3-7	1-4	4-6	1-7-8	1	4	0	1	1	11
BELMONT	12/12/07	*	35	2-9	0-3	6-6	2-4-6	0	2	2	0	2	10
MEMPHIS	12/15/07	*	22	2-8	1-3	3-4	1-2-3	3	1	2	0	0	8
FIU	12/18/07	*	33	4-9	2-3	1-2	3-2-5	1	4	2	1	0	11
at South Alabama	12/22/07	*	27	4-10	0-2	1-1	0-1-1	4	1	1	0	0	9
AUSTIN PEAY	12/29/07	*	33	5-7	4-5	10-13	1-2-3	3	2	0	0	1	24
at WKU	01/02/08		27	4-10	1-4	2-3	0-3-3	1	1	2	0	0	11
DENVER	01/05/08		34	5-11	0-2	2-3	2-3-5	1	1	2	2	1	12
FLA. ATLANTIC	01/09/08		30	3-8	0-1	5-6	1-4-5	1	3	1	0	1	11
at Troy Trojans	01/16/08	*	32	5-8	2-4	2-2	2-7-9	0	2	6	0	0	14
NEW ORLEANS	01/19/08	*	43	2-10	0-4	1-2	0-7-7	1	3	3	0	1	5
at ULM	01/24/08		21	3-10	0-1	5-8	1-5-6	2	3	0	0	2	11
Totals		12	524	65-146	18-49	53-70	20-65-85	32	33	41	4	12	201

Season/Career Highs

POINTS
2007-08: 24, vs. Austin Peay (12/29/07)
Career: Same

REBOUNDS
2007-08: 9, at Troy (01/16/08)
Career: Same

FG MADE
2007-08: 8, vs. Tenn. Wesleyan (11/23/07)
Career: Same

FG ATTEMPTS
2007-08: 12, vs. Tenn. Wesleyan (11/23/07)
Career: Same

3-PT. FG MADE
2007-08: 4, vs. Austin Peay (12/29/07)
Career: Same

3-PT. FG ATTEMPTS
2007-08: 5, vs. Austin Peay (12/29/07)
Career: Same

FT MADE
2007-08: 10, vs. Austin Peay (12/29/07)
Career: Same

FT ATTEMPTS
2007-08: 13, vs. Austin Peay (12/29/07)
Career: Same

ASSISTS
2007-08: 4, 2X (last 12/18/07)
Career: Same

STEALS
2007-08: 2, 2X (last 01/24/08)
Career: Same

MINUTES PLAYED
2007-08: 43, vs. New Orleans (01/19/08)
Career: Same

MISCELLANEOUS	CAREER
Double Figure Scoring Games	11
Double Figure Rebound Games	0
Double-Doubles	0
Games Led MT in Scoring	4
Games Led MT in Rebounding	3
Games With 20+ Points	2

Sat out 2006-07 season after transferring from Dayton Beach Community College ... Finished runner-up to Tennessee's Chris Lofton for Mr. Basketball in Kentucky ... Has scored double figures in seven of last nine ... Played career-high 43 minutes vs. New Orleans (01/19/08) ... Collected career-high nine rebounds in win at Troy (01/16/08) ... Was 6-for-6 from the field and scored 17 points against San Jose State in Blue Raider debut ... Converted the first eight field goals attempted as a Blue Raider ... Set career high with 24 points vs. Austin Peay (12/29/07) and led team in scoring for fourth time ... Also set career highs for 3-point field goals made (4), attempted (5), as well as free throws made (10) and attempted (13) vs. Austin Peay ... Has scored double figures in 11 games ... Enjoyed strong all-around game at Houston with 11 points and eight rebounds, along with career-best four assists and no turnovers ... Had a strong performance in his first Sun Belt game vs. Florida International with 11 points, four assists and five rebounds, and has scored double figures against four of five Sun Belt teams Blue Raiders have faced ... Six-of-six from the free-throw line and career-high two steals against Belmont (12/12).

Year	GP-GS	Min	Avg	FG-A	Pct	3FG-A	Pct	FT-A	Pct	Off-Def-Tot	Avg	PF-FO	A	TO	Blk	Stl	Pts	Avg
2007-08	18-12	524	29.1	65-146	.445	18-49	.367	53-70	.757	20-65-85	4.7	32-0	33	41	4	12	201	11.2



24 Josh Sain

2007-08 Game-by-Game

	DATE	GS	MIN	FG-A	3FG-A	FT-A	O-D-T	PF	A	TO	BLK	S	PTS
LIPSCOMB	11/16/07		13	3-7	2-4	1-2	0-3-3	1	1	2	0	1	9
APPALACHIAN ST.	11/17/07		9	4-10	3-7	0-1	3-0-3	2	0	0	0	0	11
at Tennessee	11/20/07		10	1-6	0-2	0-0	0-0-0	1	0	1	0	2	2
BELMONT	12/12/07		11	3-5	1-2	0-0	0-3-3	0	3	0	0	0	7
MEMPHIS	12/15/07		4	0-1	0-0	0-0	0-2-2	1	0	4	0	1	0
FIU	12/18/07		14	3-5	2-2	0-0	0-1-1	0	1	1	0	1	8
at South Alabama	12/22/07		20	5-8	3-6	0-0	1-3-4	0	1	3	0	0	13
AUSTIN PEAY	12/29/07		26	4-8	2-5	0-2	1-1-2	2	2	1	0	2	10
at WKU	01/02/08		2	0-2	0-1	0-0	0-0-0	0	0	0	0	0	0
DENVER	01/05/08		16	2-3	0-0	0-1	2-3-5	2	0	3	0	1	4
FLA ATLANTIC	01/09/08		22	4-10	1-3	1-2	2-2-4	2	1	0	0	1	10
at Troy Trojans	01/16/08		14	1-6	0-3	0-0	0-1-1	0	2	1	0	0	2
NEW ORLEANS	01/19/08		28	6-11	1-5	0-0	2-3-5	2	2	1	0	0	13
at ULM	01/24/08	*	21	2-7	1-4	2-2	0-4-4	3	1	3	1	0	7
Totals		1	210	38-89	16-44	4-10	11-26-37	16	14	20	1	9	96

Season/Career Highs

POINTS
2007-08: 13, 2X (last 01/19/08)
Career: Same

REBOUNDS
2007-08: 5, 2X (last 01/19/08)
Career: Same

FG MADE
2007-08: 6, vs. New Orleans (01/19/08)
Career: Same

FG ATTEMPTS
2007-08: 11, vs. New Orleans (01/19/08)
Career: Same

3-PT. FG MADE
2007-08: 3, 2X (last 12/22/07)
Career: Same

3-PT. FG ATTEMPTS
2007-08: 7, vs. Appalachian State (11/17/07)
Career: Same

FT MADE
2007-08: 2, at ULM (01/24/08)
Career: Same

FT ATTEMPTS
2007-08: 2, 3X (last 01/24/08)
Career: Same

ASSISTS
2007-08: 3, vs. Belmont (12/12/07)
Career: Same

STEALS
2007-08: 2, at Tennessee (11/20/07)
Career: Same

MINUTES PLAYED
2007-08: 28, vs. New Orleans (01/19/08)
Career: Same

MISCELLANEOUS	CAREER
Double Figure Scoring Games	5
Double Figure Rebound Games	0
Double-Doubles	0
Games Led MT in Scoring	1
Games Led MT in Rebounding	1
Games With 20+ Points	0

Earned first career start at Louisiana-Monroe ... Scored double figures in consecutive games for first time in career with 10 vs. Austin Peay, after scoring career high 13 at South Alabama in previous game ... Has been Middle Tennessee's top reserve, averaging 6.8 points off the bench ... Established career high with five rebounds vs. Denver (01/05/08) and followed with four caroms in win vs. Florida Atlantic ... Made Blue Raider debut with nine points in win vs. Lipscomb in the second game of the season ... Scored career-high 13 points at South Alabama (12/22/07), and established career high with four rebounds at South Alabama (12/22/07) ... Played career high 26 minutes vs. Austin Peay (12/29/07) and is averaging 20.2 minutes per game over the last five contests ... Led team in scoring and rebounding for first time vs. South Alabama (12/22/07) ... Scored nine points in the final 2:05 to lead a comeback bid against Appalachian State ... Enjoyed solid all-around game in win vs. Florida Atlantic (1/9/08) with 10 points, four rebounds and no turnovers in 22 minutes - the second-highest total for minutes played and the 10 points were the third highest he has scored in a game this season ... Established career high for minutes with 28 vs. New Orleans (01/19/08) and tied career highs for points (13) and rebounds (5). Connected on personal-best six field goals made vs. New Orleans.

Year	GP-GS	Min	Avg	FG-A	Pct	3FG-A	Pct	FT-A	Pct	Off-Def-Tot	Avg	PF-FO	A	TO	Blk	Stl	Pts	Avg
2007-08	14-1	210	15.0	38-89	.427	16-44	.364	4-10	.400	11-26-37	2.6	16-0	14	20	1	9	96	6.9



31 Desmond Yates

2007-08 Game-by-Game

	DATE	GS	MIN	FG-A	3FG-A	FT-A	O-D-T	PF	A	TO	BLK	S	PTS
SAN JOSE STATE	11/15/07	*	38	6-11	1-2	3-6	0-4-4	2	1	2	2	2	16
LIPSCOMB	11/16/07	*	26	5-8	1-1	0-0	1-2-3	5	0	0	1	0	11
APPALACHIAN ST.	11/17/07	*	18	3-5	0-0	0-0	0-1-1	5	0	0	0	1	6
at Tennessee	11/20/07		31	1-3	0-0	2-2	1-5-6	4	1	4	0	0	4
TENN. WESLEYAN	11/23/07	*	25	6-10	0-1	2-2	3-2-5	2	0	0	0	2	14
at Belmont	11/26/07	*	21	3-9	0-1	0-0	3-4-7	4	1	2	1	1	6
at Houston	12/01/07	*	29	9-12	0-1	3-3	1-3-4	4	1	5	0	0	21
BELMONT	12/12/07	*	31	7-10	2-2	4-4	1-1-2	2	1	2	1	0	20
MEMPHIS	12/15/07	*	24	2-5	1-1	0-0	1-2-3	4	1	0	0	0	5
FIU	12/18/07	*	37	9-18	2-2	3-3	0-2-2	3	1	0	0	0	23
at South Alabama	12/22/07	*	26	5-7	0-1	3-4	0-1-1	3	4	1	1	2	13
AUSTIN PEAY	12/29/07	*	19	2-9	1-2	2-2	1-1-2	5	0	1	0	0	7
at WKU	01/02/08	*	38	5-11	0-1	6-7	2-3-5	3	2	3	1	0	16
DENVER	01/05/08	*	33	10-13	1-1	2-2	0-3-3	3	2	0	0	0	23
FLA. ATLANTIC	01/09/08	*	29	5-11	1-2	3-3	4-3-7	4	1	1	1	0	14
at Troy Trojans	01/16/08	*	32	11-15	0-0	2-3	4-2-6	4	0	2	0	0	24
NEW ORLEANS	01/19/08	*	39	12-20	2-3	4-7	3-2-5	5	3	2	0	0	30
at ULM	01/24/08	*	38	10-19	1-2	3-4	5-5-10	3	3	2	1	1	24
Totals		17	534	111-196	13-23	42-52	30-46-76	65	22	27	9	9	277

Season/Career Highs

POINTS
2007-08: 30, vs. New Orleans (01/19/08)
Career: Same

REBOUNDS
2007-08: 10, at UL-Monroe (01/24/08)
Career: 10, at UL-Monroe (01/24/08)

FG MADE
2007-08: 12, vs. New Orleans (01/19/08)
Career: Same

FG ATTEMPTS
2007-08: 20, vs. New Orleans (01/19/08)
Career: Same

3-PT. FG MADE
2007-08: 2, 3X (last 01/19/08)
Career: 4, vs. Arkansas State (1/17/07)

3-PT. FG ATTEMPTS
2007-08: 3, vs. New Orleans (01/19/08)
Career: 5, 2X (last 1/17/07)

FT MADE
2007-08: 6, at WKU (1/2/08)
Career: 15, at New Orleans (1/13/07)

FT ATTEMPTS
2007-08: 7, 2X (last 01/19/08)
Career: 16, at New Orleans (1/13/07)

ASSISTS
2007-08: 4, at South Alabama (12/22/07)
Career: Same

STEALS
2007-08: 2, 3X (last 12/22/07)
Career: 2, 4X (last 12/22/07)

MINUTES PLAYED
2007-08: 39, vs. New Orleans (01/19/08)
Career: Same

MISCELLANEOUS	CAREER
Double Figure Scoring Games	32
Double Figure Rebound Games	1
Double-Doubles	1
Games Led MT in Scoring	20
Games Led MT in Rebounding	7
Games With 20+ Points	11

Surpassed the 625-point mark in his 50th career game with 24 points at ULM (01/24/08) ... Collected first career double double with 24 points and personal-best 10 rebounds vs. ULM (01/24/08) ... Scored career-high 30 points vs. New Orleans (01/19/08) ... Has led team in scoring in five straight games and seven of the previous eight ... Led team in scoring for 19th time of career with a career-high 30 points vs. New Orleans and also set a career high for field goals made (12), and attempted (20), as well as a personal best for minutes played (39) ... The 30 points vs. New Orleans marked the most by a Blue Raiders since William Pippen scored 32 vs. Florida International in 2004 ... Ranks eighth in the Sun Belt in scoring (15.4), fourth in field goal percentage (.566), and 12th in free throw percentage (.808) ... Leads the team in scoring with 15.4 points per game, which is up almost five points per game from his freshman season ... Has been at best since the start of Sun Belt play, averaging 20.9 points, shooting 59 percent (67-114) from the field, 68 percent (7-12) from 3-point range, and 79 percent (26-33) from the free-throw line ... Scoring average of 20.9 is fourth in SBC rankings for Sun Belt games only and 59 percent shooting percentage is fourth in the SBC for league-games only ... Tied then career high with 23 points in win vs. Denver (01/05/08), while also establishing what was then career high for field goals made (10) vs. the Pioneers ... Has scored 20 or more points 11 times in career and team is 7-4 in those games ... Tied career high for minutes with 38 at WKU (1/2/08) and led team in scoring for 15th time with 16 points ... Has hit 39 of last 46 free throw attempts (85 percent) ... Strong inside-out presence from the 4 position and creates mismatches with outside shooting prowess. Shooting 57 percent (12-of-21) from 3-point range ... Was 5-of-5 from the field in the second half vs. Denver (01/05/08) and hit nine of his last 10 shots vs. the Pioneers.

Year	GP-GS	Min	Avg	FG-A	Pct	3FG-A	Pct	FT-A	Pct	Off-Def-Tot	Avg	PF-FO	A	TO	Blk	Stl	Pts	Avg
2006-07	32-18	790	24.7	141-263	.536	19-51	.373	48-67	.716	34-76-110	3.4	88-4	6	52	14	11	349	10.9
2007-08	18-17	534	29.7	111-196	.566	13-23	.565	42-52	.808	30-46-76	4.2	65-4	22	27	9	9	277	15.4
TOTALS	**50-35**	**1324**	**26.5**	**252-459**	**.549**	**32-74**	**.432**	**90-119**	**.756**	**64-122-181**	**3.6**	**153-8**	**28**	**79**	**23**	**20**	**626**	**12.5**



45 Theryn Hudson

Season/Career Highs

POINTS
2007-08: 16, 2X (last 12/18/07)
Career: Same

REBOUNDS
2007-08: 13, at WKU (1/2/08)
Career: Same

FG MADE
2007-08: 8, vs. Belmont (12/12/07)
Career: Same

FG ATTEMPTS
2007-08: 11, vs. Belmont (12/12/07)
Career: 11, 2X (last 12/12/07)

3-PT. FG MADE
2007-08: 0
Career: Same

3-PT. FG ATTEMPTS
2007-08: 0
Career: Same

FT MADE
2007-08: 4, vs. Florida International (12/18/07)
Career: Same

FT ATTEMPTS
2007-08: 7, vs. Florida International (12/18/07)
Career: Same

ASSISTS
2007-08: 2, 2X (last 11/23/07)
Career: 2, 5X (last 11/23/07)

STEALS
2007-08: 2, 2X (last 12/22/07)
Career: 3, vs Arkansas State (1/17/07)

MINUTES PLAYED
2007-08: 34, vs. Belmont (12/12/07)
Career: Same

MISCELLANEOUS	CAREER
Double Figure Scoring Games	14
Double Figure Rebound Games	2
Double-Doubles	1
Games Led MT in Scoring	4
Games Led MT in Rebounding	17
Games With 20+ Points	0

2007-08 Game-by-Game

	DATE	GS	MIN	FG-A	3FG-A	FT-A	O-D-T	PF	A	TO	BLK	S	PTS
SAN JOSE STATE	11/15/07	*	25	2-6	0-0	0-0	1-2-3	3	2	2	0	0	4
LIPSCOMB	11/16/07	*	21	4-7	0-0	1-4	2-3-5	4	1	0	0	0	9
APPALACHIAN ST.	11/17/07	*	24	3-6	0-0	3-6	5-3-8	4	0	4	1	1	9
at Tennessee	11/20/07		20	3-4	0-0	2-2	2-1-3	5	1	2	0	2	8
TENN. WESLEYAN	11/23/07	*	26	5-9	0-0	1-2	3-6-9	4	2	3	3	1	11
at Belmont	11/26/07	*	25	6-9	0-0	3-4	1-6-7	3	0	2	0	1	15
at Houston	12/01/07	*	24	3-4	0-0	2-5	0-2-2	5	0	2	0	1	8
BELMONT	12/12/07	*	34	8-11	0-0	0-0	3-6-9	2	0	4	2	0	16
MEMPHIS	12/15/07	*	19	4-7	0-0	0-0	0-0-0	4	0	0	0	0	8
FIU	12/18/07	*	26	6-7	0-0	4-7	3-5-8	4	0	1	0	0	16
at South Alabama	12/22/07	*	26	4-5	0-0	0-2	1-2-3	3	0	1	3	2	8
AUSTIN PEAY	12/29/07	*	26	4-6	0-0	3-5	3-4-7	4	1	2	1	0	11
at WKU	01/02/08	*	33	2-9	0-0	0-0	6-7-13	4	1	3	0	1	4
DENVER	01/05/08	*	24	4-6	0-0	3-4	3-3-6	4	0	1	0	0	11
FLA. ATLANTIC	01/09/08	*	22	3-4	0-0	0-0	1-3-4	5	0	1	1	0	6
at Troy Trojans	01/16/08	*	24	1-2	0-0	3-6	2-1-3	4	1	2	0	0	5
Totals		15	399	62-102	0-0	25-47	36-54-90	62	9	30	11	9	149

Missed New Orleans and UL-Monroe games after suffering a severely strained mid-foot injury in his right foot during practice (1/17) ... Is tied for eighth all-time at Middle Tennessee with 47 blocks ... Career 58.4 field goal percentage is third all-time at Middle Tennessee ... Is third in Sun Belt with 60.8 percent (62-102) field goal percentage this season ... Season scoring average of 9.3 is up 3.4 points over his career scoring average of 5.8 ... Established career high for points with 16 vs. Belmont (12/12) and led team in rebounding for 13th time tying career-high with nine caroms ... Equaled career high with 16 points and led team with eight rebounds vs. Florida Interntional (12/18/07) ... Established career high with 13 rebounds, including seven offensive, at WKU (1/2/08) ... Career-best 5.6 rebounding average is 14th in the Sun Belt and almost three more per game than he averaged last season ... Connected on career-high eight field goals vs. Belmont (12/12) ... Has scored in all 16 games and has eight or more points in 12 of them ... Averaging career-best 24.9 minutes per game and played career-high 34 minutes vs. Belmont (12/12) ... Tied season high with two steals and three blocked shots at South Alabama (12/22/07) ... Experiencing career-best numbers in every statistical category ... Has turned in six of 14 career double figure scoring games in the last 12 contests.

Year	GP-GS	Min	Avg	FG-A	Pct	3FG-A	Pct	FT-A	Pct	Off-Def-Tot	Avg	PF-FO	A	TO	Blk	Stl	Pts	Avg
2005-06	27-10	314	11.6	41-77	.532	0-0	.000	15-23	.652	23-35-58	2.1	51-1	11	15	16	3	97	3.6
2006-07	32-17	553	17.3	81-136	.596	0-0	.000	28-50	.560	38-78-116	3.6	86-2	8	35	20	9	190	5.9
2007-08	16-15	399	24.9	62-102	.608	0-0	.000	25-47	.532	36-54-90	5.6	62-3	9	30	11	9	149	9.3
TOTAL	**75-42**	**1266**	**16.9**	**184-315**	**.584**	**0-0**	**.000**	**68-120**	**.567**	**97-167-264**	**3.5**	**199-6**	**28**	**80**	**47**	**21**	**436**	**5.8**

54 Uriah Hethington

2007-08 Game-by-Game

	DATE	GS	MIN	FG-A	3FG-A	FT-A	O-D-T	PF	A	TO	BLK	S	PTS
SAN JOSE STATE	11/15/07		10	2-4	0-0	0-0	0-0-0	2	0	0	0	0	4
LIPSCOMB	11/16/07		12	2-4	0-0	0-2	0-1-1	0	0	0	0	1	4
APPALACHIAN ST.	11/17/07		9	2-3	0-0	2-2	1-0-1	0	0	0	0	1	6
at Tennessee	11/20/07	*	13	1-3	0-0	0-0	2-1-3	1	0	1	0	1	2
TENN. WESLEYAN	11/23/07		14	3-3	0-0	2-3	1-2-3	1	0	0	0	1	8
at Belmont	11/26/07		15	2-5	0-0	0-2	0-3-3	1	0	1	0	2	4
at Houston	12/01/07		11	1-3	0-0	2-2	1-0-1	0	1	0	0	0	4
MEMPHIS	12/15/07		6	0-2	0-0	0-0	1-1-2	1	0	0	0	0	0
at South Alabama	12/22/07		10	0-1	0-0	0-2	1-1-2	2	0	0	1	0	0
at WKU	01/02/08		3	0-1	0-0	0-0	0-0-0	1	0	0	0	0	0
DENVER	01/05/08		2	0-0	0-0	0-0	0-0-0	0	0	0	0	0	0
NEW ORLEANS	01/19/08		4	1-3	0-0	0-0	0-1-1	1	0	1	0	0	2
at ULM	01/24/08		6	0-2	0-0	0-0	1-1-2	0	0	0	0	0	0
Totals		1	115	14-34	0-0	6-13	8-11-19	12	1	3	1	6	34

Slowed at outset of season after missing multiple days of practice with a lower abdominal strain following a strong showing in the team's preseason scrimmages and exhibition games ... Earned first career start at Tennessee (11/20/07) ... Connected on career-high three field goals in as many attempts against Tennessee Wesleyan ... Career high eight points against Tennessee Wesleyan.

Season/Career Highs

POINTS
2007-08: 8, vs. Tenn. Wesleyan (11/23/07)
Career: Same

REBOUNDS
2007-08: 3, 3X (last 11/26/07)
Career: Same

FG MADE
2007-08: 3, vs. Tenn. Wesleyan (11/23/07)
Career: Same

FG ATTEMPTS
2007-08: 5, at Belmont (11/26/07)
Career: Same

3-PT. FG MADE
2007-08: 0
Career: Same

3-PT. FG ATTEMPTS
2007-08: 0
Career: Same

FT MADE
2007-08: 2, 3X (last 12/01/07)
Career: Same

FT ATTEMPTS
2007-08: 3, vs. Tenn. Wesleyan (11/23/07)
Career: Same

ASSISTS
2007-08: 1, at Houston (12/01/07)
Career: Same

STEALS
2007-08: 2, at Belmont (11/26/07)
Career: Same

MINUTES PLAYED
2007-08: 15, at Belmont (11/26/07)
Career: Same

MISCELLANEOUS	CAREER
Double Figure Scoring Games	0
Double Figure Rebound Games	0
Double-Doubles	0
Games Led MT in Scoring	0
Games Led MT in Rebounding	0
Games With 20+ Points	0

Year	GP-GS	Min	Avg	FG-A	Pct	3FG-A	Pct	FT-A	Pct	Off-Def-Tot	Avg	PF-FO	A	TO	Blk	Stl	Pts	Avg
2007-08	13-1	115	8.8	14-34	.412	0-0	.000	6-13	.462	8-11-19	1.5	12-0	1	3	1	6	34	2.6