GOBLUERAIDERS.COM

Middle Tennessee
2008-09 MEN'S BASKETBALL

10 Conference Championships, 6 NCAA Appearances, 2 NIT Appearances

Middle Tennessee Athletic Communications ● 1500 Greenland Drive ● Murfreesboro, Tenn. 37132 ● Fax (615) 898-5626
Tony Stinnett, Assistant Athletic Communications Director (Basketball Contact) ● (615) 904-8209 ● Email - stinnett@goblueraiders.com

SCHEDULE/RESULTS

Overall Record: 15-10

Home:	9-3	**Sun Belt:**	8-5
Away:	4-7	**Neutral:**	2-0

NOVEMBER

14	**Trevecca (MT-TV)**	**W, 94-53**
16	**Houston Baptist**	**W, 80-63**
21	**No. 13 Tennessee (CSS)**	**L, 66-76**
24	at Vanderbilt (CSS)	L, 57-65

DECEMBER

2	**Houston**	**L, 67-70**
7	**SIU-Edwardsville**	**W, 80-51**
11	**Troy * (MT-TV)**	**W, 81-53**
15	**UT-Martin**	**L, 65-72**
17	at Belmont	L, 69-82
20	vs. UC-Irvine &	W, 65-52
21	vs. Norfolk State &	W, 77-56
22	at Missouri State &	W, 63-51
31	at North Texas *	W, 89-80 (OT)

JANUARY

3	at South Alabama *	W, 82-67
8	**Florida Atlantic ***	**W, 59-57**
10	**FIU * (MT-TV)**	**W, 68-63**
15	at WKU (HSSN/FCS)*	L, 61-63
17	at UALR *	L, 65-70
22	**Arkansas State ***	**W, 60-57**
24	at New Orleans *	L, 65-69
29	**Louisiana-Lafayette ***	**W, 83-76**
31	**ULM * (MT-TV)**	**W, 77-54**

FEBRUARY

5	at Denver *	L, 51-63
7	at Houston Baptist	W, 89-77
12	at Troy *	L, 64-70
14	**North Texas * (CSS)**	**5:07 PM**
19	**South Alabama * (MT-TV)**	**7 PM**
21	at Florida Atlantic *	6 PM
26	at FIU *	6 PM
28	**WKU * (CSS)**	**7 PM**

MARCH

4	SBC First Round Games !	TBA
7-10	SBC Championships $	TBA

* - Sun Belt Conference games
! - SBC First Round Game (at higher seed, campus sites)
% - SBC Championships, Hot Springs Ark.
& - Basketball Travelers Tip-Off Classic, Springfield, Mo.

Middle Tennessee, North Texas square off in Valentines Day contest on CSS-TV

MIDDLE TENNESSEE
BLUE RAIDERS

Record: 15-10, 8-5 SBC East
Ranking: None
Coach: Kermit Davis
Alma Mater: Mississippi St.
Career record: 252-167/14
School record: 115-92/7
Contact: Tony Stinnett
Website: GoBlueRaiders.com
Last game: Feb. 12, 2009
Lost at Troy, 70-64

NORTH TEXAS
MEAN GREEN

Record: 14-10, 7-6 SBC West
Ranking: None
Coach: Johnny Jones
Alma Mater: LSU
Career record: 135-126/9
School record: 120-110/8
Contact: Stephen Howard
Website: meangreensports.com
Last game: Feb. 12, 2009
Won vs. New Orleans, 79-69

GAME INFORMATION
Date: Feb. 14, 2009
Location: Murphy Center (11,500) in Murfreesboro, TN
Tipoff: 5:07 PM (CT)
Series: MT leads 7-3
TV: CSS/CST; ESPN Full Court, ESPN 360
Talent: Dave LaMont (PXP), Wimp Sanderson (Analyst)
Producer: Sean Moore
Radio: ESPN 106.7 The Fan, WGNS 100.5 FM, 101.9 FM, 1450-AM
Talent: Charlie McAlexander (PXP) Chip Walters (Analyst)

QUICK HITTERS: Middle Tennessee is 8-8 on Valentines Day (since 1950), but 2-0 under Head Coach Kermit Davis ... One more win would guarantee the Blue Raiders a winning season and make Davis just the second coach in program history to produce six winning seasons ... Davis is seventh on the SBC All-Time Coaching Wins List (59) and No. 3 all-time at Middle Tennessee (115) ... Kevin Kanaskie is Middle Tennessee's all-time assists leader and enters the North Texas game with 472 career helpers. He is second all-time for 3-pointers (194) ... Desmond "Boogie" Yates is 13th on the all-time scoring list at Middle Tennessee with 1,310.

Middle Tennessee Blue Raiders (15-10, 8-5)
Probable Starters

			Ht.	Wt.	Cl.	Hometown, Previous School	PPG	RPG	APG
F	4	Calvin O'Neil	6-4	190	r-Jr.	Newark, N.J. (Lutheran Christian Academy)	5.2	3.6	1.0^
G	5	Kevin Kanaskie	6-2	185	Sr.	State College, Pa. (State College HS)	11.0	4.0	4.3
G	11	Nigel Johnson	6-2	185	Sr.	Memphis, Tenn. (Tallahassee CC)	8.2	3.7	3.8
G	23	Demetrius Green	6-4	190	r-Sr.	Lexington, Ky. (Daytona Beach CC)	11.5	4.0	1.7
F	31	Desmond Yates	6-7	225	r-Jr.	Somerville, Tenn. (Fayette-Ware HS)	18.0	4.9	0.6^

Reserves

G	0	John Hopson	5-10	180	Jr.	Nashville, Tenn. (Martin Luther King HS)	0.8	0.3	0.2
G	1	Eric Allen	6-4	180	r-Sr.	Decatur, Ala. (Marion Military Institute)	3.1	1.4	0.5
G	10	Demario Williams	6-4	190	Fr.	Culleoka, Tenn. (Culleoka HS)	2.3	1.2	0.8
F	21	Dino Hair	6-9	200	r-Jr.	Picayune, Miss. (Picayune Memorial HS)	1.9	1.0	0.2
F	24	Montarrio Haddock	6-5	235	Jr.	Greenville, N.C. (Brunswick CC)	9.3	5.6	1.1
G	34	Lindal Yarbrough	6-1	180	Jr.	Nashville, Tenn. (Hunters Lane HS)	1.2	0.7	0.2
F	44	KC Anuna	6-3	205	So.	Nashville, Tenn. (McGavock HS)	1.0	0.5	0.0
F	50	Josh Jones	6-9	230	Jr.	Greenville, N.C. (Brunswick CC)	0.9	0.9	0.2^

Head Coach: Kermit Davis, Seventh Season (Mississippi State '82) ^- steals *- blocked shots
Assistant Coaches: Win Case (Univ. of Science/Arts, Okla., '77), Artie Pepelea (Wisconsin-Parkside, '94), Al Pinkins (N.C. State, 98)
Director of Operations: Brian Burg (Mt. Mercy College, 2003)

QUICK FACTS

Location	Murfreesboro, Tenn.
Founded	1911
Enrollment	23,246
President	Dr. Sidney McPhee
Director of Athletics	Chris Massaro
Nickname	Blue Raiders
Colors	Royal Blue & White
Affiliation	Division I
Conference	Sun Belt
Arena	Murphy Center
Capacity	11,520

Basketball Staff

Head Coach	Kermit Davis
Alma Mater	Mississippi State/1982
Career Record (All levels)	252-167 (14th season)
Career Record (Div. I)	186-142 (11th Season)
Record at MT	115-92 (7th Season)
Assistant Coach	Win Case
Assistant Coach	Artie Pepelea
Assistant Coach	Al Pinkins
Director of Operations	Brian Burg
Athletic Trainer	Drew Shea
MBB Secretary	Melinda Messick
Office Phone	(615) 898-2916

Athletic Communications

MBB Contact	Tony Stinnett
Office	(615) 904-8209
Cell	(615) 631-9521
Fax	(615) 898-5626
Email	stinnett@goblueraiders.com
Press Row	(615) 898-2807

History

Seasons of basketball	86th
First season	1913-14
All-time record	1,016-950
NCAA Tournament Appearances	6/2-6
Last Appearance	1989
NIT Appearances	2/2-2
Last Appearance	1988

Blue Bits

MT's All-Time Record	1,016-950 (.517)
Consecutive games with 3PT field goal	394
Consecutive games/opponent under 100	53
100-Point games in MT history	64
100-Point games under Davis	0
Record vs. Top 25 teams under Davis	0-10
MT's record from 1913-30	73-37 (.664)
MT's record from 1931-40	49-80 (.380)
MT's record from 1941-50	69-68 (.504)
MT's record from 1951-60	103-145 (.415)
MT's record from 1961-70	101-133 (.432)
MT's record from 1971-80	162-105 (.607)
MT's record from 1981-90	178-120 (.597)
MT's record from 1991-00	146-135 (.520)
MT's record from 2001-Present	134-128 (.511)

2008-09 SUN BELT STANDINGS (THRU 02/11/09)

EAST	OVERALL							SUN BELT			
STANDINGS	W	L	Pct	Stk.	Home	Away	Neutral	W	L	Pct.	Stk.
WKU	17	7	.708	W4	11-0	5-6	1-0	11	2	.846	W4
Troy	16	10	.615	W9	9-2	5-7	2-1	11	3	.786	W9
Middle Tennessee	**15**	**10**	**.600**	**L1**	**9-3**	**4-7**	**2-0**	**8**	**5**	**.615**	**L2**
South Alabama	14	11	.560	W1	8-5	5-6	1-0	7	7	.500	W1
FIU	10	17	.370	L1	8-6	2-11	0-0	5	9	.357	L1
Florida Atlantic	6	19	.240	W1	5-6	0-13	1-1	2	11	.154	W1

WEST	OVERALL							SUN BELT			
STANDINGS	W	L	Pct	Stk.	Home	Away	Neutral	W	L	Pct.	Stk.
UALR	18	6	.750	W4	9-3	9-3	0-0	11	2	.846	W4
North Texas	14	10	.583	W2	10-3	4-6	0-1	7	6	.538	W2
Arkansas State	13	11	.542	L4	9-3	4-8	0-0	5	8	.385	L4
Denver	10	14	.417	L2	9-2	0-12	1-0	5	8	.385	L2
ULM	9	15	.375	W2	7-4	2-11	0-0	5	8	.385	W2
Louisiana-Lafayette	8	16	.333	L2	7-5	1-11	0-0	5	8	.385	L2
New Orleans	10	15	.400	L2	8-6	2-9	0-0	5	9	.357	L2

Blue Raiders, Mean Green battle for second time ... this season

Middle Tennessee and North Texas meet for the second time this season in a battle for SBC seeding position at Murphy Center Saturday. Middle Tennessee escaped Denton, Texas with a 89-80 OT win on New Year's Eve in the this year's earlier meeting, giving the Mean Green just one of three home losses this season. The Blue Raiders lead the all-time series, 6-4, with all 10 meeting taking place since the Blue Raiders joined the SBC in 2001-02. The Blue Raiders are 4-0 against North Texas at Murphy Center. Head Coach Kermit Davis is 7-3 against North Texas, including a 5-3 mark at Middle Tennessee. Middle Tennessee has won two straight in the series but neither team has enjoyed a three-game win streak in the brief series. The Blue Raiders' first SBC game was against North Texas, a 105-71 win in Murfreesboro (1/6/01).

Statistical Comparison

MT	Stat	UNT
71.1	Points	76.4
64.4	Scoring Defense	75.2
34.2	Rebounds	37.7
+3.7	Rebound Margin	+1.5
13.2	Assists	12.2
6.8	Steals	5.3
1.5	Blocks	3.2
.462	Field Goal Percentage	.430
.319	3-Point FG Percentage	.350
.698	Free Throw Percentage	.715
12.4	Turnovers	13.5

All-time greats honored as part of 'Legend's Weekend'

Saturday's game against North Texas will serve as the annual "Legend's Weekend." Former coaches, players, managers, and trainers are welcomed back to campus for the weekend and recognized during a halftime ceremony. Each year a different team is highlighted and this year the 1976-77 Blue Raiders are the featured guests. The squad won the OVC Tournament and became the school's second NCAA Tournament team.

'Rookie' Williams grows up against Troy

Freshman guard Demario Williams, the heir apparent to the point guard position, has been an understudy to seniors Kevin Kanaskie and Nigel Johnson all season and has enjoyed his share of good moments; however, the rookie produced a breakout performance at Troy (02/12/09). Williams established career highs for points (12), field goals made (4) and minutes (25). He had surpassed his previous high for points with 10 in the first half. In fact, Williams represented one-third of the Blue Raiders' offense with 10 of the team's 30 first-half points. Williams was a three-time Mr. Basketball Finalist at nearby Culleoka High School. He has seen action in 23 of the team's 25 games.

Kanaskie tops career assists list in winning effort

Senior guard Kevin Kanaskie's became the all-time assist leader at Middle Tennessee with the first helper of the game against ULM, allowing him to surpass Gerald Harris' career mark of 463 that had stood since 1990. He finished the game with three assists and has 472 entering Saturday's game against North Texas. Kanaskie has established himself as one of the program's all-time greats and is among the all-time leaders in seven categories. He is second all-time for 3-point field goals made (194), 19th all-time in scoring (1,149), fifth all-time for free-throw percentage (.810), seventh all-time for steals (123), first all-time for minutes played (3,725), third for most games played in a career (117) and first for most career starts (98). He is the only player in school history with 1,000-plus points, 150-plus 3-pointers, and 100-plus steals.

MEDIA INFORMATION

Blue Raiders On the Air

All Middle Tennessee basketball games may be heard on 106.7-FM The Fan, as well as WGNS 1450-AM, 100.5-FM, and 101.9-FM. All Blue Raider broadcasts also are carried on the web at GoBlueRaiders.com. Nine-time SEC Broadcaster of the Year Charlie McAlexander begins his second season as the Blue Raiders' play-by-by announcer in 2008-09, with Chip Walters providing color analysis. McAlexander won the prestigious Lindsey Nelson Award in 2006 and he is the only announcer in SEC history to be named Sportscaster of the Year at four different league schools in four different states (Mississippi, Vanderbilt, Kentucky and South Carolina.) McAlexander was elected to the National Sportscasters and Sportswriters Association (NSSA) Board of Directors in 1993 and he was named President of the association in 1995.

Kermit Davis Call-in Show

The Kermit Davis Call-In Show airs each Monday for the remainder of the season. The weekly radio show can be heard at 106.7-FM, WGNS 1450-AM, 100.5-FM, and 101.9-FM. The show originates from Coach's Grill on 127 S.E. Broad Street in Murfreesboro from 7-to-8 p.m. The number to call with questions or comments for coach Davis is 1-866-RAIDERS.

Kermit Davis TV Show

The Kermit Davis television show airs each week on CSS, CSN49, and CSS Regional. Kermit Davis and host Chip Walters will review the previous week with commentary and highlights, as well as preview the week ahead. The show airs Monday at 6:30 a.m. on CSS and 7:30 p.m., on CSN49. The show also airs regionally and is available in 10 states and 6.3 million homes each Wednesday at 3:30 p.m., on CSS. The Kermit Davis Show is also available free ON DEMAND to all digital cable subscribers each Wednesday.

Pregame Interviews

Middle Tennessee players will not be available for any media activities on the day of the game at home or away; however, head coach Kermit Davis will be available following the team's gameday preparation practice. Media are suggested to contact Tony Stinnett in advance to arrange this interview.

Postgame Interviews

The Middle Tennessee locker room is **closed** at home and on the road. Requested players will be made available in the media room at all home games following a 10-minute cooling off period. Head Coach Kermit Davis will conduct his postgame radio show at press row and then he will be brought to the media room.

Tracking the Blue Raiders...

Opponent	Big Lead	Big Deficit	Best Run	Opp. Run	Record
Trevecca	94-53 (41)	0-2 (2)	16-0	6-0	1-0
Houston Baptist	53-26 (27)	0	18-4	13-2	2-0
Tennessee	18-15 (3)	64-76 (12)	6-0	13-2	2-1
at Vanderbilt	0	17-31 (14)	10-2	14-2	2-2
Houston	50-44 (6)	54-65 (11)	13-4	21-4	2-3
SIU-Edwardsville	78-46 (32)	3-4 (1)	17-2	9-4	3-3
Troy	64-32 (32)	9-13 (4)	18-0	11-3	4-3 (1-0)
UT-Martin	2-0 (2)	27-13 (14)	11-3	20-5	4-4
at Belmont	9-4 (5)	71-56 (16)	8-0	22-6	4-5
vs. UC-Irvine	64-52 (9)	18-17 (1)	16-5	9-2	5-5
vs. Norfolk State	66-40 (26)	0	13-4	7-2	6-5
at Missouri State	35-10 (25)	0	35-10	16-3	7-5
at North Texas	86-75 (11)	62-51 (11)	21-8	11-2	8-5 (2-0)
at South Alabama	70-49 (21)	5-0 (5)	16-7	9-0	9-5 (3-0)
Florida Atlantic	59-57 (2)	37-28 (9)	13-5	8-2	10-5 (4-0)
FIU	19-5 (14)	60-58 (2)	19-5	12-2	11-5 (5-0)
at WKU	47-41 (6)	35-24 (11)	17-4	11-0	11-6 (5-1)
at UALR	9-6 (3)	31-22 (9)	7-0	8-0	11-7 (5-2)
Arkansas State	56-43 (13)	11-6 (5)	14-3	9-0	12-7 (6-2)
at New Orleans	14-8 (8)	47-39 (8)	7-1	20-10	12-8 (6-3)
Louisiana-Lafayette	61-44 (17)	0	19-9	7-2	13-8 (7-3)
ULM	64-36 (28)	3-2 (1)	25-7	4-2	14-8 (8-3)
at Denver	1-0 (1)	63-47 (16)	6-0	10-0	14-9 (8-4)
at Houston Baptist	81-69 (12)	23-18 (5)	14-4	11-3	15-9
at Troy	32-25 (7)	61-43 (18)	13-2	30-6	15-10 (8-5)
North Texas	0-0	0-0	0-0	0-0	
South Alabama	0-0	0-0	0-0	0-0	
at Florida Atlantic	0-0	0-0	0-0	0-0	
at FIU	0-0	0-0	0-0	0-0	
WKU	0-0	0-0	0-0	0-0	

Blue Raiders reverse fortunes, enjoy SBC success under Davis

After struggling in their first two years as a member of the Sun Belt the Blue Raiders have found success in the league under Head Coach Kermit Davis. Middle Tennessee has the fourth-most wins (69) among current SBC members since the start of the 2002-03 season - Davis' first leading the Blue Raiders. Prior to Davis' hiring, Middle Tennessee had seven SBC wins in the two previous seasons combined. Only WKU, Louisiana-Lafayette and South Alabama have more wins against league teams since the start of the 2002-03 season.

Blue Raiders among SBC's best teams winning on road

One of the biggest reasons for Middle Tennessee's turn-around in the SBC has been its ability to win on the road. Prior to Kermit Davis' hiring in 2002, Middle Tennessee was 2-17 on the road in SBC games but the Blue Raiders have 28 league road wins since - third most of any SBC member during his seven seasons leading the program. Only South Alabama (31) and WKU (29) have more. The Blue Raiders have won eight of their last 14 SBC road games and twice ended home league win steaks of 10 games or more (at WKU - 2004, at South Alabama - 2008).

Wins by current SBC members since 2002-03 (including SBC Tourn.)

1.	Western Kentucky	90
2.	Louisiana-Lafayette	72
3.	South Alabama	71
4.	**Middle Tennessee**	**69**
5.	UALR	66
6.	New Orleans	56
7.	Denver	53
7.	North Texas	53
9.	Arkansas State	47
10.	FIU	31
10.	Troy	31
12.	Florida Atlantic	22
13.	Louisiana-Monroe	21

League ROAD wins of SBC members since 2002-03

1.	South Alabama	31
2.	Western Kentucky	29
3.	**Middle Tennessee**	**28**
4.	UALR	26
5.	Louisiana-Lafayette	25
6.	North Texas	17
7.	New Orleans	16
8.	Arkansas State	15
9.	Troy	11
10.	Denver	10
11.	FIU	6
11.	Louisiana-Monroe	6
13.	Florida Atlantic	5

HEAD COACH KERMIT DAVIS

Kermit Davis File

In his seventh at Middle Tennessee, Kermit Davis has established himself as one of the most successful men's basketball coaches in program history. The Blue Raiders registered four straight winning seasons under Davis to start his Blue Raider coaching career, making him only one of two of the 19 Middle Tennessee men's basketball coaches to start his Blue Raider career with four straight winning campaigns. The Blue Raiders averaged 17 wins in Davis' first six seasons, which is the second-best wins average after six seasons in program history. The Blue Raiders are one of three current league members to play in multiple SBC Championship games during this six-year span (2003, 2008). Davis earned his 100th win as Middle Tennessee's head coach when the Blue Raiders upset South Alabama in the semifinals of the 2008 SBC Championships. He became the second fastest to 100 wins among Blue Raider men's basketball coaches, reaching the milestone in 182 games. **Davis is third on the all-time wins list with 115**.

ACCOMPLISHMENTS

- 1989 Big Sky Regular Season/Tourney Champs/NCAA Regional appearance
- 1989 Big Sky Coach of the Year
- 1990 Big Sky Regular Season/Tourney Champs/NCAA Regional appearance
- 1990 Big Sky Coach of the Year
- 1994 No. 4 final ranking at Chipola
- 2000 SEC Championship/Sweet 16
- 2003 Sun Belt Coach of the Year
- 2008 College Insiders.com Sun Belt Coach of Year

COACHING STOPS

- 1983-84 Mississippi State
- 1985-86 Southwest Mississippi CC
- 1987-90 Idaho
- 1991 Texas A&M
- 1992-94 Chipola JC
- 1995-96 Utah State
- 1997 Idaho
- 1998-02 LSU
- 2003-present Middle Tennessee

NOTEWORTHY

- Youngest junior college coach in the country at Southwest JC at age 24
- Youngest Division I head coach in the nation at Idaho at age 28
- Tabbed Coach of the Year four times
- Second-fastest MT coach to reach 100 wins (182 games)

Kermit Davis vs ...

Alabama	0-2
Alabama State	2-0
Appalachian State	0-1
Arkansas	0-3
Arkansas-Little Rock	4-7
Arkansas State	9-2
Auburn	0-2
Austin Peay	2-4
Boise State	4-3
Baylor	1-1
Belmont	4-2
Brooklyn College	1-0
Cal Poly	0-1
Cal State-Fullerton	1-0
Centenary	2-0
Chattanooga	1-1
Christian Brothers	1-0
Cincinnati	0-1
College of Charleston	0-1
Covenant College	1-0
Cumberland	1-0
Delaware	1-0
Denver	6-4
East Carolina	0-1
Eastern Michigan	0-1
Eastern Oregon State	1-0
Eastern Washington	6-0
Florida Atlantic	5-1
FIU	11-2
Freed-Hardeman	1-0
Gonzaga	2-1
Hawaii-Hilo	1-0
Houston	0-4
Houston Baptist	2-0
Idaho State	6-0
Indiana State	1-1
IP-Fort Wayne	3-0
IUPUI	1-0
Kansas	0-1
Kansas State	0-1
Kennesaw State	1-0
Kent State	1-1
Lambuth	1-0
Lewis-Clark State	1-0
Liberty	0-1
Lipscomb	1-0
Long Beach State	1-0
Louisiana-Lafayette	4-5
Louisiana-Monroe	2-3
Louisville	0-2
Memphis	0-3
Mercer	1-0
Mississippi Valley State	1-1
Missouri State	1-0
Montana	4-1
Montana State	4-1
Murray State	0-2
Norfolk State	1-0
Nebraska	2-0
Nevada	2-4
New Mexico State	3-3
New Orleans	4-3
North Texas	7-3
Northern Arizona	4-0
Oklahoma	0-1
Pacific	0-1
Portland	1-0
Portland State	2-0
Purdue	0-2
Rice	0-3
Robert Morris	0-1
St. Martin's	1-0
Sam Houston State	1-0
San Jose State	0-1
Simon Fraser	3-0
SIU-Edwardsville	1-0
SMU	0-2
South Alabama	7-6
South Carolina State	1-0
South Dakota State	2-0
Southern Utah	2-1
Southwest Missouri State	0-1
TCU	0-2
Tennessee	0-3
Tennessee State	3-0
Tennessee Tech	0-2
Tennessee Wesleyan	3-0
Texas	0-2
Texas College	1-0
Texas Southern	1-1
Texas Tech	2-1
Toledo	1-1
Trevecca	1-0
Troy	5-4
UC-Irvine	2-0
UC-San Diego	1-0
UC-Santa Barbara	0-1
UNC-Greensboro	0-1
UNLV	0-1
Utah State	1-3
UT Martin	1-1
Vanderbilt	0-1
Villanova	0-1
VCU	1-1
Western Montana	1-0
Western Kentucky	4-12
Washington	0-1
Washington State	3-1
Weber State	3-1
Whitman	1-0
Whitworth	1-0
Willamette	1-0
Wyoming	1-1

Kermit Davis Head Coaching Stops ...

Season	School	Record
1984-85	Southwest Miss. CC	17-9
1985-86	Southwest Miss. CC	22-11
1988-89	Idaho	25-6
1989-90	Idaho	25-6
1990-91	Texas A&M	8-21
1993-94	Chipola JC	27-5
1996-97	Idaho	13-17
2002-03	Middle Tennessee	16-14
2003-04	Middle Tennessee	17-12
2004-05	Middle Tennessee	19-12
2005-06	Middle Tennessee	16-12
2006-07	Middle Tennessee	15-17
2007-08	Middle Tennessee	17-15
2008-09	Middle Tennessee	15-10
Totals	**14th season**	**252-167**
Div. I	**11th season**	**186-142**
MT	**7th season**	**115-92**

HEAD COACH KERMIT DAVIS

Davis secures career win 250

Kermit Davis secured his 250th win as a head coach when Middle Tennessee beat Louisiana-Lafayette, 83-76 (1/29/09) at Murphy Center. Davis currently owns 186 wins in his 11th season at the Division I level and he won 66 in three years as a junior college head coach. **He currently has 252 career wins**.

Davis notches milestone win

Head coach Kermit Davis became the second-fastest to reach 100 wins at Middle Tennessee when the Blue Raiders upset South Alabama, 82-73, in the semifinals of the 2008 Sun Belt Championships. Davis reached the milestone in his 182nd career game. The 100 wins under Davis in his first six seasons represent the best six-year total for the program since 1988-93 (105 wins). The Blue Raiders have averaged 17 wins in Davis' first six seasons, which is the second-best wins average for any Middle Tennessee coach after six seasons.

Davis among coaching leaders

Kermit Davis joined Bruce Stewart as the only head coaches in program history to begin their Blue Raider careers with four straight winning seasons in 2005-06. **He currently has 115 wins**. Jimmy Earle is the program's all-time winningest coach with 164 wins. Davis also is third in winning percentage (.556) among Blue Raider men's basketball coaches with a minimum of 50 games coached, trailing only Jimmy Earle (.614), and Bruce Stewart (.648).

Davis among Sun Belt's all-time winningest coaches

Middle Tennessee coach Kermit Davis is second in all-time victories among active Sun Belt coaches with 59, trailing only Ronnie Arrow in his second stint at South Alabama. Overall, Davis is among the league's all-time winningest coaches in Sun Belt play with 59 victories and he is one shy of former WKU/Jacksonville Coach J.D. Matt Kilcullen (60) for sixth all-time. The all-time Sun Belt wins leader is Gene Bartow, who won 111 games during his 12 seasons at former conference member UAB. These totals only include regular-season conference wins.

Middle Tennessee among SBC's best under Davis

Middle Tennessee is one of three league members (WKU, Louisiana-Lafayette) to play in multiple SBC Championship games (2003, 2008) since 2003, and it is just one of three SBC members (WKU, South Alabama) to reach the quarterfinals in each of the last six years. Middle Tennessee and WKU are the only SBC schools to reach the league's semifinals five times in the last six years.

MT All-Time Coaching Leaders By Wins

1.	Jimmy Earle	(1970-79)	164-103
2.	Bruce Stewart	(1985-91)	141-76
3.	**Kermit Davis Jr.**	**(2003 -)**	**115-92**
4.	Randy Wiel	(1997-02)	84-90
5.	Charles Greer	(1950-56)	76-104
6.	Stan Simpson	(1980-84)	71-66
7.	David Farrar	(1992-96)	61-73
8.	Ed Diddle Jr.	(1956-62)	56-80
9.	Frank Faulkinberry	(1927-33)	48-42
10.	Ken Trickey	(1966-69)	45-54
11.	Alfred Miles	(1914-15; 1923-24)	27-6
12.	Bill Stokes	(1963-65)	26-43
13.	E.W. Midgett	(1940-42)	25-35
14.	E.K. Patty	(1947-48)	24-20
15.	Guy Stephenson	(1925-26)	15-11
15.	Johnny Floyd	(1936-39)	15-34
17.	Charles Murphy	(1949)	11-12
18.	E.M. Waller	(1934-35)	7-13
19.	O.L. Freeman	(1946)	4-0

By Winning Percentage (Minimum 50 games coached)

1.	Bruce Stewart	(217 games)	.648
2.	Jimmy Earle	(267 games)	.614
3.	**Kermit Davis Jr.**	**(207 games)**	**.556**
4.	Frank Faulkinberry	(90 games)	.534
5.	Stan Simpson	(137 games)	.518
6.	Randy Wiel	(174 games)	.483
7.	Ken Trickey	(99 games)	.455
7.	David Farrar	(134 games)	.455
9.	Charles Greer	(180 games)	.422
10.	E.W. Midgett	(60 games)	.417
11.	Ed Diddle Jr.	(136 games)	.412

Sun Belt All-Time Coaching Leaders By Conference Wins (Tournament wins not included)

1.	Gene Bartow	UAB	111
2.	Dickey Nutt	Arkansas State	103
3.	Ronnie Arrow	South Alabama	91
4.	Jessie Evans	Louisiana-Lafayette	77
5.	Marty Fletcher	ULL/Denver	66
6.	Matt Kilcullen	Jacksonville/WKU	60
7.	**Kermit Davis**	**Middle Tennessee**	**59**
7.	J.D. Barnett	Virginia Commonwealth	59
9.	Johnny Jones	North Texas	57
9.	Darrin Horn	WKU	57
11.	Cliff Ellis	South Alabama	54
11.	Dennis Felton	WKU	54
13.	Lee Rose	UNCC/South Florida	53
14.	Wimp Sanderson	UALR	49
15.	Ralph Willard	WKU	46
15.	Bob Weltlich	South Alabama	46

MIDDLE TENNESSEE UNDER DAVIS

	Overall	08-09
Overall Record	115-92	15-10
Home	66-29	9-3
Away	37-52	4-7
Neutral	12-11	2-0
vs. Sun Belt	69-49	8-5
Home	35-18	6-0
Away	28-29*	2-5
Tourney	10-5	0-0
Nonconference	47-39	7-5
Home	31-11	3-3
Away	9-23	2-2
Neutral	7-5	2-0
In Overtime	8-7	1-0
Leading at the Half	87-16	13-1
Leading with 5:00 Left	99-12	12-0
vs. Ranked Opponents	0-10	0-1
In Televised Games	11-22	0-2
MT Shoots >50%	46-9	4-1
MT Shoots <50%	68-79	11-9
Opponent Shoots >50%	6-31	1-5
Opponent Shoots <50%	107-59	14-5
MT Outshoots Opp.	97-13	12-1
MT Outrebounds Opp.	88-37	11-5
Opp. Outrebounds MT	23-51	2-5
MT Attempts More FTs	70-18	7-2
Opp. Attempts More FTs	40-73	6-8
In November	14-17	2-2
In December	28-23	6-3
In January	35-25	6-3
In February	28-19	1-2
In March	10-7	0-0
In April	0-0	0-0
Final Margin 10 or less.	63-56	5-8
MT Scores < 60 points	8-31	1-2
MT Scores 60-69 points	34-45	4-8
MT Scores 70-79 points	36-15	2-0
MT Scores 80-89 points	27-1	6-0
MT Scores 90-99 points	9-0	1-0
MT Scores 100+ points	0-0	0-0

* - includes tournament games vs. host school

Yates becomes 28th Blue Raider with 1,000-plus points

Middle Tennessee junior forward became the 28th player in program history with 1,000-plus career points with 21 against UT-Martin (12/15). Yates needed 14 entering the game and scored a team-high 21 to reach 1,007 career points, moving past Charles Harmening (1,006) for 27th on the all-time scoring list. Yates reached the milestone with the second of two free throws with 7:43 remaining.

Kanaskie reaches 1,000 points, makes history

Senior guard Kevin Kanaskie became the 29th player in program history to reach 1,000 career points with 19 in the win at North Texas (12/31/08). The State College, Pa., native, currently has 1,149 points - 19th all-time. Kanaskie becomes the only player in Blue Raider basketball history with 1,000 points, 450 assists, 150 3-pointers, and 100 steals. He also joined teammate Desmond "Boogie" Yates in the 1,000-point club making them the first active Blue Raider teammates playing with 1,000-plus points since Warren Kidd and Robert Taylor in 1993.

1,000-point teammates rare for Blue Raiders

Blue Raiders Kevin Kanaskie (1,149) and Desmond "Boogie" Yates (1,310) are only the fourth Blue Raider teammates playing together while in the 1,000-point club and the first since Robert Taylor (1,622 points) and Warren Kidd (1,165) in 1993. The only other Middle Tennessee teammates playing with 1,000-plus points were Kerry Hammonds (1,616), Randy Henry (1,484) and Chris Rainey (1,426) in 1989, and Doug Shrader (1,094) and Render Carden (1,090) in 1956.

Kanaskie, Yates move up career scoring list

Kevin Kanaskie and Desmond Yates continue to move up the Middle Tennessee career scoring list. Yates enters the North Texas game 13th all-time with 1,310 points. He scored 14 against Louisiana-Monroe to pass Bob Burden (1,242). Kanaskie is 19th all-time with 1,149 points. Robert "Cateye" Taylor is the program's all-time leading scorer with 1,622 points.

Yates' scoring binges key victories

Desmond "Boogie" Yates has registered 24 games with 20-plus points in his career and the Blue Raiders are 18-6 in those games, including 8-2 this season. He has scored double figures in 68 of 89 career games (76 percent). He had a string of 15 consecutive double figure scoring games snapped with eight vs. Tennessee (11/21/08) after getting into early foul trouble. He has scored double figures in 44 of 46 overall. He has been the team's leading scorer in 46 of 89 career games.

"Boogie" Nights

Junior forward Desmond "Boogie" Yates has 24 career games with 20-plus points, including 10 this season. Following is a game-by-game look at such games:

Date	Opponent	Points	W/L
02/07/09	Houston Baptist	32	W
01/24/09	New Orleans	22	L
01/08/09	Florida Atlantic	20	W
12/31/08	North Texas	25	W
12/22/08	Missouri State	22	W
12/20/08	UC-Irvine	22	W
12/15/08	UT-Martin	21	L
12/11/08	Troy	27	W
12/07/08	SIU-Edwardsville	25	W
11/14/08	Trevecca	20	W
03/05/08	UL-Monroe	22	W
02/14/08	South Alabama	26	W
02/04/08	Arkansas State	28	W
01/24/08	UL-Monroe	24	L
01/19/08	New Orleans	30	W
01/16/08	Troy	24	W
01/05/08	Denver	23	W
12/18/07	FIU	23	W
12/12/07	Belmont	20	W
12/01/07	Houston	21	L
02/15/07	FIU	21	L
01/17/07	Arkansas State	23	L
01/13/07	New Orleans	21	W
11/27/06	Belmont	23	W

Yates named CollegeInsider.com Mid-Major All-American

Junior forward Desmond "Boogie" Yates was been named to the CollegeInsider.com Preseason Mid-Major All-American team. He is the only SBC player selected to the 25-player list. Yates also earned honorable mention recognition from CollegeHoops.net on its Mid-Major Preseason All-American team. Yates also was named Blue Ribbon Magazine's SBC Preseason Player of the Year, and Lindy's Magazine named him the SBC's Best NBA Prospect.

Kanaskie among nation's best

Senior point guard Kevin Kanaskie ranks among the nation's best point guards according to the NCAA National Statistics. Kanaskie is **17th** nationally in assist/turnover ratio at 2.65. His 4.4 assists per game rank 100th nationally and fourth in the SBC in that category. Kanaskie is one of three players in program history with 400 or more career assists. He also is ranked 30th nationally in free-throw percentage (.863).

RECORD WATCH

MIDDLE TENNESSEE CAREER RECORDS WATCH

Scoring

Rank	Player	Pts
1.	Robert Taylor (1989-93)	1,622
2.	Kerry Hammonds (1984-89)	1,616
3.	Tommy Gunn (2000-04)	1,528
4.	Willie Brown (1966-69)	1,524
5.	Randy Henry (1985-89)	1,484
6.	Ken Trickey (1951-55)	1,456
7.	Tim Sisneros (1972-76)	1,426
7.	Chris Rainey (1986-89)	1,426
9.	Greg Joyner (1976-79)	1,424
10.	Sleepy Taylor (1974-78)	1,421
11.	Jerry Beck (1978-82)	1,401
12.	Tim Gaither (1992-96)	1,318
13.	**Desmond Yates (2006-)**	**1,310**
14.	Bob Burden (1958-61)	1,242
15.	John Price (1953-59)	1,215
16.	Warren Kidd (1990-93)	1,165
17.	Kim Cooksey (1984-86)	1,160
18.	Harry Gupton (1949-52)	1,154
19.	**Kevin Kanaskie (2005-)**	**1,149**
20.	Ty Baynham (1985-88)	1,125
21.	Fred Allen (1973-76)	1,108
22.	Doug Shrader (1953-56)	1,094
23.	Render Carden (1953-56)	1,090
24.	Chris Harris (1978-82)	1,070
25.	Lee Nosse (1997-02)	1,056

Assists

Rank	Player	Assists
1.	**Kevin Kanaskie (2005-)**	**472**
2.	Gerald Harris (1986-90)	463
3.	Duane Washington (1985-87)	452
4.	Richard Duncan (1996-99)	399
5.	Tim Gaither (1992-96)	342

3-Point Field Goal Leaders

Rank	Player	Total
1.	Robert Taylor (1989-93)	222
2.	**Kevin Kanaskie (05-)**	**194**
3.	Tommy Gunn (2000-04)	185
4.	Chris Rainey (1986-89)	180
5.	Freddie Martinez (1996-01)	172

Field Goal Percentage Leaders

Rank	Player	Total
1.	Warren Kidd (496-747)	.664
2.	**Theryn Hudson (237-392)**	**.605**
3.	Jerry Beck (513-866)	.592
4.	Bob Martin (331-577)	.574
5.	Kyle Young (318-555)	.573
6.	**Desmond Yates (534-936)**	**.571**

3-PT Field Goal Percentage Leaders

Rank	Player	Total
1.	Chris Rainey (180-382)	.471
2.	Jonathan Whitworth (63-144)	.438
3.	Adam Vogelsberg (68-163)	.417
4.	Nod Carter (106-257)	.412
5.	**Desmond Yates (54-136)**	**.397**

Davis selected to serve as chair of 08-09 Mid-Major Top 25 poll

Kermit Davis has been selected as chairman of the Top 25 voting panel for the Mid-Major Top 25 poll. The Mid-Major Poll is made up of teams from the following conferences: America East, Atlantic Sun, Big Sky, Big South, Big West, Colonial, Horizon, Independents, Ivy, Metro Atlantic, Mid-American, Mid-Eastern, Missouri Valley, Northeast, Ohio Valley, Patriot, Southern, Southland, Southwestern, Summit League, Sun Belt, West Coast.

Blue Raiders' win streak longest win streak in 18 seasons

Middle Tennessee's recent seven-game win streak tied for seventh longest in program history. It matched the longest win streak at Middle Tennessee since 1990-91. Middle Tennessee teams also fashioned seven-game win streaks in 1990-91, 1986-87 and 1977-78.

Doing The Streak

MT's seven-game win streak tied for seventh longest in program history.

1.	14	1985-86
2.	13	1974-75
3.	12	1980-81
4.	10	1973-74
4.	10	1929-30
6.	9	1981-82
7.	**7**	**2008-09**
7.	7	1977-78
7.	7	1986-87
7.	7	1990-91
10.	6	1990-91

Best Conference Starts All-Time

1.	9-0 (OVC)	1974-75
2.	8-0 (OVC)	1985-86
3.	6-0 (OVC)	1986-87
4.	**5-0 (SBC)**	**2008-09**
4.	5-0 (OVC)	1988-89

Middle Tennessee remains atop SBC East; matches best conference start in 20 years

Middle Tennessee won its first five Sun Belt games to match the best conference start in 20 years before suffering a 63-61 setback at WKU. The Blue Raiders, preseason favorites to win the SBC East, started 5-0 in SBC games for the first time since joining the league in 2000-01 with two of the wins coming on the road. The 5-0 mark also equaled Middle Tennessee's best conference start since 1988-89 when the Blue Raiders began OVC play with a 5-0 mark. The last Blue Raider team to start league play 6-0 was the 1986-87 squad. The best conference start ever is 1974-75 when the Blue Raiders began OVC play with a 9-0 worksheet. The 5-0 mark equaled the fourth best conference start in program history. Middle Tennessee completed its round of games vs. five SBC East foes with a 4-1 mark.

Blue Raiders seem to be at best when games matter most

Middle Tennessee has generally played its best basketball in February and March under Head Coach Kermit Davis. The Blue Raiders have won 60 percent (28-19) of their February games under Davis and they have won 60 percent (38-26) of their games in February and March combined since his hiring prior to the 2002-03 season. Davis' Blue Raider teams have demonstrated a knack for improving throughout the season in each of his six-plus seasons. They are 36-26 (57.3 percent) in January, 28-19 (60 percent) in February, and 10-7 (58.8 percent) in March. Middle Tennessee's six January wins equal the most they have had in that month in Davis' seven seasons.

Kanaskie major source of Blue Raider offense

Senior point guard Kevin Kanaskie has been responsible for producing a bulk of Middle Tennessee's offense since the end of his freshman season but a breakdown of the numbers further demonstrate his value to the Blue Raiders. Since the start of 2006-07 - Kanaskie's sophomore season - he has been responsible for 36 percent of the team's offense if you credit a minimum of two points for each of his 472 career assists during this span. When you combine Kanaskie's points scored with two points per assist he has been responsible for 2,104 of the team's 5,972 points - or 36.1 percent - since 2006-07. Kanaskie is responsible for 31 percent of the team's offense this season. He represented 27 percent in 2007-08 and a career-best 38 percent in 2006-07.

Haddock enjoys breakout game vs. Arkansas State

Junior newcomer Montarrio Haddock has steadily improved since the start of the season and has scored double figures in three SBC games vs. Arkansas State, South Alabama and FIU but he had his top all-around performance of the season against Arkansas State Thursday. Haddock registered his first career double double with 17 points and a career-best 12 rebounds, which were one fewer than the single-game high for a Blue Raider this season. Haddock scored 11 of his 17 in the second half to spark the Blue Raider win. He has led the team in rebounding nine times and he has reached double figures in scoring 10 times.

Hudson to redshirt in 2008-09; Boyd undergoes surgery

Center Theryn Hudson (foot) will redshirt in 2008-09. Hudson, a three-year starter, underwent offseason foot surgery and had a setback shortly after his return to practice in November. He saw limited action during early season games but was only able to play five minutes or less in three of the seven. Freshman guard Antwaun Boyd has underwent season-ending surgery and also is out for the season. Boyd suffered a dislocated shoulder in the team practice the day prior to the start of the Basketball Travelers Tip-Off Classic.

NUMEROLOGY

1

Senior guard Kevin Kanaskie is first on the career assists list at Middle Tennessee with 472.

3

Middle Tennessee head coach Kermit Davis is No. 3 on the school's all-time wins list with 115 victories.

9

Middle Tennessee has utilized nine different starting lineups this season. The most used lineup has been Kanaskie, Johnson, Green, O'Neil, and Yates, which is 9-4. Kanaskie and Yates are the only players to start every game.

23

Middle Tennessee sophomore forward Desmond Yates has 24 career games with 20 or more points. The Blue Raiders are 18-6 in those contests.

28

Middle Tennessee's 28 Sun Belt Conference road wins are the third-most of any league member since 2002-03 - Kermit Davis' first season at Middle Tennessee.

37

Blue Raiders are 37-1 under Kermit Davis when scoring 80 or more points.

78

Percent of team scoring provided by Middle Tennessee's starters this season.

194

Career 3-pointers for Kevin Kanaskie, which is second on the all-time list at Middle Tennessee.

252

Career wins for Kermit Davis as head coach.

394

Consecutive games Middle Tennessee has made at least one 3-point field goal.

1,000

Desmond Yates (1,310) and Kanaskie (1,149) are the first teammates playing with 1,000 career points since 1993.

Blue Raiders displaying their defensive swagger

A strong defensive mentality and tenacity has been a Middle Tennessee trademark under Head Coach Kermit Davis and the Blue Raiders have proven to be a stingy unit during the 2008-09 season. Middle Tennessee has held 13 opponents to 65 points or less this season and they are 10-3 in those games with the only losses being a 65-57 setback at Vanderbilt, a 63-61 setback at WKU, and a 63-51 setback at Denver. The Blue Raiders have held nine opponents to less than 40 percent shooting from the field and they are 9-0 in those games.

High-scoring Blue Raiders lighting up scoreboard

Middle Tennessee has scored 80 or more points eight times this season and it is 8-0 in those games. Middle Tennessee scored a season-high 94 points vs. Trevecca and followed that with 80 in a win vs. Houston Baptist. The Blue Raiders also scored 80-plus against SIU-Edwardsville (80), Troy (81), North Texas (89), South Alabama (82), Louisiana-Lafayette (83) and Houston Baptist (89) again in the second meeting. They are 37-1 under Head Coach Kermit Davis when scoring 80 or more, including wins in 22 straight contests. The only time they failed to win when scoring 80 or more was an 85-83 overtime setback at WKU (2/24/05).

Enjoying a breakout on the boards

Despite playing without 6-foot-10 starting center Theryn Hudson (last year's leading rebounder), Middle Tennessee has more than held its own on the boards. The Blue Raiders have out-rebounded opponents 16 times in 25 games. The Blue Raiders have 45 or more rebounds in five games. The Blue Raiders had 50 rebounds, including 19 offensive caroms, against SIU-Edwardsville. It marked the most rebounds for the Blue Raiders since pulling 54 against Tennessee Wesleyan, Dec. 2, 2004. Middle Tennessee had 46 rebounds (17 offensive) against Houston, grabbed 46 (13 offensive) vs. Troy, and 45 (16 offensive) vs. Norfolk State. They also had 45 rebounds vs. North Texas.

Haddock making bid for Newcomer of Year

Junior transfer Montarrio Haddock continues to blossom as he adjusts to the Division I level in his first season at Middle Tennessee after spending his first two collegiate seasons as one of the all-time leading scorers in Brunswick CC history. Haddock registered his first career double double with 17 points and a career-best 12 rebounds vs. Arkansas State. He added his second such game with 19 points and 12 rebounds, tying career highs for both categories, at Troy (02/12/09). Haddock earned his second career start vs. SIU-Edwardsville and responded with career highs for points (19), rebounds (9), field goals (8) and minutes (24). He scored 13 points and led the team with eight rebounds vs. Belmont. Haddock is averaging 9.3 points and a team-best 5.6 rebounds in an average of 19.4 minutes per game. He has 58 offensive rebounds and has pulled four or more boards in 19 of 25 games. He also has scored in all 25 games as a Blue Raider, including 11 with double figures.

Any day of the week will do

Middle Tennessee's basketball team has played on all seven days of the week this season. The Blue Raiders have played eight times on Saturday, seven times on Thursday, and three times each on Sunday, and Monday. They have played twice on Wednesday and Friday, and once on Tuesday. They are unbeaten on Sunday (3-0) but they have their most wins (5) on Saturdays and they have won four on Thursdays.

Green serves as offensive threat on perimeter

Senior guard Demetrius Green has been one of Middle Tennessee's top sources of offense since the midway point of the 2007-08 season - his first as a Blue Raider. Green has scored double figures in 25 of 31 games dating to last season. Green has scored double figures in 40 of 54 career games overall and he has led Middle Tennessee in scoring 11 times. He debuted for the 2008-09 season vs. Tennessee and responded with 17 points on 7-of-12 shooting from the field, despite playing the second half on a hobbled ankle. He followed that performance with 15 points and seven rebounds - both game highs - at Vanderbilt. He scored the game-winning basket with 2.4 seconds remaining to lead Middle Tennessee to a 59-57 SBC win vs. Florida Atlantic (01/08/09) to put the Blue Raiders in sole possession of first in the early-season SBC East race and also hit the game-winner - a 3-pointer with 38 seconds remaining - to lift the Blue Raiders to a 68-63 win vs. FIU.

2008-09 SBC Statistics

Through Feb. 11

Team

	All	SBC
Scoring	3rd (71.4)	5th (70.1)
Scoring Defense	3rd (64.2)	2nd (64.3)
Scoring Margin	1st (+7.2)	2nd (+5.8)
Field Goal %	3rd (.463)	6th (.451)
Field Goal % Def.	7th (.445)	10th (.454)
Free Throw %	4th (.701)	6th (.707)
3-Pt. Field Goal %	12th (.326)	12th (.320)
3-Pt. Field Goal % Def.	7th (.352)	6th (.349)
Rebounding Margin	4th (+3.3)	4th (+3.1)
Assists	5th (13.2)	6th (12.3)
Assist/Turnover Ratio	2nd (1.08)	1st (1.13)
Steals	3rd (6.83)	7th (5.50)
Blocks	13th (1.50)	12th (1.50)

Individual

	All	SBC
Scoring		
Desmond Yates	1st (18.0)	4th (17.1)
Demetrius Green	20th (11.9)	NA
Kevin Kanaskie	24th (11.4)	21st (12.3)
Rebounds		
Montarrio Haddock	12th (5.3)	15th (5.3)
Desmond Yates	20th (4.9)	19th (5.0)
Field Goal Percentage		
Desmond Yates	3rd (.592)	3rd (.575)
Demetrius Green	13th (.497)	NA
3-Point Field Goals Made		
Kevin Kanaskie	10th (2.00)	10th (2.1)
3-Point Field Percentage		
Nigel Johnson	NA	7th (.464)
Free-Throw Percentage		
Kevin Kanaskie	2nd (.863)	3rd (.900)
Assists		
Kevin Kanaskie	4th (4.42)	6th (4.08)
Nigel Johnson	7th (3.82)	11th (3.42)
Assist/Turnover Ratio		
Kevin Kanaskie	1st (2.65)	4th (2.23)
Nigel Johnson	8th (1.68)	10th (1.71)
Steals		
Demetrius Green	9th (1.27)	8th (1.42)
Kevin Kanaskie	15th (1.13)	9th (1.25)
Minutes Played		
Kevin Kanaskie	2nd (35.50)	4th (35.6)
Demetrius Green	15th (30.91)	20th (31.3)
Desmond Yates	18th (30.58)	25th (30.4)
Nigel Johnson	21st (30.09)	19th (31.4)

O'Neil enjoys successful comeback

Junior Calvin O'Neil returned to the court for Middle Tennessee one year after suffering a season-ending injury in the 07-08 opener and earned starts in 17 games to date. He scored a season-high 14 points in the win against Louisiana-Lafayette and tied for game-high honors with a season-best eight rebound. He has reached double figures four times this season, marking the 14th time he has produced double figures in his career. Middle Tennessee is 12-2 in those games.

Taking advantage of charity

After realizing some early-season struggles at the free-throw line, Middle Tennessee players have made the most of their trips to the charity stripe. The Blue Raiders connected on 85.7 percent (12-of-14) of their free throw opportunities at UALR. Kevin Kanaskie has connected on 58 of his last 62 and was a perfect 10-of-10 in the win against Louisiana-Lafayette. He has hit 21 straight and is 30th nationally in free-throw percentage (.863). Eric Desmond Yates has knocked down 36 of 41 and is shooting 78 percent from the line. Calvin O'Neil had a streak of 16 straight makes snapped against FIU and has made 26 of 32 overall.

Johnson contributes in many ways

Senior guard Nigel Johnson is regarded as one of the fastest guards in the Sun Belt and his play ignites Middle Tennessee's up-tempo offense. Even though Johnson's offensive play-making is his greatest attribute for the Blue Raiders, he has proven to be a solid all-around player in his two-plus seasons. He notched his 500th career point at Vanderbilt and surpassed 600 career points with 10 at New Orleans. He has 642 career points entering the North Texas game. Johnson is 10th on the all-time assists list at Middle Tennessee with 274. Johnson also ranks 13th all-time with 88 steals at Middle Tennessee. He also is a 78 percent free-throw shooter and has connected on 43 percent of his 3-point field goal attempts.

Johnson, Kanaskie dangerous duo on perimeter

Middle Tennessee's backcourt tandem of Nigel Johnson and Kevin Kanaskie has been strong all season and was particiularly strong in consecutive games vs. Tennessee and Vanderbilt. Johnson and Kanaskie combined for 18 assists and three turnovers in the two games. Tennessee's touted pressure did not hamper Johnson or Kanaskie as the Blue Raiders had just nine turnovers. Johnson and Kanaskie combined for 12 assists and two turnovers in 76 minutes. Kanaskie and Johnson rank third and seventh, respectively, in the Sun Belt for assists. Kanaskie is first in the SBC in assist/turnover ratio and Johnson is seventh.

Blue Raiders sweep Travelers Tip-Off Tourney

Middle Tennessee put together an impressive run to capture the championship of the Basketball Travelers Tip-Off Tournament in Springfield, Mo., Dec. 20-22. The Blue Raiders beat UC-Irvine (65-52), Norfolk State (77-56) and host Missouri State (63-51) to sweep the event. It marked the first time Middle Tennessee had swept a three-game in-season tournament since 1956 when it won the Capital City Tournament and it represented only the second time in school history that the Blue Raiders swept a three-game event. The holiday tournament was Middle Tennessee's second such title in four years under Head Coach Kermit Davis. The Blue Raiders shared the San Juan Shootout with Auburn in 2004. Middle Tennessee's scoring margin in the tournament was plus-10 and it won each of the three games by double digits. The Blue Raiders allowed just 53 points per game and held opponents to 38 percent shooting combined for the tournament.

Yates garners MVP honors; Green All-Tourney

Junior forward Desmond "Boogie" Yates was named Most Valuable Player of the Basketball Traveler's Tip-Off Tournament and senior guard Demetrius Green was named to the All-Tournament team after helping lead Middle Tennessee to the championship and a three-game sweep of the field. Yates averaged 20.7 points, 5.3 rebounds and shot 70 percent (28-of-40) from the field. He scored 22 in two of the three wins. Green averaged 14 points and shot 55 percent (16-of-29) but he made his mark with two clutch 3-pointers late to seal the UC-Irvine lead, and he ignited the decisive run to start the second half vs. Norfolk State in the second game.

Yates named SBC Player of Week

Desmond "Boogie" Yates was named the SBC Player of the Week (12/15) after averaging 24 points and 8.5 rebounds in games vs. Troy and UT-Martin. Yates scored a season-high 27 points and had a career-high 13 rebounds in the win vs. Troy. He followed that with 21 points vs. UT-Martin to become the 28th member of the program's 1,000-point club.

2008-09 SBC Preseason Coaches Poll
First-place votes in parenthesis
East Division

1.	**Middle Tennessee (11)**	**76**
2.	South Alabama (2)	60
3.	WKU	52
4.	Florida Atlantic	38
5.	FIU	33
6.	Troy	14

West Division

1.	UALR (6)	76
1.	North Texas (4)	76
3	Louisiana-Lafayette (3)	75
4.	Arkansas State	43
5.	ULM	39
6.	Denver	35
7.	New Orleans	20

2008-09 Preseason All-SBC Team
First Team

Carlos Monroe, Florida Atlantic
Russell Hicks, Florida International
Desmond Yates, Middle Tennessee
Josh White, North Texas
Brandon Davis, South Alabama

Second Team

Tony Hooper, ULM
Kevin Kanaskie, Middle Tennessee
Collin Dennis, North Texas
Domonic Tilford, South Alabama
Jeremy Evans, WKU

Third Team

Steven Moore, UALR
Paul Graham III, Florida Atlantic
Chris Gradnigo, Louisiana-Lafayette
Kyndall Dykes, New Orleans
A.J. Slaughter, WKU

Player of the Year

Desmond Yates, Jr., Forward, Middle Tennessee

Attendance mark vs. Tennessee second on single-game list

Middle Tennessee's game vs. No. 13 Tennessee drew a crowd of 11,802, which is the second-largest in school history and just five off the single-game attendance record. The game marked the first regular season visit to Murphy Center for in-state foe Tennessee and was sold out prior to gameday. The top two all-time attendance marks at Middle Tennessee have occurred under Head Coach Kermit Davis. Prior to his arrival in 2002 Middle Tennessee had one sellout since 1975. The single-game attendance mark is 11,807, vs. WKU.

Drawing a crowd

Top 5 attendance marks for Middle Tennessee men's basketball games in the 37th season playing in Murphy Center.

#	Attend.	Opponent	Date
1	11,807	Western Kentucky	02/26/04
2	11,802	Tennessee	11/21/08
3	11,800	Tennessee Tech	02/08/75
4	11,600	Austin Peay	01/26/74
5	11,520	Western Kentucky	03/01/75
5	11,520	Tennessee	03/18/88

80 is a good number

When Middle Tennessee has been able to light up the scoreboard under Head Coach Kermit Davis the results have been staggering. Middle Tennessee is 37-1 (97 percent) when it scores 80 or more points under Davis. The only time Middle Tennessee failed to win under Davis when scoring more than 80 was an 85-83 overtime setback at Western Kentucky, Feb. 24, 2005. The Blue Raiders have won 22 straight overall when scoring 80 or more points. They are 71-16 under Davis when scoring 70 or more points.

Difficult to beat with the lead

Middle Tennessee has been solid playing with the lead under seventh-year Head Coach Kermit Davis. The Blue Raiders are 88-16 under Davis when they lead at the half (13-1 this season), and they have won an astounding 89 percent (99-13) of the 112 games in which they have led with five minutes remaining (12-0 this season).

Outshooting opposition a key

Outshooting the opposition does not guarantee victory for Middle Tennessee but it is a trend that comes as close to perfection as any under coach Kermit Davis. The Blue Raiders are 96-13 overall under Davis when the shooting percentage is higher than the opponent. They had won 29 straight when outshooting the opposition before suffering a 75-69 OT setback to Toledo in 2006-07, despite shooting 58 percent. Middle Tennessee has won 68 of the last 79 games when it has a higher shooting percentage.

Backcourt draws rave reviews from Blue Ribbon Magazine

An experienced backcourt is part of the reason for optimism regarding Middle Tennessee basketball in 2008-09 and Blue Ribbon Magazine believes the Blue Raiders sport the best backcourt in the Sun Belt. In its rating of the league's top backcourts, Blue Ribbon listed Middle Tennessee first, followed by North Texas and Louisiana-Lafayette. The Blue Raiders return starting guards Kevin Kanaskie, Nigel Johnson and Demetrius Green from 2007-08.

Coaches peg Middle Tennessee team to beat in SBC East

Middle Tennessee was the overwhelming favorite to win the Sun Belt's East Division in the Preseason Coaches Poll released at Media Days in October. The Blue Raiders received 11 of a possible 13 first-place votes and 76 total points to outdistance South Alabama, which was picked second with 60 points and received the remaining two first-place votes. WKU was picked third in the East with 52 points. The top three teams in the West Division - UALR, North Texas, and Louisiana-Lafayette - were separated by one point in preseason balloting.

Yates SBC Preseason Player of Year; Kanaskie named All-SBC

Junior forward Desmond "Boogie" Yates was voted Sun Belt Preseason Player of the Year at the league's annual Media Days. Yates was an all-first team performer as a sophomore. He also was named to the All-SBC first team. Senior guard Kevin Kanaskie was named to the All-SBC second team.

Blue Raiders popular pick for publications

Middle Tennessee was picked as the preseason favorite to win the Sun Belt's East Division by league coaches but national publications that release preseason polls also have jumped on the Blue Raider bandwagon. Middle Tennessee was voted the Sun Belt's preseason favorite by Blue Ribbon Magazine, Athlon, Lindy's, and Rivals.com. Blue Ribbon Magazine named Desmond Yates its preseason player of the year in the Sun Belt and placed him on the preseason All-SBC team. Yates also was named Preseason All-SBC by Lindy's and Athlon. Lindy's also named senior guard Kevin Kanaskie to its All-SBC second team. Additionally, Lindy's cited three Blue Raiders as being among the league's best players. The magazine named Yates the SBC's best NBA prospect; Kanaskie the league' s best playmaker; and Calvin O'Neil the best defender.

Kanaskie enjoys strong start

Heralded guard Kevin Kanaskie set records, reached milestones and tied all-time Blue Raider greats with one of his best performances in a career filled with memorable ones against Trevecca. Kanaskie enjoyed his third career double double with 22 points and 11 assists. Kanaskie tied former great Duane Washington for the most career double-figure assist games in school history (4). The 11 assists tied for 13th most in a single game. He also tied the school record for 3-point field goal percentage (6-of-6).

Kanaskie takes unconventional approach for double doubles

The conventional double double is points and rebounds but Middle Tennessee players have turned in nine such games dating back to 1985 using a different approach and Kanaskie has produced three of the nine. Kanaskie produced his fourth career double double with 22 points and 11 assists in the opener. Each of his double doubles has consisted of points and assists. Kanaskie narrowly missed a second straight double double with nine points and nine assists vs. Houston Baptist.

Extended 3-point line doesn't hurt record-setting Blue Raiders in opener

The NCAA extend the men's basketball 3-point line one foot to 20-feet, nine-inches in order to make the great equalizer in the sport a bit more difficult for the 2008-09 season. The added distance didn't hurt Middle Tennessee shooters in the opener. The Blue Raiders established a new single-game record for 3-point field goal percentage, scorching the nets to the tune of 66.7 percent (12-of-18) to best the previous mark of 64.7 (11-of-17) against UT-Martin during the 1999-00 season. Middle Tennessee shot 89 percent from beyond the arc in the opening half by knocking down eight of nine attempts. The eight treys tied for the second-most in one half in a single game.

Did you know?

Middle Tennessee has hit at least one 3-pointer in 394 consecutive games. The last time the Blue Raiders failed to hit a shot from beyond the arc was Jan. 20, 1996 at Morehead State.

What's in a name?

Junior forward Desmond Yates' nickname is "Boogie," which he says was given to him by his grandmother when he was 1-year-old. Yates isn't sure why his grandmother gave him the particular nickname but he has always liked it and prefers to go by "Boogie," as opposed to Desmond.

Sharing the wealth: Blue Raiders assist all but six baskets in win

Middle Tennessee players combined to assist a staggering 84 percent of the team's 38 field goals in their season-opening win. The Blue Raiders' 32 assists tied for the fifth most in a single game. Kevin Kanaskie led with 11 helpers. In fact, guards Kanaskie, Nigel Johnson, Eric Allen, and Demario Williams combined for 24 assists and just three turnovers for a 7-to-1 assist/turnover ratio.

TV/RADIO SPEED CHART

0 - JOHN HOPSON
5-10 ■ 180 ■ JR
Nashville, Tenn.

1 - ERIC ALLEN
6-4 ■ 180 ■ r-SR
Decatur, Ala.

4 - CALVIN O'NEIL
6-4 ■ 190 ■ r-JR
Newark, N.J.

5 - KEVIN KANASKIE
6-2 ■ 185 ■ SR
State College, Pa.



10 - DEMARIO WILLIAMS
6-4 ■ 190 ■ FR
Culleoka, Tenn.

11 - NIGEL JOHNSON
6-2 ■ 185 ■ SR
Memphis, Tenn.

21 - DINO HAIR
6-9 ■ 200 ■ r-JR
Picayune, Miss.



23 - DEMETRIUS GREEN
6-4 ■ 190 ■ r-SR
Lexington, Ky.

24 - MONTARRIO HADDOCK
6-5 ■ 235 ■ JR
Greenville, N.C.



31 - DESMOND YATES
6-7 ■ 225 ■ r-JR
Somerville, Tenn.

35 - ANTWAUN BOYD
6-2 ■ 190 ■ r-FR
Anderson, Ind.

45 - THERYN HUDSON
6-10 ■ 250 ■ SR
La Vergne, Tenn.

50 - JOSH JONES
6-9 ■ 230 ■ JR
Greenville, N.C.

KERMIT DAVIS
Head Coach
Seventh season

WIN CASE
Assistant Coach
First season

ARTIE PEPELEA
Assistant Coach
Third season

AL PINKINS
Assistant Coach
Sixth season

BRIAN BURG
Director of Operations
Second season

ROSTER

NUMERICAL LISTING

NO.	NAME	POS.	HT.	WT.	CL	HOMETOWN/LAST SCHOOL
0	John Hopson	G	5-10	180	Jr.	Nashville, Tenn./Martin Luther King HS
1	Eric Allen	G	6-4	180	r-Sr.	Decatur, Ala./Marion Military Institute
4	Calvin O'Neil	G	6-4	190	r-Jr.	Newark, N.J./Lutheran Christian Academy
5	Kevin Kanaskie	G	6-2	185	Sr.	State College, Pa./State College HS
10	Demario Williams	G	6-4	190	Fr.	Culleoka, Tenn./Culleoka HS
11	Nigel Johnson	G	6-2	185	Sr.	Memphis, Tenn./Tallahassee CC
21	Dino Hair	F	6-9	200	r-Jr.	Picayune, Miss./Picayune Memorial HS
23	Demetrius Green	G	6-4	190	r-Sr.	Lexington, Ky./Daytona Beach CC
24	Montarrio Haddock	F	6-5	235	Jr.	Greenville, N.C./Brunswick CC
31	Desmond Yates	F	6-7	225	r-Jr.	Somerville, Tenn./Fayette-Ware HS
34	Lindal Yarbrough	G	6-1	180	Jr.	Nashville, Tenn./Hunters Lane HS
35	Antwaun Boyd	G	6-2	190	r-Fr.	Anderson, Ind./Anderson HS
44	KC Anuna	G	6-3	205	So.	Nashville, Tenn./McGavock HS
45	Theryn Hudson	C	6-10	250	Sr.	La Vergne, Tenn./La Vergne HS
50	Josh Jones	C	6-9	230	Jr.	Greenville, N.C./Brunswick CC

ALPHABETICAL LISTING

NO.	NAME	POS.	HT.	WT.	CL	HOMETOWN/LAST SCHOOL
1	Eric Allen	G	6-4	180	R-Sr.	Decatur, Ala./Marion Military Institute
44	KC Anuna	G	6-3	205	So.	Nashville, Tenn./McGavock HS
35	Antwaun Boyd	G	6-2	190	r-Fr.	Anderson, Ind./Anderson HS
23	Demetrius Green	G	6-4	190	r-Sr.	Lexington, Ky./Daytona Beach CC
24	Montarrio Haddock	F	6-5	235	Jr.	Greenville, N.C./Brunswick CC
21	Dino Hair	F	6-9	200	r-Jr.	Picayune, Miss./Picayune Memorial HS
0	John Hopson	G	5-10	180	Jr.	Nashville, Tenn./Martin Luther King HS
45	Theryn Hudson	C	6-10	250	Sr.	La Vergne, Tenn./La Vergne HS
11	Nigel Johnson	G	6-2	185	Sr.	Memphis, Tenn./Tallahassee CC
50	Josh Jones	C	6-9	230	Jr.	Greenville, N.C./Brunswick CC
5	Kevin Kanaskie	G	6-2	185	Sr.	State College, Pa./State College HS
4	Calvin O'Neil	G	6-4	190	r-Jr.	Newark, N.J./Lutheran Christian Academy
10	Demario Williams	G	6-4	190	Fr.	Culleoka, Tenn./Culleoka HS
34	Lindal Yarbrough	G	6-1	180	Jr.	Nashville, Tenn./Hunters Lane HS
31	Desmond Yates	F	6-7	225	r-Jr.	Somerville, Tenn./Fayette-Ware HS

COACHING STAFF

Head Coach: Kermit Davis (Mississippi State, 1982)
Assistant Coach: Win Case (Univ. of Science and Arts of Oklahoma, 1986)
Assistant Coach: Artie Pepelea (Wisconsin-Parkside, 1994)
Assistant Coach: Al Pinkins (North Carolina State, 1998)
Director of Operations: Brian Burg (Mt. Mercy College, 2003)

Pronunciation Guide

KC Anuna.....Uh-New-nuh
Antwaun Boyd.....An-TWAN
Dino Hair..... Dean-OH
Theryn Hudson.....THAIR-an
Kevin Kanaskie.....Kuh-NAS-key

08-09 TRENDS

Overall Record	15-10, 8-5
When the Blue Raiders ...	**they are...**
Play day games	3-0
Play night games	12-10
Lead at halftime	13-1
Trail at halftime	2-9
Tied at halftime	0-0
Lead with 5:00 remaining	12-0
Trail with 5:00 remaining	3-10
Tied with 5:00 remaining	0-0
In overtime	1-0
Shoot better from field than opponent	12-1
Shoot worse from field than opponent	3-9
Shoot same from field as opponent	0-0
Shoot better from 3-point than opponent	8-1
Shoot worse from 3-point than opponent	5-9
Shoot same from 3-point as opponent	2-0
Shoot better from line than opponent	7-4
Shoot worse from line than opponent	7-6
Shoot same from line as opponent	1-0
Outrebound opponent	11-5
Are outrebounded by opponent	3-4
Are even in rebounds with opponent	1-1
Have more offensive rebounds than opponent	10-7
Have fewer offensive rebounds than opponent	5-3
Have the same number of offensive rebounds	0-0
Have more defensive rebounds than opponent	9-2
Have fewer defensive rebounds than opponent	5-8
Have the same number of defensive rebounds	1-0
Have more assists than opponent	12-3
Have fewer assists than opponent	3-6
Have same number of assists	0-1
Commit fewer turnovers than opponent	11-5
Commit more turnovers than opponent	3-4
Commit the same number of turnovers	1-1
Bench outscores opponent's	6-4
Bench is outscored by opponent's	8-6
Bench points are even	1-0
Shoot 50 percent or better	4-1
Shoot less than 50 percent	11-9
Allow opponent to shoot 50 percent or better	1-5
Hold opponent to below 50 percent	14-5

Points Scored/Allowed Summary

Record When Scoring		Record When Allowing
0-0	**40-49**	0-0
1-2	**50-59**	10-0
4-8	**60-69**	2-4
2-0	**70-79**	2-5
7-0	**80-89**	1-1
1-0	**90-99**	0-0
0-0	**100+**	0-0

Record When Margin Is ...

1 (pt.)	2	3	4	5	6
0-0	1-1	1-1	0-1	1-1	0-1
7	**8**	**9**	**10-15**	**16-20**	**20+**
1-1	0-1	1-0	4-3	1-0	5-0

Record By Month

Nov.	Dec.	Jan.	Feb.	March
2-2	6-3	6-3	1-2	0-0

Record By Day of the Week

Sun.	Mon.	Tue.	Wed.	Thur.	Fri.	Sat.
3-0	1-2	0-1	1-1	4-3	1-1	5-2

Starters/Nonstarters Production Summary

	Starters Total/%Team	Bench Total/% Team
Minutes	3672/73.1	1353/26.9
Points	1371/77.2	406/22.8
Rebounds	525/61.4	330/38.6

Miscellaneous Statistics

		Games	Double Figure Scoring	20-Pt. Games	Double Figure Reb(Ast)	Double Doubles
1	Allen	23	1	0	0	0
4	O'Neil	25	4	0	0	0
5	Kanaskie	25	14	1	(1)	1
10	Williams	22	1	0	0	0
11	Johnson	23	8	0	0	0
21	Hair	25	0	0	0	0
22	Avery	5	0	0	0	0
23	Green	23	16	1	0	0
24	Haddock	25	10	0	2	2
31	Yates	25	21	10	1	1
35	Boyd	9	0	0	0	0
45	Hudson	7	0	0	0	0
50	Jones	12	0	0	0	0

Starting Lineups

Kanaskie, Johnson, Green, O'Neil, Yates 9-4
Kanaskie, Johnson, Green, Haddock, Yates 3-2
Kanaskie, Johnson, Boyd, O'Neil, Yates 1-0
Kanaskie, Johnson, Avery, O'Neil, Yates 1-0
Kanaskie, Williams, Green, Haddock, Yates 1-0
Kanaskie, Johnson, O'Neil, Haddock, Yates 0-1
Kanaskie, Boyd, Green, O'Neil, Yates 0-1
Kanaskie, Johnson, Green, Yates, Hudson 0-1
Kanaskie, Green, Boyd, Haddock, Yates 0-1

TEAM HIGHS/LOWS

MIDDLE TENNESSEE HIGHS

POINTS	94	vs. Trevecca (11/14/08)
FG MADE	38	vs. Trevecca (11/14/08)
FG ATT.	71	vs. SIU-Edwardsville (12/07/08)
FG PCT	.644 (38-59)	vs. Trevecca (11/14/08)
3FG MADE	12	vs. Trevecca (11/14/08)
3FG ATTEMPTS	20	vs. SIU-Edwardsville (12/07/08)
3FG PCT	.667 (12-18)	vs. Trevecca (11/14/08)
FT MADE	28	at North Texas (12/31/08)
FT ATT.	44	at North Texas (12/31/08)
FT PCT.	.897 (26-29)	at South Alabama (01/03/09)
REBOUNDS	50	vs. SIU-Edwardsville (12/07/08)
ASSISTS	32	vs. Trevecca (11/14/08)
STEALS	14	vs. Trevecca (11/14/08)
BLOCKS	4	at Denver (02/05/09)
TURNOVERS	21	vs. Houston Baptist (11/16/08)
FOULS	28	at Vanderbilt (11/24/08)

OPPONENT HIGHS

POINTS	82	at Belmont (12/17/08)
FG MADE	28	at Belmont (12/17/08)
FG ATT.	68	at North Texas (12/31/08)
FG PCT	.571 (24-42)	at Denver (02/05/09)
3FG MADE	12	at Belmont (12/17/08)
3FG ATTEMPTS	29	vs. Troy (12/11/08)
3FG PCT	.556 (5-9)	at Vanderbilt (11/24/08)
FT MADE	29	at UALR (01/17/09)
FT ATT.	34	2X (last 02/12/09)
FT PCT.	.933 (14-15)	vs. Florida Atlantic (01/08/09)
REBOUNDS	42	at Vanderbilt (11/24/08)
ASSISTS	19	at Belmont (12/17/08)
STEALS	11	2X (last 02/12/09)
BLOCKS	12	vs. Houston (12/02/08)
TURNOVERS	25	vs. Trevecca (11/14/08)
FOULS	26	2X (last 11/24/08)

MIDDLE TENNESSEE LOWS

POINTS	51	at Denver (02/05/09)
FG MADE	16	at Denver (02/05/09)
FG ATT.	38	at Denver (02/05/09)
FG PCT	.304 (17-56)	at Vanderbilt (11/24/08)
3FG MADE	3	4X (last 02/05/09)
3FG ATTEMPTS	8	at Denver (02/05/09)
3FG PCT	.188 (3-16)	vs. UC-Irvine (12/20/08)
FT MADE	2	vs. Arkansas State (01/22/09)
FT ATT.	8	vs. Arkansas State (01/22/09)
FT PCT.	.250 (2-8)	vs. Arkansas State (01/22/09)
REBOUNDS	22	at Denver (02/05/09)
ASSISTS	7	2X (last 12/02/08)
STEALS	0	at UALR (01/17/09)
BLOCKS	0	8X (last 02/07/09)
TURNOVERS	7	2X (last 01/03/09)
FOULS	12	vs. Troy (12/11/08)

OPPONENT LOWS

POINTS	51	2X (last 12/07/08)
FG MADE	17	vs. UC-Irvine (12/20/08)
FG ATT.	40	2X (last 01/17/09)
FG PCT	.333 (20-60)	vs. Troy (12/11/08)
3FG MADE	3	at UALR (01/17/09)
3FG ATTEMPTS	8	vs. Tennessee (11/21/08)
3FG PCT	.200 (4-20)	vs. Troy (12/11/08)
FT MADE	5	vs. Arkansas State (01/22/09)
FT ATT.	9	vs. Troy (12/11/08)
FT PCT.	.385 (5-13)	vs. Arkansas State (01/22/09)
REBOUNDS	24	at Denver (02/05/09)
ASSISTS	4	vs. Troy (12/11/08)
STEALS	1	at New Orleans (01/24/09)
BLOCKS	0	6X (last 02/07/08)
TURNOVERS	8	vs. Houston (12/02/08)
FOULS	13	2X (last 12/17/08)

The Last Time a Blue Raider ...

Scored 30+ Points
Desmond Yates (32) vs. Houston Baptist (2/07/09)
Scored 40+ Points
Milton Dean (41) vs. Southeast Missouri (1/14/94)
Grabbed 15+ Rebounds
Lee Nosse vs. New Mexico State (15) (1/10/02)
Grabbed 20+ Rebounds
Napoleon Rhodes vs. UNC-Greensboro (20) (11/30/02)
Made 5+ 3-pointers
Kevin Kanaskie vs. Belmont (5-8) (12/17/08)
Tallied 10+ Assists
Kevin Kanaskie vs. Trevecca (11) (11/14/08)
Had a Double-Double
Montarrio Haddock (19 points, 12 assists) (02/12/08)
Had a Triple-Double
Roni Bailey vs. Lyon College (17 points, 11 rebounds, 10 assists) (12/03/94)

The Last Time the Blue Raiders ...

Scored 100+ Points
vs. Bryan College (115) (11/17/01)
Allowed 100+ Points
at Tennessee (109) (11/20/07)
Scored 50 or Less Points
vs. Memphis (41) (12/15/07)
Held a Team Under 50 Points
vs. UALR (46) (02/07/08)
Shot Better Than 55%
vs. Missouri State (.558) (24-43) (12/22/08)
Held Opponent Under 40%
vs. ULM (.391) (18-46) (01/31/09)
Beat an Opponent by 20+ Points
vs. Norfolk State (21) (12/22/08)
Had 45+ Rebounds
vs. North Texas (45) (12/31/08)

GAME-BY-GAME LEADERS

Opponent	Result	Points	Rebounds	Assists	Steals	Blocks
Trevecca	W, 94-53	Kanaskie (22)	Kanaskie (6)	**Kanaskie (11)**	**Allen (4)**	Yates, Hair (1)
Houston Baptist	W, 80-63	Yates (19)	O'Neil, Kanaskie (7)	Kanaskie (9)	O'Neil, Allen (2)	0
Tennessee	L, 66-76	Green (17)	Kanaskie (6)	Kanaskie, Johnson (6)	Kanaskie, Yates (2)	0
at Vanderbilt	L, 57-65	Green (15)	Green (7)	Johnson (4)	Kanaskie (2)	Johnson, O'Neil (1)
Houston	L, 67-70	Yates (19)	Yates (9)	Kanaskie (4)	Yates, Williams (1)	O'Neil (1)
SIU-Edwardsville	W, 80-51	Yates (25)	Haddock, O'Neil (9)	Kanaskie (5)	**Williams (4)**	Three with (1)
Troy	W, 81-53	Yates (27)	**Yates (13)**	Kanaskie (7)	Boyd, Kanaskie (2)	0
UT-Martin	L, 65-72	Yates (21)	Haddock (8)	Kanaskie (4)	O'Neil (3)	**Haddock (2)**
at Belmont	L, 69-82	Kanaskie (15)	Haddock (8)	Kanaskie (4)	Green, Kanaskie (2)	Johnson, Yates (1)
vs. UC-Irvine	W, 65-52	Yates (22)	Yates (7)	Johnson (4)	O'Neil (2)	Three with (1)
vs. Norfolk State	W, 77-56	Yates (18)	Kanaskie (8)	Johnson (6)	O'Neil, Kanaskie (2)	0
at Missouri State	W, 63-51	Yates (22)	Kanaskie (6)	Johnson (7)	Haddock, O'Neil (3)	Kanaskie (1)
at North Texas	W, 89-80 (OT)	Yates (25)	Haddock (8)	Johnson (5)	Green (3)	3 with (1)
at South Alabama	W, 82-67	Green (18)	Haddock, O'Neil (7)	Kanaskie (5)	**Kanaskie (4)**	0
Florida Atlantic	W, 59-57	Yates (20)	Yates (8)	Kanaskie (6)	Kanaskie (2)	O'Neil (1)
FIU	W, 68-63	Johnson (15)	Johnson (7)	Kanaskie (7)	Kanaskie (2)	Three with (1)
at WKU	L, 61-63	Yates (14)	Green (6)	Johnson (4)	Green, Kanaskie (2)	0
at UALR	L, 65-70	Yates (17)	Haddock (7)	Johnson (5)	0	Yates (1)
Arkansas State	W, 60-57	Yates (18)	Haddock (12)	Johnson (6)	Yates (3)	Haddock (1)
at New Orleans	L, 65-69	Yates (22)	Yates (5)	Kanaskie (3)	Three with (1)	0
Louisiana-Lafayette	W, 83-76	Kanaskie (18)	Johnson, O'Neil (8)	Johnson (4)	Green, Johnson (3)	Hair (1)
ULM	W, 77-54	Kanaskie, Green (15)	Green (11)	Green (5)	Green (3)	Yates (2)
at Denver	L, 51-63	Yates (12)	Haddock (6)	Haddock (5)	Three with (1)	Hair (2)
at Houston Baptist	W, 89-77	**Yates (32)**	Green (8)	Johnson (5)	Johnson (5)	0
at Troy	L, 64-70	Haddock (19)	Haddock (12)	Haddock (4)	Johnson, Williams (2)	Hair, Yates (1)
North Texas						
South Alabama						
at Florida Atlantic						
at FIU						
WKU						

INDIVIDUAL SUPERLATIVES

POINTS	32	Yates	at Houston Baptist (02/07/09)
FIELD GOALS MADE	13	Yates (2X)	vs. Troy (12/11/08); at Houston Baptist (02/07/09)
FIELD GOALS ATT	23	Yates	vs. Houston (12/02/08)
FG PCT (min 5 made)	.875	Kanaskie (7-8)	vs. Trevecca (11/14/08)
3 PT FG MADE	6	Kanaskie	vs. Trevecca (11/14/08)
3 PT FG ATTEMPTS	10	Kanaskie	vs. UT-Martin (12/15/08)
3 PT FG PCT (min 2 made)	1.000	Kanaskie (6-6)	vs. Trevecca (11/14/08)
FT MADE	10	Kanaskie	vs. Louisiana-Lafayette (01/29/09)
FT ATT	10	Kanaskie	vs. Louisiana-Lafayette (01/29/09)
FT PCT (min 5 made)	1.000 (10-10)	Kanaskie	vs. Louisiana-Lafayette (01/29/09)
REBOUNDS	13	Yates	vs. Troy (12/11/08)
ASSISTS	11	Kanaskie	vs. Trevecca (11/14/08)
STEALS	5	Johnson	at Houston Baptist (02/07/09)
BLOCKED SHOTS	2	Haddock	vs. UT-Martin (12/15/08)
		Yates	vs. ULM (01/31/09)
		Hair	at Denver (02/05/09)

GAME-BY-GAME

Opponent	W/L	FG-FGA	Pct.	3PT-A	Pct.	FT-FTA	Pct.	OR	DR	Tot.	PF	AST	TO	BLK	STL	1H	2H	OT	PTS
at MIDDLE TENNESSEE	W	38-59	.644	12-18	.667	6-12	.500	5	24	29	17	32	11	2	14	46	48	-	94
Trevecca		21-48	.438	4-16	.250	7-12	.583	8	18	26	17	13	25	0	4	24	29	-	53
at MIDDLE TENNESSEE	W	29-60	.483	4-19	.211	18-26	.692	14	34	48	25	16	21	0	8	43	37	-	80
Houston Baptist		20-58	.345	6-21	.286	17-22	.773	8	22	30	26	9	18	0	10	22	41	-	63
at MIDDLE TENNESSEE	L	25-53	.472	4-13	.308	12-25	.480	6	17	23	23	15	9	0	5	32	34	-	66
Tennessee		26-47	.553	4-8	.500	20-26	.769	7	31	38	21	9	16	1	5	36	40	-	76
MIDDLE TENNESSEE	L	17-56	.304	6-19	.316	17-24	.708	10	20	30	28	7	7	2	7	17	40	-	57
at Vanderbilt		19-44	.432	5-9	.556	22-30	.733	12	30	42	26	11	17	7	2	31	34	-	65
at MIDDLE TENNESSEE	L	26-69	.377	4-15	.267	11-14	.786	17	29	46	17	7	9	1	2	31	36	-	67
Houston		27-61	.443	7-17	.412	9-13	.692	8	26	34	15	10	8	12	7	33	37	-	70
at MIDDLE TENNESSEE	W	32-71	.451	5-20	.250	11-17	.647	19	31	50	18	15	13	3	13	39	41	-	80
SIU-Edwardsville		18-49	.375	5-14	.357	10-18	.556	4	24	28	15	8	20	4	4	24	27	-	51
at MIDDLE TENNESSEE	W	32-67	.478	5-18	.278	12-14	.857	13	33	46	12	20	11	0	7	41	40	-	81
Troy		20-60	.333	7-29	.241	6-9	.667	9	23	32	13	4	16	2	4	24	29	-	53
at MIDDLE TENNESSEE	L	24-56	.429	4-16	.250	13-18	.722	16	15	31	22	10	19	4	8	29	36	-	65
UT-Martin		25-48	.521	5-14	.357	17-26	.654	10	19	29	17	9	20	0	8	40	32	-	72
MIDDLE TENNESSEE	L	29-55	.527	6-15	.400	5-10	.500	12	16	28	20	16	13	2	7	31	38	-	69
at Belmont		28-52	.538	12-28	.429	14-19	.737	9	19	28	13	19	13	2	9	44	38	-	82
MIDDLE TENNESSEE	W	24-51	.471	3-16	.188	14-16	.875	8	17	25	19	8	11	3	8	30	35	-	65
vs. UC-Irvine		17-42	.405	6-11	.545	12-17	.706	11	21	32	16	10	20	0	2	26	26	-	52
MIDDLE TENNESSEE	W	28-55	.509	6-17	.353	15-23	.652	16	29	45	17	15	7	0	7	33	44	-	77
vs. Norfolk State		18-51	.353	5-19	.263	15-23	.652	10	16	26	20	5	13	4	5	24	32	-	56
MIDDLE TENNESSEE	W	24-43	.558	5-11	.455	10-13	.769	7	20	27	20	15	18	1	11	38	25	-	63
at Missouri State		20-52	.385	4-20	.200	7-12	.583	17	15	32	17	7	19	2	5	24	27	-	51
MIDDLE TENNESSEE	W	28-59	.475	5-11	.455	28-44	.636	14	31	45	25	10	12	3	6	33	39	17	89
at North Texas		26-68	.382	9-21	.429	19-29	.656	16	25	41	32	15	11	2	6	34	38	8	80
MIDDLE TENNESSEE	W	26-53	.491	4-9	.444	26-29	.897	13	19	32	23	10	7	0	6	36	46	-	82
at South Alabama		22-50	.440	5-13	.385	18-26	.692	12	15	27	19	14	9	10	4	32	35	-	67
at MIDDLE TENNESSEE	W	23-53	.434	3-13	.231	10-14	.714	11	16	27	19	11	9	1	6	22	37	-	59
Florida Atlantic		19-40	.475	5-11	.455	14-15	.933	5	22	27	19	8	17	5	4	26	31	-	57
at MIDDLE TENNESSEE	W	22-48	.458	5-16	.313	19-29	.655	6	25	31	20	14	8	3	6	33	35	-	68
FIU		24-49	.490	5-16	.313	10-17	.588	5	25	30	24	11	12	0	3	22	41	-	63
MIDDLE TENNESSEE	W	24-55	.436	6-16	.375	7-11	.636	10	18	28	17	9	13	0	4	24	37	-	61
at WKU		21-49	.429	8-20	.400	13-16	.813	11	24	35	14	10	16	4	5	32	31	-	63
MIDDLE TENNESSEE	W	23-58	.397	7-19	.368	12-14	.857	13	21	34	22	12	11	1	0	28	37	-	65
at UALR		19-40	.475	3-12	.250	29-34	.853	4	23	27	14	12	9	3	4	33	37	-	70
at MIDDLE TENNESSEE	W	27-60	.450	4-12	.333	2-8	.250	15	21	36	13	11	12	1	8	30	30	-	60
Arkansas State		24-46	522	4-12	.333	5-13	.385	6	23	29	15	10	17	2	8	22	35	-	57
MIDDLE TENNESSEE	L	25-58	.431	3-19	.158	12-19	.632	15	15	30	23	8	10	0	3	32	33	-	65
at New Orleans		26-46	.565	4-9	.444	13-24	.542	8	21	29	16	11	13	1	1	37	32	-	69
at MIDDLE TENNESSEE	W	25-52	.481	6-17	.353	27-36	.750	9	21	30	18	13	10	1	7	33	50	-	83
at Louisiana-Lafayette		27-59	.458	7-21	.333	15-17	.882	13	20	33	27	8	18	6	7	30	46	-	76
at MIDDLE TENNESSEE	W	29-64	.453	4-14	.286	15-18	.833	15	26	41	19	18	13	4	10	48	29	-	77
ULM		18-46	.391	5-15	.333	13-22	.591	9	22	31	19	5	22	2	4	28	26	-	54
MIDDLE TENNESSEE	W	16-38	.421	3-8	.375	16-27	.593	8	14	22	19	12	15	4	3	23	28	-	51
at Denver		24-42	.571	5-13	.385	10-15	.667	6	18	24	22	13	13	5	11	35	28	-	63
MIDDLE TENNESSEE	W	30-58	.517	5-14	.357	24-27	.889	9	24	33	20	13	14	0	8	41	48	-	89
at Houston Baptist		23-50	.460	5-15	.333	26-29	.897	6	21	27	22	9	14	0	7	38	39	-	77
MIDDLE TENNESSEE	L	23-55	.418	4-20	.200	14-22	.636	14	24	38	24	13	18	2	6	30	34	-	64
at Troy		18-42	.429	9-17	.529	25-34	.735	4	22	26	19	12	13	5	11	25	45	-	70
at MIDDLE TENNESSEE																			
North Texas																			
at MIDDLE TENNESSEE																			
South Alabama																			
MIDDLE TENNESSEE																			
at Florida Atlantic																			
MIDDLE TENNESSEE																			
at FIU																			
at MIDDLE TENNESSEE																			
WKU																			

INDIVIDUAL PLAYER HIGHS

#1 ERIC ALLEN

	Season	Career
Points	10, vs. Trevecca (11/14/08)	Same
Field Goals	5, vs. Trevecca (11/14/08)	Same
3-Pt Field Goals	2, vs. Trevecca (11/14/08)	Same
Free Throws	2, 3X (last 01/03/09)	Same
Rebounds	5, vs. Houston Baptist (11/16/08)	Same
Assists	3, 2X (last 12/11/08)	Same
Steals	4, vs. Trevecca (11/14/08)	Same
Blocked Shots	0	Same
Minutes	24, vs. Trevecca (11/14/08)	Same

#4 CALVIN O'NEIL

	Season	Career
Points	14, vs. Louisiana (01/29/09)	21, at Troy (02/28/07)
Field Goals	6, vs. Louisiana (01/29/09)	6, 4X (last 01/29/09)
3-Pt Field Goals	2, vs. Louisiana (01/29/09)	2, 3X (last 01/29/09)
Free Throws	6, 2X (last 12/20/08)	8, at Troy (02/28/07)
Rebounds	9, vs. SIU-Edwardsville (12/07/08)	Same
Assists	4, vs. Trevecca (11/14/08)	6, 2X (last 02/22/07)
Steals	3, 3X (last 12/22/08)	3, 5X (last 12/22/08)
Blocked Shots	1, 4X (last 01/08/09)	1, 10X (last 01/08/09)
Minutes	32, vs. Louisiana (01/29/09)	40, at New Orleans (01/13/07)

#5 KEVIN KANASKIE

	Season	Career
Points	22, vs. Trevecca (11/14/08)	26, at Troy (2/22/07)
Field Goals	7, vs. Trevecca (11/14/08)	10, at Troy (2/22/07)
3-Pt Field Goals	6, vs. Trevecca (11/14/08)	Same
Free Throws	10, vs. Louisiana (01/29/09)	12, at Florida Atlantic (2/23/08)
Rebounds	8, vs. Norfolk State (12/21/08)	9, at South Alabama (3/10/08)
Assists	11, vs. Trevecca (11/14/08)	13, vs. UL-Lafayette (1/27/07)
Steals	4, at South Alabama (01/03/09)	4, 4X (last 01/03/09)
Blocked Shots	1, at Missouri State (12/22/08)	1, 5X (last 12/22/08)
Minutes	43, at North Texas (12/31/08)	44, vs. South Ala. (03/04/07)

#10 DEMARIO WILLIAMS

	Season	Career
Points	12, at Troy (02/12/09)	Same
Field Goals	4, at Troy (02/12/09)	Same
3-Pt Field Goals	1, 4X (last 02/12/09)	Same
Free Throws	3, at Troy (02/12/09)	Same
Rebounds	4, vs. SIU-Edwardsville (12/07/08)	Same
Assists	5, vs. Trevecca (11/14/08)	Same
Steals	4, vs. SIU-Edwardsville (12/07/08)	Same
Blocked Shots	0	Same
Minutes	25, at Troy (02/12/09)	Same

#11 NIGEL JOHNSON

	Season	Career
Points	17, vs. Houston Baptist (11/16/08)	22, at Arkansas State (02/04/08)
Field Goals	6, vs. Houston Baptist (11/16/08)	7, at Arkansas State (02/04/08)
3-Pt Field Goals	3, at WKU (last 01/15/09)	4, vs. Troy (03/01/08)
Free Throws	5, 2X (last 02/07/09)	12, at South Alabama (3/10/08)
Rebounds	8,2X (last 01/29/09)	12, vs. Troy (03/09/08)
Assists	7, at Missouri State (12/22/08)	7, 4X (last 12/22/08)
Steals	5, at Houston Baptist (02/07/09)	5, 2X (last 02/07/09)
Blocked Shots	1, 4X (last 12/31/08)	2, 2X (last 03/05/08)
Minutes	40, 2X (last 01/15/09)	40, 5X (last 01/15/09)

#21 DINO HAIR

	Season	Career
Points	6, 2X (last 12/31/08)	11, at Denver (02/21/08)
Field Goals	3, vs. Troy (12/11/08)	4, 3X (last 03/11/08)
3-Pt Field Goals	0	2, at Troy (2/22/07)
Free Throws	2, 4X (last 01/10/09)	Same
Rebounds	4, vs. Norfolk State (12/22/08)	7, at Denver (2/21/08)
Assists	2, at North Texas (12/31/08)	8, vs. New Orleans (01/19/08)
Steals	2, vs. SIU-Edwardsville (12/07/08)	Same
Blocked Shots	2, at Denver (02/05/09)	2, 3X (last 02/05/09)
Minutes	12, 4X (01/10/09)	28, vs. Memphis (12/15/07)

#22 DARREN AVERY

	Season	Career
Points	4, vs. Trevecca (11/14/08)	15, at UL-Monroe (2/8/07)
Field Goals	2, vs. Trevecca (11/14/08)	4, at UL-Monroe (2/8/07)
3-Pt Field Goals	0	3, 2X (last 2/8/07)
Free Throws	2, vs. Houston Baptist (11/16/08)	4, at ULM (2/8/07)
Rebounds	4, vs. Houston Baptist (11/16/08)	6, vs. Austin Peay (12/29/07)
Assists	1, vs. Trevecca (11/14/08)	3, vs. FIU (2/15/07)
Steals	1, 2X (last (11/16/08)	3, at Belmont (11/26/07)
Blocked Shots	0	1, vs. UL-Lafayette (1/27/07)
Minutes	23, vs. Houston Baptist (11/16/08)	29, at UL-Lafayette (01/31/08)

#23 DEMETRIUS GREEN

	Season	Career
Points	22, at Houston Baptist (02/07/09)	24, vs. Austin Peay (12/29/07)
Field Goals	8, vs. Houston (12/02/08)	10, vs. North Texas (01/27/08)
3-Pt Field Goals	3, 2X (last 02/07/09)	4, vs. Austin Peay (12/29/07)
Free Throws	10, at South Alabama (01/03/09)	10, 2X (last 01/03/09)
Rebounds	11, vs. ULM (01/31/09)	Same
Assists	5, vs. ULM (01/31/09)	5, 2X (last 01/31/09)
Steals	3, 2X (last 01/31/09)	5, vs. North Texas (01/27/08)
Blocked Shots	1, 2X (last 01/10/09)	2, vs. Denver (01/05/08)
Minutes	38, at WKU (01/15/09)	43, 2X (last 02/04/08)

#24 MONTARRIO HADDOCK

	Season	Career
Points	19, 2X (last 02/12/09)	Same
Field Goals	8, 2X (last 01/22/09)	Same
3-Pt Field Goals	1, 6X (last 02/12/09)	Same
Free Throws	6, 2X (last 02/12/09)	Same
Rebounds	12, 2X (last 02/12/09)	Same
Assists	5, at Denver (02/05/09)	Same
Steals	3, at Missouri State (12/22/08)	Same
Blocked Shots	0	Same
Minutes	30, at Troy (02/12/09)	Same

#31 DESMOND YATES

	Season	Career
Points	32, at Houston Baptist (02/07/09)	Same
Field Goals	13, 2X (last 02/07/09)	Same
3-Pt Field Goals	3, at North Texas (12/31/08)	3, 2X (last 12/31/08)
Free Throws	5, vs. Louisiana (01/29/09)	15, at New Orleans (11/24/07)
Rebounds	13, vs. Troy (12/11/08)	Same
Assists	2, at Missouri State (12/22/08)	4, at South Alabama (12/22/07)
Steals	3, vs. Arkansas State (01/22/09)	Same
Blocked Shots	2, vs. ULM (01/31/09)	3, at FIU (02/09/08)
Minutes	40, 2X (last 12/15/08)	45, at Arkansas State (02/04/08)

#35 ANTWAUN BOYD

	Season	Career
Points	6, vs. Houston (12/02/08)	Same
Field Goals	2, 2X (last 12/02/08)	Same
3-Pt Field Goals	1, at Belmont (12/17/08)	Same
Free Throws	2, vs. Houston (12/02/08)	Same
Rebounds	3, 2X (last 12/07/08)	Same
Assists	2, 3X (last 12/17/08)	Same
Steals	2, vs. Troy (12/11/08)	Same
Blocked Shots	0	Same
Minutes	19, vs. Houston (12/02/08)	Same

#45 THERYN HUDSON

	Season	Career
Points	5, vs. Tennessee (11/21/08)	19, vs. ULM (03/05/08)
Field Goals	2, 3X (last 12/17/08)	8, vs. Belmont (12/12/07)
3-Pt Field Goals	0	Same
Free Throws	1, vs. Tennessee (11/24/08)	5, 2X (last 3/5/08)
Rebounds	6, vs. Troy (12/11/08)	13, at WKU (01/02/08)
Assists	2, vs. Troy (12/11/08)	2, 5X (last 11/23/07)
Steals	0	3, vs. Arkansas State (1/17/07)
Blocked Shots	1, vs. UT-Martin (12/15/08)	4, vs. UALR (02/07/08)
Minutes	14, vs. UT-Martin (12/15/08)	35, vs. UALR (02/07/08)

#50 JOSH JONES

	Season	Career
Points	4, vs. ULM (01/31/09)	Same
Field Goals	2, vs. ULM (01/31/09)	Same
3-Pt Field Goals	0	Same
Free Throws	1, at New Orleans (01/24/09)	Same
Rebounds	3, 2X (11/16/08)	Same
Assists	0	Same
Steals	1, 2X (last 12/11/08)	Same
Blocked Shots	1, vs. ULM (01/31/09)	Same
Minutes	10, vs. ULM (01/31/09)	Same

#0 JOHN HOPSON

	Season	Career
Points	5, vs. Trevecca (11/14/08)	Same
Field Goals	2, vs. Trevecca (11/14/08)	Same
3-Pt Field Goals	1, vs. Trevecca (11/14/08)	Same
Free Throws	0	Same
Rebounds	1, 2X (last 02/05/09)	1, 3X (last 2/15/07)
Assists	0	Same
Steals	0	Same
Blocked Shots	0	Same
Minutes	2, 5X (last 02/05/09)	5, 2X

#34 LINDAL YARBROUGH

	Season	Career
Points	3, vs. ULM (01/31/09)	Same
Field Goals	1, 3X (last 02/05/09)	Same
3-Pt Field Goals	0	Same
Free Throws	1, vs. ULM (01/31/09)	Same
Rebounds	2, 2X (last 01/31/09)	Same
Assists	1, vs. ULM (01/31/09)	Same
Steals	0	Same
Blocked Shots	0	Same
Minutes	5, at Denver (02/05/09)	Same

#44 KC ANUNA

	Season	Career
Points	2, 2X (last 02/05/09)	Same
Field Goals	1, vs. ULM (01/31/09)	Same
3-Pt Field Goals	0	Same
Free Throws	2, vs. SIU-Edwardsville (12/07/08)	Same
Rebounds	2, vs. SIU-Edwardsville (12/07/08)	Same
Assists	0	Same
Steals	0	Same
Blocked Shots	0	Same
Minutes	2, vs. ULM (01/31/09)	Same

BOX SCORES

Game 1 — Murphy Center (3,623)

TREVECCA 53
MIDDLE TENNESSEE 94

Nov. 14, 2008 - Murfreesboro, Tenn.

TNU (1-1)	FG	3FG	FT	REB	F	TP	A	T	B	S	MIN
04 Dixon *	6-8	0-1	0-0	1-3-4	3	12	0	5	0	1	22
05 Bussie *	3-9	0-1	2-2	2-4-6	3	8	0	2	0	1	30
10 Everson *	0-3	0-1	0-0	1-2-3	1	0	4	7	0	0	33
12 Elliott *	1-5	1-3	3-5	0-1-1	4	6	3	3	0	1	28
42 Harris *	4-7	1-3	0-0	1-4-5	1	9	2	0	0	0	33
21 Smigielski	4-11	0-4	0-1	1-1-2	1	8	3	0	0	1	31
35 Holder	1-1	0-0	2-4	1-1-2	3	4	1	6	0	0	10
44 Jordan	2-4	2-3	0-0	0-1-1	1	6	0	2	0	0	12
Totals	**21-48**	**4-16**	**7-12**	**8-18-26**	**17**	**53**	**13**	**25**	**0**	**4**	**200**

FG 1st Half: 11-21 52.4 2nd Half: 10-27 37.0 Game: 43.8
3-Pt. FG 1st Half: 0-4 00.0 2nd Half: 4-12 33.3 Game: 25.0
FT 1st Half: 2-4 50.0 2nd Half: 5-8 62.5 Game: 58.3

MT (1-0)	FG	3FG	FT	REB	F	TP	A	T	B	S	MIN
04 O'Neil *	4-7	0-0	2-3	1-3-4	3	10	4	1	0	1	20
05 Kanaskie *	7-8	6-6	2-4	1-5-6	1	22	11	1	0	0	29
11 Johnson *	2-4	0-0	0-0	0-1-1	2	4	5	0	0	3	24
31 Yates *	8-10	2-2	2-2	0-5-5	2	20	0	2	1	3	31
35 Boyd *	2-5	0-0	0-0	0-1-1	1	4	2	1	0	1	18
00 Hopson	2-2	1-1	0-0	0-0-0	0	5	0	0	0	0	2
01 Allen	5-11	2-7	0-2	0-2-2	2	12	3	0	0	4	24
10 Williams	3-5	1-2	0-0	0-1-1	0	7	5	2	0	0	14
21 Hair	1-1	0-0	0-0	1-0-1	0	2	0	1	1	0	3
22 Avery	2-2	0-0	0-1	0-1-1	2	4	1	0	0	1	16
24 Haddock	1-2	0-0	0-0	1-3-4	1	2	1	2	0	1	12
34 Yarbrough	0-1	0-0	0-0	0-0-0	1	0	0	0	0	0	1
44 Anuna	0-0	0-0	0-0	0-0-0	0	0	0	0	0	0	1
50 Jones	1-1	0-0	0-0	1-2-3	2	2	0	0	0	0	2
Totals	**38-59**	**12-18**	**6-12**	**5-24-29**	**17**	**94**	**32**	**11**	**2**	**14**	**200**

FG 1st Half: 17-27 63.0 2nd Half: 21-32 65.6 Game: 64.4
3-Pt. FG 1st Half: 8-9 88.9 2nd Half: 4-9 44.4 Game: 66.7
FT 1st Half: 4-6 66.7 2nd Half: 2-6 33.3 Game: 50.0

Score by Periods	1st	2nd	Total
Trevecca	24	29	53
Middle Tennessee	46	48	94

Game 2 — Murphy Center (2,998)

HOUSTON BAPTIST 63
MIDDLE TENNESSEE 80

Nov. 16, 2008 - Murfreesboro, Tenn.

HBU (0-2)	FG	3FG	FT	REB	F	TP	A	T	B	S	MIN
04 Judge *	2-5	0-1	0-0	2-4-6	4	4	0	2	0	1	22
11 Wilson *	3-11	1-4	0-0	1-1-2	2	7	3	5	0	1	26
12 Sauls *	4-10	2-4	2-3	1-4-5	3	12	1	2	0	2	36
21 Watt *	4-10	0-1	10-11	0-4-4	4	18	1	4	0	4	30
45 Flaherty *	1-4	0-0	1-2	0-0-0	5	3	1	2	0	0	16
03 Morris	0-5	0-4	2-2	1-3-4	3	2	2	1	0	1	20
10 Atang	1-3	1-3	0-0	0-2-2	0	3	0	0	0	0	15
13 Hinnenkamp	1-2	0-0	0-1	1-1-2	1	2	0	1	0	0	10
25 Sanders	2-2	2-2	0-0	0-0-0	0	6	0	0	0	0	5
32 Havard	2-4	0-0	2-3	2-1-3	4	6	0	1	0	0	14
55 Dillon	0-2	0-2	0-0	0-0-0	0	0	1	0	0	1	6
Totals	**20-58**	**6-21**	**17-22**	**8-22-30**	**26**	**63**	**9**	**18**	**0**	**10**	**200**

FG 1st Half: 9-29 31.0 2nd Half: 11-29 37.9 Game: 34.5
3-Pt. FG 1st Half: 2-9 22.2 2nd Half: 4-12 33.3 Game: 28.6
FT 1st Half: 2-4 50.0 2nd Half: 15-18 83.3 Game: 77.3

MT (2-0)	FG	3FG	FT	REB	F	TP	A	T	B	S	MIN
04 O'Neil *	4-6	0-0	2-4	5-2-7	3	10	0	0	0	2	22
05 Kanaskie *	2-11	1-8	4-4	1-6-7	1	9	9	2	0	1	35
11 Johnson *	6-8	1-2	4-4	0-4-4	4	17	2	4	0	0	20
22 Avery *	0-1	0-0	2-2	1-3-4	1	2	1	2	0	1	23
31 Yates *	8-11	1-2	2-2	0-5-5	4	19	0	2	0	1	23
01 Allen	3-8	1-4	1-2	2-3-5	0	8	1	3	0	2	19
10 Williams	2-3	0-1	2-4	0-2-2	0	6	1	2	0	1	13
21 Hair	2-3	0-0	0-0	1-1-2	4	4	0	0	0	0	7
24 Haddock	2-6	0-2	1-2	0-4-4	3	5	0	1	0	0	13
35 Boyd	0-3	0-0	0-0	2-1-3	4	0	2	2	0	0	17
50 Jones	0-0	0-0	0-2	0-3-3	1	0	0	1	0	0	4
Totals	**29-60**	**4-19**	**18-26**	**14-34-48**	**25**	**80**	**16**	**21**	**0**	**8**	**200**

FG 1st Half: 17-35 48.6 2nd Half: 12-25 48.0 Game: 48.3
3-Pt. FG 1st Half: 2-14 14.3 2nd Half: 2-5 40.0 Game: 21.1
FT 1st Half: 7-10 70.0 2nd Half: 11-16 68.8 Game: 69.2

Score by Periods	1st	2nd	Total
Houston Baptist	22	41	63
Middle Tennessee	43	37	80

Game 3 — Murphy Center (11,802)

NO. 13 TENNESSEE 76
MIDDLE TENNESSEE 66

Nov. 21, 2008 - Murfreesboro, Tenn.

UT (3-0)	FG	3FG	FT	REB	F	TP	A	T	B	S	MIN
01 Smith *	6-11	0-0	6-8	2-8-10	3	18	4	4	0	1	31
03 Maze *	3-8	0-0	6-8	1-2-3	1	12	2	0	0	1	26
04 Chism *	3-4	0-1	2-4	1-5-6	4	8	0	2	0	0	17
30 Prince *	5-9	0-1	0-0	1-2-3	1	10	1	3	0	1	31
32 Hopson *	4-5	2-2	0-0	0-0-0	1	10	0	2	0	0	19
00 Woolridge	0-1	0-1	0-0	0-3-3	3	0	0	0	0	0	8
05 Negedu	0-0	0-0	4-4	0-1-1	0	4	0	0	0	1	9
22 Pearl	0-1	0-0	0-0	0-0-0	1	0	0	1	0	0	7
23 Tatum	2-3	1-2	1-1	0-2-2	1	6	0	2	0	0	19
25 Tabb	3-4	1-1	0-0	0-3-3	3	7	1	2	0	1	16
33 Williams	0-1	0-0	1-1	2-2-4	3	1	1	0	1	0	17
Totals	**26-47**	**4-8**	**20-26**	**7-31-38**	**21**	**76**	**9**	**16**	**1**	**5**	**200**

FG 1st Half: 15-25 60.0 2nd Half: 11-22 50.0 Game: 55.3
3-Pt. FG 1st Half: 3-5 60.0 2nd Half: 1-3 33.3 Game: 50.0
FT 1st Half: 3-5 60.0 2nd Half: 17-21 81.0 Game: 76.9

MT (2-1)	FG	3FG	FT	REB	F	TP	A	T	B	S	MIN
04 O'Neil *	0-0	0-0	1-3	0-0-0	1	1	1	1	0	0	19
05 Kanaskie *	4-11	2-6	1-3	1-5-6	0	11	6	0	0	2	37
11 Johnson *	4-10	1-2	4-4	1-3-4	5	13	6	2	0	1	39
23 Green *	7-12	1-2	2-6	0-2-2	1	17	1	1	0	0	32
31 Yates *	3-6	0-1	2-3	0-3-3	5	8	0	2	0	2	19
01 Allen	0-1	0-1	0-0	0-0-0	1	0	0	1	0	0	3
10 Williams	0-0	0-0	0-0	0-0-0	1	0	0	0	0	0	1
21 Hair	2-3	0-0	0-0	0-0-0	1	4	0	0	0	0	6
22 Avery	1-1	0-0	1-2	0-0-0	3	3	0	0	0	0	11
24 Haddock	2-5	0-1	0-1	2-2-4	1	4	0	0	0	0	14
35 Boyd	0-1	0-0	0-0	0-0-0	1	0	1	1	0	0	6
45 Hudson	2-3	0-0	1-3	0-1-1	3	5	0	1	0	0	13
Totals	**25-53**	**4-13**	**12-25**	**6-17-23**	**23**	**66**	**15**	**9**	**0**	**5**	**200**

FG 1st Half: 13-26 50.0 2nd Half: 12-27 44.4 Game: 47.2
3-Pt. FG 1st Half: 4-9 44.4 2nd Half: 0-4 0.0 Game: 30.8
FT 1st Half: 2-8 25.0 2nd Half: 10-17 58.8 Game: 48.0

Score by Periods	1st	2nd	Total
Tennessee	36	40	76
Middle Tennessee	32	34	66

Game 4 — Memorial Gym Center (12,502)

MIDDLE TENNESSEE 57
VANDERBILT 65

Nov. 24, 2008 - Nashville, Tenn.

MT (2-2)	FG	3FG	FT	REB	F	TP	A	T	B	S	MIN
24 Haddock *	1-3	0-1	1-4	3-0-3	5	3	1	3	0	1	9
31 Yates *	3-11	0-1	2-2	2-2-4	4	8	0	1	0	0	35
05 Kanaskie *	1-7	1-6	3-5	1-3-4	1	6	2	0	0	2	38
11 Johnson *	4-8	2-4	2-2	0-5-5	1	12	4	1	1	1	32
23 Green *	6-15	2-3	1-1	2-5-7	4	15	0	1	0	1	29
01 Allen	1-4	1-4	0-0	0-1-1	3	3	0	0	0	0	10
04 O'Neil	1-5	0-0	6-6	0-1-1	3	8	0	0	1	1	25
21 Hair	0-0	0-0	2-4	0-0-0	3	2	0	0	0	1	9
22 Avery	0-1	0-0	0-0	1-0-1	1	0	0	0	0	0	2
35 Boyd	0-2	0-0	0-0	0-2-2	2	0	0	1	0	0	11
TEAM				1-1-2	1						
Totals	**17-56**	**6-19**	**17-24**	**10-20-30**	**28**	**57**	**7**	**7**	**2**	**7**	**200**

FG 1st Half: 6-27 22.2 2nd Half: 11-29 37.9 Game: 30.4
3-Pt. FG 1st Half: 2-8 25.0 2nd Half: 4-11 36.4 Game: 31.6
FT 1st Half: 3-7 42.9 2nd Half: 14-17 82.4 Game: 70.8

VU (2-1)	FG	3FG	FT	REB	F	TP	A	T	B	S	MIN
24 Walker *	2-2	0-0	0-1	2-6-8	4	4	3	4	2	0	29
44 Taylor *	3-6	0-1	7-10	3-8-11	3	13	4	5	1	0	35
04 Ogilvy *	5-9	0-0	9-13	4-7-11	3	19	0	2	3	0	31
00 Beal *	4-11	2-4	2-2	0-5-5	3	12	4	3	0	2	37
01 Tinsley *	3-7	2-3	2-2	0-1-1	2	10	0	1	0	0	29
02 Hinkle	1-2	1-1	0-0	0-0-0	1	3	0	0	0	0	6
03 Ezeli	1-2	0-0	2-2	0-1-1	4	4	0	2	0	0	9
21 McClellan	0-1	0-0	0-0	2-0-2	3	0	0	0	1	0	9
34 Drake	0-3	0-0	0-0	0-0-0	2	0	0	0	0	0	8
50 Duffy	0-1	0-0	0-0	0-0-0	1	0	0	0	0	0	7
TEAM				1-2-3							
Totals	**19-44**	**5-9**	**22-30**	**12-30-42**	**26**	**65**	**11**	**17**	**7**	**2**	**200**

FG 1st Half: 9-23 39.1 2nd Half: 10-21 47.6 Game: 43.2
3-Pt. FG 1st Half: 2-3 66.7 2nd Half: 3-6 50.0 Game: 55.6
FT 1st Half: 11-16 68.8 2nd Half: 11-14 78.6 Game: 73.3

Score by Periods	1st	2nd	Total
Middle Tennessee	17	40	57
Vanderbilt	31	34	65

BOX SCORES

Game 5 — Murphy Center (4,122)

HOUSTON 70
MIDDLE TENNESSEE 67

Dec. 2, 2008 - Murfreesboro, Tenn.

UH (5-1)	FG	3FG	FT	REB	F	TP	A	T	B	S	MIN
00 Lewis *	8-16	5-10	2-3	0-4-4	1	23	0	0	0	1	40
03 Wade *	1-4	0-0	2-2	0-5-5	4	4	4	2	0	0	34
12 Coleman *	11-21	0-0	2-3	1-6-7	4	24	3	3	0	6	37
41 Calhoun *	2-6	1-3	0-0	1-3-4	2	5	0	0	2	0	18
50 Cousin *	2-8	0-0	2-2	3-6-9	0	6	1	2	6	0	36
02 Nixon	0-1	0-1	0-0	0-0-0	0	0	0	0	0	0	3
04 Mosley	0-0	0-0	0-0	0-1-1	1	0	0	0	3	0	4
11 Williams	0-0	0-0	0-0	0-0-0	0	0	1	0	0	0	6
21 McGloster	3-5	1-3	1-3	2-0-2	3	8	1	0	1	0	22
TEAM				1-1-2				1			
Totals	**27-61**	**7-17**	**9-13**	**8-26-34**	**15**	**70**	**10**	**8**	**12**	**7**	**200**

FG	**1st Half:** 12-30 40.0	**2nd Half:** 15-31 48.4	**Game:** 44.3
3-Pt. FG	**1st Half:** 3-10 30.0	**2nd Half:** 4-7 57.1	**Game:** 41.2
FT	**1st Half:** 6-8 75.0	**2nd Half:** 3-5 60.0	**Game:** 69.2

MT (2-3)	FG	3FG	FT	REB	F	TP	A	T	B	S	MIN
04 O'Neil *	1-3	0-0	3-4	4-2-6	3	5	0	0	1	0	23
05 Kanaskie *	2-9	1-5	4-4	1-4-5	1	9	4	2	0	0	40
23 Green *	8-16	1-3	0-0	3-4-7	3	17	2	2	0	0	35
31 Yates *	9-23	1-5	0-0	1-8-9	0	19	0	1	0	1	40
35 Boyd *	2-6	0-0	2-2	0-1-1	3	6	1	1	0	0	19
10 Williams	2-4	1-2	0-0	1-2-3	2	5	0	2	0	1	18
21 Hair	0-0	0-0	0-0	0-0-0	1	0	0	1	0	0	5
22 Avery	0-1	0-0	1-2	1-0-1	1	1	0	0	0	0	4
24 Haddock	2-7	0-0	1-2	2-5-7	3	5	0	0	0	0	16
TEAM				4-3-7							
Totals	**26-69**	**4-15**	**11-14**	**17-29-46**	**17**	**67**	**7**	**9**	**1**	**2**	**200**

FG	**1st Half:** 13-38 34.2	**2nd Half:** 13-31 41.9	**Game:** 37.7
3-Pt. FG	**1st Half:** 0-6 0.0	**2nd Half:** 4-9 44.4	**Game:** 26.7
FT	**1st Half:** 5-6 83.3	**2nd Half:** 6-8 75.0	**Game:** 78.6

Score by Periods	1st	2nd	Total
Houston	33	37	70
Middle Tennessee	31	36	67

Game 6 — Murphy Center (2,105)

SIU-EDWARSDVILLE 51
MIDDLE TENNESSEE 80

Dec. 7, 2008 - Murfreesboro, Tenn.

SIU-E (2-7)	FG	3FG	FT	REB	F	TP	A	T	B	S	MIN
12 Bundalo *	3-5	0-0	1-5	4-3-7	1	7	0	2	1	0	21
23 Wellington *	0-8	0-0	5-6	0-1-1	1	5	2	4	0	1	28
25 Edmison *	3-6	1-3	0-0	0-4-4	3	7	0	1	0	0	21
31 McCleary *	2-8	0-1	0-0	0-5-5	1	4	1	6	0	1	28
33 Yelovich *	6-10	3-6	0-1	0-6-6	3	15	0	2	2	0	33
01 Stineman	0-1	0-0	0-2	0-0-0	1	0	0	1	0	0	10
03 Garriott	1-7	0-3	2-2	0-1-1	2	4	3	2	0	2	20
11 Jones	2-2	1-1	0-0	0-0-0	1	5	0	1	0	0	17
32 Williams	1-1	0-0	0-0	0-3-3	1	2	1	1	1	0	15
42 Bowles	0-0	0-0	2-2	0-1-1	1	2	1	0	0	0	7
Totals	**18-48**	**5-14**	**10-18**	**4-24-28**	**15**	**51**	**8**	**20**	**4**	**4**	**200**

FG	**1st Half:** 9-21 42.9	**2nd Half:** 9-27 33.3	**Game:** 37.5
3-Pt. FG	**1st Half:** 3-5 60.0	**2nd Half:** 2-9 22.2	**Game:** 35.7
FT	**1st Half:** 3-6 50.0	**2nd Half:** 7-12 58.3	**Game:** 55.6

MT (3-3)	FG	3FG	FT	REB	F	TP	A	T	B	S	MIN
05 Kanaskie *	2-8	1-6	0-0	0-6-6	2	5	5	2	0	0	27
10 Williams *	1-8	0-1	0-0	2-2-4	1	2	2	2	0	4	22
23 Green *	4-7	1-3	3-6	2-3-5	2	12	4	1	1	2	26
24 Haddock *	8-10	1-1	2-3	3-6-9	4	19	1	2	0	1	24
31 Yates *	11-16	2-4	1-1	2-2-4	4	25	0	1	1	0	21
00 Hopson	0-1	0-0	0-0	0-0-0	0	0	0	2	0	0	2
01 Allen	2-8	0-3	2-2	2-0-2	0	6	1	1	0	0	21
04 O'Neil	2-6	0-0	1-3	4-5-9	0	5	1	0	0	3	23
21 Hair	0-1	0-1	0-0	2-1-3	4	0	0	1	1	2	11
34 Yarbrough	0-0	0-0	0-0	0-0-0	0	0	0	0	0	0	1
35 Boyd	1-5	0-1	0-0	1-2-3	1	2	1	1	0	0	17
44 Anuna	0-0	0-0	2-2	1-1-2	0	2	0	0	0	0	1
50 Jones	1-1	0-0	0-0	0-0-0	0	2	0	0	0	1	4
Totals	**32-71**	**5-20**	**11-17**	**19-31-50**	**18**	**80**	**15**	**13**	**3**	**13**	**200**

FG	**1st Half:** 16-36 44.4	**2nd Half:** 16-35 45.7	**Game:** 45.1
3-Pt. FG	**1st Half:** 4-15 26.7	**2nd Half:** 1-5 20.0	**Game:** 25.0
FT	**1st Half:** 3-5 60.0	**2nd Half:** 8-12 66.7	**Game:** 64.7

Score by Periods	1st	2nd	Total
SIU-Edwardsville	24	27	51
Middle Tennessee	39	41	80

Game 7 — Murphy Center (2,610)

TROY 53
MIDDLE TENNESSEE 81

Dec. 11, 2008 - Murfreesboro, Tenn.

TROY (3-6, 0-1)	FG	3FG	FT	REB	F	TP	A	T	B	S	MIN
01 Williams	0-2	0-2	0-0	1-2-3	0	0	1	2	0	0	13
02 Telfair	1-2	0-0	0-0	1-1-2	1	2	1	0	0	0	7
03 Ware	1-4	0-2	0-0	2-1-3	3	2	0	1	0	0	23
05 Huddleston	2-6	2-6	1-2	1-2-3	0	7	0	1	0	1	20
13 Jervis	1-5	0-0	0-0	1-1-2	2	2	0	2	1	1	19
14 Hazzard	3-9	2-6	0-0	0-2-2	1	8	1	0	0	1	24
15 Lee	1-5	0-4	0-0	1-1-2	0	2	0	1	0	0	20
24 Vogler	2-6	0-2	4-4	0-2-2	3	8	2	5	0	1	27
33 Delk	9-19	3-7	1-3	1-8-9	2	22	0	3	1	0	35
45 Leggett	0-2	0-0	0-0	0-1-1	1	0	0	0	0	0	12
Totals	**20-60**	**7-29**	**6-9**	**9-23-32**	**13**	**53**	**4**	**16**	**2**	**4**	**200**

FG	**1st Half:** 8-28 28.6	**2nd Half:** 12-32 37.5	**Game:** 33.3
3-Pt. FG	**1st Half:** 3-12 25.0	**2nd Half:** 4-17 23.5	**Game:** 24.1
FT	**1st Half:** 5-6 83.3	**2nd Half:** 1-3 33.3	**Game:** 66.7

MT (4-3, 1-0)	FG	3FG	FT	REB	F	TP	A	T	B	S	MIN
05 Kanaskie *	4-9	3-7	0-0	0-4-4	0	11	7	2	0	2	32
11 Johnson *	2-6	1-3	2-2	1-7-8	2	7	4	1	0	0	23
23 Green *	0-7	0-1	0-0	1-1-2	1	0	1	2	0	1	19
24 Haddock *	2-8	0-0	6-6	2-2-4	4	10	0	1	0	1	12
31 Yates *	13-18	0-0	1-1	3-10-13	0	27	0	2	0	0	32
01 Allen	2-5	0-3	0-0	0-0-0	2	4	3	0	0	0	16
04 O'Neil	0-2	0-1	2-2	1-1-2	0	2	0	0	0	0	18
10 Williams	3-5	1-3	0-0	0-3-3	1	7	1	1	0	0	13
21 Hair	3-3	0-0	0-0	1-0-1	1	6	1	0	0	0	9
35 Boyd	1-1	0-0	1-2	1-1-2	1	3	1	0	0	2	11
45 Hudson	2-3	0-0	0-1	3-3-6	0	4	2	2	0	0	13
50 Jones	0-0	0-0	0-0	0-0-0	0	0	0	0	0	1	2
Totals	**32-67**	**5-18**	**12-14**	**13-33-46**	**12**	**81**	**20**	**11**	**0**	**7**	**200**

FG	**1st Half:** 16-34 47.1	**2nd Half:** 16-33 48.5	**Game:** 47.8
3-Pt. FG	**1st Half:** 2-8 25.0	**2nd Half:** 3-10 30.0	**Game:** 27.8
FT	**1st Half:** 7-7 100.0	**2nd Half:** 5-7 71.4	**Game:** 85.7

Score by Periods	1st	2nd	Total
Troy	24	29	53
Middle Tennessee	41	40	81

Game 8 — Murphy Center (2,806)

UT-MARTIN 72
MIDDLE TENNESSEE 65

Dec. 15, 2008 - Murfreesboro, Tenn.

UTM (3-5)	FG	3FG	FT	REB	F	TP	A	T	B	S	MIN
01 Simmons *	3-7	0-2	1-2	1-0-1	3	7	0	2	0	0	23
02 Lane*	2-5	0-0	3-5	1-2-3	2	7	6	5	0	4	25
04 Weddle *	3-6	2-5	0-0	1-2-3	1	8	0	1	0	0	18
05 Hudson *	10-15	3-6	5-7	1-4-5	4	28	1	3	0	1	38
40 Massey *	0-2	0-0	2-2	1-0-1	1	2	0	3	0	0	13
00 Riedewald	1-1	0-0	5-8	2-2-4	3	7	1	2	0	1	24
15 Clayton	2-3	0-0	1-2	0-1-1	1	5	0	0	0	0	20
20 Brown	1-2	0-1	0-0	0-0-0	1	2	1	2	0	0	8
21 Hay	3-7	0-0	0-0	2-4-6	1	6	0	1	0	2	29
25 Irarrazabal	0-0	0-0	0-0	0-0-0	0	0	0	0	0	0	2
Totals	**25-48**	**5-14**	**17-26**	**10-19-29**	**17**	**72**	**9**	**20**	**0**	**8**	**200**

FG	**1st Half:** 15-25 60.0	**2nd Half:** 10-23 43.5	**Game:** 52.1
3-Pt. FG	**1st Half:** 4-8 50.0	**2nd Half:** 1-6 16.7	**Game:** 35.7
FT	**1st Half:** 6-8 75.0	**2nd Half:** 11-18 61.1	**Game:** 65.4

MT (4-4)	FG	3FG	FT	REB	F	TP	A	T	B	S	MIN
05 Kanaskie*	5-16	1-10	5-5	0-0-0	3	16	4	3	0	2	39
11 Johnson *	1-2	1-2	0-0	1-2-3	2	3	2	4	1	0	25
23 Green *	4-6	0-0	3-3	0-2-2	4	11	2	1	0	1	29
31 Yates *	9-14	1-2	2-2	2-2-4	0	21	0	2	0	0	40
45 Hudson *	1-3	0-0	0-0	2-4-6	2	2	0	1	1	0	14
01 Allen	0-1	0-0	0-0	0-0-0	0	0	0	1	0	0	2
04 O'Neil	1-2	0-0	2-4	2-1-3	2	4	1	2	0	3	12
10 Williams	0-1	0-0	0-0	0-0-0	0	0	0	0	0	0	2
21 Hair	0-0	0-0	0-0	0-0-0	1	0	0	0	0	0	4
24 Haddock	3-10	1-2	1-4	5-3-8	4	8	0	3	2	2	18
35 Boyd	0-1	0-0	0-0	1-0-1	4	0	1	2	0	0	15
Totals	**24-56**	**4-16**	**13-18**	**16-15-31**	**22**	**65**	**10**	**19**	**4**	**8**	**200**

FG	**1st Half:** 11-30 36.7	**2nd Half:** 13-26 50.0	**Game:** 42.9
3-Pt. FG	**1st Half:** 2-8 25.0	**2nd Half:** 2-8 25.0	**Game:** 25.0
FT	**1st Half:** 5-5 100.0	**2nd Half:** 8-13 61.5	**Game:** 72.2

Score by Periods	1st	2nd	Total
UT-Martin	40	32	72
Middle Tennessee	29	36	65

BOX SCORES

Game 9 — Curb Event Center (4,122)

MIDDLE TENNESSEE 69
BELMONT 82

Dec. 17, 2008 - Nashville, Tenn.

MT (4-5)	FG	3FG	FT	REB	F	TP	A	T	B	S	MIN
31 Yates *	6-12	0-2	1-2	1-1-2	3	13	1	2	1	1	32
05 Kanaskie *	5-8	5-8	0-0	0-1-1	3	15	4	2	0	2	34
23 Green *	6-9	0-2	2-2	2-1-3	4	14	3	1	0	2	35
24 Haddock *	6-12	0-0	1-2	4-4-8	4	13	2	1	0	1	26
35 Boyd *	1-2	1-1	0-0	0-2-2	1	3	2	2	0	0	13
04 O'Neil	2-3	0-0	0-1	0-3-3	2	4	1	0	0	1	20
10 Williams	0-1	0-0	0-0	0-2-2	0	0	1	0	0	0	6
11 Johnson	0-3	0-2	1-3	0-1-1	2	1	2	4	1	0	19
21 Hair	1-2	0-0	0-0	0-0-0	0	2	0	1	0	0	4
45 Hudson	2-3	0-0	0-0	2-0-2	1	4	0	0	0	0	11
TEAM				3-1-4							
Totals	**29-55**	**6-15**	**5-10**	**12-16-28**	**20**	**69**	**16**	**13**	**2**	**7**	**200**

FG	**1st Half:** 14-27 51.9	**2nd Half:** 15-28 53.6	**Game:** 52.7
3-Pt. FG	**1st Half:** 2-6 33.3	**2nd Half:** 4-9 44.4	**Game:** 40.0
FT	**1st Half:** 1-2 50.0	**2nd Half:** 4-8 50.0	**Game:** 50.0

BU (4-3)	FG	3FG	FT	REB	F	TP	A	T	B	S	MIN
13 House *	1-1	0-0	0-0	0-2-2	2	2	4	3	0	5	33
30 Dotson *	6-13	2-7	1-2	1-3-4	1	15	2	1	1	1	30
02 Dansby *	4-10	1-5	1-2	0-3-3	2	10	0	2	0	1	32
12 Renfroe *	6-10	2-3	11-13	3-3-6	1	25	4	2	0	0	30
20 Wicke*	8-13	6-10	0-0	1-1-2	4	22	6	3	0	2	36
01 Hanlen	0-1	0-1	1-2	1-1-2	2	1	3	2	0	0	15
03 Belcher	2-3	1-2	0-0	1-3-4	1	5	0	0	0	0	13
21 Dejworek	0-0	0-0	0-0	0-1-1	0	0	0	0	0	0	7
34 Hedgepath	1-1	0-0	0-0	0-1-1	0	2	0	0	1	0	4
TEAM				2-1-3							
Totals	**28-52**	**12-28**	**14-19**	**9-19-28**	**13**	**82**	**19**	**13**	**2**	**9**	**200**

FG	**1st Half:** 15-27 55.6	**2nd Half:** 13-25 52.0	**Game:** 53.8
3-Pt. FG	**1st Half:** 7-16 43.8	**2nd Half:** 5-12 41.7	**Game:** 42.9
FT	**1st Half:** 7-8 87.5	**2nd Half:** 7-11 63.6	**Game:** 73.7

Score by Periods	1st	2nd	Total
Middle Tennessee	31	38	69
Belmont	44	38	82

Game 10 — JQH Arena

MIDDLE TENNESSEE 65
UC-IRVINE 52

Dec. 20, 2008 - Springfield, Mo.

UC-I (1-8)	FG	3FG	FT	REB	F	TP	A	T	B	S	MIN
22 DeCasas *	2-7	2-3	0-0	0-2-2	3	6	2	2	0	0	23
34 Wise *	2-6	0-0	3-6	3-2-5	2	7	2	2	0	1	23
53 Bland *	5-13	0-0	2-2	2-6-8	3	12	0	1	0	0	32
05 Hunter *	1-2	0-1	0-0	0-1-1	3	2	0	4	0	0	19
23 Lauer *	1-4	1-3	4-4	1-2-3	1	7	5	2	0	0	35
10 Rembert	2-3	1-1	1-3	0-4-4	0	6	0	4	0	1	26
20 Folker	0-0	0-0	0-0	1-0-1	0	0	0	0	0	0	7
32 Strings	4-5	2-3	0-0	0-1-1	2	10	1	1	0	0	19
33 Atkinson	0-2	0-0	2-2	1-2-3	2	2	0	2	0	0	13
42 Staker	0-0	0-0	0-0	0-0-0	0	0	0	1	0	0	3
TEAM				3-1-4				1			
Totals	**17-42**	**6-11**	**12-17**	**11-21-32**	**16**	**52**	**10**	**20**	**0**	**2**	**200**

FG	**1st Half:** 9-17 52.9	**2nd Half:** 8-25 32.0	**Game:** 40.5
3-Pt. FG	**1st Half:** 5-6 83.3	**2nd Half:** 1-5 20.0	**Game:** 54.5
FT	**1st Half:** 3-7 42.9	**2nd Half:** 9-10 90.0	**Game:** 70.6

MT (5-5)	FG	3FG	FT	REB	F	TP	A	T	B	S	MIN
04 O'Neil *	0-2	0-0	6-6	0-1-1	4	6	0	1	1	2	26
05 Kanaskie *	2-9	1-7	0-0	0-3-3	4	5	1	1	0	1	40
11 Johnson *	1-2	0-1	2-2	1-3-4	4	4	4	3	0	1	26
23 Green *	6-13	2-5	1-2	0-1-1	2	15	1	2	0	1	25
31 Yates *	11-15	0-1	0-0	2-5-7	1	22	0	1	1	0	39
01 Allen	0-5	0-2	0-0	1-0-1	0	0	0	1	0	1	14
10 Williams	0-0	0-0	0-0	0-0-0	2	0	0	1	0	0	1
21 Hair	0-0	0-0	0-0	0-0-0	0	0	1	1	1	1	3
24 Haddock	4-5	0-0	5-6	2-3-5	2	13	1	0	0	1	21
45 Hudson	0-0	0-0	0-0	0-0-0	0	0	0	0	0	0	5
Totals	**24-51**	**3-16**	**14-16**	**8-17-25**	**19**	**65**	**8**	**11**	**3**	**8**	**200**

FG	**1st Half:** 11-24 45.8	**2nd Half:** 13-27 48.1	**Game:** 47.1
3-Pt. FG	**1st Half:** 1-8 12.5	**2nd Half:** 2-8 25.0	**Game:** 18.8
FT	**1st Half:** 7-7 100.0	**2nd Half:** 7-9 77.8	**Game:** 87.5

Score by Periods	1st	2nd	Total
IC-Irvine	26	26	52
Middle Tennessee	30	35	65

Game 11 — JQH Arena

MIDDLE TENNESSEE 77
NORFOLK STATE 56

Dec. 21, 2008 - Springfield, Mo.

MT (6-5)	FG	3FG	FT	REB	F	TP	A	T	B	S	MIN
04 O'Neil *	1-2	0-0	4-4	2-1-3	0	6	0	1	0	2	28
23 Green *	7-11	3-5	0-2	2-0-2	2	17	0	2	0	1	25
31 Yates *	7-12	0-1	4-4	3-4-7	3	18	0	2	0	1	27
05 Kanaskie *	3-8	2-6	3-3	0-8-8	3	11	5	1	0	2	33
11 Johnson *	2-5	1-2	0-2	0-5-5	1	5	6	2	0	1	33
01 Allen	1-4	0-2	0-0	0-1-1	0	2	2	1	0	0	14
10 Williams	0-0	0-0	0-0	0-1-1	2	0	1	1	0	0	2
21 Hair	2-3	0-0	1-3	1-3-4	2	5	0	1	0	0	12
24 Haddock	4-9	0-1	3-5	4-2-6	2	11	1	4	0	0	20
34 Yarbrough	1-1	0-0	0-0	1-1-2	1	2	0	0	0	0	1
45 Hudson	0-0	0-0	0-0	0-0-0	1	0	0	1	0	0	2
50 Jones	0-0	0-0	0-0	0-0-0	0	0	0	0	0	0	2
Totals	**28-55**	**6-17**	**15-23**	**16-29-45**	**17**	**77**	**15**	**17**	**0**	**7**	**200**

FG	**1st Half:** 28-55 48.3	**2nd Half:** 14-26 53.8	**Game:** 50.9
3-Pt. FG	**1st Half:** 3-9 33.3	**2nd Half:** 3-8 37.5	**Game:** 35.3
FT	**1st Half:** 2-3 66.7	**2nd Half:** 13-20 65.0	**Game:** 65.2

NSU (1-8)	FG	3FG	FT	REB	F	TP	A	T	B	S	MIN
21 Monroe *	2-2	0-0	2-3	3-4-7	4	6	1	1	1	0	25
23 Lyons*	4-12	2-6	3-3	0-0-0	4	13	0	0	0	1	28
11 Dorsett-Jeffreys *	0-3	0-0	0-1	0-1-1	2	0	0	0	0	1	11
01 Pauline *	0-6	0-2	3-4	0-4-4	4	3	1	3	0	0	25
02 Deloach *	8-15	1-5	4-8	1-1-2	2	21	2	6	0	1	40
00 Hall	3-6	2-5	0-0	0-1-1	2	8	0	0	0	0	18
10 O'Quinn	0-1	0-1	3-4	0-2-2	1	3	0	2	1	0	18
14 Perry	0-0	0-0	0-0	0-1-1	0	0	0	0	1	0	7
20 Worsley	1-6	0-0	0-0	3-1-4	1	2	1	1	0	2	27
25 Doherty	0-0	0-0	0-0	0-0-0	0	0	0	0	1	0	1
Totals	**18-51**	**5-19**	**15-23**	**10-16-26**	**20**	**56**	**5**	**13**	**4**	**5**	**2000**

FG	**1st Half:** 7-20 35.0	**2nd Half:** 11-31 35.5	**Game:** 35.3
3-Pt. FG	**1st Half:** 1-5 20.0	**2nd Half:** 4-14 28.6	**Game:** 26.3
FT	**1st Half:** 9-14 64.3	**2nd Half:** 6-9 66.7	**Game:** 65.2

Score by Periods	1st	2nd	Total
Middle Tennessee	33	44	77
Norfolk State	24	32	56

Game 12 — JQH Arena (4,122)

MIDDLE TENNESSEE 63
MISSOURI STATE 51

Dec. 22, 2008 - Springfield, Mo.

MT (7-5)	FG	3FG	FT	REB	F	TP	A	T	B	S	MIN
04 O'Neil *	2-2	1-1	2-2	1-2-3	2	7	0	1	0	3	31
23 Green *	3-5	0-0	4-5	0-2-2	4	10	1	2	0	2	34
31 Yates *	10-13	2-2	0-1	1-1-2	4	22	2	3	0	1	25
05 Kanaskie *	3-6	0-1	0-0	1-5-6	2	6	4	3	1	0	39
11 Johnson *	1-4	1-3	3-4	0-3-3	1	6	7	2	0	1	29
01 Allen	4-9	1-4	0-0	2-2-4	2	9	0	2	0	1	15
21 Hair	0-0	0-0	0-0	0-1-1	1	0	0	1	0	0	8
24 Haddock	1-4	0-0	1-1	1-2-3	4	3	1	2	0	3	19
TEAM				1-2-3				2			
Totals	**24-43**	**5-11**	**10-13**	**7-20-27**	**20**	**63**	**15**	**18**	**1**	**11**	**200**

FG	**1st Half:** 17-26 65.4	**2nd Half:** 7-17 41.2	**Game:** 55.8
3-Pt. FG	**1st Half:** 3-6 50.0	**2nd Half:** 2-5 40.0	**Game:** 45.5
FT	**1st Half:** 1-1 100.0	**2nd Half:** 9-12 75.0	**Game:** 76.9

MSU (7-4)	FG	3FG	FT	REB	F	TP	A	T	B	S	MIN
3 Cooks *	4-10	0-2	0-0	2-4-6	2	8	0	7	0	1	27
30 Jehle *	2-3	1-2	0-0	2-2-4	4	5	0	1	0	1	23
15 Knapp *	2-6	0-0	2-4	1-1-2	3	6	1	4	0	0	25
10 Laurie *	1-5	0-3	0-0	0-0-0	1	2	0	3	0	0	28
23 McFarland *	5-7	1-2	3-4	3-0-3	2	14	1	1	0	0	32
00 Fuehrmeyer	1-4	0-2	0-0	0-0-0	0	2	4	1	0	1	27
2 Creekmore	0-3	0-1	2-4	2-3-5	1	2	0	2	0	0	15
34 Weems	5-14	2-8	0-0	0-3-3	4	12	1	0	2	2	23
TEAM				7-2-9							
Totals	**20-52**	**4-20**	**7-12**	**17-15-32**	**17**	**51**	**7**	**19**	**2**	**5**	**200**

FG	**1st Half:** 11-28 39.3	**2nd Half:** 9-24 37.5	**Game:** 38.5
3-Pt. FG	**1st Half:** 1-10 10.0	**2nd Half:** 3-10 30.0	**Game:** 20.0
FT	**1st Half:** 1-3 33.3	**2nd Half:** 6-9 66.7	**Game:** 58.3

Score by Periods	1st	2nd	Total
Middle Tennessee	38	25	63
Missouri State	24	27	51

BOX SCORES

Game 13 — Super Pit (2,187)

MIDDLE TENNESSEE 89
NORTH TEXAS 80 (OT)

Dec. 31, 2008 - Denton, Texas

MT (8-5, 2-0)	FG	3FG	FT	REB	F	TP	A	T	B	S	MIN
04 O'Neil *	3-3	0-0	4-4	1-2-3	3	10	0	0	0	1	21
31 Yates *	10-13	3-4	2-2	2-2-4	5	25	0	0	1	0	37
05 Kanaskie *	5-14	2-6	7-9	0-7-7	3	19	3	2	0	1	43
11 Johnson *	1-8	0-0	4-6	2-4-6	4	6	5	4	1	0	40
23 Green *	2-7	0-1	6-13	1-4-5	0	10	0	1	0	3	35
01 Allen	2-4	0-0	2-2	1-2-3	1	6	0	0	0	0	17
21 Hair	2-4	0-0	2-4	1-1-2	3	6	2	0	1	0	12
24 Haddock	3-6	0-0	1-4	5-3-8	5	7	0	4	0	1	17
45 Hudson	0-0	0-0	0-0	0-2-2	1	0	0	1	0	0	3
TEAM				1-4-5							
Totals	**28-59**	**5-11**	**28-44**	**14-31-45**	**25**	**89**	**10**	**12**	**3**	**6**	**225**

FG	**1st Half:** 12-30 40.0	**2nd Half:** 12-24 50.0	**OT:** 4-5 80.0	**Game:** 47.5
3-Pt. FG	**1st Half:** 1-4 25.0	**2nd Half:** 3-5 60.0	**OT:** 1-2 50.0	**Game:** 45.5
FT	**1st Half:** 8-11 72.7	**2nd Half:** 12-21 57.1	**OT:** 8-12 66.7	**Game:** 63.6

UNT (8-5, 1-2)	FG	3FG	FT	REB	F	TP	A	T	B	S	MIN
21 Stewart *	2-7	0-0	2-2	5-2-7	5	6	1	1	1	1	22
25 Tramiel *	5-8	0-0	3-6	3-5-8	5	13	1	3	0	0	34
03 Dennis *	2-10	0-2	0-0	0-1-1	5	4	4	1	0	0	22
10 White *	2-8	0-3	2-2	1-4-5	2	6	2	2	0	0	37
14 Thompson *	6-11	3-4	4-7	1-3-4	2	19	1	0	0	1	23
01 Johnson	1-7	1-2	6-6	0-2-2	1	9	3	1	0	1	28
04 Odufuwa	0-1	0-0	2-3	0-1-1	2	2	1	0	0	0	11
05 McCoy	0-3	0-1	0-0	0-0-0	1	0	0	0	0	0	5
20 Mangrum	7-11	5-9	0-1	0-3-3	4	19	1	2	0	2	22
24 Hogans	1-1	0-0	0-2	2-0-2	5	2	1	1	1	1	17
34 Howerton	0-1	0-0	0-0	0-0-0	0	0	0	0	0	0	4
Totals	26-68	9-21	19-29	16-25-41	32	80	15	11	2	6	226

FG	**1st Half:** 10-31 32.3	**2nd Half:** 14-28 50.0	**OT:** 2-9 22.2	**Game:** 38.2
3-Pt. FG	**1st Half:** 3-6 50.0	**2nd Half:** 6-11 54.5	**OT:** 0-4 0.0	**Game:** 42.9
FT	**1st Half:** 11-16 68.8	**2nd Half:** 4-8 50.0	**OT:** 4-5 80.0	**Game:** 65.5

Score by Periods	1st	2nd	OT	Total
Middle Tennessee	33	39	17	89
North Texas	34	38	8	80

Game 14 — Mitchell Center (3,304)

MIDDLE TENNESSEE 82
SOUTH ALABAMA 67

Jan. 3, 2009 - Mobile, Ala.

MT (9-5, 3-0)	FG	3FG	FT	REB	F	TP	A	T	B	S	MIN
31 Yates *	8-13	0-1	1-2	2-3-5	5	17	0	2	0	0	30
04 O'Neil *	0-4	0-0	0-0	4-3-7	4	0	0	2	0	0	24
05 Kanaskie *	4-10	2-5	6-6	0-2-2	1	16	5	0	0	4	40
11 Johnson *	2-5	2-2	2-2	0-0-0	3	8	2	0	0	0	21
23 Green *	4-4	0-0	10-12	0-3-3	3	18	2	0	0	2	30
01 Allen	3-5	0-1	2-2	0-0-0	0	8	1	1	0	0	19
10 Williams	0-1	0-0	0-0	0-0-0	0	0	0	0	0	0	5
21 Hair	0-2	0-0	2-2	1-2-3	2	2	0	1	0	0	12
24 Haddock	5-9	0-0	3-3	2-5-7	5	13	0	1	0	0	19
TEAM				4-1-5							
Totals	**26-53**	**4-9**	**26-29**	**13-19-32**	**23**	**82**	**10**	**7**	**0**	**6**	**200**

FG	**1st Half:** 11-31 35.5	**2nd Half:** 15-22 68.2		**Game:** 49.1
3-Pt. FG	**1st Half:** 2-5 40.0	**2nd Half:** 2-4 50.0		**Game:** 44.4
FT	**1st Half:** 12-15 80.0	**2nd Half:** 14-14 100.0		**Game:** 89.7

USA (9-6, 2-2)	FG	3FG	FT	REB	F	TP	A	T	B	S	MIN
01 Coleman *	5-7	0-1	3-4	1-2-3	3	13	2	1	2	0	25
25 Douglas *	2-5	0-0	0-1	2-2-4	1	4	2	0	5	1	25
03 Tilford *	4-12	2-5	8-10	0-1-1	1	18	4	1	0	1	36
05 Watson *	0-3	0-1	0-0	0-1-1	1	0	0	0	0	1	16
31 Garner *	2-4	1-1	0-0	0-4-4	2	5	1	4	0	0	34
10 Sherrer	2-4	1-1	2-2	0-1-1	1	7	0	2	0	1	13
11 Ross	2-5	1-3	0-0	0-0-0	1	5	1	0	0	0	16
21 Davis	4-6	0-0	3-4	3-1-4	5	11	1	1	0	0	17
22 Ford	0-1	0-1	0-0	0-0-0	2	0	2	0	0	0	5
33 Tabet	1-3	0-0	2-5	3-2-5	2	4	1	0	3	0	13
TEAM				3-1-4							
Totals	**22-50**	**5-13**	**18-26**	**12-15-27**	**19**	**67**	**14**	**9**	**10**	**4**	**200**

FG	**1st Half:** 9-26 34.6	**2nd Half:** 13-24 54.2		**Game:** 44.0
3-Pt. FG	**1st Half:** 3-6 50.0	**2nd Half:** 2-7 28.6		**Game:** 38.5
FT	**1st Half:** 11-13 84.6	**2nd Half:** 7-13 53.8		**Game:** 69.2

Score by Periods	1st	2nd	Total
Middle Tennessee	36	46	82
South Alabama	32	35	67

Game 15 — Murphy Center (2,411)

FLORIDA ATLANTIC 57
MIDDLE TENNESSEE 59

Jan. 8, 2009 - Murfreesboro, Tenn.

FAU (4-12, 0-4)	FG	3FG	FT	REB	F	TP	A	T	B	S	MIN
01 Richardson *	4-7	1-2	1-2	0-1-1	2	10	1	2	1	0	37
05 Tucker *	2-6	0-1	0-0	2-2-4	3	4	5	3	0	0	35
12 Nwoji *	5-7	2-3	0-0	0-5-5	2	12	1	3	0	1	39
25 Graham III *	3-13	2-5	8-8	0-6-6	2	16	1	4	0	1	38
40 Royster *	2-2	0-0	3-3	2-2-4	5	7	0	0	3	0	14
03 Watson	1-2	0-0	0-0	0-2-2	2	2	0	0	1	0	15
32 Monroe	2-3	0-0	2-2	0-3-3	3	6	0	4	0	2	22
TEAM				1-1-2				1			
Totals	**19-40**	**5-11**	**14-15**	**5-22-27**	**19**	**57**	**8**	**17**	**5**	**4**	**200**

FG	**1st Half:** 9-21 42.9	**2nd Half:** 10-19 52.6	**Game:** 47.5
3-Pt. FG	**1st Half:** 3-6 50.0	**2nd Half:** 2-5 40.0	**Game:** 45.5
FT	**1st Half:** 5-6 83.3	**2nd Half:** 9-9 100.0	**Game:** 93.3

MT (10-5, 4-0)	FG	3FG	FT	REB	F	TP	A	T	B	S	MIN
04 O'Neil *	1-2	0-0	0-0	2-1-3	1	2	1	1	1	1	18
05 Kanaskie *	3-8	2-5	2-2	1-2-3	3	10	6	1	0	2	40
11 Johnson *	3-8	1-2	0-1	0-0-0	4	7	2	0	0	0	36
23 Green *	3-7	0-2	0-2	0-3-3	4	6	1	2	0	1	30
31 Yates *	8-17	0-3	4-5	5-3-8	1	20	0	3	0	1	39
01 Allen	0-2	0-1	0-0	0-0-0	0	0	0	0	0	0	4
10 Williams	0-1	0-0	2-2	0-1-1	1	2	0	0	0	0	6
21 Hair	0-0	0-0	0-0	0-0-0	0	0	0	0	0	0	5
24 Haddock	5-8	0-0	2-2	3-3-6	5	12	1	2	0	1	22
TEAM				0-3-3							
Totals	**23-53**	**3-13**	**10-14**	**11-16-27**	**19**	**59**	**11**	**9**	**1**	**6**	**200**

FG	**1st Half:** 8-26 30.8	**2nd Half:** 15-27 55.66	**Game:** 43.4
3-Pt. FG	**1st Half:** 0-5 0.0	**2nd Half:** 3-8 37.5	**Game:** 23.1
FT	**1st Half:** 6-6 100.0	**2nd Half:** 4-8 50.0	**Game:** 71.4

Score by Periods	1st	2nd	Total
Florida Atlantic	26	31	57
Middle Tennessee	22	37	59

Game 16 — Murphy Center (3,306)

FIU 63
MIDDLE TENNESSEE 68

Jan. 10, 2009 - Murfreesboro, Tenn.

FIU (6-12, 1-4)	FG	3FG	FT	REB	F	TP	A	T	B	S	MIN
01 Asprilla *	11-16	0-0	6-8	1-9-10	3	28	0	4	0	0	35
02 Galindo *	7-14	3-8	2-4	2-2-4	4	19	1	3	0	0	34
15 Gacesa *	1-3	0-0	0-0	1-6-7	1	2	0	1	0	1	18
23 Taylor *	0-4	0-2	1-2	0-1-1	4	1	1	0	0	1	36
34 Dominguez *	2-4	2-4	0-0	0-3-3	4	6	4	2	0	0	37
03 Russell	1-3	0-1	1-2	0-3-3	4	3	3	2	0	0	16
12 Witter	0-0	0-0	0-0	0-0-0	1	0	0	0	0	0	1
21 Essola	0-1	0-0	0-0	0-1-1	1	0	1	0	0	0	5
31 Bright	2-4	0-1	0-1	1-0-1	2	4	1	0	0	1	18
Totals	**24-49**	**5-16**	**10-17**	**5-25-30**	**24**	**63**	**11**	**12**	**0**	**3**	**200**

FG	**1st Half:** 9-23 39.1	**2nd Half:** 15-26 57.7	**Game:** 49.0
3-Pt. FG	**1st Half:** 1-5 20.0	**2nd Half:** 4-11 36.4	**Game:** 31.3
FT	**1st Half:** 3-7 42.9	**2nd Half:** 7-10 70.0	**Game:** 58.8

MT (11-5, 5-0)	FG	3FG	FT	REB	F	TP	A	T	B	S	MIN
04 O'Neil *	1-1	0-0	2-4	1-3-4	3	4	3	1	0	0	27
05 Kanaskie *	2-10	2-8	3-4	0-5-5	2	9	7	0	0	2	36
11 Johnson *	4-12	2-3	5-8	2-5-7	2	15	3	2	0	1	34
23 Green *	5-7	1-3	3-4	0-6-6	3	14	1	1	1	1	36
31 Yates *	4-4	0-0	0-2	0-3-3	5	8	0	1	1	1	20
01 Allen	0-2	0-1	0-0	0-0-0	1	0	0	1	0	0	9
10 Williams	0-2	0-1	0-0	1-0-1	0	0	0	0	0	0	3
21 Hair	1-2	0-0	2-3	0-3-3	1	4	0	0	1	0	12
24 Haddock	5-8	0-0	4-4	1-0-1	3	14	0	2	0	1	23
Totals	**22-48**	**5-16**	**19-29**	**6-25-31**	**20**	**68**	**14**	**8**	**3**	**6**	**200**

FG	**1st Half:** 13-28 46.4	**2nd Half:** 9-20 45.0	**Game:** 45.8
3-Pt. FG	**1st Half:** 2-8 25.0	**2nd Half:** 3-8 37.5	**Game:** 31.3
FT	**1st Half:** 5-7 71.4	**2nd Half:** 14-22 63.6	**Game:** 65.5

Score by Periods	1st	2nd	Total
FIU	22	41	63
Middle Tennessee	33	35	68

BOX SCORES

Game 17 — Diddle Arena (5,142)

MIDDLE TENNESSEE 61
WKU 63

Jan. 15, 2009 - Bowling Green, Ky.

MT (11-6, 5-1)	FG	3FG	FT	REB	F	TP	A	T	B	S	MIN
04 O'Neil *	3-6	0-0	0-0	2-1-3	1	6	0	1	0	0	30
23 Green *	4-9	0-2	2-3	1-5-6	2	10	3	0	0	2	38
31 Yates *	6-15	0-1	2-3	0-4-4	3	14	0	2	0	0	37
05 Kanaskie *	3-7	2-6	3-3	0-3-3	3	11	2	5	0	2	37
11 Johnson *	4-8	3-6	0-0	0-4-4	2	11	4	2	0	0	40-
01 Allen	0-1	0-0	0-0	0-0-0	0	0	0	0	0	0	2
10 Williams	0-0	0-0	0-0	0-0-0	0	0	0	0	0	0	2
24 Haddock	4-9	1-1	0-2	2-1-3	5	9	0	3	0	0	13
50 Jones	0-0	0-0	0-0	0-0-0	1	0	0	0	0	0	1
TEAM				0-5-5							
Totals	**24-55**	**6-16**	**7-11**	**10-18-28**	**17**	**61**	**9**	**13**	**0**	**4**	**200**

FG	**1st Half:** 10-28 35.7	**2nd Half:** 14-27 51.9	**Game:** 43.6
3-Pt. FG	**1st Half:** 3-10 30.0	**2nd Half:** 3-6 50.0	**Game:** 37.5
FT	**1st Half:** 1-2 50.0	**2nd Half:** 6-9 66.7	**Game:** 63.6

WKU (11-6, 5-1)	FG	3FG	FT	REB	F	TP	A	T	B	S	MIN
11 Cvoro *	0-3	0-0	0-0	0-1-1	0	0	0	0	1	0	13
30 Pettigrew *	3-10	0-3	2-2	3-1-4	4	8	2	3	1	0	22
40 Evans *	0-3	0-0	5-6	4-6-10	3	5	0	1	2	0	22
04 Slaughter *	6-11	3-6	1-2	0-3-3	0	16	2	2	0	0	38
20 Mendez-Valdez *	5-11	3-7	1-2	2-0-2	0	14	2	2	0	3	38
01 Kerusch	5-7	1-1	4-4	2-8-10	1	15	0	1	0	2	23
02 Sally	2-4	1-3	0-0	0-2-2	0	5	4	3	0	0	24
31 Aguilar	0-0	0-0	0-0	0-1-1	1	0	0	0	0	0	6
35 Magley	0-0	0-0	0-0	0-0-0	3	0	0	3	0	0	6
41 Maresca	0-0	0-0	0-0	0-1-1	2	0	0	1	0	0	8
TEAM				0-1-1							
Totals	**21-49**	**8-20**	**13-16**	**11-24-35**	**14**	**63**	**10**	**16**	**4**	**5**	**200**

FG	**1st Half:** 10-20 50.0	**2nd Half:** 11-29 37.9	**Game:** 42.9
3-Pt. FG	**1st Half:** 6-10 60.0	**2nd Half:** 2-10 20.0	**Game:** 40.0
FT	**1st Half:** 6-8 75.0	**2nd Half:** 7-8 87.5	**Game:** 81.3

Score by Periods	1st	2nd	Total
Middle Tennessee	24	37	61
WKU	32	31	63

Game 18 — Jack Stephens Center (4,814)

MIDDLE TENNESSEE 65
UALR 70

Jan. 17, 2009 - Little Rock, Ark.

MT (11-7, 5-2)	FG	3FG	FT	REB	F	TP	A	T	B	S	MIN
04 O'Neil *	2-4	1-1	2-3	2-0-2	1	7	0	1	0	0	21
24 Haddock *	4-12	0-2	1-1	4-3-7	5	9	1	1	0	0	29
31 Yates *	7-12	1-2	2-2	2-3-5	5	17	0	5	1	0	32
05 Kanaskie *	3-9	3-7	5-6	0-5-5	2	14	4	3	0	0	36
11 Johnson *	4-7	0-1	0-0	1-2-3	5	8	5	1	0	0	28
01 Allen	2-6	1-2	0-0	1-3-4	0	5	0	0	0	0	14
10 Williams	0-1	0-1	0-0	0-1-1	0	0	0	0	0	0	4
21 Hair	0-1	0-0	0-0	0-0-0	1	0	1	0	0	0	6
23 Green	1-6	1-3	2-2	2-3-5	3	5	1	0	0	0	29
50 Jones	0-0	0-0	0-0	0-0-0	0	0	0	0	0	0	1
Totals	**23-58**	**7-19**	**12-14**	**13-21-34**	**22**	**65**	**12**	**11**	**1**	**0**	**200**

FG	**1st Half:** 10-29 34.5	**2nd Half:** 13-29 44.8	**Game:** 39.7
3-Pt. FG	**1st Half:** 2-6 33.3	**2nd Half:** 5-13 38.5	**Game:** 36.8
FT	**1st Half:** 6-6 100.0	**2nd Half:** 6-8 75.0	**Game:** 85.7

UALR (13-5, 6-1)	FG	3FG	FT	REB	F	TP	A	T	B	S	MIN
00 Edwards *	4-9	0-3	7-8	0-6-6	2	15	1	1	1	1	33
21 Fowler *	1-5	0-1	6-7	1-5-6	2	8	0	2	0	1	32
24 Burton *	1-2	0-0	0-0	0-0-0	0	2	0	0	0	0	6
03 Moore,*	4-10	2-5	9-10	1-1-2	3	19	5	1	0	1	34
11 Foster *	0-0	0-0	2-2	0-0-0	0	2	1	2	0	0	9
05 Jackson	2-2	0-0	1-2	1-4-5	2	5	0	0	1	0	27
12 Jackson	1-1	0-0	0-0	0-1-1	0	2	0	0	0	1	7
15 Patterson	5-7	0-0	4-5	0-3-3	3	14	3	1	1	0	25
20 Mouzy	1-4	1-3	0-0	0-1-1	0	3	2	2	0	0	20
33 Bails	0-0	0-0	0-0	1-0-1	2	0	0	0	0	0	7
Totals	**19-40**	**3-12**	**29-34**	**4-23-27**	**14**	**70**	**12**	**9**	**3**	**4**	**200**

FG	**1st Half:** 13-23 56.5	**2nd Half:** 6-17 35.3	**Game:** 47.5
3-Pt. FG	**1st Half:** 3-6 50.0	**2nd Half:** 0-6 0.0	**Game:** 25.0
FT	**1st Half:** 4-6 66.7	**2nd Half:** 25-28 89.3	**Game:** 85.3

Score by Periods	1st	2nd	Total
Middle Tennessee	28	37	65
UALR	33	37	70

Game 19 — Murphy Center (3,178)

ARKANSAS STATE 57
MIDDLE TENNESSEE 60

Jan. 22, 2009 - Murfreesboro, Tenn.

ASU (12-7, 4-4)	FG	3FG	FT	REB	F	TP	A	T	B	S	MIN
11 Morgan *	4-5	0-0	2-4	2-7-9	2	10	3	3	1	0	36
22 Koggu *	1-2	0-0	0-1	0-1-1	1	2	0	4	0	1	31
23 Boone *	7-13	3-6	1-2	0-5-5	1	18	1	2	0	4	37
32 McKinney *	3-4	0-0	0-0	1-0-1	1	6	0	2	1	0	14
34 Keaton *	2-3	0-1	0-0	0-2-2	0	4	1	2	0	2	16
03 Bryant	2-6	0-3	0-0	0-1-1	3	4	2	2	0	0	10
05 Thomas	0-2	0-0	0-0	0-0-0	2	0	0	0	0	0	12
20 Handy	3-5	0-0	2-5	1-1-2	1	8	2	0	0	0	18
24 Chia-Kur	1-2	0-0	0-0	0-1-1	1	2	0	1	0	0	9
33 Lance	1-4	1-2	0-1	2-4-6	3	3	1	0	0	1	17
Totals	**24-46**	**4-12**	**5-13**	**6-23-29**	**15**	**57**	**10**	**17**	**2**	**8**	**200**

FG	**1st Half:** 10-23 43.5	**2nd Half:** 14-23 60.9	**Game:** 52.2
3-Pt. FG	**1st Half:** 1-5 20.0	**2nd Half:** 3-7 42.9	**Game:** 33.3
FT	**1st Half:** 1-4 25.0	**2nd Half:** 4-9 44.4	**Game:** 38.5

MT (12-7, 6-2)	FG	3FG	FT	REB	F	TP	A	T	B	S	MIN
05 Kanaskie *	4-7	1-3	0-1	0-1-1	0	9	3	0	0	0	38
11 Johnson *	4-8	0-2	2-5	2-6-8	3	10	6	5	0	2	36
23 Green *	0-3	0-1	0-0	2-0-2	2	0	0	0	0	0	25
24 Haddock *	8-19	1-1	0-1	4-8-12	3	17	1	4	1	2	29
31 Yates *	8-16	2-4	0-1	1-2-3	2	18	0	1	0	3	39
01 Allen	0-0	0-0	0-0	0-1-1	0	0	0	0	0	0	2
04 O'Neil	0-1	0-0	0-0	2-0-2	1	0	0	1	0	0	9
10 Williams	2-5	0-1	0-0	0-0-0	0	4	1	0	0	1	17
21 Hair	1-1	0-0	0-0	0-0-0	2	2	0	1	0	0	5
Totals	**27-60**	**4-12**	**2-8**	**15-21-36**	**13**	**60**	**11**	**12**	**1**	**8**	**200**

FG	**1st Half:** 14-31 45.2	**2nd Half:** 13-29 44.8	**Game:** 45.0
3-Pt. FG	**1st Half:** 2-7 28.6	**2nd Half:** 2-5 40.0	**Game:** 33.3
FT	**1st Half:** 0-0 0.0	**2nd Half:** 2-8 25.0	**Game:** 25.0

Score by Periods	1st	2nd	Total
Arkansas State	22	35	57
Middle Tennessee	30	30	60

Game 20 — Lakefront Arena (1,019)

MIDDLE TENNESSEE 65
NEW ORLEANS 69

Jan. 24, 2009 - New Orleans, La.

MT (12-8, 6-3)	FG	3FG	FT	REB	F	TP	A	T	B	S	MIN
24 Haddock *	2-5	0-1	3-4	0-3-3	4	7	2	1	0	0	24
31 Yates *	11-20	0-4	0-0	3-2-5	3	22	0	3	0	1	32
05 Kanaskie *	1-7	1-7	4-4	1-2-3	2	7	3	0	0	0	34
11 Johnson *	4-11	2-4	0-0	1-2-3	4	10	2	2	0	1	28
23 Green *	4-8	0-1	3-5	3-0-3	5	11	1	2	0	0	33
01 Allen	2-4	0-1	0-0	2-2-4	1	4	0	1	0	0	14
04 O'Neil	0-0	0-0	1-4	1-0-1	2	1	0	0	0	1	17
10 Williams	1-2	0-1	0-0	0-1-1	0	2	0	0	0	0	8
21 Hair	0-1	0-0	0-0	0-0-0	1	0	0	0	0	0	4
50 Jones	0-0	0-0	1-2	0-2-2	1	1	0	1	0	0	6
Totals	**25-58**	**3-19**	**12-19**	**15-15-30**	**23**	**65**	**8**	**10**	**0**	**3**	**200**

FG	**1st Half:** 13-25 52.0	**2nd Half:** 12-33 36.4	**Game:** 43.1
3-Pt. FG	**1st Half:** 1-6 16.7	**2nd Half:** 2-13 15.4	**Game:** 15.8
FT	**1st Half:** 5-8 62.5	**2nd Half:** 7-11 63.6	**Game:** 63.2

UNO (9-11, 4-5)	FG	3FG	FT	REB	F	TP	A	T	B	S	MIN
00 Dykes *	8-14	0-1	3-7	2-2-4	0	19	3	5	1	1	33
04 Mpondo *	0-1	0-0	0-0	2-3-5	2	0	0	0	0	0	25
13 Tyrna *	2-4	0-0	1-2	1-0-1	4	5	1	2	0	0	21
10 Archie *	3-7	2-4	3-4	1-5-6	2	11	4	1	0	0	38
23 Worley *	7-12	1-2	4-5	0-4-4	0	19	1	3	0	0	36
05 Damachoua	3-5	1-2	1-2	0-3-3	0	8	2	1	0	0	13
22 Burroughs	2-2	0-0	0-2	1-3-4	4	4	0	0	0	0	27
34 Ikeakor	1-1	0-0	1-2	0-0-0	4	3	0	1	0	0	7
Totals	**26-46**	**4-9**	**13-24**	**8-21-29**	**16**	**69**	**11**	**13**	**1**	**1**	**200**

FG	**1st Half:** 15-25 60.0	**2nd Half:** 11-21 52.4	**Game:** 56.5
3-Pt. FG	**1st Half:** 3-6 50.0	**2nd Half:** 1-3 33.3	**Game:** 44.4
FT	**1st Half:** 4-7 57.1	**2nd Half:** 9-17 52.9	**Game:** 54.2

Score by Periods	1st	2nd	Total
Middle Tennessee	32	33	65
New Orleans	37	32	69

BOX SCORES

Game 21 — Murphy Center (3,103)

LOUISIANA 76
MIDDLE TENNESSEE 83

Jan. 29, 2009 - Murfreesboro, Tenn.

UL (7-13, 4-5)	FG	3FG	FT	REB	F	TP	A	T	B	S	MIN
01 Johnson *	0-0	0-0	0-0	1-0-1	2	0	0	4	0	0	6
22 Bureau *	3-8	3-6	2-2	1-1-2	4	11	0	1	0	0	29
33 Gradnigo *	3-11	1-4	2-2	3-0-3	0	9	0	3	0	1	24
42 Wallace *	6-6	0-0	3-4	3-3-6	4	15	0	1	0	2	22
55 McCoy *	4-7	1-1	5-5	3-2-5	4	14	2	2	0	1	28
02 Daigle	3-10	1-6	0-0	0-5-5	2	7	4	2	0	0	19
03 Roberson	2-7	1-3	3-4	0-2-2	4	8	1	1	4	3	23
11 Bloom	0-1	0-1	0-0	0-0-0	0	0	1	0	0	0	7
12 Lago	0-0	0-0	0-0	0-0-0	1	0	0	1	0	0	4
23 Gary	2-3	0-0	0-0	2-7-9	1	4	0	1	1	0	22
41 Barr	4-6	0-0	0-0	0-0-0	5	8	0	2	1	0	16
Totals	**27-59**	**7-21**	**15-17**	**13-20-33**	**27**	**76**	**8**	**18**	**6**	**7**	**200**

FG	**1st Half:** 13-27 48.1	**2nd Half:** 14-32 43.8	**Game:** 45.8
3-Pt. FG	**1st Half:** 1-6 16.7	**2nd Half:** 6-15 40.0	**Game:** 33.3
FT	**1st Half:** 3-3 100.0	**2nd Half:** 15-17 85.7	**Game:** 88.2

MT (13-8, 7-3)	FG	3FG	FT	REB	F	TP	A	T	B	S	MIN
04 O'Neil *	6-9	2-2	0-0	5-3-8	3	14	0	0	0	0	32
05 Kanaskie*	3-5	2-4	10-10	0-1-1	3	18	3	4	0	1	28
11 Johnson *	3-7	0-1	3-8	1-7-8	3	9	4	3	0	3	36
23 Green *	4-9	1-3	5-6	0-1-1	2	14	3	2	0	3	35
31 Yates *	3-8	0-1	5-8	0-4-4	4	11	0	0	0	0	23
01 Allen	0-1	0-1	0-0	0-1-1	0	0	0	0	0	0	2
10 Williams	0-2	0-2	2-2	0-0-0	0	2	0	0	0	0	11
21 Hair	0-2	0-1	0-0	1-1-2	1	0	0	0	1	0	7
24 Haddock	6-8	1-2	2-2	1-2-3	2	15	3	1	0	0	21
50 Jones	0-1	0-0	0-0	1-0-1	0	0	0	0	0	0	5
Totals	**25-52**	**6-17**	**27-36**	**9-21-30**	**18**	**83**	**13**	**10**	**1**	**7**	**200**

FG	**1st Half:** 13-29 44.8	**2nd Half:** 12-23 52.2	**Game:** 48.1
3-Pt. FG	**1st Half:** 4-11 36.4	**2nd Half:** 2-6 33.3	**Game:** 35.3
FT	**1st Half:** 3-4 75.0	**2nd Half:** 24-32 75.0	**Game:** 75.0

Score by Periods	1st	2nd	Total
Louisiana	30	46	76
Middle Tennessee	33	50	83

Game 22 — Murphy Center (3,103)

LOUISIANA-MONROE 54
MIDDLE TENNESSEE 77

Jan. 31, 2009 - Murfreesboro, Tenn.

ULM (7-14, 3-7)	FG	3FG	FT	REB	F	TP	A	T	B	S	MIN
03 Turner *	3-6	0-0	1-3	0-1-1	3	7	1	3	0	1	22
12 Averette *	2-5	0-1	0-0	0-1-1	0	4	2	3	0	0	23
22 Gilbert *	3-5	3-3	2-4	2-1-3	4	11	0	4	0	0	28
23 Thomas *	2-9	1-5	4-4	1-3-4	3	9	0	4	2	0	29
24 Hill *	1-3	0-2	1-2	0-2-2	1	3	1	2	0	0	27
05 Forbes	2-5	1-3	2-4	0-3-3	3	7	0	3	0	2	21
10 Williams	0-3	0-1	0-0	1-2-3	0	0	1	1	0	1	15
11 Lassiter	1-2	0-0	2-2	0-0-0	1	4	0	0	0	0	5
20 Nweke	2-5	0-0	0-0	1-1-2	3	4	0	2	0	0	2
32 Hampton	2-3	0-0	1-3	2-4-6	1	5	0	0	0	0	10
Totals	**18-46**	**5-15**	**13-22**	**9-22-31**	**19**	**54**	**5**	**22**	**2**	**4**	**200**

FG	**1st Half:** 10-23 43.5	**2nd Half:** 8-23 34.8	**Game:** 39.1
3-Pt. FG	**1st Half:** 4-9 44.4	**2nd Half:** 1-6 16.7	**Game:** 33.3
FT	**1st Half:** 4-7 57.1	**2nd Half:** 9-15 60.0	**Game:** 59.1

MT (14-8, 8-3)	FG	3FG	FT	REB	F	TP	A	T	B	S	MIN
04 O'Neil *	2-6	0-1	0-0	2-1-3	2	4	2	1	0	2	24
05 Kanaskie *	4-7	3-6	4-4	1-5-6	1	15	3	2	0	1	27
11 Johnson *	3-6	1-2	2-2	1-3-4	4	9	4	0	0	2	28
23 Green *	7-11	0-1	1-1	2-9-11	1	15	5	3	0	3	35
31 Yates *	5-8	0-0	4-4	0-1-1	4	14	0	1	2	0	15
00 Hopson	0-1	0-1	0-0	0-0-0	0	0	1	0	0	0	2
01 Allen	0-3	0-0	0-0	0-1-1	1	0	0	0	0	1	8
10 Williams	1-7	0-2	0-0	2-0-2	2	2	0	1	0	0	15
21 Hair	2-2	0-0	0-1	1-2-3	0	4	0	1	1	0	8
24 Haddock	1-6	0-1	3-4	1-3-4	2	5	2	2	0	1	22
34 Yarbrough	1-1	0-0	1-2	1-1-2	1	3	1	1	0	0	4
44 Anuna	1-2	0-0	0-0	0-0-0	0	2	0	0	0	0	2
50 Jones	2-4	0-0	0-0	2-0-2	1	4	0	1	1	0	10
Totals	**29-64**	**4-14**	**15-18**	**15-26-41**	**19**	**77**	**18**	**13**	**4**	**10**	**200**

FG	**1st Half:** 19-31 61.3	**2nd Half:** 10-33 30.3	**Game:** 45.3
3-Pt. FG	**1st Half:** 3-6 50.0	**2nd Half:** 1-8 12.5	**Game:** 28.6
FT	**1st Half:** 7-7 100.0	**2nd Half:** 8-11 72.7	**Game:** 83.3

Score by Periods	1st	2nd	Total
Louisiana-Monroe	28	26	54
Middle Tennessee	48	29	77

Game 23 — Magness Arena (1,087)

MIDDLE TENNESSEE 51
DENVER 63

Feb. 5, 2009 - Denver, Colo.

MT (14-9, 8-4)	FG	3FG	FT	REB	F	TP	A	T	B	S	MIN
23 Green *	2-4	0-0	5-10	2-1-3	2	9	2	3	1	1	30
31 Yates *	5-9	0-1	2-4	3-2-5	2	12	0	2	1	0	29
04 O'Neil *	0-1	0-0	1-2	1-1-2	3	1	1	1	0	0	20
05 Kanaskie *	3-7	2-5	1-1	0-1-1	3	9	3	3	0	0	37
11 Johnson *	3-6	1-2	3-4	0-0-0	4	10	0	4	0	0	27
00 Hopson	0-0	0-0	0-0	0-1-1	0	0	0	0	0	0	2
01 Allen	0-3	0-0	0-0	1-0-1	0	0	0	0	0	0	7
10 Williams	0-2	0-0	0-0	0-1-1	1	0	1	2	0	0	11
21 Hair	0-0	0-0	1-2	0-0-0	0	1	0	0	2	1	9
24 Haddock	1-4	0-0	3-4	0-6-6	1	5	5	0	0	1	20
34 Yarbrough	1-1	0-0	0-0	0-0-0	3	2	0	0	0	0	5
50 Jones	1-1	0-0	0-0	0-0-0	0	2	0	0	0	0	3
Totals	**16-38**	**3-8**	**16-27**	**8-14-22**	**19**	**51**	**12**	**15**	**4**	**3**	**200**

FG	**1st Half:** 7-21 33.3	**2nd Half:** 9-17 52.9	**Game:** 42.1
3-Pt. FG	**1st Half:** 1-4 25.0	**2nd Half:** 2-4 50.0	**Game:** 37.5
FT	**1st Half:** 8-13 61.5	**2nd Half:** 8-14 57.1	**Game:** 59.3

DU (10-12, 5-6)	FG	3FG	FT	REB	F	TP	A	T	B	S	MIN
10 Lewis *	1-3	0-1	0-0	0-3-3	4	2	1	4	0	0	18
12 Coughlin *	4-6	0-2	0-0	0-3-3	1	8	3	0	3	3	23
05 Stafford *	4-6	2-4	4-6	0-1-1	3	14	1	2	0	3	35
11 Lewis *	3-7	2-3	2-2	1-0-1	3	10	1	0	0	2	24
24 Rohnert *	7-12	0-0	3-5	0-5-5	2	17	2	3	0	0	38
15 Hallam	1-1	0-0	0-0	0-2-2	2	2	2	0	2	2	24
23 Chen	3-5	0-1	0-0	3-2-5	3	6	2	0	0	0	21
33 Hooper	1-2	1-2	1-2	0-1-1	4	4	1	2	0	1	17
Totals	**24-42**	**5-13**	**10-15**	**6-18-24**	**22**	**63**	**13**	**13**	**5**	**11**	**200**

FG	**1st Half:** 13-21 61.9	**2nd Half:** 11-21 52.4	**Game:** 57.1
3-Pt. FG	**1st Half:** 3-7 42.9	**2nd Half:** 2-6 33.3	**Game:** 38.5
FT	**1st Half:** 6-10 60.0	**2nd Half:** 4-5 80.0	**Game:** 66.7

Score by Periods	1st	2nd	Total
Middle Tennessee	23	28	51
Denver	35	28	63

Game 24 — Sharp Gym (963)

MIDDLE TENNESSEE 89
HOUSTON BAPTIST 77

Feb. 7, 2009 - Houston, Texas

MT (15-9)	FG	3FG	FT	REB	F	TP	A	T	B	S	MIN
24 Haddock *	2-4	0-0	0-0	0-3-3	4	4	1	3	0	0	11
31 Yates *	13-18	0-2	6-6	3-2-5	1	32	0	2	0	0	37
05 Kanaskie *	3-9	2-7	2-2	0-4-4	3	10	2	1	0	0	33
11 Johnson *	4-9	0-0	5-6	0-2-2	2	13	5	4	0	5	38
23 Green *	6-11	3-5	7-9	4-4-8	2	22	2	2	0	1	35
01 Allen	0-1	0-0	0-0	0-1-1	0	0	0	1	0	0	2
04 O'Neil	2-6	0-0	4-4	1-5-6	4	8	1	0	0	1	29
10 Williams	0-0	0-0	0-0	0-1-1	1	0	2	0	0	1	10
21 Hair	0-0	0-0	0-0	0-0-0	2	0	0	0	0	0	4
50 Jones	0-0	0-0	0-0	0-0-0	1	0	0	0	0	0	1
Totals	**30-58**	**5-14**	**24-27**	**9-24-33**	**20**	**89**	**13**	**14**	**0**	**8**	**200**

FG	**1st Half:** 16-33 48.5	**2nd Half:** 14-25 56.0	**Game:** 51.7
3-Pt. FG	**1st Half:** 2-6 33.3	**2nd Half:** 3-8 37.5	**Game:** 35.7
FT	**1st Half:** 7-7 100.0	**2nd Half:** 17-20 85.0	**Game:** 88.9

HBU (3-21)	FG	3FG	FT	REB	F	TP	A	T	B	S	MIN
21 Watt *	7-10	2-4	4-6	1-8-9	5	20	1	4	0	1	30
44 Willis *	3-8	0-0	0-0	0-2-2	4	6	0	0	0	0	20
11 Wilson *	0-3	0-1	0-1	0-1-1	0	0	2	0	0	0	29
12 Sauls *	4-11	1-2	6-6	2-1-3	3	15	1	3	0	1	38
23 Puzyk *	3-9	2-6	5-5	1-0-1	1	13	2	1	0	1	34
03 Morriss	3-5	0-2	7-7	0-2-2	4	13	2	2	0	3	17
10 Atang	1-1	0-0	0-0	0-1-1	0	2	0	0	0	1	8
13 Hinnenkamp	0-0	0-0	0-0	0-0-0	0	0	0	0	0	0	0+
25 Sanders	0-0	0-0	0-0	0-0-0	0	0	0	0	0	0	0+
32 Havard	0-0	0-0	2-2	0-1-1	1	2	0	0	0	0	5
45 Flaherty	2-3	0-0	2-2	1-2-3	4	6	1	4	0	0	19
Totals	**23-50**	**5-15**	**26-29**	**6-21-27**	**22**	**77**	**9**	**14**	**0**	**7**	**200**

FG	**1st Half:** 12-28 42.9	**2nd Half:** 11-22 50.0	**Game:** 46.0
3-Pt. FG	**1st Half:** 5-9 55.6	**2nd Half:** 0-6 0.0	**Game:** 33.3
FT	**1st Half:** 9-11 81.8	**2nd Half:** 17-18 94.4	**Game:** 89.7

Score by Periods	1st	2nd	Total
Middle Tennessee	41	48	89
Houston Baptist	38	39	77

BOX SCORES

Game 25 ***Trojan Arena (2,735)***

MIDDLE TENNESSEE 64

TROY 70

Feb. 12, 2009 - Troy, Ala.

MT (15-10, 8-5)	FG	3FG	FT	REB	F	TP	A	T	B	S	MIN
31 Yates *	7-11	0-0	4-4	2-4-6	3	18	1	3	1	0	35
04 O'Neil *	2-3	1-2	0-0	1-2-3	0	5	1	1	0	0	24
05 Kanaskie *	1-4	1-3	0-0	0-4-4	3	3	1	3	0	0	26
11 Johnson *	0-7	0-5	0-0	0-2-2	5	0	3	2	0	2	29
23 Green *	1-8	0-4	0-2	2-2-4	4	2	2	2	0	1	19
01 Allen	1-3	0-2	1-2	0-1-1	1	3	0	0	0	0	4
10 Williams	4-6	1-2	3-5	2-1-3	4	12	1	4	0	2	25
21 Hair	1-2	0-0	0-0	0-0-0	2	2	0	0	1	0	8
24 Haddock	6-11	1-2	6-9	6-6-12	2	19	4	3	0	1	30
Totals	**23-55**	**4-20**	**14-22**	**14-24-38**	**24**	**64**	**13**	**18**	**2**	**6**	**200**

FG	**1st Half:** 12-21 57.1	**2nd Half:** 11-34 32.4	**Game:** 41.8
3-Pt. FG	**1st Half:** 3-7 42.9	**2nd Half:** 1-13 7.7	**Game:** 20.0
FT	**1st Half:** 3-7 42.9	**2nd Half:** 11-15 73.3	**Game:** 63.6

TROY (16-10, 11-3)	FG	3FG	FT	REB	F	TP	A	T	B	S	MIN
13 Jervis *	2-6	0-0	0-0	0-1-1	2	4	0	1	3	1	18
20 Jones *	1-3	0-1	0-0	0-0-0	1	2	2	0	0	0	19
14 Hazzard *	4-9	3-6	10-12	1-1-2	2	21	3	4	0	1	38
24 Vogler *	2-6	1-3	4-7	0-2-2	4	9	2	2	1	4	29
33 Delk *	4-7	2-3	2-4	1-8-9	1	12	3	2	0	3	37
01 Williams	1-1	0-0	0-0	0-2-2	2	2	2	1	0	0	11
02 Telfair	1-4	0-0	5-6	1-1-2	3	7	0	2	1	1	22
03 Ware	3-5	3-3	4-5	1-5-6	4	13	0	1	0	1	22
15 Lee	0-1	0-1	0-0	0-0-0	0	0	0	0	0	0	4
Totals	**18-42**	**9-17**	**25-34**	**4-22-26**	**19**	**70**	**12**	**13**	**5**	**11**	**200**

FG	**1st Half:** 8-25 32.0	**2nd Half:** 10-17 58.8	**Game:** 42.9
3-Pt. FG	**1st Half:** 3-9 33.3	**2nd Half:** 6-8 75.0	**Game:** 52.9
FT	**1st Half:** 6-7 85.7	**2nd Half:** 19-27 70.4	**Game:** 73.5

Score by Periods	1st	2nd	Total
Middle Tennessee	30	34	64
Troy	25	45	70



ERIC ALLEN

1

CAREER HIGHS

Points	12, vs. Trevecca (11/14/08)
Rebounds	5, vs. Houston Baptist (11/16/08)
FG Made	5, vs. Trevecca (11/14/08)
FG Attempted	11, vs. Trevecca (11/14/08)
3-Pt. FG Made	2, vs. Trevecca (11/14/08)
3-Pt. FG Attempted	7, vs. Trevecca (11/14/08)
FT Made	2, 3X (last 01/03/09)
FT Attempted	2, 5X (last 02/12/09)
Assists	3, 2X (last 12/11/08)
Steals	4, vs. Trevecca (11/14/08)
Blocks	0
Minutes	19, vs. Houston Baptist (11/16/08)

MISCELLANEOUS	CAREER
Double Figure Scoring Games	1
Double Figure Rebound Games	0
Double-Doubles	0
Games led MT Scoring	0
Games led MT Rebounding	0
Games with 20-plus points	0

GETTING TO KNOW ERIC

Hidden talents
I'm good at ping pong
One thing about you most people don't know
I enjoy reading, watching the news
Reason you decided to attend Middle Tennessee
Family-oriented, coaching staff
What is it that makes Coach Davis successful
Hard worker, great leader
Title of book about my life would be
If Tomorrow Comes
My motto is
No struggle, no progress
Favorite NBA team
Lakers
Favorite NBA player
Kobe Bryant
Favorite food
Steak
Person who influences my life most
My parents
My advice to youth
Hard work pays off, remain positive
Sport other than basketball I would play at MT
Golf

2008-09 Game-by-Game

	DATE	GS	MIN	FG	3FG	FT	O-D-T	PF	A	TO	BLK	S	PTS
TREVECCA	11/14/08		24	5-11	2-7	0-2	0-2-2	2	3	0	0	4	12
HOU BAPT.	11/16/08		19	3-8	1-4	1-2	2-3-5	0	1	3	0	2	8
TENNESSEE	11/21/08		3	0-1	0-1	0-0	0-0-0	1	0	1	0	0	0
at Vanderbilt	11/24/08		10	1-4	1-4	0-0	0-1-1	3	0	0	0	0	3
SIU-E	12/07/08		21	2-8	0-3	2-2	2-0-2	0	1	1	0	0	6
TROY	12/11/08		16	2-5	0-3	0-0	0-0-0	2	3	0	0	0	4
UT-MARTIN	12/15/08		2	0-1	0-0	0-0	0-0-0	0	0	1	0	0	0
vs UC-Irvine	12/20/08		14	0-5	0-2	0-0	1-0-1	0	0	1	0	1	0
vs Norfolk St.	12/21/08		14	1-4	0-2	0-0	0-1-1	0	2	1	0	0	2
at Missouri St.	12/22/08		15	4-9	1-4	0-0	2-2-4	2	0	2	0	1	9
at North Texas	12/31/08		17	2-4	0-0	2-2	1-2-3	1	0	0	0	0	6
at S. Alabama	01/03/09		19	3-5	0-1	2-2	0-0-0	0	1	1	0	0	8
Fla. Atlantic	01/08/09		4	0-2	0-1	0-0	0-0-0	0	0	0	0	0	0
FIU	01/10/09		9	0-2	0-1	0-0	0-0-0	1	0	1	0	0	0
at WKU	01/15/09		2	0-1	0-0	0-0	0-0-0	0	0	0	0	0	0
at UALR	01/17/09		14	2-6	1-2	0-0	1-3-4	0	0	0	0	0	5
ARKANSAS ST.	01/22/09		2	0-0	0-0	0-0	0-1-1	0	0	0	0	0	0
at New Orleans	01/24/09		14	2-4	0-1	0-0	2-2-4	1	0	1	0	0	4
LOUISIANA	01/29/09		2	0-1	0-1	0-0	0-1-1	0	0	0	0	0	0
ULM	01/31/09		8	0-3	0-0	0-0	0-1-1	1	0	0	0	1	0
at Denver	02/05/09		7	0-3	0-0	0-0	1-0-1	0	0	0	0	0	0
at Hou. Bapt.	02/07/09		2	0-1	0-0	0-0	0-1-1	0	0	1	0	0	0
at Troy	02/12/09		4	1-3	0-2	1-2	0-1-1	1	0	0	0	0	3
Totals		**0**	**242**	**28-91**	**6-39**	**8-12**	**12-21-33**	**15**	**11**	**14**	**0**	**9**	**70**

Enjoyed strong debut with 12 points, three assists, four steals and no turnovers in 24 minutes against Trevecca ... Played season-high 24 minutes vs. Trevecca ... Tied season high with three assists vs. Troy ... Enjoyed best all-around game vs. Missouri State with nine points on 4-of-9 field goals to go with four rebounds in 15 minutes of action.

Year	GP-GS	Min	Avg	FG-A	Pct	3FG-A	Pct	FT-A	Pct	Off-Def-Tot	Avg	PF-FO	A	TO	Blk	Stl	Pts	Avg
2008-09	23-0	242	10.5	28-91	.308	6-39	.154	8-12	.667	12-21-33	1.4	15-0	11	14	0	9	70	3.0

CALVIN O'NEIL

4

2008-09 Game-by-Game

	DATE	GS	MIN	FG	3FG	FT	O-D-T	PF	A	TO	BLK	S	PTS
TREVECCA	11/14/08	*	20	4-7	0-0	2-3	1-3-4	3	4	1	0	1	10
HOU. BAPTIST	11/16/08	*	22	4-6	0-0	2-4	5-2-7	3	0	0	0	2	10
TENNESSEE	11/21/08	*	19	0-0	0-0	1-3	0-0-0	1	1	1	0	0	1
at Vanderbilt	11/24/08		25	1-5	0-0	6-6	0-1-1	3	0	0	1	1	8
HOUSTON	12/02/08	*	23	1-3	0-0	3-4	4-2-6	3	0	0	1	0	5
SIU-E	12/07/08		23	2-6	0-0	1-3	4-5-9	0	1	0	0	3	5
TROY	12/11/08		18	0-2	0-1	2-2	1-1-2	0	0	0	0	0	2
UT-MARTIN	12/15/08		12	1-2	0-0	2-4	2-1-3	2	1	2	0	3	4
at Belmont	12/17/08		20	2-3	0-0	0-1	0-3-3	2	1	0	0	1	4
vs UC-Irvine	12/20/08	*	26	0-2	0-0	6-6	0-1-1	4	0	1	1	2	6
vs Norfolk St.	12/21/08	*	28	1-2	0-0	4-4	2-1-3	0	0	1	0	2	6
at Missouri St.	12/22/08	*	31	2-2	1-1	2-2	1-2-3	2	0	1	0	3	7
at North Texas	12/31/08	*	21	3-3	0-0	4-4	1-2-3	3	0	0	0	1	10
at S. Alabama	01/03/09	*	24	0-4	0-0	0-0	4-3-7	4	0	2	0	0	0
Fla. Atlantic	01/08/09	*	18	1-2	0-0	0-0	2-1-3	1	1	1	1	1	2
FIU	01/10/09	*	27	1-1	0-0	2-4	1-3-4	3	3	1	0	0	4
at WKU	01/15/09	*	30	3-6	0-0	0-0	2-1-3	1	0	1	0	0	6
at UALR	01/17/09	*	21	2-4	1-1	2-3	2-0-2	1	0	1	0	0	7
ARKANSAS ST.	01/22/09		9	0-1	0-0	0-0	2-0-2	1	0	1	0	0	0
at New Orleans	01/24/09		17	0-0	0-0	1-4	1-0-1	2	0	0	0	1	1
LOUISIANA	01/29/09	*	32	6-9	2-2	0-0	5-3-8	3	0	0	0	0	14
ULM	01/31/09	*	24	2-6	0-1	0-0	2-1-3	2	2	1	0	2	4
at Denver	02/05/09	*	20	0-1	0-0	1-2	1-1-2	3	1	1	0	0	1
at Hou. Bapt.	02/07/09		29	2-6	0-0	4-4	1-5-6	4	1	0	0	1	8
at Troy	02/12/09	*	24	2-3	1-2	0-0	1-2-3	0	1	1	0	0	5
Totals		**17**	**563**	**40-86**	**5-8**	**45-63**	**45-44-89**	**51**	**17**	**17**	**4**	**24**	**130**

CAREER HIGHS

Points	21, at Troy (02/28/07)
Field Goals	6, 4X (last 01/29/09)
FG Attempts	11, at Troy (02/28/07)
3-Point Field Goals	2, 3X (last 01/29/09)
3-Point FG Attempts	5, vs. Troy (01/6/07)
Free Throws	8, at Troy (02/28/07)
FT Attempts	8, at Troy (02/28/07)
Rebounds	9, vs. SIU-E (12/07/08)
Assists	6, 2X (last 02/4/06)
Steals	3, 5X (last 12/22/08)
Blocks	1, 10X (last 01/08/09)
Minutes	40, at New Orleans (1/13/07)

MISCELLANEOUS	CAREER
Double Figure Scoring Games	14
Double Figure Rebound Games	0
Double-Doubles	0
Games led MT Scoring	3
Games led MT Rebounding	8
Games with 20-plus points	0

GETTING TO KNOW CALVIN

Hidden talents
Tap dancer

Reason you decided to attend Middle Tennessee
Family atmosphere

What is it that makes Coach Davis successful
Desire for the game

Title of book about my life would be
L.E.G.O.

My motto is
No work, no glory

Most rewarding thing about playing basketball at Middle Tennessee
The experience, traveling, meeting people

Favorite NBA player
Dwayne Wade, Chris Paul

Favorite food
Chinese food

Favorite class
Anatomy (Dr. Butler)

Person who influences my life most
Father, grandmother

Enjoyed strong return to the court after suffering a season-ending knee injury in the 2007-08 opener ... Earned starts in first two games back and reached double figures in both games with 10 in each contest. Has earned starts in 16 games overall ... Turned in best game of season in win vs. Louisiana-Lafayette with season highs in points (14), field goals made (6), minutes (32) and his eight rebounds were one off his season high ... Turned in season highs for minutes in consecutive games on consecutive nights vs. Norfolk State (28) and Missouri State (31) in the final two games of the Basketball Travelers Tip-Off Tournament. Played second-most minutes of season with 30 at WKU (01/15/09) ... **Tied season high with 10 points at North Texas, scoring all 10 in final 2:44 of regulation and overtime to spark comeback win ... The Blue Raiders are 12-2 when O'Neil scores double figures**, including 4-0 this season. The only games Middle Tennessee didn't win with O'Neil in double figures was at Tennessee (11 in 2006) and vs. San Jose State when he scored 10 prior to being injured ... Collected career-high nine rebounds vs. SIU-Edwardsville ... Contributed four assists vs.Trevecca and two steals vs. Houston Baptist ... Played then season-high 25 minutes at Vanderbilt ... Was 6-of-6 from free-throw line at Vanderbilt ... Tied career high with three steals vs. SIU-Edwardsville and matched that with three more vs. UT-Martin ... Was 10-of-10 from free-throw line in games vs. UC-Irvine (6-of-6) and Norfolk State (4-of-4) at the Basketball Travelers Tip-Off Tournament .... Tied career high with three steals vs. Missouri State ... Led team in rebounding for eighth time of career with eight against Louisiana-Lafayette (01/29/09).

Year	GP-GS	Min	Avg	FG-A	Pct	3FG-A	Pct	FT-A	Pct	Off-Def-Tot	Avg	PF-FO	A	TO	Blk	Stl	Pts	Avg
2005-06	21-1	217	10.3	15-50	.300	3-13	.231	11-18	.611	11-23-34	1.6	17-0	11	14	1	13	44	2.1
2006-07	32-23	913	28.5	77-187	.412	10-41	.244	47-62	.758	19-77-96	3.0	70-3	55	50	5	19	211	6.6
2007-08	1-1	16	16.0	2-4	.500	0-0	.000	6-8	.750	4-0-4	4.0	2-0	0	0	0	1	10	10.0
2008-09	25-17	563	22.5	40-86	.465	5-8	.625	45-63	.714	45-44-89	3.6	51-0	17	17	4	24	130	5.2
TOTAL	**79-42**	**1709**	**21.6**	**134-327**	**.410**	**18-62**	**.290**	**109-151**	**.722**	**79-144-223**	**2.8**	**140-3**	**83**	**81**	**10**	**57**	**395**	**5.0**

KEVIN KANASKIE

5

CAREER HIGHS

Points	26, at Troy (2/22/07)
Rebounds	9, at South Alabama (3/10/08)
FG Made	10, at Troy (2/22/07)
FG Attempted	20, at Troy (2/22/07)
3-Pt. FG Made	5, 2X (last 3/9/08)
3-Pt. FG Attempted	11, 3X (last 2/14/08)
FT Made	12, at Florida Atlantic (2/23/08)
FT Attempted	13, vs. Belmont (12/12/07)
Assists	13, vs. UL-Lafayette (1/27/07)
Steals	4, 4X (last 01/03/09)
Blocks	1, 5X (last 12/22/08)
Minutes	44, vs. South Alabama (3/4/07)

MISCELLANEOUS	CAREER
Double Figure Scoring Games	55
Double Figure Rebound Games	0
Double-Doubles	4
Games led MT Scoring	23
Games led MT Rebounding	15
Games with 20-plus points	6

GETTING TO KNOW KEVIN

One thing about you most people don't know
Have a dog named Kia

Reason you decided to attend Middle Tennessee
Coaching staff, wanted to win

What is it that makes Coach Davis successful
Work ethic

Title of book about my life would be
One Day at a Time

My motto is
Hard work pays off

Favorite NBA team
76ers

Favorite NBA player
Kyle Korver

Favorite food
Steak

Favorite class
Sports Psychology

Person who influences my life most
Family

My advice to youth
Follow your dreams

2008-09 Game-by-Game

	DATE	GS	MIN	FG	3FG	FT	O-D-T	PF	A	TO	BLK	S	PTS
TREVECCA	11/14/08	*	29	7-8	6-6	2-4	1-5-6	1	11	1	0	0	22
HOU. BAPTIST	11/16/08	*	35	2-11	1-8	4-4	1-6-7	1	9	2	0	1	9
TENNESSEE	11/21/08	*	37	4-11	2-6	1-3	1-5-6	0	6	0	0	2	11
at Vanderbilt	11/24/08	*	38	1-7	1-6	3-5	1-3-4	1	2	0	0	2	6
HOUSTON	12/02/08	*	40	2-9	1-5	4-4	1-4-5	1	4	2	0	0	9
SIU-E	12/07/08	*	27	2-8	1-6	0-0	0-6-6	2	5	2	0	0	5
TROY	12/11/08	*	32	4-9	3-7	0-0	0-4-4	0	7	2	0	2	11
UT-MARTIN	12/15/08	*	39	5-16	1-10	5-5	0-0-0	3	4	3	0	2	16
at Belmont	12/17/08	*	34	5-8	5-8	0-0	0-1-1	3	4	2	0	2	15
vs UC-Irvine	12/20/08	*	40	2-9	1-7	0-0	0-3-3	4	1	1	0	1	5
vs Norfolk St.	12/21/08	*	33	3-8	2-6	3-3	0-8-8	3	5	1	0	2	11
at Missouri St.	12/22/08	*	39	3-6	0-1	0-0	1-5-6	2	4	3	1	0	6
at North Texas	12/31/08	*	43	5-14	2-6	7-9	0-7-7	3	3	2	0	1	19
at S. Alabama	01/03/09	*	40	4-10	2-5	6-6	0-2-2	1	5	0	0	4	16
Fla. Atlantic	01/08/09	*	40	3-8	2-5	2-2	1-2-3	3	6	1	0	2	10
FIU	01/10/09	*	36	2-10	2-8	3-4	0-5-5	2	7	0	0	2	9
at WKU	01/15/09	*	37	3-7	2-6	3-3	0-3-3	3	2	5	0	2	11
at UALR	01/17/09	*	36	3-9	3-7	5-6	0-5-5	2	4	3	0	0	14
ARKANSAS ST.	01/22/09	*	38	4-7	1-3	0-1	0-1-1	0	3	0	0	0	9
at New Orleans	01/24/09	*	34	1-7	1-7	4-4	1-2-3	2	3	0	0	0	7
LOUISIANA	01/29/09	*	28	3-5	2-4	10-10	0-1-1	3	3	4	0	1	18
ULM	01/31/09	*	27	4-7	3-6	4-4	1-5-6	1	3	2	0	1	15
at Denver	02/05/09	*	37	3-7	2-5	1-1	0-1-1	3	3	3	0	0	9
at Hou. Bapt.	02/07/09	*	33	3-9	2-7	2-2	0-4-4	3	2	1	0	0	10
at Troy	02/12/09	*	26	1-4	1-3	0-0	0-4-4	3	1	3	0	0	3
Totals		**25**	**878**	**79-214**	**49-148**	**69-80**	**9-92-101**	**50**	**107**	**43**	**1**	**27**	**276**

Father, Kurt, is associate head coach at Penn State ... Preseason All-SBC selection ... Named SBC's "Best Playmaker" by Lindy's ... Became all-time assists leader at Middle Tennessee with three vs. ULM, giving him 466 to surpass Gerald Harris' mark of 463 that had stood since 1990 ... ... Connected on two 3-pointers against Louisiana to surpass Tommy Gunn (185) for second on the career 3-point field goals made list with 186 and currently has 194 ...First all-time for career starts (98) and is tied for third for most games played in a career (117) entering North Texas game ... With 15 points against Louisiana-Monroe, he passed Ty Baynham (1,127) for 19th on the all-time scoring list at Middle Tennessee and now has 1,149 ... Fifth all-time for free-throw percentage (.810), seventh all-time for steals (123) ... Only player in school history with 1,000-plus points, 150-plus 3-pointers, and 100-plus steals ... Perfect 10-of-10 from the free-throw line in win against Louisiana-Lafayette and has connected on 21 straight ... Ranks 17th nationally in assist/turnover ratio (2.65), 100th nationally in assists per game (4.4), and 30th for free-throw percentage (.863) ... Notched 55th career double figure scoring game with 10 vs. Houston Baptist (02/07/09) ... Turned in solid all-around game in win at South Alabama with 16 points, five assists, no turnovers and tied career-high with four steals in 40 minutes ... Led team in scoring for 23rd time of career with 15 vs. Louisiana-Monroe ... Career 32.6 minutes per game average is fourth all-time at Middle Tennessee and 3,815 minutes are first all-time ... Tied former great Duane Washington for most career double-figure assist games (4) with 11 vs. Trevecca (11/14/08) ... The 11 assists vs. Trevecca tied for 13th most in a single game ... Posted eight assists and no turnovers in consecutive games vs. Tennessee and Vanderbilt ... Tied single-game school record for 3-point field goal percentage (1.000), going 6-for-6 against Trevecca. The six 3-pointers tied for ninth most in a game at Middle Tennessee ... Registered fourth career double double (22 points, 11 assists) vs. Trevecca ... Played season-high 43 minutes in OT win at North Texas and has played 40 or more minutes five times this season (Houston, UC-Irvine, North Texas, South Alabama, Florida Atlantic).

Year	GP-GS	Min	Avg	FG-A	Pct	3FG-A	Pct	FT-A	Pct	Off-Def-Tot	Avg	PF-FO	A	TO	Blk	Stl	Pts	Avg
2005-06	28-11	618	22.1	27-84	.321	17-52	.327	39-45	.867	9-55-64	2.3	37-0	74	36	0	26	110	3.9
2006-07	32-32	1184	37.0	114-308	.370	67-186	.360	95-123	.772	13-107-120	3.8	92-2	185	96	4	31	390	12.2
2007-08	32-30	1135	35.5	98-260	.377	61-163	.374	116-146	.795	13-116-129	4.0	73-2	106	84	0	39	373	11.7
2008-09	25-25	878	35.1	79-214	.369	49-148	.331	69-80	.863	9-92-101	4.0	50-0	107	43	1	27	276	11.0
TOTAL	**117-98**	**3815**	**32.6**	**318-866**	**.367**	**194-549**	**.353**	**319-394**	**.810**	**44-370-414**	**3.5**	**252-4**	**472**	**259**	**5**	**123**	**1149**	**9.8**



DEMARIO WILLIAMS

10

2008-09 Game-by-Game

	DATE	GS	MIN	FG	3FG	FT	O-D-T	PF	A	TO	BLK	S	PTS
TREVECCA	11/14/08		14	3-5	1-2	0-0	0-1-1	0	5	2	0	0	7
HOU. BAPTIST	11/16/08		13	2-3	0-1	2-4	0-2-2	0	1	2	0	1	6
TENNESSEE	11/21/08		1	0-0	0-0	0-0	0-0-0	1	0	0	0	0	0
HOUSTON	12/02/08		18	2-4	1-2	0-0	1-2-3	2	0	2	0	1	5
SIU-E	12/07/08	*	22	1-8	0-1	0-0	2-2-4	1	2	2	0	4	2
TROY	12/11/08		13	3-5	1-3	0-0	0-3-3	1	1	1	0	0	7
UT-MARTIN	12/15/08		2	0-1	0-0	0-0	0-0-0	0	0	0	0	0	0
at Belmont	12/17/08		6	0-1	0-0	0-0	0-2-2	0	1	0	0	0	0
vs UC-Irvine	12/20/08		1	0-0	0-0	0-0	0-0-0	2	0	1	0	0	0
vs Norfolk St.	12/21/08		2	0-0	0-0	0-0	0-1-1	2	1	1	0	0	0
at S. Alabama	01/03/09		5	0-1	0-0	0-0	0-0-0	0	0	0	0	0	0
Fla. Atlantic	01/08/09		6	0-1	0-0	2-2	0-1-1	1	0	0	0	0	2
FIU	01/10/09		3	0-2	0-1	0-0	1-0-1	0	0	0	0	0	0
at WKU	01/15/09		2	0-0	0-0	0-0	0-0-0	0	0	0	0	0	0
at UALR	01/17/09		4	0-1	0-1	0-0	0-1-1	0	0	0	0	0	0
ARKANSAS ST.	01/22/09		17	2-5	0-1	0-0	0-0-0	0	1	0	0	1	4
at New Orleans	01/24/09		8	1-2	0-1	0-0	0-1-1	0	0	0	0	0	2
LOUISIANA	01/29/09		11	0-2	0-2	2-2	0-0-0	0	0	0	0	0	2
ULM	01/31/09		15	1-7	0-2	0-0	2-0-2	2	0	1	0	0	2
at Denver	02/05/09		11	0-2	0-0	0-0	0-1-1	1	1	2	0	0	0
at Hou. Bapt.	02/07/09		10	0-0	0-0	0-0	0-1-1	1	2	0	0	1	0
at Troy	02/12/09		25	4-6	1-2	3-5	2-1-3	4	1	4	0	2	12
Totals		**1**	**209**	**19-56**	**4-19**	**9-13**	**8-19-27**	**18**	**16**	**18**	**0**	**10**	**51**

CAREER HIGHS

Points	12, at Troy (02/12/09)
Rebounds	4, vs. SIU-E (12/07/08)
FG Made	4, at Troy (02/12/09)
FG Attempted	8, vs. SIU-E (12/07/08)
3-Pt. FG Made	1, 4X (last 02/12/09)
3-Pt. FG Attempted	3, vs. Troy (12/11/08)
FT Made	3, at Troy (02/12/09)
FT Attempted	5, at Troy (02/12/09)
Assists	5, vs. Trevecca (11/14/08)
Steals	4, vs. SIU-E (12/07/08)
Blocks	0
Minutes	25, at Troy (02/12/09)

MISCELLANEOUS	CAREER
Double Figure Scoring Games	1
Double Figure Rebound Games	0
Double-Doubles	0
Games led MT Scoring	0
Games led MT Rebounding	0
Games with 20-plus points	0

GETTING TO KNOW DEMARIO

Hidden talents
Bowling
One thing about you most people don't know
Orginally from Georgia
Reason you decided to attend Middle Tennessee
Good program, close to my family
What is it that makes Coach Davis successful
Passion
Title of book about my life would be
Should Have, Could Have, But Didn't
My motto is
Take nothing for granted
Favorite NBA team
Lakers
Favorite NBA player
Magic Johnson, Kobe Bryant
Favorite food
Ribs
Person who influences my life most
My brother and mother
My advice to youth
Always do your best
Sport other than basketball I would play at MT
Football
Athlete I imitated as a youngster
Magic Johnson

Three-time Mr. Basketball Finalist in Tennessee played 14 minutes in his Middle Tennessee debut ... Scored seven points off the bench and dished out five assists with just two turnovers in his first college action vs. Trevecca ... Enjoyed a breakout game at Troy (02/12/09), establishing career highs for points (12), field goals made (4), free throws made (3), and minutes (25). The 12 points at Troy represented his first career double figure scoring game as a Blue Raider ... Dished five assists vs. Trevecca ... Logged double-digit minutes in first two college games ... Earned first career start vs. SIU-Edwardsville and responded with best game to date to help lead team to win ... Swiped career-high four steals vs. SIU-Edwardsville, while also pulling a career-best four rebounds ... Tied thenseason high with seven points vs. Troy (12/11/09), also tying season high for field goals made (3) ... Saw extensive action off bench in 60-57 SBC win vs. Arkansas State, playing 17 minutes, scoring four points, dishing out an assist, no turnovers and providing a defensive spark.

Year	GP-GS	Min	Avg	FG-A	Pct	3FG-A	Pct	FT-A	Pct	Off-Def-Tot	Avg	PF-FO	A	TO	Blk	Stl	Pts	Avg
2008-09	22-1	209	9.5	19-56	.339	4-19	.211	9-13	.692	8-19-27	1.2	18-0	16	18	0	10	51	2.3

NIGEL JOHNSON

11

CAREER HIGHS

Points	22, at Arkansas State (2/4/08)
Rebounds	12, vs. Troy (3/9/08)
FG Made	7, at Arkansas State (2/4/08)
FG Attempted	16, 2 X (last 2/4/08)
3-Pt. FG Made	4, vs. Troy (3/1/08)
3-Pt. FG Attempted	7, 4X (last 3/1/08)
FT Made	12, at South Ala. (3/10/08)
FT Attempted	13, at South Ala. (3/10/08)
Assists	7, 3X (last 12/22/08)
Steals	5, 2X (last 02/07/09)
Blocks	2, 2X (last 3/5/08)
Minutes	40, 4X (last 01/15/09)

MISCELLANEOUS

	CAREER
Double Figure Scoring Games	28
Double Figure Rebound Games	2
Double-Doubles	0
Games led MT Scoring	1
Games led MT Rebounding	7
Games with 20-plus points	1

GETTING TO KNOW NIGEL

Hidden talents
Music, dancing

One thing about you most people don't know
I was born in Albuquerque, New Mexico

Reason you decided to attend Middle Tennessee
Good fit for me

What is it that makes Coach Davis successful
Dedication

Title of book about my life would be
Along Comes Change

My motto is
Be loyal, trustworthy

Favorite NBA team
Lakers

Favorite NBA player
Kobe Bryant

Favorite food
Mac & cheese

Person who influences my life most
Family

My advice to youth
Stay humble, keep your head up through hard times

2008-09 Game-by-Game

	DATE	GS	MIN	FG	3FG	FT	O-D-T	PF	A	TO	BLK	S	PTS
TREVECCA	11/14/08	*	24	2-4	0-0	0-0	0-1-1	2	5	0	0	3	4
HOU BAPTIST	11/16/08	*	20	6-8	1-2	4-4	0-4-4	4	2	4	0	0	17
TENNESSEE	11/21/08	*	39	4-10	1-2	4-4	1-3-4	5	6	2	0	1	13
at Vanderbilt	11/24/08	*	32	4-8	2-4	2-2	0-5-5	1	4	1	1	1	12
TROY	12/11/08	*	23	2-6	1-3	2-2	1-7-8	2	4	1	0	0	7
UT-MARTIN	12/15/08	*	25	1-2	1-2	0-0	1-2-3	2	2	4	1	0	3
at Belmont	12/17/08		19	0-3	0-2	1-3	0-1-1	2	2	4	1	0	1
vs UC-Irvine	12/20/08	*	26	1-2	0-1	2-2	1-3-4	4	4	3	0	1	4
vs Norfolk St.	12/21/08	*	33	2-5	1-2	0-2	0-5-5	1	6	2	0	1	5
at Missouri St.	12/22/08	*	29	1-4	1-3	3-4	0-3-3	1	7	2	0	1	6
at North Texas	12/31/08	*	40	1-8	0-0	4-6	2-4-6	4	5	4	1	0	6
at S. Alabama	01/03/09	*	21	2-5	2-2	2-2	0-0-0	3	2	0	0	0	8
Fla. Atlantic	01/08/09	*	36	3-8	1-2	0-1	0-0-0	4	2	0	0	0	7
FIU	01/10/09	*	34	4-12	2-3	5-8	2-5-7	2	3	2	0	1	15
at WKU	01/15/09	*	40	4-8	3-6	0-0	0-4-4	2	4	2	0	0	11
at UALR	01/17/09	*	28	4-7	0-1	0-0	1-2-3	5	5	1	0	0	8
ARKANSAS ST.	01/22/09	*	36	4-8	0-2	2-5	2-6-8	3	6	5	0	2	10
at New Orleans	01/24/09	*	28	4-11	2-4	0-0	1-2-3	4	2	2	0	1	10
LOUISIANA	01/29/09	*	36	3-7	0-1	3-8	1-7-8	3	4	3	0	3	9
ULM	01/31/09	*	28	3-6	1-2	2-2	1-3-4	4	4	0	0	2	9
at Denver	02/05/09	*	27	3-6	1-2	3-4	0-0-0	4	0	4	0	0	10
at Hou. Bapt.	02/07/09	*	38	4-9	0-0	5-6	0-2-2	2	5	4	0	5	13
at Troy	02/12/09	*	29	0-7	0-5	0-0	0-2-2	5	3	2	0	2	0
Totals		**22**	**691**	**62-154**	**20-51**	**44-65**	**14-71-85**	**69**	**87**	**52**	**4**	**24**	**188**

Seventh among SBC leaders in assists (3.82) and eighth in assist/turnover ratio (1.68) ... Reached 500 career points vs. Vanderbilt ... Surpassed 600-point mark with nine against Louisiana-Lafayette and has 642 entering North Texas game (02/12/09) ... Reached 200 career assists with six against Tennessee and topped 250 career assists against New Orleans. Currently has 274 helpers, which is 10th on the all-time list at Middle Tennessee ... Led team in scoring for first time of career with 15 vs. FIU (01/10/09) and also led team in rebounding (seven) for sixth time of career vs. FIU. The 15 points vs. FIU were the second-highest scoring output of the season ... Produced fifth highest-scoring game of season with 11 against WKU (01/15/09) ... Connected on season-high three 3-pointers at WKU, which was one off career high ... Tied for game high rebounding honors with eight against Louisiana-Lafayette, tying his season high ... Returned to lineup vs. Troy (12/11/08) for first time after missing consecutive games with knee injury suffered vs. Vanderbilt and responded with season high eight rebounds, seven points and four assists in 23 minutes to help lead Middle Tennessee to a win in SBC opener ... Tied career high with seven assists in win vs. Missouri State in title game of Basketball Travelers Tip-Off Tournament and totaled 17 assists in three tournament wins ... Added game-high five assists and six rebounds in 40 minutes vs. North Texas ... Scored double figures in three straight games to start season and collected 22nd career double figure scoring game with 12 vs. Vanderbilt ... Totaled 10 assists against three turnovers in consecutive games vs. Tennessee and Vanderbilt ... Tied for team lead with six assists against two turnovers against Tennessee .... Collected second straight double-figure scoring game with 13 vs. Tennessee ... Poured in season-high 17 points on 6-of-8 shooting vs. Houston Baptist ... Pulled four rebounds vs. Houston Baptist ... Dished out five assists vs. Trevecca ... Swiped three steals vs. Trevecca ... Tied career high of five steals against Houston Baptist (02/07/09).

Year	GP-GS	Min	Avg	FG-A	Pct	3FG-A	Pct	FT-A	Pct	Off-Def-Tot	Avg	PF-FO	A	TO	Blk	Stl	Pts	Avg
2006-07	32-19	877	27.4	67-199	.337	29-94	.309	56-67	.836	8-88-96	3.0	88-5	77	75	2	32	219	6.8
2007-08	32-32	958	29.9	79-190	.416	31-75	.413	46-63	.730	21-106-127	4.0	105-7	110	75	6	32	235	7.3
2008-09	23-22	691	30.0	62-154	.403	20-51	.392	44-65	.677	14-71-85	3.7	69-3	87	52	4	24	188	8.2
TOTAL	**87-73**	**2526**	**29.0**	**208-543**	**.383**	**80-220**	**.364**	**146-195**	**.749**	**43-265-308**	**3.5**	**262-15**	**274**	**202**	**12**	**88**	**642**	**7.4**

DINO HAIR

21

CAREER HIGHS

Points	11, at Denver (2/21/07)
Rebounds	8, vs. N. Orleans (1/19/08)
FG Made	4, 3X (last 3/11/08)
FG Attempted	7, 5X (last 1/27/08)
3-Pt. FG Made	2, at Troy (last 2/22/07)
3-Pt. FG Attempted	3, 2X (last 2/23/08)
FT Made	7, at Denver (2/21/08)
FT Attempted	8, at Denver (2/21/08)
Assists	3, vs. Memphis (12/15/07)
Steals	2, vs. SIU-E (12/07/08)
Blocks	2, 3X (last 02/05/09)
Minutes	28, vs. Memphis (12/15/07)

MISCELLANEOUS

	CAREER
Double Figure Scoring Games	3
Double Figure Rebound Games	0
Double-Doubles	0
Games led MT Scoring	1
Games led MT Rebounding	2
Games with 20-plus points	0

GETTING TO KNOW DINO

Hidden talents
Drawing, cooking

One thing about you most people don't know
I love cartoons

Reason you decided to attend Middle Tennessee
Type of people here; the atmosphere

What is it that makes Coach Davis successful
Works hard to help his players reach their goals

Title of book about my life would be
From Rags to Riches

My motto is
Live every day like it's your last

Favorite NBA team
Boston Celtics

Favorite NBA player
Kevin Garnett

Favorite food
Fried chicken

Person who influences my life most
My auntie

My advice to youth
Take advantage of your opportunities

2008-09 Game-by-Game

	DATE	GS	MIN	FG	3FG	FT	O-D-T	PF	A	TO	BLK	S	PTS
TREVECCA	11/14/08		3	1-1	0-0	0-0	1-0-1	0	0	1	1	0	2
HOU. BAPTIST	11/16/08		7	2-3	0-0	0-0	1-1-2	4	0	0	0	0	4
TENNESSEE	11/21/08		6	2-3	0-0	0-0	0-0-0	1	0	0	0	0	4
at Vanderbilt	11/24/08		9	0-0	0-0	2-4	0-0-0	3	0	0	0	1	2
HOUSTON	12/02/08		5	0-0	0-0	0-0	0-0-0	1	0	1	0	0	0
SIU-E	12/07/08		11	0-1	0-1	0-0	2-1-3	4	0	1	1	2	0
TROY	12/11/08		9	3-3	0-0	0-0	1-0-1	1	1	0	0	0	6
UT-MARTIN	12/15/08		4	0-0	0-0	0-0	0-0-0	1	0	0	0	0	0
at Belmont	12/17/08		4	1-2	0-0	0-0	0-0-0	0	0	1	0	0	2
vs UC-Irvine	12/20/08		3	0-0	0-0	0-0	0-0-0	0	1	1	1	1	0
vs Norfolk St.	12/21/08		12	2-3	0-0	1-3	1-3-4	2	0	1	0	0	5
at Missouri St.	12/22/08		8	0-0	0-0	0-0	0-1-1	1	0	1	0	0	0
at North Texas	12/31/08		12	2-4	0-0	2-4	1-1-2	3	2	0	1	0	6
at S. Alabama	01/03/09		12	0-2	0-0	2-2	1-2-3	2	0	1	0	0	2
Florida Atlantic	01/08/09		5	0-0	0-0	0-0	0-0-0	0	0	0	0	0	0
FIU	01/10/09		12	1-2	0-0	2-3	0-3-3	1	0	0	1	0	4
at UALR	01/17/09		6	0-1	0-0	0-0	0-0-0	1	1	0	0	0	0
ARKANSAS ST.	01/22/09		5	1-1	0-0	0-0	0-0-0	2	0	1	0	0	2
at New Orleans	01/24/09		4	0-1	0-0	0-0	0-0-0	1	0	0	0	0	0
LOUISIANA	01/29/09		7	0-2	0-1	0-0	1-1-2	1	0	0	1	0	0
ULM	01/31/09		8	2-2	0-0	0-1	1-2-3	0	0	1	1	0	4
at Denver	02/05/09		9	0-0	0-0	1-2	0-0-0	0	0	0	2	1	1
at Hou. Bapt.	02/07/09		4	0-0	0-0	0-0	0-0-0	2	0	0	0	0	0
at Troy	02/12/09		8	1-2	0-0	0-0	0-0-0	2	0	0	1	0	2
Totals		**0**	**173**	**18-33**	**0-2**	**10-19**	**10-15-25**	**33**	**5**	**10**	**10**	**5**	**46**

Has appeared in 82 career games, earning seven starts ... Providing quality minutes as team is 5-0 when he plays 10 minutes or more this season ... Enjoyed season highs for points (6), free throws made (2), attempted (4), assists (2) and minutes (12) at North Texas ... Played nine minutes vs. Vanderbilt and followed that with 11 minutes vs. SIU-Edwardsville ... Scored six points on 3-of-3 shooting vs. Troy ... Collected career-high two steals vs. SIU-Edwardsville ... Came off the bench to score four points on 2-of-3 shooting against Tennessee ... Scored four points and collected two rebounds vs. Houston Baptist ... Turned in quality minutes in each of three games in Basketball Travelers Tip-Off Tournament ... Logged season-high 12 minutes in win vs. Norfolk State and provided five points on 2-of-3 shooting to go with season-high four rebounds.

Year	GP-GS	Min	Avg	FG-A	Pct	3FG-A	Pct	FT-A	Pct	Off-Def-Tot	Avg	PF-FO	A	TO	Blk	Stl	Pts	Avg
2006-07	26-1	140	5.4	18-41	.439	3-7	.429	10-16	.625	8-16-24	0.9	35-0	3	9	4	3	49	1.9
2007-08	32-6	489	15.3	39-98	.398	3-20	.150	40-52	.769	22-45-67	2.1	76-3	19	40	13	10	121	3.8
2008-09	24-0	173	7.2	18-33	.545	0-2	.000	10-19	.526	10-15-25	1.0	33-0	5	10	10	5	46	1.9
TOTAL	**82-7**	**802**	**9.8**	**75-172**	**.436**	**6-29**	**.207**	**60-87**	**.690**	**40-76-116**	**1.4**	**144-3**	**27**	**59**	**27**	**18**	**216**	**2.6**

DEMETRIUS GREEN

23

CAREER HIGHS

Points	24, at Austin Peay (12/29/07)
Rebounds	11, vs. ULM (01/31/09)
FG Made	10, vs. North Texas (1/27/08)
FG Attempted	17, at S. Alabama (3/10/08)
3-Pt. FG Made	4, vs. Austin Peay (12/29/07)
3-Pt. FG Attempted	5, 4X (last 02/07/09)
FT Made	10, 2X (last 01/03/09)
FT Attempted	13, vs. Austin Peay (12/29/07)
Assists	5, 2X (last 01/31/09)
Steals	5, vs. North Texas (1/27/08)
Blocks	2, vs. Denver (1/5/08)
Minutes	43, 2 times (last 2/4/08)

MISCELLANEOUS	CAREER
Double Figure Scoring Games	41
Double Figure Rebound Games	1
Double-Doubles	1
Games led MT Scoring	12
Games led MT Rebounding	8
Games with 20-plus points	6

GETTING TO KNOW DEMETRIUS

One thing about you most people don't know
I can cook

Reason you decided to attend Middle Tennessee
Close to home, good program

What is it that makes Coach Davis successful
Will to win

Title of book about my life would be
My Life

My motto is
Beat the guy in front of me on both ends of the court

Most rewarding thing about playing basketball at Middle Tennessee
Winning

Favorite NBA player
Kobe Bryant

Favorite food
Chicken

Person who influences my life most
My mother

My advice to youth
Be the best you can be

Sport other than basketball I would play at MT
Football

2008-09 Game-by-Game

	DATE	GS	MIN	FG	3FG	FT	O-D-T	PF	A	TO	BLK	S	PTS
TENNESSEE	11/21/08	*	32	7-12	1-2	2-6	0-2-2	1	1	1	0	0	17
at Vanderbilt	11/24/08	*	29	6-15	2-3	1-1	2-5-7	4	0	1	0	1	15
HOUSTON	12/02/08	*	35	8-16	1-3	0-0	3-4-7	3	2	2	0	0	17
SIU-E	12/07/08	*	26	4-7	1-3	3-6	2-3-5	2	4	1	1	2	12
TROY	12/11/08	*	19	0-7	0-1	0-0	1-1-2	1	1	2	0	1	0
UT-MARTIN	12/15/08	*	29	4-6	0-0	3-3	0-2-2	4	2	1	0	1	11
at Belmont	12/17/08	*	35	6-9	0-2	2-2	2-1-3	4	3	1	0	2	14
vs UC-Irvine	12/20/08	*	25	6-13	2-5	1-2	0-1-1	2	1	2	0	1	15
vs Norfolk St.	12/21/08	*	25	7-11	3-5	0-2	2-0-2	2	0	2	0	1	17
at Missouri St.	12/22/08	*	34	3-5	0-0	4-5	0-2-2	4	1	2	0	2	10
at North Texas	12/31/08	*	35	2-7	0-1	6-13	1-4-5	0	0	1	0	3	10
at S. Alabama	01/03/09	*	30	4-4	0-0	10-12	0-3-3	3	2	0	0	2	18
Florida Atlantic	01/08/09	*	30	3-7	0-2	0-2	0-3-3	4	1	2	0	1	6
FIU	01/10/09	*	36	5-7	1-3	3-4	0-6-6	3	1	1	1	1	14
at WKU	01/15/09	*	38	4-9	0-2	2-3	1-5-6	2	3	0	0	2	10
at UALR	01/17/09		29	1-6	1-3	2-2	2-3-5	3	1	0	0	0	5
ARKANSAS ST.	01/22/09	*	25	0-3	0-1	0-0	2-0-2	2	0	0	0	0	0
at New Orleans	1/24/09	*	33	4-8	0-1	3-5	3-0-3	5	1	2	0	0	11
LOUISIANA	01/29/09	*	35	4-9	1-3	5-6	0-1-1	2	3	2	0	3	14
ULM	01/31/09	*	35	7-11	0-1	1-1	2-9-11	1	5	3	0	3	15
at Denver	02/05/09	*	30	2-4	0-0	5-10	2-1-3	2	2	3	1	1	9
at Hou. Bapt.	02/07/09	*	35	6-11	3-5	7-9	4-4-8	2	2	2	0	1	22
at Troy	02/12/09	*	19	1-8	0-4	0-2	2-2-4	4	2	2	0	1	2
Totals		**22**	**699**	**94-195**	**16-50**	**60-96**	**31-62-93**	**60**	**38**	**33**	**3**	**29**	**264**

Finished runner-up to former Tennessee standout Chris Lofton for Mr. Basketball in Kentucky ... Among SBC leaders in scoring (20th, 11.9), field goal percentage (13th, .497), and steals (9th, 1.27) ... Hit game-winning shot in consecutive games vs. SBC foes Florida Atlantic and FIU, knocking down a short jumper with 2.4 seconds remaining to provide a 59-57 win vs. Florida Atlantic and a 3-pointer with 38 seconds remaining to rally the Blue Raiders vs. FIU, 68-63 ... Registered first career double double with 15 points and career high 11 rebounds vs. ULM ... Scored season high 22 points on 6-of-11 shooting, including 3-of-5 from 3-point range, vs. Houston Baptist (02/07/09), and led team in rebounding (8) for the eight time of his career ... Earned All-Tournament honors after helping lead Middle Tennessee to the championship of the Basketball Travelers Tip-Off Tournament at Missouri State. Averaged 14 points and shot 55 percent (16-of-29) from the field, including 50 percent from 3-point range (5-of-10) in three tournament wins ... Surpassed 550-point mark with 18 at South Alabama and topped 600 points at New Orleans and 650 at Houston Baptist. Currently has 665 points ... Has scored double figures in 41 of 55 career games ... Led team in scoring for the ninth time of career with 17 vs. Tennessee, marking his 25th career double-figure scoring game ... Followed the Tennessee performance with 15 points and seven rebounds, both team highs, at Vanderbilt ... Game high seven field goals vs. Tennessee ... Connected on season-high eight field goals and tied season high with seven rebounds vs. Houston ... Scored 14 points on 6-of-9 shooting at Belmont ... Played season-high 38 minutes at WKU (01/15/09) ... Played then season-high 35 minutes vs. Houston, at Belmont, and at North Texas ... Season-high four assists vs. SIU-Edwardsville ... Season high three steals at North Texas as well as season high six free throws made ... Connected on season-high three 3-point field goals vs. Norfolk State ... Tied season high with 17 points vs. Norfolk State.

Year	GP-GS	Min	Avg	FG-A	Pct	3FG-A	Pct	FT-A	Pct	Off-Def-Tot	Avg	PF-FO	A	TO	Blk	Stl	Pts	Avg
2007-08	32-26	1006	31.4	141-301	.468	29-78	.372	90-127	.709	39-107-146	4.6	62-0	62	76	6	33	401	12.5
2008-09	23-22	699	30.4	94-195	.482	16-50	.320	60-96	.625	31-62-93	4.0	60-1	38	33	3	29	264	11.5
TOTAL	**55-48**	**1705**	**31.0**	**235-496**	**.474**	**45-128**	**.352**	**150-223**	**.673**	**70-169-239**	**4.3**	**122-1**	**100**	**109**	**9**	**62**	**665**	**12.1**

MONTARRIO HADDOCK

24

CAREER HIGHS

Points	19, 2X (last 02/12/09)
Rebounds	12, 2X (last 02/12/09)
FG Made	8, 2X (last 01/22/09)
FG Attempted	19, vs. Arkansas St. (01/22/09)
3-Pt. FG Made	1, 6X (last 02/12/09)
3-Pt. FG Attempted	2, 5X (last 02/12/09)
FT Made	6, 2X (last 02/12/09)
FT Attempted	9, at Troy (02/12/09)
Assists	5, at Denver (02/05/09)
Steals	3, at Missouri State (12/22/08)
Blocks	2, vs. UT-Martin (12/15/08)
Minutes	30, at Troy (02/12/09)

MISCELLANEOUS	CAREER
Double Figure Scoring Games	11
Double Figure Rebound Games	2
Double-Doubles	2
Games led MT Scoring	1
Games led MT Rebounding	9
Games with 20-plus points	0

GETTING TO KNOW MONTARRIO

Hidden talents
Dance

Reason you decided to attend Middle Tennessee
To play basketball at a good school with my best friend Josh (Jones)

What is it that makes Coach Davis successful
Toughness

Title of book about my life would be
The Struggle

My motto is
Never give in to pressure

Favorite NBA team
Lakers

Favorite NBA player
Kobe Bryant

Favorite food
Pizza

Person who influences my life most
My mother

My advice to youth
Stay in school, away from drugs

Sport other than basketball I would play at MT
Football

Athlete I imitated as a youngster
Kobe Bryant

2008-09 Game-by-Game

	DATE	GS	MIN	FG	3FG	FT	O-D-T	PF	A	TO	BLK	S	PTS
TREVECCA	11/14/08		12	1-2	0-0	0-0	1-3-4	1	1	2	0	1	2
HOU. BAPTIST	11/16/08		13	2-6	0-2	1-2	0-4-4	3	0	1	0	0	5
TENNESSEE	11/21/08		14	2-5	0-1	0-1	2-2-4	1	0	0	0	0	4
at Vanderbilt	11/24/08	*	9	1-3	0-1	1-4	3-0-3	5	1	3	0	1	3
HOUSTON	12/02/08		16	2-7	0-0	1-2	2-5-7	3	0	0	0	0	5
SIU-E	12/07/08	*	24	8-10	1-1	2-3	3-6-9	4	1	2	0	1	19
TROY	12/11/08	*	12	2-8	0-0	6-6	2-2-4	4	0	1	0	1	10
UT-MARTIN	12/15/08		18	3-10	1-2	1-4	5-3-8	4	0	3	2	2	8
at Belmont	12/17/08	*	26	6-12	0-0	1-2	4-4-8	4	2	1	0	1	13
vs UC-Irvine	12/20/08		21	4-5	0-0	5-6	2-3-5	2	1	0	0	1	13
vs Norfolk St.	12/21/08		20	4-9	0-1	3-5	4-2-6	2	1	4	0	0	11
at Missouri St.	12/22/08		19	1-4	0-0	1-1	1-2-3	4	1	2	0	3	3
at North Texas	12/31/08		17	3-6	0-0	1-4	5-3-8	5	0	4	0	1	7
at S. Alabama	01/03/09		19	5-9	0-0	3-3	2-5-7	5	0	1	0	0	13
Fla. Atlantic	01/08/09		22	5-8	0-0	2-2	3-3-6	5	1	2	0	1	12
FIU	01/10/09		23	5-8	0-0	4-4	1-0-1	3	0	2	0	1	14
at WKU	01/15/09		13	4-9	1-1	0-2	2-1-3	5	0	3	0	0	9
at UALR	01/17/09	*	29	4-12	0-2	1-1	4-3-7	5	1	1	0	0	9
ARKANSAS ST.	01/22/09	*	29	8-19	1-1	0-1	4-8-12	3	1	4	1	2	17
at New Orleans	01/24/09	*	24	2-5	0-1	3-4	0-3-3	4	2	1	0	0	7
LOUISIANA	01/29/09		21	6-8	1-2	2-2	1-2-3	2	3	1	0	0	15
ULM	01/31/09		22	1-6	0-1	3-4	1-3-4	2	2	2	0	1	5
at Denver	02/05/09		20	1-4	0-0	3-4	0-6-6	1	5	0	0	1	5
at Hou. Bapt.	02/07/09	*	11	2-4	0-0	0-0	0-3-3	4	1	3	0	0	4
at Troy	02/12/09		30	6-11	1-2	6-9	6-6-12	2	4	3	0	1	19
Totals		**8**	**484**	**88-190**	**6-18**	**50-76**	**58-82-140**	**83**	**28**	**46**	**3**	**19**	**232**

Has emerged as Middle Tennessee's top newcomer and candidate for SBC Newcomer of the Year ... Has scored in all 25 games ... Registered second career double double by tying career highs for points (19) and rebounds (12) at Troy (02/12/09). Also played career high 30 minutes at Troy ... Earned first career start at Vanderbilt... Leads team and is ranked 12th in the SBC in rebounding with 5.6 caroms in 19.3 minutes per game ... Has 58 offensive rebounds for 2.3 per game ... Earned start vs. Arkansas State and registered first career double double with 17 points and career-high 12 rebounds in win. Also tied career high for field goals made (8) and tied career high for minutes played (29) for the second straight game vs. Arkansas State ... Scored 15 points off bench in win against Louisiana ... Registered career high three assists vs. Louisiana ... Led team with game-high eight rebounds vs. Troy, game-high eight caroms at North Texas, eight rebounds at Belmont, six at Denver, and tied for team lead with seven at South Alabama ... Dished career-high five assists at Denver ... Earned second career start vs. SIU-Edwardsville, responding with career highs for points (19), rebounds (9), field goals made (8), and minutes (24) ... Earned second straight start vs. Troy and netted 10 points for his second straight double figure scoring game ... Played 14 minutes vs. Tennessee, collecting four points and four rebounds ... Scored first career points in debut vs. Trevecca ... Collected season high two steals and two blocks vs. UT-Martin ... Contributed season-high two assists at Belmont ... Established new career high with three steals at Missouri State.

Year	GP-GS	Min	Avg	FG-A	Pct	3FG-A	Pct	FT-A	Pct	Off-Def-Tot	Avg	PF-FO	A	TO	Blk	Stl	Pts	Avg
2008-09	25-8	484	19.4	88-190	.463	6-18	.333	50-76	.658	58-82-140	5.6	83-6	28	46	3	19	232	9.3



DESMOND YATES

31

CAREER HIGHS

Points	32, at Hou. Baptist (02/07/09)
Rebounds	13, vs. Troy (12/11/08)
FG Made	13, 2X (last 02/07/09)
FG Attempted	23, vs. Houston (12/02/08)
3-Pt. FG Made	4, vs. Arkansas St. (1/17/07)
3-Pt. FG Attempted	5, 3X (last 12/02/08)
FT Made	15, at New Orleans (1/13/07)
FT Attempted	16, at New Orleans (1/13/07)
Assists	4, at S. Alabama (12/22/07)
Steals	3, 2X (last 01/22/09)
Blocks	3, at FIU (2/9/08)
Minutes	45, at Arkansas State (2/4/08)

MISCELLANEOUS	CAREER
Double Figure Scoring Games	67
Double Figure Rebound Games	4
Double-Doubles	4
Games led MT Scoring	43
Games led MT Rebounding	16
Games with 20-plus points	24

GETTING TO KNOW BOOGIE

Nickname
Boogie

Reason you decided to attend Middle Tennessee
Liked the program, felt very comfortable around the coaches, players

What is it that makes Coach Davis successful
Hard work; dedication to his players and program

Title of book about my life would be
Underestimated

My motto is
Anything worth having is worth working for

Most rewarding thing about playing basketball at Middle Tennessee
Playing the game at a high, competitive level

Favorite NBA player
Kevin Garnett

Favorite food
Mashed potatoes

Person who influences my life most
My mother, Tammy Yates

Athlete I imitated as a youngster
James Worthy. The Statue of Liberty dunk was nice

2008-09 Game-by-Game

	DATE	GS	MIN	FG	3FG	FT	O-D-T	PF	A	TO	BLK	S	PTS
TREVECCA	11/14/08	*	31	8-10	2-2	2-2	0-5-5	2	0	2	1	3	20
HOU. BAPTIST	11/16/08	*	23	8-11	1-2	2-2	0-5-5	4	0	2	0	1	19
TENNESSEE	11/21/08	*	19	3-6	0-1	2-3	0-3-3	5	0	2	0	2	8
at Vanderbilt	11/24/08	*	35	3-11	0-1	2-2	2-2-4	4	0	1	0	0	8
HOUSTON	12/02/08	*	40	9-23	1-5	0-0	1-8-9	0	0	1	0	1	19
SIU-E	12/07/08	*	21	11-16	2-4	1-1	2-2-4	4	0	1	1	0	25
TROY	12/11/08	*	32	13-18	0-0	1-1	3-10-13	0	0	2	0	0	27
UT-MARTIN	12/15/08	*	40	9-14	1-2	2-2	2-2-4	0	0	2	0	0	21
at Belmont	12/17/08	*	32	6-12	0-2	1-2	1-1-2	3	1	2	1	1	13
vs UC-Irvine	12/20/08	*	39	11-15	0-1	0-0	2-5-7	1	0	1	1	0	22
vs Norfolk St.	12/21/08	*	27	7-12	0-1	4-4	3-4-7	3	0	2	0	1	18
at Missouri St.	12/22/08	*	25	10-13	2-2	0-1	1-1-2	4	2	3	0	1	22
at North Texas	12/31/08	*	37	10-13	3-4	2-2	2-2-4	5	0	0	1	0	25
at S. Alabama	01/03/09	*	30	8-13	0-1	1-2	2-3-5	5	0	2	0	0	17
Fla. Atlantic	01/08/09	*	39	8-17	0-3	4-5	5-3-8	1	0	3	0	1	20
FIU	01/10/09	*	20	4-4	0-0	0-2	0-3-3	5	0	1	1	1	8
at WKU	01/15/09	*	37	6-15	0-1	2-3	0-4-4	3	0	2	0	0	14
at UALR	01/17/09	*	32	7-12	1-2	2-2	2-3-5	5	0	5	1	0	17
ARKANSAS ST.	01/22/09	*	39	8-16	2-4	0-1	1-2-3	2	0	1	0	3	18
at New Orleans	01/24/09	*	32	11-20	0-4	0-0	3-2-5	3	0	3	0	1	22
LOUISIANA	01/29/09	*	23	3-8	0-1	5-8	0-4-4	4	0	0	0	0	11
ULM	01/31/09	*	15	5-8	0-0	4-4	0-1-1	4	0	1	2	0	14
at Denver	02/05/09	*	29	5-9	0-1	2-4	3-2-5	2	0	2	1	0	12
at Hou. Bapt.	02/07/09	*	37	13-18	0-2	6-6	3-2-5	1	0	2	0	0	32
at Troy	02/12/09	*	35	7-11	0-0	4-4	2-4-6	3	1	3	1	0	18
Totals		**25**	**769**	**193-325**	**15-46**	**49-63**	**40-83-123**	**73**	**4**	**46**	**11**	**16**	**450**

Leads SBC in scoring with 18.0 ppg, third in field goal percentage (.594) and 20th in rebounding (4.9) ... Named Most Valuable Player of Basketball Travelers Tip-Off Tournament after averaging 20.7 points, 5.3 rebounds and shooting 70 percent (28-40) from the field in three wins ... Named Sun Belt Player of the Week (12/16) ... Named Sun Belt Conference Preseason Player of the Year, College Insiders Mid-Major Preseason All-American, Blue Ribbon Magazine SBC Preseason Player of the Year ... Currently 13th on the Middle Tennessee all-time scoring list with 1,310 points ... Became 28th Blue Raider to score 1,000 career points with 21 vs. UT-Martin. Entered game needing 14 points to reach milestone ... Career field goal percentage (.571) is sixth all time, career 3-point field goal percentage (.397) is sixth all-time ... Has scored 20-plus in a game 24 times, including 10 times this season (32, 20, 25, 27, 21, 22, 22, 25, 20, 22) and the team is 18-6 in those games, including 8-2 this season ... Scored 21 or more in three straight during one stretch (Troy -27, SIU-Edwardsville 25, UT-Martin 21) ... Scored season-high 27 points vs. Troy ... Has scored double figures in 68 of 89 career games (76 percent) including 44 of last 46 ... Has led team in scoring 40 times in 89 career games ... Had streak of 15 consecutive double-figure scoring games halted with eight vs. Tennessee after getting into early foul trouble ... Collected career-high three steals vs. Trevecca ... Scored season-high 27 points and career-best 13 rebounds in win vs. Troy (12/11/08) ... Connected on career-best 13 field goals vs. Troy ... Led team in rebounding with season high nine vs. Houston.

Year	GP-GS	Min	Avg	FG-A	Pct	3FG-A	Pct	FT-A	Pct	Off-Def-Tot	Avg	PF-FO	A	TO	Blk	Stl	Pts	Avg
2006-07	32-18	790	24.7	141-263	.536	19-51	.373	48-67	.716	34-76-110	3.4	88-4	6	52	14	11	349	10.9
2007-08	32-31	1022	31.9	200-348	.575	20-39	.513	91-113	.805	53-88-141	4.4	110-4	30	50	18	20	511	16.0
2008-09	25-25	769	30.8	193-325	.594	15-46	.326	49-63	.778	40-83-123	4.9	73-5	4	46	11	16	450	18.0
TOTAL	**89-74**	**2581**	**29.0**	**534-936**	**.571**	**54-136**	**.397**	**188-243**	**.774**	**127-247-374**	**4.2**	**271-13**	**40**	**148**	**43**	**47**	**1310**	**14.7**

ANTWAUN BOYD

35

2008-09 Game-by-Game

	DATE	GS	MIN	FG	3FG	FT	O-D-T	PF	A	TO	BLK	S	PTS
TREVECCA	11/14/08	*	18	2-5	0-0	0-0	0-1-1	1	2	1	0	1	4
HOU. BAPTIST	11/16/08		17	0-3	0-0	0-0	2-1-3	4	2	2	0	0	0
TENNESSEE	11/21/08		6	0-1	0-0	0-0	0-0-0	1	1	1	0	0	0
at Vanderbilt	11/24/08		11	0-2	0-0	0-0	0-2-2	2	0	1	0	0	0
HOUSTON	12/02/08	*	19	2-6	0-0	2-2	0-1-1	3	1	1	0	0	6
SIU-E	12/07/08		17	1-5	0-1	0-0	1-2-3	1	1	1	0	0	2
TROY	12/11/08		11	1-1	0-0	1-2	1-1-2	1	1	0	0	2	3
UT-MARTIN	12/15/08		15	0-1	0-0	0-0	1-0-1	4	1	2	0	0	0
at Belmont	12/17/08	*	13	1-2	1-1	0-0	0-2-2	1	2	2	0	0	3

CAREER HIGHS

Points	6, vs. Houston (12/02/08)
Rebounds	3, 2X (last 12/07/08)
FG Made	2, 2X (last 12/02/08)
FG Attempted	6, vs. Houston (12/02/08)
3-Pt. FG Made	1, at Belmont (12/17/08)
3-Pt. FG Attempted	1, 2X (last 12/17/08)
FT Made	2, vs. Houston (12/02/08)
FT Attempted	2, 2X (last 12/11/08)
Assists	2, 3X (last 12/17/08)
Steals	2, vs. Troy (12/11/08)
Blocks	0
Minutes	19, vs. Houston (12/02/08)

MISCELLANEOUS	CAREER
Double Figure Scoring Games	0
Double Figure Rebound Games	0
Double-Doubles	0
Games led MT Scoring	0
Games led MT Rebounding	0
Games with 20-plus points	0

GETTING TO KNOW ANTWAUN

Hidden talents
Playing drums

Reason you decided to attend Middle Tennessee
Good relationship with coach (Artie) Pepelea

Something about you people don't know
Have a 40-inch vertical

What is it that makes Coach Davis successful
Sense of urgency, passion for the game

Title of book about my life would be
It Is What It Is

My motto is
Anyone, anything, anytime, anywhere

Favorite NBA team
New Orleans Hornets

Favorite NBA player
Chris Paul, LeBron James

Favorite food
Shrimp

Person who influences my life most
My mom, Arnetta Randell

My advice to youth
Stay in school. Don't just settle, be the best

Athlete I imitated as a youngster
Michael Jordan, Tim Hardaway

Suffered dislocated shoulder during practice prior to Basketball Travelers Tip-Off Tournament and underwent season-ending surgery ... Earned start in first college game in the opener vs. Trevecca, played 18 minutes and contributed four points ... Logged double digit minutes (18, 17) in first two games ... Saw action in all nine games prior to injury, earning three starts ... Scored four points vs. Trevecca ... Pulled three rebounds vs. Houston Baptist ... Scored career-high six points in season-high 19 minutes vs. Houston ... Tied career-high with three rebounds vs. SIU-Edwardsville ... Collected career-high two steals vs. Troy ... Tied season high with two assists at Belmont.

Year	GP-GS	Min	Avg	FG-A	Pct	3FG-A	Pct	FT-A	Pct	Off-Def-Tot	Avg	PF-FO	A	TO	Blk	Stl	Pts	Avg
2008-09	9-3	127	14.1	7-26	.269	1-2	.500	3-4	.750	5-10-15	1.7	18-0	11	11	0	3	18	2.0

THERYN HUDSON

45

2008-09 Game-by-Game

	DATE	GS	MIN	FG	3FG	FT	O-D-T	PF	A	TO	BLK	S	PTS
TENNESSEE	11/21/08		13	2-3	0-0	1-3	0-1-1	3	0	1	0	0	5
TROY	12/11/08		13	2-3	0-0	0-1	3-3-6	0	2	2	0	0	4
UT-MARTIN	12/15/08	*	14	1-3	0-0	0-0	2-4-6	2	0	1	1	0	2
at Belmont	12/17/08		11	2-3	0-0	0-0	2-0-2	1	0	0	0	0	4
vs UC-Irvine	12/20/08		5	0-0	0-0	0-0	0-0-0	0	0	0	0	0	0
vs Norfolk St.	12/21/08		2	0-0	0-0	0-0	0-0-0	1	0	1	0	0	0
at North Texas	12/31/08		3	0-0	0-0	0-0	0-2-2	1	0	1	0	0	0
Totals		**1**	**61**	**7-12**	**0-0**	**1-4**	**7-10-17**	**8**	**2**	**6**	**1**	**0**	**15**

CAREER HIGHS

Points	19, vs.ULM (3/5/08)
Rebounds	13, at WKU (1/2/08)
FG Made	8, vs. Belmont (12/12/07)
FG Attempted	11, 2X (last 12/12/07)
3-Pt. FG Made	None
3-Pt. FG Attempted	None
FT Made	5, 2 times (last 3/5/08)
FT Attempted	9, vs. Troy (3/1/08)
Assists	2, 5 times (last 11/23/07)
Steals	3, vs. Arkansas St. (1/17/07)
Blocks	4, vs. UALR (2/7/08)
Minutes	35, vs. UALR (2/7/08)

MISCELLANEOUS	CAREER
Double Figure Scoring Games	20
Double Figure Rebound Games	3
Double-Doubles	1
Games led MT Scoring	5
Games led MT Rebounding	21
Games with 20-plus points	0

GETTING TO KNOW THERYN

One thing about you most people don't know
Best cook on team

Reason you decided to attend Middle Tennessee
Coaching staff

What is it that makes Coach Davis successful
Knows and teaches the X's and O's of basketball

My motto is
Give it your all

Most rewarding thing about playing basketball at Middle Tennessee
Family gets to see every home game

Favorite NBA team
Suns

Favorite class
Math

Person who influences my life most
My dad

My advice to youth
Just say no

Unique item in locker
Football

Suffered preseason ankle injury after undergoing offseason foot surgery and will take a redshirt season in 2008-09 ... Saw first action in five games and for only the second time in seven games vs. Troy after offseason foot surgery ... Slowed by preseason injuries and saw just 10 minutes of action during Basketball Travelers Tip-Off Tournament ... Earned first start of season vs. UT-Martin and played season high 14 minutes with six rebounds ... Played 13 minutes vs. Troy with six rebounds and four points ... Saw first action of season vs. Tennessee, scoring five points in 13 minutes off the bench ... Career 60.5 field goal percentage is second all-time at Middle Tennessee ... Fourth all time with 61 blocked shots ... Has improved numbers in every statistical category each season.

Year	GP-GS	Min	Avg	FG-A	Pct	3FG-A	Pct	FT-A	Pct	Off-Def-Tot	Avg	PF-FO	A	TO	Blk	Stl	Pts	Avg
2005-06	27-10	314	11.6	41-77	.532	0-0	.000	15-23	.652	23-35-58	2.1	51-1	11	15	16	3	97	3.6
2006-07	32-17	553	17.3	81-136	.596	0-0	.000	28-50	.560	38-78-116	3.6	86-2	8	35	20	9	190	5.9
2007-08	29-24	740	25.5	108-167	.647	0-0	.000	47-87	.540	59-99-158	5.4	106-5	14	48	24	11	263	9.1
2008-09	**7-1**	**61**	**8.7**	**7-12**	**.583**	**0-0**	**.000**	**1-4**	**.250**	**7-10-17**	**2.4**	**8-0**	**2**	**6**	**1**	**0**	**15**	**2.1**
TOTAL	95-52	1668	17.6	237-392	.605	0-0	.000	91-164	.555	127-222-349	3.7	251-8	35	104	61	23	565	5.9

JOSH JONES

50

2008-09 Game-by-Game

	DATE	GS	MIN	FG	3FG	FT	O-D-T	PF	A	TO	BLK	S	PTS
TREVECCA	11/14/08		5	1-1	0-0	0-0	1-2-3	2	0	0	0	0	2
HOU. BAPTIST	11/16/08		4	0-0	0-0	0-2	0-3-3	1	0	1	0	0	0
SIU-E	12/07/08		4	1-1	0-0	0-0	0-0-0	0	0	0	0	1	2
TROY	12/11/08		2	0-0	0-0	0-0	0-0-0	0	0	0	0	1	0
vs Norfolk St.	12/21/08		2	0-0	0-0	0-0	0-0-0	0	0	0	0	0	0
at WKU	01/15/09		1	0-0	0-0	0-0	0-0-0	1	0	0	0	0	0
at UALR	01/17/09		1	0-0	0-0	0-0	0-0-0	0	0	0	0	0	0
at New Orleans	01/24/09		6	0-0	0-0	1-2	0-2-2	1	0	1	0	0	1
LOUISIANA	01/29/09		5	0-1	0-0	0-0	1-0-1	0	0	0	0	0	0
ULM	01/31/09		10	2-4	0-0	0-0	2-0-2	1	0	1	1	0	4
at Denver	02/05/09		3	1-1	0-0	0-0	0-0-0	0	0	0	0	0	2
at Hou. Bapt.	02/07/09		1	0-0	0-0	0-0	0-0-0	1	0	0	0	0	0
Totals		**0**	**44**	**5-8**	**0-0**	**1-4**	**4-7-11**	**7**	**0**	**3**	**1**	**2**	**11**

Saw action in first two games of Blue Raider career ... Scored first career points against Trevecca ... Collected three rebounds vs. Trevecca and Houston Baptist ... Came off bench with two points and one steal vs. SIU-Edwardsville ... Scored season high four points against ULM, also establishing season highs for field goals made (2), blocked shots (1) and minutes (10).

CAREER HIGHS

Points	4, vs. ULM (01/31/09)
Rebounds	3, 2X (last 11/16/08)
FG Made	2, vs. ULM (01/31/09)
FG Attempted	4, vs. ULM (01/31/09)
3-Pt. FG Made	0
3-Pt. FG Attempted	0
FT Made	0
FT Attempted	2, vs. Hou. Baptist (11/18/08)
Assists	0
Steals	1, 2X (last 12/11/08)
Blocks	1, vs. ULM (01/31/09)
Minutes	10, vs. ULM (01/31/09)

MISCELLANEOUS	CAREER
Double Figure Scoring Games	0
Double Figure Rebound Games	0
Double-Doubles	0
Games led MT Scoring	0
Games led MT Rebounding	0
Games with 20-plus points	0

GETTING TO KNOW JOSH

Reason you decided to attend Middle Tennessee
Liked the campus, good all-around fit

Something about you people don't know
I'm shy

What is it that makes Coach Davis successful
Toughness

Title of book about my life would be
Put God First

My motto is
I can do all things through Christ that strengtheneth me

Favorite food
All food

Person who influences my life most
God

My advice to youth
Stay in school, put your mind into everything you do, put God first

Sport other than basketball I would play at MT
Football

Year	GP-GS	Min	Avg	FG-A	Pct	3FG-A	Pct	FT-A	Pct	Off-Def-Tot	Avg	PF-FO	A	TO	Blk	Stl	Pts	Avg
2008-09	12-0	44	3.7	5-8	.625	0-0	.000	1-4	.250	4-7-11	0.9	7-0	0	3	1	2	11	0.9

2008-09 STATISTICS

SEASON BOX SCORE
OVERALL RECORD: 15-10 (HOME: 9-3, AWAY: 4-7, NEUTRAL: 2-0)

No	Player	GP	GS	Min	Avg	FG	FGA	Pct	3FG	3FGA	Pct	FT	FTA	Pct	OR	DR	Tot	Avg.	PF	FO	A	TO	Blk	Stl	Pts	Avg
31	Yates, Desmond	25	25	769	30.8	193	325	.594	15	46	.326	49	63	.778	40	83	123	4.9	73	5	4	46	11	16	450	18.0
23	Green, Demetrius	23	22	699	30.4	94	195	.482	16	50	.320	60	96	.625	31	62	93	4.0	60	1	38	33	3	29	264	11.5
05	Kanaskie, Kevin	25	25	878	35.1	79	214	.369	49	148	.331	69	80	.863	9	92	101	4.0	50	0	107	43	1	27	276	11.0
24	Haddock, Montarrio	25	8	484	19.4	88	190	.463	6	18	.333	50	76	.658	58	82	140	5.6	83	6	28	46	3	19	232	9.3
11	Johnson, Nigel	23	22	691	30.0	62	154	.403	20	51	.392	44	65	.677	14	71	85	3.7	69	3	87	52	4	24	188	8.2
04	O'Neil, Calvin	25	17	563	22.5	40	86	.465	5	8	.625	45	63	.714	45	44	89	3.6	51	0	17	17	4	24	130	5.2
01	Allen, Eric	23	0	242	10.5	28	91	.308	6	39	.154	8	12	.667	12	21	33	1.4	15	0	11	14	0	9	70	3.0
10	Williams, Demario	22	1	209	9.5	19	56	.339	4	19	.211	9	13	.692	8	19	27	1.2	18	0	16	18	0	10	51	2.3
45	Hudson, Theryn	7	1	61	8.7	7	12	.583	0	0	.000	1	4	.250	7	10	17	2.4	8	0	2	6	1	0	15	2.1
22	Avery, Darren	5	1	56	11.2	3	6	.500	0	0	.000	4	7	.571	3	4	7	1.4	8	0	2	2	0	2	10	2.0
35	Boyd, Antwaun	9	3	127	14.1	7	26	.269	1	2	.500	3	4	.750	5	10	15	1.7	18	0	11	11	0	3	18	2.0
21	Hair, Dino	24	0	173	7.2	18	33	.545	0	2	.000	10	19	.526	10	15	25	1.0	33	0	5	10	10	5	46	1.9
34	Yarbrough, Lindal	6	0	13	2.2	3	4	.750	0	0	.000	1	2	.500	2	2	4	0.7	6	0	1	1	0	0	7	1.2
44	Anuna, K.C.	4	0	5	1.3	1	2	.500	0	0	.000	2	2	1.000	1	1	2	0.5	0	0	0	0	0	0	4	1.0
50	Jones, Josh	12	0	44	3.7	5	8	.625	0	0	.000	1	4	.250	4	7	11	0.9	7	0	0	3	1	2	11	0.9
00	Hopson, John	6	0	11	1.8	2	4	.500	1	2	.500	0	0	.000	0	2	2	0.3	0	0	1	4	0	0	5	0.8
TM															46	35	81	3.2	1			5				
Total		**25**				**649**	**1406**	**.462**	**123**	**385**	**.319**	**356**	**510**	**.698**	**295**	**560**	**855**	**34.2**	**500**	**15**	**330**	**311**	**38**	**170**	**1777**	**71.1**
Opponents		**25**				**550**	**1238**	**.444**	**144**	**401**	**.359**	**366**	**518**	**.707**	**218**	**545**	**763**	**30.5**	**478**							

SCORE BY PERIODS:	1st	2nd	OT	Total
Middle Tennessee	823	937	17	1777
Opponents	746	856	8	1610

DEADBALL REBOUNDS:	OFF	DEF	TOTAL
Middle Tennessee	71	2	73
Opponents	60	1	61

SBC ONLY SEASON BOX SCORE
SBC RECORD: 8-5 (HOME: 6-0, AWAY: 2-5, NEUTRAL: 0-0)

No	Player	GP	GS	Min	Avg	FG	FGA	Pct	3FG	3FGA	Pct	FT	FTA	Pct	OR	DR	Tot	Avg.	PF	FO	A	TO	Blk	Stl	Pts	Avg
31	Yates, Desmond	13	13	400	30.8	95	164	.579	6	21	.286	27	38	.711	23	43	66	5.1	42	4	1	25	7	6	223	17.2
05	Kanaskie, Kevin	13	13	454	34.9	40	104	.385	26	72	.361	45	50	.900	3	42	45	3.5	26	0	50	25	0	15	151	11.6
24	Haddock, Montarrio	13	4	281	21.6	52	113	.460	4	10	.400	34	46	.739	31	45	76	5.8	46	5	19	25	1	9	142	10.9
23	Green, Demetrius	13	12	394	30.3	37	90	.411	3	22	.136	37	60	.617	16	38	54	4.2	32	1	22	18	2	18	114	8.8
11	Johnson, Nigel	13	13	406	31.2	37	99	.374	13	33	.394	23	38	.605	11	42	53	4.1	45	2	44	26	1	11	110	8.5
04	O'Neil, Calvin	13	10	285	21.9	20	42	.476	4	7	.571	12	19	.632	25	18	43	3.3	24	0	8	10	1	5	56	4.3
35	Boyd, Antwaun	1	0	11	11.0	1	1	1.000	0	0	.000	1	2	.500	1	1	2	2.0	1	0	1	0	0	2	3	3.0
10	Williams, Demario	12	0	120	10.0	11	34	.324	2	13	.154	7	9	.778	5	8	13	1.1	9	0	4	8	0	3	31	2.6
34	Yarbrough, Lindal	2	0	9	4.5	2	2	1.000	0	0	.000	1	2	.500	1	1	2	1.0	4	0	1	1	0	0	5	2.5
01	Allen, Eric	13	0	118	9.1	12	39	.308	1	12	.083	5	6	.833	5	11	16	1.2	7	0	4	3	0	1	30	2.3
21	Hair, Dino	12	0	97	8.1	10	20	.500	0	1	.000	7	12	.583	5	9	14	1.2	14	0	4	3	7	1	27	2.3
44	Anuna, K.C.	1	0	2	2.0	1	2	.500	0	0	.000	0	0	.000	0	0	0	0.0	0	0	0	0	0	0	2	2.0
45	Hudson, Theryn	2	0	16	8.0	2	3	.667	0	0	.000	0	1	.000	3	5	8	4.0	1	0	2	3	0	0	4	2.0
50	Jones, Josh	7	0	28	4.0	3	6	.500	0	0	.000	1	2	.500	3	2	5	0.7	3	0	0	2	1	1	7	1.0
00	Hopson, John	2	0	4	2.0	0	1	.000	0	1	.000	0	0	.000	0	1	1	0.5	0	0	1	0	0	0	0	0.0
TM															24	18	42	3.2	0			0				
Total		**13**				**323**	**720**	**.449**	**59**	**192**	**.307**	**200**	**285**	**.702**	**156**	**284**	**440**	**33.8**	**254**	**12**	**161**	**149**	**20**	**72**	**905**	**69.6**
Opponents		**13**				**288**	**637**	**.452**	**76**	**209**	**.364**	**190**	**271**	**.701**	**108**	**283**	**391**	**30.1**	**253**	**-**	**133**	**186**	**47**	**72**	**842**	**64.8**

SCORE BY PERIODS:	1st	2nd	OT	Total
Middle Tennessee	413	475	17	905
Opponents	380	454	8	842

DEADBALL REBOUNDS:	OFF	DEF	TOTAL
Middle Tennessee	42	2	44
Opponents	36	1	37