GOBLUERAIDERS.COM

Middle Tennessee
2009-10 MEN'S BASKETBALL

10 Conference Championships, 6 NCAA Appearances, 2 NIT Appearances

Middle Tennessee Athletic Communications ● 1500 Greenland Drive ● Murfreesboro, Tenn. 37132 ● Fax (615) 898-5626
Jessica Stauffacher, Assistant Athletic Communications Director (Basketball Contact) ● (615) 904-8115 ● Email - stauffacher@goblueraiders.com

SCHEDULE/RESULTS

Overall Record: 8-10

Home:	6-4	**Sun Belt:**	3-3
Away:	2-6	**Neutral:**	0-0

NOVEMBER

9	**North Alabama (Exh-DH)**	**W, 99-60**
13	**King College**	**W, 93-73**
15	Ohio University	L, 81-68
17	Marshall	L, 63-60
19	**Lamar University**	**W, 74-66**
23	North Carolina A&T	L,65-56
27	**Cumberland University**	**W, 87-54**

DECEMBER

2	UAB	L, 65-64
8	**Belmont University**	**L, 83-71**
11	**#9 Tennessee^ (CSS) (DH)**	**L, 75-54**
13	**SIU Edwardsville**	**W, 83-58**
22	**Howard University**	**W, 69-51**
31	New Orleans*	W, 63-58

JANUARY

2	**Louisiana-Lafayette***	**W, 68-58**
4	Vanderbilt (Fox Sports South)	L, 73-53
7	Arkansas State*	L, 69-67
9	UALR*	W, 66-52
14	**Florida International***	**L, 65-58**
16	**Florida Atlantic***	**L, 61-60**
18	**Western Kentucky***	**7 p.m.**
21	Louisiana-Monroe*	7 p.m.
23	Western Kentucky* (ESPN2)	12 p.m.
28	**New Orleans***	**7 p.m.**
30	**North Texas***	**7 p.m.**

FEBRUARY

4	**Troy***	**7 p.m.**
6	South Alabama* (CSS)	1 p.m.
11	**Denver***	**7 p.m.**
13	**Houston Baptist**	**7 p.m.**
18	Troy*	7 p.m.
20	**South Alabama***	**7 p.m.**
25	Florida International*	7 p.m.
27	Florida Atlantic*	6 p.m.

MARCH

6-9	Sun Belt Tournament	TBA

^ - Sommet Center
* - Sun Belt Conference game
Home games in **bold**
Note: All times listed are Central Time

Yates scores 19 while team grabs 46 rebounds; Wrap-up home stand with Hilltoppers

MIDDLE TENNESSEE
BLUE RAIDERS

Record: 8-10, 3-3
Ranking: None
Coach: Kermit Davis
Alma Mater: Mississippi St.
Career record: 263-181/15
School record: 126-106/8
Contact: Jessica Stauffacher
Website: GoBlueRaiders.com
Last game: Jan. 16, 2010
Loss vs. Florida Atlantic, 61-60

WESTERN KENTUCKY
HILLTOPPERS

Record: 11-5, 4-1
Ranking: None
Coach: Ken McDonald
Alma Mater: Providence
Career record: 36-14/2
School record: 36-14/2
Contact: Brad Fields
Website: WKUSports.com
Last game: Jan. 16, 2010
Win vs. FIU, 81-64

GAME INFORMATION
Date: Jan. 18, 2010
Location: Murphy Center (11,520) in Murfreesboro, Tenn.
Tipoff: 7:05 PM (CT)
Television: Hilltopper Sports Satellite Network
Radio: Blue Raider Network: WGNS 1450 AM, 560 AM, Internet
Talent: Chip Walters (PXP)

QUICK HITTERS: Middle Tennessee pulled down a season high 46 rebounds against Florida Atlantic ... Senior Calvin O'Neil and junior Trevor Ottley led team with nine each ... Senior Desmond Yates scored 19 points against the Owls while senior Montarrio Haddock added 11 ... Middle Tennessee has five newcomers receiving significant playing time ... Junior James Washington is second on the team in scoring ... Two of those are freshmen (James Gallman, J.T. Sulton) ... J.T. Sulton is third on the team in offensive rebounds and is second on the team in total rebounds ... James Gallman is fourth on the team in scoring ... Yates continues to close in on the all-time scoring record needing 51 points to claim the title.

Middle Tennessee Blue Raiders

Probable Starters

			Ht.	Wt.	Cl.	Hometown, Previous School	PPG	RPG	APG
F	4	Calvin O'Neil	6-4	190	r-Sr.	Newark, N.J. (Lutheran Christian Academy)	4.6	3.9	1.8
G	5	Rod Emanuel	6-3	180	Jr.	Orlando, Fla./Santa Fe CC	6.8	3.8	1.4
G	15	James Washington	6-0	170	Jr.	St. Louis, Mo./Indian Hills CC	10.8	2.6	3.8
F	24	Montarrio Haddock	6-5	235	Sr.	Greenville, N.C. (Brunswick CC)	14.0	6.2	1.3
F	31	Desmond Yates	6-7	220	r-Sr.	Somerville, Tenn./Fayette-Ware HS	14.6	3.3	0.5

Reserves

G	10	Demario Williams	6-4	190	So.	Culleoka, Tenn./Culleoka HS	1.2	1.3	0.8
G	22	John David Little	6-3	180	Fr.	Olive Branch, Miss./Olive Branch HS	2.3	0.7	0.2
G	23	David Murray	6-4	210	Fr.	Leeds, Ala./Leeds HS	0.6	0.1	0.2*
F	30	J.T. Sulton	6-7	205	Fr.	Yazoo City, Miss./Yazoo City HS	6.1	4.3	0.6^
F	32	Trevor Ottley	6-9	210	Jr.	Hays, Kan./Garden City CC	3.3	4.2	1.2*
G	33	Matt Joines	6-4	180	Sr.	Murfreesboro, Tenn./Hanover College	0.7	0.0	0.0
G	34	James Gallman	5-11	190	Fr.	Knoxville, Tenn./Fulton HS	8.2	1.8	1.3
F	44	KC Anuna	6-3	205	Jr.	Nashville, Tenn. (McGavock HS)	1.0	0.0	0.0
C	45	Theryn Hudson	6-10	245	r-Sr.	La Vergne, Tenn./La Vergne HS	5.4	3.6	0.9*
F	50	Josh Jones	6-9	230	Sr.	Greenville, N.C. (Brunswick CC)	0.9	0.6	0.1*

^- steals *- blocked shots

Head Coach: Kermit Davis, Eighth Season (Mississippi State 1982)
Assistant Coaches: Win Case (Univ. of Science/Arts, Okla.,1977), Artie Pepelea (Wisconsin-Parkside, 1994), Al Pinkins (N.C. State, 1998)
Director of Operations: Mike Scutero (Central Florida, 2004)

QUICK FACTS

Location	Murfreesboro, Tenn.
Founded	1911
Enrollment	25,191
President	Dr. Sidney McPhee
Director of Athletics	Chris Massaro
Nickname	Blue Raiders
Colors	Royal Blue & White
Affiliation	Division I
Conference	Sun Belt
Arena	Murphy Center
Capacity	11,520

Basketball Staff

Head Coach	Kermit Davis
Alma Mater	Mississippi State/1982
Career Record (All levels)	263-181 (15th season)
Career Record (Div. I)	197-156 (12th Season)
Record at MT	126-106 (8th Season)
Assistant Coach	Win Case
Assistant Coach	Artie Pepelea
Assistant Coach	Al Pinkins
Director of Operations	Mike Scutero
Athletic Trainer	Drew Shea
MBB Secretary	Melinda Messick
Office Phone	(615) 898-2916

Athletic Communications

MBB Contact	Jessica Stauffacher
Office	(615) 904-8115
Cell	(615) 631-9523
Fax	(615) 898-5626
Email	stauffacher@goblueraiders.com
Press Row	(615) 898-2807

History

Seasons of basketball	88th
First season	1913-14
All-time record	1,027-963
NCAA Tournament Appearances	6/2-6
Last Appearance	1989
NIT Appearances	2/2-2
Last Appearance	1988

Blue Bits

MT's All-Time Record	1,027-963 (.516)
Consecutive games with 3PT field goal	419
Consecutive games/opponent under 100	75
100-Point games in MT history	64
100-Point games under Davis	0
Record vs. Top 25 teams under Davis	0-11
MT's record from 1913-30	73-37 (.664)
MT's record from 1931-40	49-80 (.380)
MT's record from 1941-50	69-68 (.504)
MT's record from 1951-60	103-145 (.415)
MT's record from 1961-70	101-133 (.432)
MT's record from 1971-80	162-105 (.607)
MT's record from 1981-90	178-120 (.597)
MT's record from 1991-00	146-135 (.520)
MT's record from 2001-Present	145-141 (.507)

2009-10 SUN BELT STANDINGS

EAST	OVERALL							SUN BELT			
STANDINGS	W	L	Pct	Stk.	Home	Away	Neutral	W	L	Pct.	Stk.
Western Kentucky	11	5	.687	W2	9-1	1-4	1-0	4	1	.800	W2
South Alabama	12	7	.631	W1	6-4	4-3	2-0	4	3	.571	W1
Florida Atlantic	8	10	.444	W1	5-2	3-7	0-1	4	3	.571	W1
Troy	9	9	.500	L2	4-1	3-7	2-0	4	3	.571	L2
Middle Tennessee	8	10	.444	L2	6-4	2-6	0-0	3	3	.500	L2
FIU	6	15	.285	L1	3-4	3-11	0-0	3	5	.375	L1

WEST	OVERALL							SUN BELT			
STANDINGS	W	L	Pct	Stk.	Home	Away	Neutral	W	L	Pct.	Stk.
Arkansas State	10	7	.588	W3	6-3	3-4	1-0	5	1	.833	W5
Denver	12	7	.631	L2	11-1	1-6	0-0	5	3	.625	L2
North Texas	11	7	.611	L1	7-2	4-5	0-0	4	4	.500	L1
Louisiana-Lafayette	6	11	.352	L1	3-5	2-7	0-0	3	3	.500	L1
ULM	8	11	.421	W2	7-2	1-9	0-0	3	5	.375	W2
New Orleans	7	11	.389	W1	6-2	1-6	0-0	2	5	.286	W1
UALR	5	13	.278	W1	5-4	0-9	0-0	1	6	.142	W1

DEFENSE PERFORMS WELL...

Middle Tennessee pulled down 33 rebounds against Vanderbilt. The Commodores also had 33 rebounds in the game but Middle Tennessee had 12 offensive rebounds to their seven.

The Blue Raiders have had 30 or more rebounds in all but one game this season. Middle Tennessee grabbed a season high 46 rebounds against Florida Atlantic.

The Blue Raiders have had double figure offensive rebounds in 14 games with a season high 16 against Arkansas State and Florida Atlantic.

SUN BELT ACTION...

Middle Tennessee opened Sun Belt play with a 63-58 road win over New Orleans. The Blue Raiders had a big run at the end of the first half and used the momentum throughout the second half to take the win. Middle Tennessee returned home and used a 10-0 run late in the second half to take a 68-58 win over Louisiana. The last time Middle Tennessee started Sun Belt action 3-1 was 2008-09 when it won four straight to open league play.

The Blue Raiders tied the game with 5.3 seconds to play after a three-pointer by senior Montarrio Haddock but Arkansas State drove the floor and hit a jumper with .7 seconds to give the Red Wolves a 69-67 win. Senior Desmond Yates and freshman James Gallman drained four threes and one jumper for an 18-0 run which guided Middle Tennessee in a 66-52 win over UALR.

ANY DAY ANY TIME...

Middle Tennessee has played everyday of the week this season. The Blue Raiders are currently best on Friday and Saturday with a 2-1 record.

DOUBLE-DOUBLE...

Senior Montarrio Haddock recorded the first double-double by a Blue Raider this season after scoring 18 points and pulling down 11 rebounds against SIU Edwardsville. The Greenville, N.C., native scored 23 points and grabbed 11 rebounds against FIU to post the second double-double by a Blue Raider this season.

YATES COMES OUT STRONG...

In his first appearance of the 2009-10 season, senior forward Desmond Yates scored 20 points. Yates led all scorers after going 9 for 17 from the field. Yates continued his impressive start to the season scoring 26 against No. 9 Tennessee. He ended the game 11 for 19 from the field.

WASHINGTON RECEIVES TOP PLAY NOD...

James Washington's driving scoop layup against Tennessee on Friday night earned him the No. 1 play on SportsCenter's Top-10 plays.

Washington's layup came with 13 minutes in the second half and kept the Blue Raiders within Tennessee's reach.

The Saint Louis, Mo., native ended the night with 11 points and went 6 for 10 from the free throw line. He also had three assists, two rebounds and two steals on the night.

FRESHMAN DRAINS THREES...

Freshman James Gallman was 4 for 6 from behind the arc against Belmont. This season he has made 28 three-pointers including seven in the last four games.

HADDOCK GUIDES TEAM EARLY...

Senior Montarrio Haddock leads the team in eight statistical categories 18 games into the 2009-10 season. The Greenville, N.C., native is first on the team in points, field goals made, free throws made, rebounds, rebound average, offensive and defensive rebounds.

IN THE GLASS HOUSE...

Middle Tennessee has won six of its nine games in the Murphy Center. The Blue Raiders have outscored their opponents at home 663-569.

DEEP BENCH PROVIDES OFFENSE..

Middle Tennessee's players who have come into games off the bench have scored 405 total points thus far this season. Against New Orleans the bench outscored the Privateers 33-4.

Middle Tennessee's bench has outscored the opponents in four of the last seven games.

NEWCOMERS GUIDING BLUE RAIDERS...

Juniors James Washington and Rod Emanuel and freshmen James Gallman and J.T. Sulton have played in every game this season. Between the four of them they have scored 572 points and had 11 double-figure scoring games. Washington has scored 10 or more points in all but five games this season and has one game with 20 points.

2009-10 SBC Preseason Coaches Poll
First-place votes in parenthesis

East Division
1. WKU (12).....77 points
2. Troy (1) .....62 points
3. Middle Tennessee ..... 53 points
4. South Alabama .....40 points
5. Florida Atlantic.....21 points
6. FIU .....20 points

West Division
1. North Texas (9).....85 points
2. Denver (1).....73 points
3. Louisiana-Lafayette (1).....56 points
4. UALR (1) .....53 points
5. Louisiana-Monroe (1) .....45 points
6. Arkansas State .....36 points
7. New Orleans.....17 points

2008-09 Preseason All-SBC Team

First Team
Nate Rohnert, Denver
Desmond Yates, Middle Tennessee
Eric Tramiel, North Texas
Brandon Hazzard, Troy
A.J. Slaughter, WKU

Second Team
Chris Gradnigo, Louisiana-Lafayette
Josh White, North Texas
Richard Delk, Troy
Sergio Kerusch, WKU
Steffphon Pettigrew, WKU

Third Team
Donald Boone, Arkansas State
Tony Hooper, Louisiana-Monroe
Malcolm Thomas, Louisiana-Monroe
Michael Vogler, Troy
Jeremy Evans, WKU

Player of the Year
AJ Slaughter, WKU

Tracking the Blue Raiders...

Opponent	Big Lead	Big Deficit	Best Run	Opp. Run	Record
King College	93-70 (23)	19-29 (10)	8-0	9-0	1-0
at Ohio University	0	11-0 (11)	13-2	11-0	1-1
at Marshall	54-51 (3)	23-16 (7)	11-3	14-2	1-2
Lamar University	66-52 (14)	14-6 (8)	23-6	6-0	2-2
at North Carolina A&T	6-4 (2)	46-34(12)	11-0	16-8	2-3
Cumberland University	87-50 (37)	10-7 (3)	20-0	3-0	3-3
at UAB	39-24 (5)	64-59 (5)	10-5	8-0	3-4
Belmont	24-22 (2)	83-71 (12)	8-0	8-0	3-5
Tennessee	2-0 (2)	72-48 (24)	7-1	17-2	3-6
SIU Edwardsville	83-58 (25)	6-2 (4)	14-7	6-2	4-6
Howard	52-19 (33)	0	20-5	15-4	5-6
at New Orleans*	41-30 (11)	12-4 (8)	18-0	8-0	6-6
Louisiana-Lafayette*	67-54 (13)	33-29 (4)	10-0	4-0	7-6
at Vanderbilt	2-0 (2)	73-53 (20)	11-5	11-4	7-7
at Arkansas State*	52-47 (5)	63-58 (5)	8-2	8-0	7-8
at UALR*	54-37 (17)	19-15 (4)	18-0	12-4	8-8
Florida International*	12-9 (3)	47-30 (17)	8-0	16-5	8-9
Florida Atlantic*	51-40 (11)	27-20 (7)	19-2	12-7	8-10
Western Kentucky*	0-0	0-0	0-0	0-0	0-0
at Louisiana-Monroe*	0-0	0-0	0-0	0-0	0-0
at Western Kentucky* (ESPN2)	0-0	0-0	0-0	0-0	0-0
New Orleans*	0-0	0-0	0-0	0-0	0-0
North Texas*	0-0	0-0	0-0	0-0	0-0
Troy*	0-0	0-0	0-0	0-0	0-0
at South Alabama*	0-0	0-0	0-0	0-0	0-0
Denver*	0-0	0-0	0-0	0-0	0-0
Houston Baptist	0-0	0-0	0-0	0-0	0-0
at Troy*	0-0	0-0	0-0	0-0	0-0
South Alabama*	0-0	0-0	0-0	0-0	0-0
at Florida International*	0-0	0-0	0-0	0-0	0-0
at Florida Atlantic*	0-0	0-0	0-0	0-0	0-0

MEDIA INFORMATION

Blue Raider basketball is on the air! The 2009-10 basketball season marks the fourth year of the Blue Raider Network under the umbrella of a joint venture between Middle Tennessee athletics and Nelligan Sports Marketing. Nelligan started managing the exclusive athletics marketing rights in January 2007.

The Blue Raider Network, which actually debuted in the early 1960s, is blessed with two flagship stations for men's basketball and football. The local flagship is WGNS 1450 AM in Murfreesboro, and 560 AM .

Middle Tennessee fans throughout the southeast region also can follow their favorite teams on WMOT FM 89.5, which reaches a three-state area.

The combination of the three stations provides coverage to Middle Tennessee sports fans in a 100-mile radius of Murfreesboro.

WGNS and 560 AMcarry all Blue Raider men's basketball games along with the Kermit Davis radio show.

WGNS, which made its return to carrying Blue Raider athletics in 2005, blankets the local area by reaching to McMinnville to the east, Columbia to the west, and Gallatin to the north.

All Blue Raider men's basketball broadcasts can also be heard on the Internet at GoBlueRaiders.com.

CHIP WALTERS

Play-by-Play

Chip Walters begins his 18th season in the booth for Middle Tennessee and his first as the "Voice of the Blue Raiders." Walters, who spent the previous six years as a color analyst for football, took over the play-by-play duties for football and men's basketball in April 2009.

Walters holds the third-longest tenure for Middle Tennessee broadcasters behind only the late Monte Hale and current women's basketball and baseball broadcaster Dick Palmer.

In addition to these duties, Walters hosts the Rick Stockstill and Kermit Davis radio shows, emcees various Blue Raider events, and is the host of the Two-Minute Drill on GoBlueRaiders.com. Walters also sells corporate sponsorships for Nelligan Sports Marketing.

Pregame Interviews

Middle Tennessee players will not be available for any media activities on the day of the game at home or away; however, head coach Kermit Davis will be available following the team's gameday preparation practice. Media are suggested to contact Jessica Stauffacher in advance to arrange this interview.

Postgame Interviews

The Middle Tennessee locker room is closed at home and on the road. Requested players will be made available in the media room at all home games following a 10-minute cooling off period. Head Coach Kermit Davis will be brought to the media room and then he will conduct his postgame radio show at press row.

GLOBAL SPORTS CHALLENGE...

The Blue Raiders ended the Global Sports Challenge 1-3, its one win was against Lamar 74-66. Marshall, North Carolina A&T, Ohio and Lamar competed in the exemption tournament along with the Blue Raiders.

CHARITY STRIPE GOOD FOR MT...

Middle Tennessee has shot 60 percent or better in all but four games this season. The Blue Raiders shot a season high 87 percent at Ohio after going 20 for 23.

2009-10 SBC Statistics

Through January 10, 2010

Team

	All	SBC
Scoring	9th (68.5)	9th (66.0)
Scoring Defense	1st (65.2)	1st (59.2)
Scoring Margin	t3rd (+3.2)	2nd (+6.8)
Field Goal %	8th (.435)	8th (.437)
Field Goal % Def.	9th (.449)	1st (.392)
Free Throw %	1st (.753)	2nd (.793)
3-Pt. Field Goal %	6th (.365)	3rd (.417)
3-Pt. Field Goal % Def.	5th (.333)	1st (.233)
Rebounding Margin	1st (+3.4)	1st (+7.7)
Assists	9th (11.4)	5th (12.3)
Assist/Turnover Ratio	8th (+0.6)	5th (0.9)
Steals	11th (5.7)	12th (4.0)
Blocks	12th (2.3)	11th (2.3)

Individual

	All	SBC
Scoring		
Montarrio Haddock	12th (13.6)	13th (14.7)
James Washington	24th (11.3)	-
Rebounds		
Montarrio Haddock	12th (5.9)	t7th (7.0)
Field Goal Percentage		
Montarrio Haddock	12th (.511)	11th (.552)
Free-Throw Percentage		
Montarrio Haddock	3rd (.857)	5th (.909)
Desmond Yates	-	1st (1.000)
3-Point Field Goals Percentage		
James Gallman	14th (.394)	1st (.571)
3-Point Field Goals Made		
James Washington	14th (1.8)	14th (1.8)
James Gallman	-	t11th (2.0)
Assists		
James Washington	9th (3.6)	9th (3.3)
Assist/Turnover Ratio		
James Washington	10th (1.3)	
Steals		
James Washington	9th (1.6)	-
Blocked Shots		
Trevor Ottley	7th (1.2)	t10 (1.3)

FRESHMAN GETS FIRST START...

Freshman James Gallman became the first freshman to start a game for the Blue Raiders this season. Gallman started against Marshall but did not have big numbers as he had in the previous two games due to foul trouble.

SCORING DROUGHTS RESULT IN LOSSES...

In each half of Middle Tennessee's game at Ohio the Blue Raiders were outscored 11-0 in the first five minutes of action. Middle Tennessee did recover later cutting the lead to five twice and took a 13-2 run to end the first half down by just four-points.

After going on an 11-0 run in the second half to cut the North Carolina A&T lead the Blue Raiders had only two field goals from the 6:32 to the 1:17 mark of the second half and ended up losing the game by nine points.

HADDOCK FOR 20...

Senior Montarrio Haddock picked up his second straight 20-point game as he scored a season-high 25 against Ohio.

NEWCOMERS START STRONG...

Three of Middle Tennessee's top four scorers in its opening game are new to the team this season. Junior James Washington and freshmen James Gallman and J.T. Sulton accounted for 56 of the Blue Raiders 93 points with Washington leading the team with 24.

HOT FROM BEHIND THE ARC...

Middle Tennessee made 13 three-point shots in the season opener with King College. The team was just two shy of tying the record for threes made in a game and three away from breaking it. Washington and Gallman accounted for nine of the shots from behind the mark. Washington went 5 for 6 while Gallman was 4 for 8.

SULTON STRONG ON BOTH SIDES OF BALL...

Freshman J.T. Sulton was just three rebounds short of a double-double in his first collegiate game. Sulton had 14 points and a team high seven rebounds in the season opener against King College.

FRESHMAN FIRST...

Freshman John David Little's first collegiate basket came after a goaltending call against King College.

NUMEROLOGY

3

Middle Tennessee head coach Kermit Davis is No. 3 on the school's all-time wins list with 125 victories.

7

Middle Tennessee has seven newcomers on the 2009-10 squad.

27

Middle Tennessee senior forward Desmond Yates has 27 career games with 20 or more points. The Blue Raiders are 19-8 in those contests.

32

Middle Tennessee's 32 Sun Belt Conference road wins are the third-most of any league member since 2002-03 - Kermit Davis' first season at Middle Tennessee.

39

Blue Raiders are 39-1 under Kermit Davis when scoring 80 or more points.

51

Number of points needed by senior forward Desmond Yates to become the school's all-time leading scorer.

263

Career wins for Kermit Davis as head coach.

419

Consecutive games Middle Tennessee has made at least one 3-point field goal.

1,000

Desmond Yates (1,571) joined an elite group of 1,000-point scorers at Middle Tennessee and is on pace to become the all-time leading scorer.

PICKED THIRD IN EAST...

Middle Tennessee was picked to finish third following a vote of the league's head coaches.

The Blue Raiders followed Western Kentucky, who received 12 of the 13 first place votes, and Troy, who were picked to finish at the top of the East Division.

PRESEASON HONORS...

Senior Desmond "Boogie" Yates was named to the First Team All-Sun Belt Preseason team. Yates was the only Blue Raider named to the preseason team after rounding out the 2008-09 season as a First Team selection.

The Somerville, Tenn., native reached 1,000 points in his career as a junior while scoring 550 points during the season. Yates also had 145 total rebounds, 13 blocks and 20 steals during the 2008-09 campaign.

IT'S ALL IN THE LETTER J...

Six players on the 2009-10 squad have first or last names that begin with the letter J (James Gallman, Matt Joines, Josh Jones, John David Little, J.T. Sulton, James Washington).

DID YOU KNOW...

Middle Tennessee has hit at least one 3-pointer in 419 consecutive games. The last time the Blue Raiders failed to hit a shot from beyond the arc was Jan. 20, 1996 at Morehead State.

YATES' SCORING BINGES KEY VICTORIES...

Desmond "Boogie" Yates has registered 27 games with 20-plus points in his career and the Blue Raiders are 19-8 in those games. He has scored double figures in 81 of 107 career games (77 percent). He had a string of 15 consecutive double figure scoring games snapped with eight vs. Tennessee (11/21/08) after getting into early foul trouble. He has scored double figures in 59 of 62 overall. He has been the team's leading scorer in 54 of 104 career games.

CLOSING IN ON RECORD...

Desmond "Boogie" Yates needs just 51 points to surpass Robert Taylor and become Middle Tennessee's All-Time leading scorer.

WHAT'S IN A NAME?...

Junior forward Desmond Yates' nickname is "Boogie," which he says was given to him by his grandmother when he was 1-year-old. Yates isn't sure why his grandmother gave him the particular nickname but he has always liked it and prefers to go by "Boogie," as opposed to Desmond.

"Boogie" Nights



Junior forward Desmond "Boogie" Yates has 26 career games with 20-plus points, including 11during the 2008-09 season. The Blue Raiders are 19-7 in those games. Following is a game-by-game look at such games:

Date	Opponent	Points	W/L
12/11/09	#9 Tennessee	26	L
12/8/09	Belmont	20	L
02/26/09	FIU	23	W
02/07/09	Houston Baptist	32	W
01/24/09	New Orleans	22	L
01/08/09	Florida Atlantic	20	W
12/31/08	North Texas	25	W
12/22/08	Missouri State	22	W
12/20/08	UC-Irvine	22	W
12/15/08	UT-Martin	21	L
12/11/08	Troy	27	W
12/07/08	SIU-Edwardsville	25	W
11/14/08	Trevecca	20	W
03/05/08	UL-Monroe	22	W
02/14/08	South Alabama	26	W
02/04/08	Arkansas State	28	W
01/24/08	UL-Monroe	24	L
01/19/08	New Orleans	30	W
01/16/08	Troy	24	W
01/05/08	Denver	23	W
12/18/07	FIU	23	W
12/12/07	Belmont	20	W
12/01/07	Houston	21	L
02/15/07	FIU	21	L
01/17/07	Arkansas State	23	L
01/13/07	New Orleans	21	W
11/27/06	Belmont	23	W

Wins by SBC members since 2002-03 (including SBC Tourn.)

1.	Western Kentucky	101
2.	South Alabama	81
3.	Louisiana-Lafayette	81
4.	**Middle Tennessee**	**74**
5.	UALR	71
6.	Denver	58
6.	North Texas	59
8.	New Orleans	58
9.	Arkansas State	48
10.	Troy	34
10.	FIU	35
12.	Florida Atlantic	23
12.	Louisiana-Monroe	24

ROAD wins of SBC members since 2002-03

1.	South Alabama	34
t2.	**Middle Tennessee**	**32**
t2.	Western Kentucky	32
4.	UALR	28
5.	Louisiana-Lafayette	25
6.	North Texas	23
7.	Arkansas State	17
8.	New Orleans	16
9.	Troy	15
10.	Denver	12
11.	FIU	9
12.	Florida Atlantic	7
13.	Louisiana-Monroe	6

RECORD WATCH

MIDDLE TENNESSEE CAREER RECORDS WATCH

Scoring

Rank	Player	Pts
1.	Robert Taylor (1989-93)	1,622
2.	Kerry Hammonds (1984-89)	1,616
3.	**Desmond Yates (2006-)**	**1,571**
4.	Tommy Gunn (2000-04)	1,528
5.	Willie Brown (1966-69)	1,524
6.	Randy Henry (1985-89)	1,484
7.	Ken Trickey (1951-55)	1,456
8.	Tim Sisneros (1972-76)	1,426
8.	Chris Rainey (1986-89)	1,426
10.	Greg Joyner (1976-79)	1,424
11.	Sleepy Taylor (1974-78)	1,421
12.	Jerry Beck (1978-82)	1,401
13.	Tim Gaither (1992-96)	1,318
14.	Kevin Kanaskie (2005-09)	1,251
15.	Bob Burden (1958-61)	1,242
16.	John Price (1953-59)	1,215
17.	Warren Kidd (1990-93)	1,165
18.	Kim Cooksey (1984-86)	1,160
19.	Harry Gupton (1949-52)	1,154
20.	Ty Baynham (1985-88)	1,125
21.	Fred Allen (1973-76)	1,108
22.	Doug Shrader (1953-56)	1,094
23.	Render Carden (1953-56)	1,090
24.	Chris Harris (1978-82)	1,070
25.	Lee Nosse (1997-02)	1,056

Field Goal Percentage Leaders

Rank	Player	Total
1.	Warren Kidd (496-747)	.664
2.	**Theryn Hudson (260-428)**	**.607**
3.	Jerry Beck (513-866)	.592
4.	Bob Martin (331-577)	.574
5.	Kyle Young (318-555)	.573
6.	Quincy Vance (376-661)	.569
7.	**Desmond Yates (635-1146)**	**.554**

3-PT Field Goal Percentage Leaders

Rank	Player	Total
1.	Chris Rainey (180-382)	.471
2.	Jonathan Whitworth (63-144)	.438
3.	Adam Vogelsberg (68-163)	.417
4.	Nod Carter (106-257)	.412
5.	Kelvin Hammonds (73-181)	.403
t6.	Tommy Gunn (185-469)	.394
t6.	Torrey Moore (87-221)	.394
t6.	**Desmond Yates (72-184)**	**.391**

Drawing a crowd

Top 5 attendance marks for Middle Tennessee men's basketball games in the 37th season playing in Murphy Center.

#	Attend.	Opponent	Date
1	11,807	Western Kentucky	02/26/04
2	11,802	Tennessee	11/21/08
3	11,800	Tennessee Tech	02/08/75
4	11,600	Austin Peay	01/26/74
5	11,520	Western Kentucky	03/01/75
5	11,520	Tennessee	03/18/88

2009-10 Statistics

RECORD:	OVERALL	HOME	AWAY	NEUTRAL
ALL GAMES	8-10	6-4	2-6	0-0
CONFERENCE	3-3	1-2	2-1	0-0
NONCONFERENCE	5-7	5-2	0-5	0-0

##	Player	GP-GS	Min.-Avg.	FG-A	Pct.	3FG-A	Pct.	FT-A	Pct.	OR-DR-Tot	Avg.	PF	FO	A	TO	Blk.	Stl.	Pts	Avg.
04	O'Neil, Calvin	18-14	475-26.4	29-76	.382	1-4	.250	24-38	.632	35-36-71	3.9	29	1	32	24	1	13	83	4.6
05	Emanuel, Rod	18-16	438-24.3	42-121	.347	16-55	.291	22-37	.595	1-67-68	3.8	38	1	25	35	3	9	122	6.8
10	Williams, Demario	13-3	150-11.5	6-28	.214	1-3	.333	3-5	.600	2-15-17	1.3	12	0	11	10	1	4	16	1.2
15	Washington, James	18-14	590-32.8	52-146	.356	28-81	.346	62-85	.729	6-41-47	2.6	48	2	68	48	1	27	194	10.8
22	Little, John David	9-0	39-4.3	8-13	.615	3-4	.750	2-5	.400	0-6-6	0.7	0	0	2	1	0	0	21	2.3
23	Murray, David	10-0	21-2.1	3-7	.429	0-1	.000	0-0	.000	0-1-1	0.1	3	0	0	1	2	0	6	0.6
24	Haddock, Montarrio	17-14	451-26.5	81-160	.506	12-30	.400	64-75	.853	36-70-106	6.2	51	1	22	37	1	15	238	14.0
30	Sulton, J.T.	18-2	319-17.7	42-82	.512	0-4	.000	25-35	.714	34-44-78	4.3	53	3	2	24	2	10	109	6.1
31	Yates, Desmond	11-11	295-26.8	66-141	.468	13-34	.382	16-18	.889	19-17-36	3.3	43	4	6	11	2	3	161	14.6
32	Ottley, Trevor	17-5	280-16.5	21-55	.382	0-0	.000	14-23	.609	25-46-71	4.2	43	1	9	25	21	14	56	3.3
33	Joines, Matt	3-0	3-1.0	0-0	.000	0-0	.000	2-2	1.000	0-1-1	0.3	0	0	0	0	0	0	2	0.7
34	Gallman, James	18-3	379-21.1	44-109	.404	28-74	.378	31-37	.838	5-28-33	1.8	35	1	23	28	0	7	147	8.2
44	Anuna, K.C.	2-0	2-1.0	1-1	1.000	0-0	.000	0-0	.000	0-0-0	0.0	0	0	0	1	0	0	2	1.0
45	Hudson, Theryn	9-8	139-15.4	23-36	.639	0-0	.000	3-6	.500	15-17-32	3.6	28	1	1	10	8	2	49	5.4
50	Jones, Josh	9-0	18-2.0	4-9	.444	0-0	.000	0-0	.000	5-0-5	0.6	7	0	1	2	1	1	8	0.9
TM	TEAM.....									30-32-62	3.4	1			6			0	
	Total.....	18		422-984	.429	102-290	.352	268-366	.732	213-421-634	35.2	391	15	202	263	43	105	1214	67.4
	Opponents.....	18		396-876	.452	97-290	.334	281-443	.634	154-410-564	31.3	345	-	210	271	62	107	1170	65.0

SCORE BY PERIODS:	1st	2nd	OT	Total
Middle Tennessee	565	649	-	1214
Opponents	555	615	-	1170

DEADBALL REBOUNDS:	OFF	DEF	TOTAL
Middle Tennessee	36	0	36
Opponents	67	1	68

TEAM STATISTICS

	MT	OPP
Scoring		
Scoring	1214	1170
Points per game	67.4	65.0
Scoring margin	+2.4	-
FIELD GOALS		
Attempted	422-984	396-876
Field goal pct	.429	.452
3 POINT FG		
Attempted	102-290	97-290
3-point FG pct	.352	.334
3-pt FG made per game	5.7	5.4
FREE THROWS		
Attempted	268-366	281-443
Free throw pct	.732	.634
F-Throws made per game	14.9	15.6
REBOUNDS		
Total	634	564
Rebounds per game	35.2	31.3
Rebounding margin	+3.9	-
ASSISTS		
Total	202	210
Assists per game	11.2	11.7
TURNOVERS		
Total	263	271
Turnovers per game	14.6	15.1
Turnover margin	+0.4	-
Assist/turnover ratio	0.8	0.8
STEALS		
Total	105	107
Steals per game	5.8	5.9
BLOCKS		
Total	43	62
Blocks per game	2.4	3.4
ATTENDANCE		
Total	37646	31550
Home games-Avg/Game	10-3765	8-3944

RESULTS

Date	Opponent	W/L	Score	Attendance
11/13/09	KING COLLEGE	W	93-73	2400
#11/15/09	at Ohio Bobcats	L	68-81	3355
#11/17/09	at Marshall	L	60-63	4598
#11/19/09	LAMAR	W	74-66	2717
#11/23/09	at North Carolina A&T	L	56-65	189
11/27/09	CUMBERLAND	W	87-54	2658
12/2/09	at UAB	L	64-65	3207
12/08/09	BELMONT	L	71-83	2738
12/11/09	TENNESSEE	L	54-75	14516
12/13/09	SIU EDWARDSVILLE	W	83-58	2200
12/22/09	HOWARD	W	69-51	2412
*12/31/09	at New Orleans	W	63-58	365
*1/2/10	LOUISIANA	W	68-58	2501
1/04/10	at Vanderbilt	L	53-73	12383
*1/7/10	at Arkansas State	L	67-69	1634
*1/9/10	at UALR	W	66-52	4114
*1/14/10	FIU	L	58-65	2614
*1/16/10	FLORIDA ATLANTIC	L	60-61	2890

- Global Sports Challenge
* - Sun Belt Conference Match

2009-10 Sun Belt Statistics

RECORD:	OVERALL	HOME	AWAY	NEUTRAL
CONFERENCE	3-3	1-2	2-1	0-0

##	Player	GP-GS	Min.-Avg.	FG-A	Pct.	3FG-A	Pct.	FT-A	Pct.	OR-DR-Tot	Avg.	PF	FO	A	TO	Blk.	Stl.	Pts	Avg.
04	O'Neil, Calvin	6-6	180-30.0	11-27	.407	1-1	1.000	10-17	.588	14-20-34	5.7	7	0	14	15	0	4	33	5.5
05	Emanuel, Rod	6-5	144-24.0	15-39	.385	3-16	.188	7-14	.500	0-22-22	3.7	12	0	6	12	2	3	40	6.7
10	Williams, Demario	5-2	51-10.2	1-7	.143	0-0	.000	0-0	.000	0-1-1	0.2	5	0	2	2	0	0	2	0.4
15	Washington, James	6-3	189-31.5	12-45	.267	7-25	.280	24-32	.750	3-16-19	3.2	21	1	24	10	1	5	55	9.2
24	Haddock, Montarrio	5-4	145-29.0	27-52	.519	4-9	.444	20-23	.870	16-23-39	7.8	15	0	7	11	1	5	78	15.6
30	Sulton, J.T.	6-0	106-17.7	13-22	.591	0-0	.000	7-9	.778	13-14-27	4.5	14	0	0	10	0	3	33	5.5
31	Yates, Desmond	6-6	154-25.7	31-71	.437	7-17	.412	11-12	.917	9-7-16	2.7	25	3	4	5	2	2	80	13.3
32	Ottley, Trevor	5-2	85-17.0	4-14	.286	0-0	.000	7-12	.583	7-14-21	4.2	14	0	3	5	7	4	15	3.0
34	Gallman, James	6-1	126-21.0	13-28	.464	10-22	.455	6-9	.667	1-11-12	2.0	11	0	8	12	0	3	42	7.0
45	Hudson, Theryn	2-1	16-8.0	2-3	.667	0-0	.000	0-0	.000	1-3-4	2.0	4	0	0	3	2	0	4	2.0
50	Jones, Josh	2-0	4-2.0	0-1	.000	0-0	.000	0-0	.000	0-0-0	0.0	0	0	0	0	0	1	0	0.0
TM	TEAM.....									10-13-23	3.8	0			1			0	
	Total.....	6		129-309	.417	32-90	.356	92-128	.719	74-144-218	36.3	128	4	68	86	15	30	382	63.7
	Opponents.....	6		118-280	.421	25-92	.272	102-149	.685	49-122-171	28.5	120	-	58	75	18	43	363	60.5

SCORE BY PERIODS:	1st	2nd	OT	Total
Middle Tennessee	176	206	-	382
Opponents	181	182	-	363

DEADBALL REBOUNDS:	OFF	DEF	TOTAL
Middle Tennessee	19	0	19
Opponents	16	1	17

TEAM STATISTICS

	MT	OPP
Scoring		
Scoring	382	363
Points per game	63.7	60.5
Scoring margin	+3.2	-
FIELD GOALS		
Attempted	129-309	118-280
Field goal pct	.417	.421
3 POINT FG		
Attempted	32-90	25-92
3-point FG pct	.356	.272
3-pt FG made per game	5.3	4.2
FREE THROWS		
Attempted	92-128	102-149
Free throw pct	.719	.685
F-Throws made per game	15.3	17.0
REBOUNDS		
Total	218	171
Rebounds per game	36.3	28.5
Rebounding margin	+7.8	-
ASSISTS		
Total	68	58
Assists per game	11.3	9.7
TURNOVERS		
Total	86	75
Turnovers per game	14.3	12.5
Turnover margin	-1.8	-
Assist/turnover ratio	0.8	0.8
STEALS		
Total	30	43
Steals per game	5.0	7.2
BLOCKS		
Total	15	18
Blocks per game	2.5	3.0
ATTENDANCE		
Home games-Avg/Game	8005	6113
Home games-Avg/Game	3-2668	3-2038

RESULTS

Date	Opponent	W/L	Score	Attendance
*12/31/09	at New Orleans	W	63-58	365
* 1/2/10	LOUISIANA	W	68-58	2501
*1/7/10	at Arkansas State	L	67-69	1634
*1/9/10	at UALR	W	66-52	4114
*1/14/10	FIU	L	58-65	2614
*1/16/10	FLORIDA ATLANTIC	L	60-61	2890

* - Sun Belt Conference Match

Roster

NUMERICAL LISTING

NO.	NAME	POS.	HT.	WT.	CL	HOMETOWN/LAST SCHOOL
4	Calvin O'Neil	G	6-4	190	r-Sr.	Newark, N.J./Lutheran Christian Academy
5	Rod Emanuel	G	6-3	180	Jr.	Orlando, Fla./Santa Fe CC
10	Demario Williams	G	6-4	190	So.	Culleoka, Tenn./Culleoka HS
15	James Washington	G	6-0	170	Jr.	St. Louis, Mo./Indian Hills CC
22	John David Little	G	6-3	180	Fr.	Olive Branch, Miss./Olive Branch HS
23	David Murray	G/F	6-4	210	Fr.	Leeds, Ala./Leeds HS
24	Montarrio Haddock	F	6-5	230	Sr.	Greenville, N.C./Brunswick CC
30	J.T. Sulton	F	6-7	205	Fr.	Yazoo City, Miss./Yazoo City HS
31	Desmond Yates	F	6-7	220	r-Sr.	Somerville, Tenn./Fayette-Ware HS
32	Trevor Ottley	F	6-9	210	Jr.	Hays, Kan./Garden City CC
33	Matt Joines	G	6-4	180	Sr.	Murfreesboro, Tenn./Hanover College
34	James Gallman	G	5-11	190	Fr.	Knoxville, Tenn./Fulton HS
44	K.C. Anuna	F	6-3	210	Jr.	Nashville, Tenn./McGavock HS
45	Theryn Hudson	C	6-10	245	r-Sr.	La Vergne, Tenn./La Vergne HS
50	Josh Jones	F	6-9	230	Sr.	Greenville, N.C./Brunswick CC
	Zane Gibson	G	6-2	175	Fr.	Chattanooga, Tenn./Baylor School
	Jason Jones	G/F	6-6	200	r-So.	Memphis, Tenn./UTEP
	James Oden	G	6-3	188	Jr.	Murfreesboro, Tenn./Lipscomb

ALPHABETICAL LISTING

NO.	NAME	POS.	HT.	WT.	CL	HOMETOWN/LAST SCHOOL
44	K.C. Anuna	F	6-3	210	Jr.	Nashville, Tenn./McGavock HS
5	Rod Emanuel	G	6-3	180	Jr.	Orlando, Fla./Santa Fe CC
34	James Gallman	G	5-11	190	Fr.	Knoxville, Tenn./Fulton HS
	Zane Gibson	G	6-2	175	Fr.	Chattanooga, Tenn./Baylor School
24	Montarrio Haddock	F	6-5	230	Sr.	Greenville, N.C./Brunswick CC
45	Theryn Hudson	C	6-10	245	r-Sr.	La Vergne, Tenn./La Vergne HS
33	Matt Joines	G	6-4	180	Sr.	Murfreesboro, Tenn./Hanover College
	Jason Jones	G/F	6-6	180	r-So.	Memphis, Tenn./UTEP
50	Josh Jones	F	6-9	230	Sr.	Greenville, N.C./Brunswick CC
22	John David Little	G	6-3	180	Fr.	Olive Branch, Miss./Olive Branch HS
23	David Murray	G/F	6-4	210	Fr.	Leeds, Ala./Leeds HS
	James Oden	G	6-3	188	Jr.	Murfreesboro, Tenn./Lipscomb Univ.
4	Calvin O'Neil	G	6-4	190	r-Sr.	Newark, N.J./Lutheran Christian Academy
32	Trevor Ottley	F	6-9	210	Jr.	Hays, Kan./Garden City CC
30	J.T. Sulton	F	6-7	205	Fr.	Yazoo City, Miss./Yazoo City HS
15	James Washington	G	6-0	170	Jr.	St. Louis, Mo./Indian Hills CC
10	Demario Williams	G	6-4	190	So.	Culleoka, Tenn./Culleoka HS
31	Desmond Yates	F	6-7	220	r-Sr.	Somerville, Tenn./Fayette-Ware HS

COACHING STAFF

Head Coach: Kermit Davis (Mississippi State, 1982)
Assistant Coach: Win Case (Univ. of Science and Arts of Oklahoma, 1986)
Assistant Coach: Artie Pepelea (Wisconsin-Parkside, 1994)
Assistant Coach: Al Pinkins (North Carolina State, 1998)
Director of Operations: Mike Scutero (Central Florida, 2004)

PRONUNCIATION GUIDE

Theryn Hudson .....THAIR-an
Montarrio Haddock.....Mon-Tear-E-O
Trevor **Ottley** .....Ot-LEE
Demario Williams .....D-Mar-E-O
Artie **Pepelea**.....Puh-Pale-uh

TV/RADIO SPEED CHART



4 - CALVIN O'NEIL
6-4 ■ 190 ■ r-SR
Newark, N.J.

5 - ROD EMANUEL
6-3 ■ 180 ■ JR
Orlando, Fla.



10 - DEMARIO WILLIAMS
6-4 ■ 190 ■ SO
Culleoka, Tenn.

15 - JAMES WASHINGTON
5-10 ■ 170 ■ JR
St. Louis, Mo.

22 - JOHN DAVID LITTLE
5-10 ■ 180 ■ FR
Olive Branch, Miss.



23 - DAVID MURRAY
6-4 ■ 210 ■ FR
Leeds, Ala.



24 - MONTARRIO HADDOCK
6-5 ■ 230 ■ SR
Greenville, N.C.



30 - J.T. SULTON
6-7 ■ 205 ■ FR
Yazoo City, Mo.



31 - DESMOND YATES
6-7 ■ 225 ■ r-SR
Somerville, Tenn.

32 - TREVOR OTTLEY
6-9 ■ 210 ■ JR
Hays, Kan.

33 - Matt Joines
6-4 ■ 180 ■ SR
Murfreesboro, Tenn.

34 - JAMES GALLMAN
5-11 ■ 190 ■ FR
Knoxville, Tenn.



44 - KC Anuna
6-3 ■ 205 ■ JR
Nashville, Tenn.



45 - THERYN HUDSON
6-10 ■ 245 ■ r-SR
La Vergne, Tenn.



50 - JOSH JONES
6-9 ■ 230 ■ SR
Greenville, N.C.

KERMIT DAVIS
Head Coach
Eighth season

WIN CASE
Assistant Coach
Second season

ARTIE PEPELEA III
Assistant Coach
Fourth season

AL PINKINS
Assistant Coach
Seventh season

MIKE SCUTERO
Director of Operations
First season

TRENDS

Overall Record	8-10
When the Blue Raiders ...	**they are...**
Play day games	2-1
Play night games	6-9
Lead at halftime	6-0
Trail at halftime	2-9
Tied at halftime	0-1
Lead with 5:00 remaining	8-1
Trail with 5:00 remaining	0-8
Tied with 5:00 remaining	0-1
In overtime	0-0
Shoot better from field than opponent	6-2
Shoot worse from field than opponent	2-8
Shoot same from field as opponent	0-0
Shoot better from 3-point than opponent	6-2
Shoot worse from 3-point than opponent	2-8
Shoot same from 3-point as opponent	0-0
Shoot better from line than opponent	7-6
Shoot worse from line than opponent	1-4
Shoot same from line as opponent	0-0
Outrebound opponent	7-4
Are outrebounded by opponent	1-4
Are even in rebounds with opponent	0-2
Have more offensive rebounds than opponent	6-8
Have fewer offensive rebounds than opponent	1-2
Have the same number of offensive rebounds	1-0
Have more defensive rebounds than opponent	6-4
Have fewer defensive rebounds than opponent	1-6
Have the same number of defensive rebounds	1-0
Have more assists than opponent	6-3
Have fewer assists than opponent	1-7
Have same number of assists	1-0
Commit fewer turnovers than opponent	4-4
Commit more turnovers than opponent	2-6
Commit the same number of turnovers	2-0
Bench outscores opponent's	8-4
Bench is outscored by opponent's	0-6
Bench points are even	0-0
Shoot 50 percent or better	2-0
Shoot less than 50 percent	6-10
Allow opponent to shoot 50 percent or better	0-4
Hold opponent to below 50 percent	8-6

Points Scored/Allowed Summary

Record When Scoring		Record When Allowing
0-0	**40-49**	0-0
0-4	**50-59**	6-0
4-5	**60-69**	1-6
1-1	**70-79**	1-2
2-0	**80-89**	0-2
1-0	**90-99**	0-0
0-0	**100+**	0-0

Record When Margin Is ...

1 (pt.)	2	3	4	5	6
0-2	0-1	0-1	0-0	1-0	0-0
7	**8**	**9**	**10-15**	**16-20**	**20+**
0-1	1-0	0-1	2-2	1-1	3-1

Record By Month

Nov.	Dec.	Jan.	Feb.	March
3-3	3-3	2-4	0-0	0-0

Record By Day of the Week

Sun.	Mon.	Tue.	Wed.	Thur.	Fri.	Sat.
1-1	0-2	1-2	0-1	2-2	2-1	2-1

Miscellaneous Statistics

		Games	Double Figure Scoring	20-Pt. Games	Double Figure Reb(Ast)	Double Doubles
4	O'Neil	18	1	-	-	-
5	Emanuel	18	3	2	-	-
15	Washington	18	10	2	(1)	-
24	Haddock	17	12	4	2	2
30	Sulton	18	5	-	-	-
31	Yates	11	9	2	-	-
32	Ottley	17	1	-	-	-
34	Gallman	18	6	-	-	-
45	Hudson	9	2	-	-	-

Starting Lineups

O'Neil, Emanuel, Washington, Haddock, Hudson 3-1
O'Neil, Emanuel, Haddock, Gallman, Hudson 0-1
Emanuel, Williams, Washington, Haddock, Hudson 0-1
Emanuel, Washington, Haddock, Sulton, Hudson 0-1
Emanuel, Washington, Haddock, Yates, Ottley 0-1
Washington, Haddock, Sulton, Yates, Gallman 0-1
O'Neil, Emanuel, Washington, Haddock, Yates 1-2
O'Neil, Emanuel, Washington, Yates, Ottley 2-1
O'Neil, Emanuel, Williams, Yates, Ottley 1-0
O'Neil, Emanuel, Williams, Haddock, Yates 1-0
O'Neil, Haddock, Yates, Gallman, Hudson 0-1

TEAM HIGH/LOWS

MIDDLE TENNESSEE HIGHS

POINTS	93	King College (11/13/09)
FG MADE	31	CUMBERLAND (11/27/09)
FG ATT.	69	CUMBERLAND (11/27/09)
FG PERCENTAGE	.549 (28-51)	King College (11/13/09)
3 PT FG MADE	13	King College (11/13/09)
3 PT FG ATTEMPTS	25	at North Carolina A&T (11/23/09)
3 PT FG PERCENTAGE	.692 (9-13)	SIU EDWARDSVILLE (12/13/09)
FT MADE	24	King College (11/13/09)
FT ATTEMPTS	30	King College (11/13/09)
FT PERCENTAGE	.889 (16-18)	SIU EDWARDSVILLE (12/13/09)
REBOUNDS	46	FLORIDA ATLANTIC (1/16/10)
ASSISTS	16	2x, last CUMBERLAND (11/27/09)
STEALS	10	2x, last HOWARD (12/22/09)
BLOCKED SHOTS	6	FLORIDA ATLANTIC (1/16/10)
TURNOVERS	21	3x, last at North Carolina A&T (11/23/09)
FOULS	31	at Ohio Bobcats (11/15/09)

OPPONENT HIGHS

POINTS	83	BELMONT (12/08/09)
FG MADE	28	BELMONT (12/08/09
FG ATTEMPTS	58	King College (11/13/09)
FG PERCENTAGE	.596 (28-47)	BELMONT (12/08/09)
3 PT FIELD GOALS MADE	12	at North Carolina A&T (11/23/09)
3 PT FG ATTEMPTS	33	at North Carolina A&T (11/23/09)
3 PT FG PERCENTAGE	.563 (9-16)	BELMONT (12/08/09)
FT MADE	29	at Ohio Bobcats (11/15/09)
FT ATTEMPTS	40	at Ohio Bobcats (11/15/09)
FT PERCENTAGE	.833 (20-24)	at New Orleans (12/31/09)
REBOUNDS	39	at Ohio Bobcats (11/15/09)
ASSISTS	18	2x, last at Vanderbilt (1/04/10)
STEALS	12	LOUISIANA (1/2/10)
BLOCKED SHOTS	10	at Vanderbilt (1/04/10)
TURNOVERS	28	CUMBERLAND (11/27/09)
FOULS	24	2x, last CUMBERLAND (11/27/09)

MIDDLE TENNESSEE LOWS

POINTS	53	at Vanderbilt (1/04/10)
FG MADE	17	at North Carolina A&T (11/23/09)
FG ATTEMPTS	42	LOUISIANA (1/2/10)
FG PERCENTAGE	.304 (17-56)	at North Carolina A&T (11/23/09)
3 PT FIELD GOALS MADE	3	2x, last FLORIDA ATLANTIC (1/16/10)
3 PT FG ATTEMPTS	7	FLORIDA ATLANTIC (1/16/10)
3 PT FG PERCENTAGE	.174 (4-23)	FIU (1/14/10)
FT MADE	7	2x, last at Vanderbilt (1/04/10)
FT ATTEMPTS	12	2x, last at Vanderbilt (1/04/10)
FT PERCENTAGE	.464 (13-28)	FLORIDA ATLANTIC (1/16/10)
REBOUNDS	29	BELMONT (12/08/09)
ASSISTS	5	at North Carolina A&T (11/23/09)
STEALS	2	at Marshall (11/17/09)
BLOCKED SHOTS	0	2x, last FIU (1/14/10)
TURNOVERS	9	CUMBERLAND (11/27/09)
FOULS	18	3x, last HOWARD (12/22/09)

OPPONENT LOWS

POINTS	51	HOWARD (12/22/09)
FG MADE	14	at UALR (1/9/10)
FG ATTEMPTS	38	CUMBERLAND (11/27/09)
FG PERCENTAGE	.292 (14-48)	at UALR (1/9/10)
3 PT FIELD GOALS MADE	2	LOUISIANA (1/2/10)
3 PT FG ATTEMPTS	10	HOWARD (12/22/09)
3 PT FG PERCENTAGE	.143 (2-14)	LOUISIANA (1/2/10)
FT MADE	8	HOWARD (12/22/09)
FT ATTEMPTS	15	FIU (1/14/10)
FT PERCENTAGE	.381 (8-21)	HOWARD (12/22/09)
REBOUNDS	24	LOUISIANA (1/2/10)
ASSISTS	4	HOWARD (12/22/09)
STEALS	2	2x, last SIU EDWARDSVILLE (12/13/09)
BLOCKED SHOTS	0	BELMONT (12/08/09)
TURNOVERS	10	2x, last at Vanderbilt (1/04/10)
FOULS	12	HOWARD (12/22/09)

The Last Time a Blue Raider ...

Scored 30+ Points
Desmond Yates (32) vs. Houston Baptist (2/07/09)
Scored 40+ Points
Milton Dean (41) vs. Southeast Missouri (1/14/94)
Grabbed 15+ Rebounds
Lee Nosse vs. New Mexico State (15) (1/10/02)
Grabbed 20+ Rebounds
Napoleon Rhodes vs. UNC-Greensboro (20) (11/30/02)
Made 5+ 3-pointers
James Washington vs. King College (5-6) (11/13/09)
Tallied 10+ Assists
James Washington vs. Cumberland (11) (11/27/09)
Had a Double-Double
Montarrio Haddock vs. FIU (23 points, 10 rebounds) (1/14/10)
Had a Triple-Double
Roni Bailey vs. Lyon College (17 points, 11 rebounds, 10 assists) (12/03/94)

The Last Time the Blue Raiders ...

Scored 100+ Points
vs. Bryan College (115) (11/17/01)
Allowed 100+ Points
at Tennessee (109) (11/20/07)
Scored 50 or Less Points
vs. WKU (49) (02/28/09)
Held a Team Under 50 Points
vs. UALR (46) (02/07/08)
Shot Better Than 55%
vs. Missouri State (.558) (24-43) (12/22/08)
Held Opponent Under 40%
at UALR (.292) (14-48) (01/9/10)
Beat an Opponent by 20+ Points
vs. SIU Edwardsville (25) (12/15/09)
Had 45+ Rebounds
vs. Florida Atlantic (46) (01/16/10)

BOX SCORES

Game 1 — Murphy Center (2,400)

KING COLLEGE 73
MIDDLE TENNESSEE 93

Nov. 13, 2009 - Murfreesboro, Tenn.

KC(1-1)	FG	3FG	FT	REB	F	TP	A	T	B	S	MIN
11 Seymore, Jason*	1-2	1-2	2-2	0-2-2	2	5	1	0	0	0	22
20 McCargo, Craig*	5-13	1-6	3-4	0-0-0	2	14	3	2	0	1	31
30 Murray, Elisha*	2-6	1-4	3-4	1-1-2	3	8	2	4	0	1	28
33 Dockery, Josh*	7-12	5-9	0-1	2-4-6	2	19	1	1	0	0	33
53 Smith, Clarence*	6-15	0-0	3-4	1-3-4	5	15	3	1	0	2	30
23 Johnson, David	0-0	0-0	0-0	1-1-2	0	0	0	0	0	0	6
25 Blair, J.T.	2-3	1-2	0-0	0-0-0	1	5	1	0	0	0	16
31 Padgett, Josh	0-0	0-0	2-3	0-1-1	0	2	0	0	0	0	4
35 Kite, Stephen	0-4	0-1	1-2	4-2-6	1	1	0	3	0	1	15
41 Thomas, Brent	1-1	0-0	0-0	2-1-3	4	2	2	0	0	0	8
55 Cleland, Andrew	1-2	0-0	0-0	0-2-2	2	2	0	1	1	0	7
TEAM				2-2				1			
Totals.....	25-58	9-24	14-20	11-19-30	22	73	13	13	1	5	200

FG **1st Half:** 13-25 52.0% **2nd Half:** 12-33 36.4% **Game:** 43.1%
3-Pt. FG **1st Half:** 5-11 45.5% **2nd Half:** 4-13 30.8% **Game:** 37.5%
FT **1st Half:** 4-6 66.7% **2nd Half:** 10-14 71.4% **Game:** 70.0%

MT (1-0)	FG	3FG	FT	REB	F	TP	A	T	B	S	MIN
04 O'Neil, Calvin*	0-4	0-1	0-0	2-0-2	0	0	4	0	0	2	25
05 Emanuel, Rod*	2-5	2-2	0-0	0-2-2	2	6	4	2	0	0	25
15 Washington, J.*	8-10	5-6	3-4	0-2-2	2	24	1	5	0	0	33
24 Haddock, M.*	4-9	2-4	13-16	2-4-6	3	23	3	1	0	0	29
45 Hudson, Theryn*	1-1	0-0	0-0	0-5-5	4	2	0	1	2	0	17
10 Williams, Demario	0-0	0-0	0-0	0-1-1	2	0	2	1	0	0	9
22 Little, John David	1-1	0-0	0-1	0-0-0	0	2	1	0	0	0	2
23 Murray, David	1-1	0-0	0-0	0-1-1	0	2	0	0	0	0	4
30 Sulton, J.T.	5-9	0-1	4-5	2-5-7	2	14	0	1	1	0	23
32 Ottley, Trevor	0-0	0-0	0-0	0-2-2	1	0	0	0	1	2	7
33 Joines, Matt	0-0	0-0	0-0	0-0-0	0	0	0	0	0	0	0+
34 Gallman, James	5-9	4-8	4-4	0-1-1	2	18	1	1	0	1	24
44 Anuna, K.C.	1-1	0-0	0-0	0-0-0	0	2	0	1	0	0	1
50 Jones, Josh	0-1	0-0	0-0	0-0-0	0	0	0	0	0	0	1
TEAM				2-2-4							
Totals.....	28-51	13-22	24-30	8-25-33	18	93	16	13	4	5	200

FG **1st Half:** 13-25 52.0% **2nd Half:** 15-26 57.7% **Game:** 54.9%
3-Pt. FG **1st Half:** 7-11 63.6% **2nd Half:** 6-11 54.5% **Game:** 59.1%
FT **1st Half:** 5-7 71.4% **2nd Half:** 19-23 82.6% **Game:** 80.0%

Score by Periods	1st	2nd	Total
King College	35	38	73
Middle Tennessee	38	55	93

Game 2 — The Convo (3,355)

MIDDLE TENNESSEE 68
OHIO 81

Nov. 15, 2009 - Athens, Ohio

MT (1-1)	FG	3FG	FT	REB	F	TP	A	T	B	S	MIN
04 O'Neil, C.*	1-2	0-0	2-3	2-1-3	5	4	0	2	0	0	20
24 Haddock, M.*	9-16	3-6	4-4	0-7-7	3	25	0	0	0	0	32
45 Hudson, Theryn*	1-4	0-0	0-0	3-2-5	3	2	0	3	0	1	17
05 Emanuel, Rod*	1-7	0-3	2-4	0-5-5	4	4	1	2	0	0	34
15 Washington, J.*	3-8	1-5	4-4	0-1-1	5	11	1	5	0	1	24
10 Williams, Demario	0-4	0-1	0-0	0-2-2	0	0	2	2	0	1	18
22 Little, John David	0-1	0-0	0-0	0-0-0	0	0	0	0	0	0	1
23 Murray, David	0-0	0-0	0-0	0-0-0	0	0	0	0	0	0	0+
30 Sulton, J.T.	6-7	0-1	2-2	1-2-3	4	14	0	2	0	1	24
32 Ottley, Trevor	1-1	0-0	2-2	1-2-3	2	4	1	3	1	0	7
34 Gallman, James	0-5	0-3	4-4	0-1-1	5	4	2	2	0	0	23
TEAM				1-1-2							
Totals.....	22-55	4-19	20-23	8-24-32	31	68	7	21	1	4	200

TOTAL FG% **1st Half:** 9-24 37.5% **2nd Half:** 13-31 41.9% **Game:** 40.0%
3-Pt. FG% **1st Half:** 2-7 28.6% **2nd Half:** 2-12 16.7% **Game:** 21.1%
F Throw % **1st Half:** 14-17 82.4% **2nd Half:** 6-6 100% **Game:** 87.0%

Ohio (2-0)	FG	3FG	FT	REB	F	TP	A	T	B	S	MIN
01 WASHINGTON, D.*	8-14	0-0	2-5	3-3-6	2	18	1	3	0	0	29
12 VAN KEMPEN, K.*	1-1	0-0	0-0	0-2-2	4	2	1	2	0	0	15
02 COLEMAN, Steven*	6-12	1-3	8-9	2-2-4	5	21	3	4	0	4	26
05 COOPER, D.J.*	2-6	1-4	10-13	1-8-9	1	15	8	3	0	3	37
24 FREEMAN, Tommy*	3-4	2-3	3-5	0-1-1	2	11	1	1	0	1	32
03 BALTIC, Ivo	2-6	0-0	5-6	2-5-7	2	9	0	4	1	0	24
11 ADEDIPE, Adetunji	0-0	0-0	0-0	0-0-0	0	0	0	0	0	0	0+
23 KINNEY, Jay	2-5	0-1	1-2	0-0-0	3	5	1	1	0	0	17
30 KEELY, Reggie	0-2	0-0	0-0	0-1-1	2	0	0	2	0	0	13
44 SAYLES, Asown	0-0	0-0	0-0	0-1-1	1	0	0	0	1	0	7
Team				3-5-8							
Totals.....	24-50	4-11	29-40	11-28-39	22	81	15	20	2	8	200

FG **1st Half:** 11-26 42.3% **2nd Half:** 13-24 54.2% **Game:** 48.0%
3-Pt. FG **1st Half:** 2-7 28.6% **2nd Half:** 2-4 50.0% **Game:** 36.4%
FT **1st Half:** 14-23 60.9% **2nd Half:** 915-17 88.2% **Game:** 72.5%

Score by Periods	1st	2nd	Total
Middle Tennessee	34	34	68
Ohio	38	43	81

Game 3 — Cam Henderson Center (5,598)

MIDDLE TENNESSEE 60
MARSHALL 63

Nov. 17, 2009 - Huntingdon, W.V.

MT(1-2)	FG	3FG	FT	REB	F	TP	A	T	B	S	MIN
04 O'Neil, Calvin*	4-10	0-1	2-2	3-1-4	2	10	1	1	0	1	37
05 Emanuel, Rod*	3-6	2-3	3-4	0-4-4	1	11	2	3	0	0	32
24 Haddock, M.*	3-8	0-1	3-4	3-5-8	5	9	1	4	0	0	23
34 Gallman, James*	0-0	0-0	0-0	0-0-0	2	0	1	2	0	0	10
45 Hudson, Theryn*	1-3	0-0	2-2	2-2-4	5	4	0	2	1	0	12
10 Williams, Demario	1-2	0-0	0-0	0-1-1	1	2	1	1	0	0	12
15 Washington, James	5-8	2-3	2-2	0-2-2	4	14	4	2	0	1	33
30 Sulton, J.T.	3-7	0-1	0-0	1-2-3	5	6	0	3	0	0	17
32 Ottley, Trevor	2-6	0-0	0-1	1-2-3	2	4	1	3	1	0	24
TEAM				1-2-3							
Totals.....	22-50	4-9	12-15	11-21-32	27	60	11	21	2	2	200

FG **1st Half:** 9-26 34.6% **2nd Half:** 13-24 54.2% **Game:** 44.0%
3-Pt. FG **1st Half:** 3-6 50.0% **2nd Half:** 1-3 33.3% **Game:** 44.4%
FT **1st Half:** 8-11 72.7% **2nd Half:** 4-4 100% **Game:** 80.0%

MU (2-0)	FG	3FG	FT	REB	F	TP	A	T	B	S	MIN
00 MERTHIE, Darryl*	0-6	0-3	1-3	1-2-3	0	1	4	2	0	4	33
14 LUTZ, Chris*	1-5	1-5	0-0	0-2-2	0	3	1	1	0	1	28
23 JOHNSON, S.*	5-9	0-1	1-3	3-3-6	4	11	5	2	0	2	29
30 BAINES, Tirrell*	5-9	0-0	2-3	2-3-5	2	12	0	2	1	2	27
32 WILKERSON, Tyler*	5-9	1-2	0-2	2-2-4	4	11	1	3	0	0	20
01 HAYMON, Antonio	2-2	0-0	1-2	0-0-0	0	5	0	0	1	0	5
02 MILLER, Camden	1-3	1-3	1-2	1-0-1	2	4	1	1	0	0	11
03 PITTS, Damier	1-2	0-1	6-6	1-0-1	4	8	3	4	0	0	19
10 PENA, Dago	0-1	0-1	0-0	0-0-0	0	0	0	0	0	0	3
21 WHITESIDE, Hassan	2-6	0-0	4-8	4-6-10	1	8	0	1	4	0	23
45 SPIKES, Nigel	0-1	0-0	0-0	1-0-1	2	0	0	0	0	0	2
TEAM				1-1-2							
Totals.....	22-53	3-16	16-29	16-19-35	19	63	15	16	6	9	200

FG **1st Half:** 10-24 41.7% **2nd Half:** 12-29 41.4% **Game:** 41.5%
3-Pt. FG **1st Half:** 1-6 16.7% **2nd Half:** 2-10 20.0% **Game:** 18.8%
FT **1st Half:** 9-18 50.0% **2nd Half:** 7-11 63.6% **Game:** 55.2%

Score by Periods	1st	2nd	Total
Middle Tennessee	29	31	60
Marshall	30	33	63

Game 2 of the Global Sports Invitational

Game 4 — Murphy Center (2,717)

LAMAR 66
MIDDLE TENNESSEE 74

Nov. 19, 2009 - Murfreesboro, Tenn.

LU(12-1)	FG	3FG	FT	REB	F	TP	A	T	B	S	MIN
01 Miles, Anthony*	8-11	3-4	0-0	0-6-6	4	19	6	3	0	3	40
21 Harper, Charlie*	7-10	1-1	2-7	3-12-15	5	17	1	0	1	0	34
23 Harris, Kendrick*	5-13	1-6	3-4	0-1-1	3	14	1	2	0	0	33
24 Nabors, Justin*	3-9	0-2	0-0	1-1-2	2	6	2	3	0	2	30
55 Nwevo, Lawrence*	1-4	0-0	2-4	1-1-2	4	4	0	1	0	0	9
00 Mathis, Reggie	0-1	0-1	0-0	1-0-1	1	0	2	1	0	0	7
11 Wesley, Justin	0-0	0-0	0-0	0-0-0	0	0	0	1	0	0	5
22 Minor, Donley	1-2	0-0	0-0	1-0-1	1	2	0	1	0	0	8
35 Brown, Stan	0-2	0-0	0-0	0-1-1	1	0	0	1	0	0	11
52 Custer, Coy	1-3	0-0	2-4	1-1-2	3	4	1	2	0	0	23
Team								2		2	
Totals.....	26-55	5-14	9-19	10-23-33	24	66	13	15	1	5	200

FG **1st Half:** 13-28 46.4% **2nd Half:** 13-27 48.1% **Game:** 47.3%
3-Pt. FG **1st Half:** 3-7 42.9% **2nd Half:** 2-7 28.6% **Game:** 35.7%
FT **1st Half:** 2-9 22.2% **2nd Half:** -10 70.0% **Game:** 47.4%

MT (2-2)	FG	3FG	FT	REB	F	TP	A	T	B	S	MIN
04 O'Neil, Calvin*	1-6	0-0	1-2	0-1-1	1	3	1	3	0	1	25
05 Emanuel, Rod*	2-6	1-3	4-6	0-7-7	2	9	2	4	0	0	25
15 Washington, J.*	3-4	2-2	11-15	0-3-3	1	19	6	3	0	1	37
24 Haddock, M.*	8-16	1-2	0-0	5-1-6	3	17	0	1	0	1	21
45 Hudson, Theryn*	5-7	0-0	0-1	4-1-5	3	10	1	1	0	0	22
10 Williams, Demario	1-3	0-0	3-4	1-3-4	1	5	0	1	1	2	17
23 Murray, David	0-1	0-0	0-0	0-0-0	1	0	0	0	0	0	2
30 Sulton, J.T.	2-3	0-0	0-0	0-5-5	3	4	0	0	0	1	19
32 Ottley, Trevor	1-3	0-0	0-0	1-1-2	2	2	0	1	2	0	16
34 Gallman, James	2-4	0-2	1-1	0-0-0	1	5	1	1	0	0	16
TEAM				1-2-3							
Totals.....	25-53	4-9	20-29	12-24-36	18	74	11	15	3	6	200

FG **1st Half:** 12-25 48.0% **2nd Half:** 13-28 46.4% **Game:** 47.2%
3-Pt. FG **1st Half:** 2-4 50.0% **2nd Half:** 2-5 40.0% **Game:** 44.4%
FT **1st Half:** 11-16 68.8% **2nd Half:** 9-13 69.2% **Game:** 69.0%

Score by Periods	1st	2nd	Total
Lamar	31	35	66
Middle Tennessee	37	37	74

BOX SCORES

Game 5 — Corbett Sports Center

MIDDLE TENNESSEE 56
NORTH CAROLINA A&T 65

Nov. 23, 2009 - Greensboro, N.C.

MT(2-3)	FG	3FG	FT	REB	F	TP	A	T	B	S	MIN
05 Emanuel, Rod*	1-5	0-3	0-0	0-0-0	1	2	0	1	0	0	10
10 Williams, Demario*	1-4	0-0	0-1	0-3-3	1	2	0	3	0	0	13
15 Washington, J.*	5-11	2-7	5-8	0-3-3	4	17	3	7	0	3	34
24 Haddock, M.*	2-6	1-2	0-0	0-3-3	1	5	0	2	0	2	19
45 Hudson, Theryn*	1-2	0-0	0-0	2-0-2	3	2	0	0	0	1	12
04 O'Neil, Calvin	1-4	0-0	5-6	3-3-6	4	7	0	2	0	0	25
22 Little, John David	1-1	1-1	0-0	0-0-0	0	3	0	0	0	0	7
23 Murray, David	0-0	0-0	0-0	0-0-0	0	0	0	1	0	0	3
30 Sulton, J.T.	2-7	0-0	3-4	3-5-8	1	7	0	0	0	1	24
32 Ottley, Trevor	0-2	0-0	0-0	1-5-6	2	0	1	2	0	1	23
34 Gallman, James	3-14	3-12	2-2	2-3-5	3	11	1	1	0	1	30
TEAM				4-5-9				2			
Totals.....	17-56	7-25	15-21	15-30-45	20	56	5	21	0	9	198

FG **1st Half:** 8-27 29.6% **2nd Half:** 9-29 31.0% **Game:** 30.4%
3-Pt. FG **1st Half:** 2-10 20.0% **2nd Half:** 5-15 33.3% **Game:** 28.0%
FT **1st Half:** 6-8 75.0% **2nd Half:** 9-13 69.2% **Game:** 71.4%

NCAT (3-2)	FG	3FG	FT	REB	F	TP	A	T	B	S	MIN
33 UPCHURCH*	1-1	0-0	1-2	0-2-2	1	3	0	1	0	1	8
34 JOHNSON,R.*	3-12	1-7	0-0	0-2-2	1	7	0	1	1	1	27
23 COLEMAN,T.*	3-4	0-0	2-4	0-7-7	3	8	2	2	2	0	22
03 ALSTON,T.*	5-11	4-8	0-0	0-0-0	1	14	4	3	0	2	29
12 SIMPSON,N.*	1-6	1-5	0-0	0-3-3	2	3	2	4	0	1	29
05 JOSHUA,D.	5-11	3-7	5-6	1-7-8	2	18	1	3	0	0	31
10 HILL,M.	0-3	0-2	1-5	0-0-0	0	1	7	1	0	1	22
31 WITTER,A.	4-5	3-4	0-0	1-0-1	2	11	0	0	0	1	11
50 PORTER,J.	0-1	0-0	0-0	0-2-2	2	0	2	1	2	0	21
TEAM				3-4-7							
Totals.....	22-54	12-33	9-17	5-27-32	14	65	18	16	5	7	197

FG **1st Half:** 8-24 33.3% **2nd Half:** 14-30 46.7% **Game:** 40.7%
3-Pt. FG **1st Half:** 7-16 43.8% **2nd Half:** 5-17 29.4% **Game:** 36.4%
FT **1st Half:** 4-8 50.0% **2nd Half:** 5-9 55.6% **Game:** 52.9%

Score by Periods	1st	2nd	Total
Middle Tennessee	24	32	56
North Carolina A&T	27	38	65

Game 6 — Murphy Center (2,658)

CUMBERLAND 54
MIDDLE TENNESSEE 87

Nov. 27, 2009 - Murfreesboro, Tenn.

CU(1-6)	FG	3FG	FT	REB	F	TP	A	T	B	S	MIN
01 Aydoesi,Andrew*	3-8	1-2	1-2	0-2-2	3	8	1	3	0	1	26
02 Brinkley, Lamar*	1-2	0-0	5-10	1-7-8	4	7	0	4	0	0	28
10 Williamson, A.*	0-2	0-0	0-0	0-1-1	4	0	0	4	0	0	19
15 Simon, Walter*	2-4	0-1	2-2	1-3-4	4	6	0	5	1	0	29
20 Springer, Brandon*	8-12	2-3	6-9	2-4-6	2	24	2	6	0	1	36
04 Batalevic, Haris	2-4	2-3	0-0	0-3-3	2	6	2	4	1	0	24
05 Scott, Terrance	0-3	0-1	1-2	0-3-3	0	1	1	1	0	0	18
12 Pierce, Josh	0-1	0-1	0-0	0-1-1	1	0	0	0	0	0	9
23 Van Buren, Jimmy	0-0	0-0	1-2	1-0-1	0	1	0	0	0	0	1
33 Pettiford, Michael	0-2	0-0	1-2	1-3-4	4	1	1	1	1	0	10
TEAM				2-1-3							
Totals.....	16-38	5-11	17-29	8-28-36	24	54	7	28	3	2	200

FG **1st Half:** 8-16 50.0% **2nd Half:** 8-22 36.4% **Game:** 42.1%
3-Pt. FG **1st Half:** 2-4 50.0% **2nd Half:** 3-7 42.9% **Game:** 45.5%
FT **1st Half:** 12-17 70.6% **2nd Half:** 5-12 41.7% **Game:** 58.6%

MT (3-3)	FG	3FG	FT	REB	F	TP	A	T	B	S	MIN
04 O'Neil, Calvin*	0-2	0-0	2-2	1-0-1	3	2	0	0	0	0	14
05 Emanuel, Rod*	2-6	1-3	1-2	0-3-3	3	6	1	1	0	1	26
15 Washington, J.*	3-8	1-4	1-2	2-2-4	2	8	11	3	0	5	33
24 Haddock, M.*	5-10	0-1	3-3	2-2-4	4	13	0	0	0	1	16
45 Hudson, T.*	6-8	0-0	1-2	2-2-4	3	13	0	0	1	0	19
10 Williams, D.	0-3	0-1	0-0	0-1-1	1	0	2	0	0	1	11
22 Little, John David	2-3	1-1	0-1	0-3-3	0	5	0	1	0	0	9
23 Murray, David	0-3	0-1	0-0	0-0-0	1	0	0	0	1	0	4
30 Sulton, J.T.	4-8	0-0	4-5	3-3-6	2	12	1	1	0	1	21
32 Ottley, Trevor	3-4	0-0	1-2	2-2-4	1	7	0	2	1	1	16
33 Joines, Matt	0-0	0-0	0-0	0-0-0	0	0	0	0	0	0	1
34 Gallman, James	5-11	4-9	5-5	0-1-1	0	19	1	1	0	0	25
44 Anuna, K.C.	0-0	0-0	0-0	0-0-0	0	0	0	0	0	0	1
50 Jones, Josh	1-3	0-0	0-0	2-0-2	2	2	0	0	0	0	4
TEAM				1-1							
Totals.....	31-69	7-20	18-24	14-20-34	22	87	16	9	3	10	200

FG **1st Half:** 13-34 38.2% **2nd Half:** 18-35 51.4% **Game:** 44.9%
3-Pt. FG **1st Half:** 2-10 20.0% **2nd Half:** 5-10 50.0% **Game:** 35.0%
FT **1st Half:** 9-11 81.8% **2nd Half:** 9-13 69.2% **Game:** 75.0%

Score by Periods	1st	2nd	Total
Cumberland	30	24	54
Middle Tennessee	37	50	87

* Exhibition game for Cumberland - did not count on season record

Game 7 — Bartow Arena (3,207)

MIDDLE TENNESSEE 64
UAB 65

Dec. 2, 2009 - Birmingham, Ala.

MT(3-4)	FG	3FG	FT	REB	F	TP	A	T	B	S	MIN
24 Haddock, M.*	5-9	1-1	6-7	0-5-5	4	17	2	5	0	2	32
30 Sulton, J.T.*	3-6	0-0	0-0	3-2-5	4	6	0	2	0	0	21
45 Hudson, Theryn*	6-8	0-0	0-1	1-2-3	3	12	0	0	2	0	24
05 Emanuel, Rod*	3-5	3-4	0-0	0-5-5	1	9	0	3	0	0	20
15 Washington, J.*	2-9	1-3	2-2	0-0-0	2	7	4	5	0	2	40
04 O'Neil, Calvin	2-4	0-1	2-2	2-1-3	1	6	2	1	0	0	26
32 Ottley, Trevor	1-2	0-0	0-0	2-2-4	3	2	0	1	0	0	11
34 Gallman, James	1-7	0-3	3-3	0-4-4	2	5	1	0	0	1	26
TEAM				3-0-3							
Totals.....	23-50	5-12	13-15	11-21-32	20	64	9	17	2	5	200

FG **1st Half:** 12-30 40.0% **2nd Half:** 11-20 55.0% **Game:** 46.0%
3-Pt. FG **1st Half:** 2-6 33.3% **2nd Half:** 3-6 50.0% **Game:** 41.7%
FT **1st Half:** 3-4 75.0% **2nd Half:** 10-11 90.9% **Game:** 86.7%

UAB (7-1)	FG	3FG	FT	REB	F	TP	A	T	B	S	MIN
22 MOORE, Cameron*	2-4	0-0	1-2	1-1-2	1	5	0	0	1	0	17
35 CRAWFORD, H.*	4-7	1-2	3-3	0-1-1	4	12	2	1	0	1	19
01 JOHNSON, Aaron*	3-3	2-2	1-2	1-1-2	2	9	5	2	0	1	35
04 SANDERS, Jamarr*	3-9	2-5	0-0	0-4-4	1	8	4	0	1	1	35
24 MILLSAP, Elijah*	2-5	0-2	5-9	2-6-8	3	9	4	5	0	1	36
15 COOPER, Kenneth	5-8	0-0	1-3	1-3-4	4	11	0	2	0	0	23
34 DRAKE, George	3-10	0-4	5-6	2-1-3	1	11	1	0	2	3	35
TEAM				1-0-1				1			
Totals.....	22-46	5-15	16-25	7-18-25	16	65	16	11	4	7	200

FG **1st Half:** 10-25 40.0% **2nd Half:** 12-21 57.1% **Game:** 47.8%
3-Pt. FG **1st Half:** 2-8 25.0% **2nd Half:** 3-7 42.9% **Game:** 33.3%
FT **1st Half:** 7-10 70.0% **2nd Half:** 9-15 60.0% **Game:** 64.0%

Score by Periods	1st	2nd	Total
Middle Tennessee	29	35	64
UAB	29	36	65

Game 8 — Murphy Center (2,738)

BELMONT 83
MIDDLE TENNESSEE 71

Dec. 8, 2009 - Murfreesboro, Tenn.

Belmont (7-2)	FG	3FG	FT	REB	F	TP	A	T	B	S	MIN
03 BELCHER, Keaton*	2-5	1-3	1-2	0-2-2	1	6	1	0	0	1	25
13 HOUSE, Jon*	6-7	3-3	2-3	0-5-5	2	17	0	3	0	0	31
14 JOHNSON, Kerron*	3-5	0-0	5-6	0-6-6	3	11	5	0	0	1	23
21 CLARK, Ian*	6-9	3-5	5-6	0-4-4	2	20	4	3	0	0	29
34 HEDGEPETH, Mick*	4-7	0-0	5-7	1-4-5	3	13	1	5	0	0	24
01 HANLEN, Drew	0-2	0-1	0-0	0-1-1	1	0	4	2	0	0	17
12 DEJWOREK, Mike	0-1	0-0	0-0	0-0-0	0	0	0	0	0	0	0
23 SAUNDERS, Scott	4-5	0-0	0-2	2-1-3	2	8	0	4	0	1	16
30 NOACK, Trevor	0-0	0-0	0-0	1-0-1	1	0	0	1	0	0	2
32 CAMPBELL, Jordan	1-4	1-3	0-0	0-3-3	2	3	1	0	0	2	24
45 BAKER, Brandon	2-2	1-1	0-0	0-3-3	1	5	0	0	0	0	10
TEAM				1-1-2				1			
Totals.....	28-47	9-16	18-26	5-30-35	18	83	16	19	0	5	200

FG **1st Half: 16-26 61.5%** **2nd Half: 12-21 57.1%** **Game: 59.6%**
3-Pt. FG **1st Half: 6-10 60.0%** **2nd Half: 3-6 50.0%** **Game: 56.3%**
FT **1st Half: 0-1 0.0%** **2nd Half: 18-25 72.0%** **Game: 69.2%**

MT (3-5)	FG	3FG	FT	REB	F	TP	A	T	B	S	MIN
05 Emanuel, Rod*	1-4	1-2	1-2	0-5-5	5	4	1	1	0	2	26
15 Washington, J.*	1-12	0-6	0-0	1-1-2	3	2	4	0	0	1	38
24 Haddock, M.*	4-8	0-1	5-6	3-6-9	2	13	2	4	0	2	31
31 Yates, Desmond*	9-17	1-5	1-2	2-2-4	5	20	0	0	0	0	25
32 Ottley, Trevor*	4-7	0-0	0-0	2-2-4	5	8	1	5	0	1	17
04 O'Neil, Calvin	0-3	0-0	0-0	0-0-0	0	0	1	0	1	0	22
22 Little, John David	0-0	0-0	0-0	0-1-1	0	0	1	0	0	0	6
23 Murray, David	0-0	0-0	0-0	0-0-0	0	0	0	0	0	0	0+
30 Sulton, J.T.	0-3	0-1	0-1	0-1-1	3	0	0	1	1	0	9
34 Gallman, James	7-10	4-6	0-1	1-0-1	2	18	1	0	0	1	22
50 Jones, Josh	3-3	0-0	0-0	2-0-2	1	6	1	0	0	0	3
TEAM											
Totals.....	29-67	6-21	7-12	11-18-29	26	71	12	11	2	7	200

FG **1st Half:** 14-31 45.2% **2nd Half:** 15-36 41.7% **Game:** 43.3%
3-Pt. FG **1st Half:** 3-9 33.3% **2nd Half:** 3-12 25.0% **Game:** 28.6%
FT **1st Half:** 1-4 25.0% **2nd Half:** 6-8 75.0% **Game:** 58.3%

Score by Periods	1st	2nd	Total
Belmont	38	45	83
Middle Tennessee	32	39	71

BOX SCORES

Game 9 — Sommet Center (14,516)

NO. 9 TENNESSEE 75
MIDDLE TENNESSEE 54

Dec. 11, 2009 - Nashville, Tenn.

UT(7-1)	FG	3FG	FT	REB	F	TP	A	T	B	S	MIN
01 Smith, Tyler*	3-6	0-0	1-4	0-4-4	4	7	5	0	0	0	23
03 Maze, Bobby*	5-9	2-5	0-0	0-1-1	1	12	3	1	0	0	22
04 Chism, Wayne*	3-7	2-3	1-2	2-7-9	3	9	0	3	0	0	27
23 Tatum, Cameron*	3-4	1-1	2-3	1-1-2	3	9	1	1	0	0	17
32 Hopson, Scotty*	0-3	0-2	1-2	0-3-3	3	1	0	2	1	1	24
00 Woolridge, R.	1-2	0-0	2-2	1-2-3	1	4	0	0	0	1	8
10 Hubert, Michael	0-0	0-0	0-0	0-0-0	0	0	0	0	0	0	1
11 Cannington, Quinn	0-0	0-0	0-0	0-0-0	0	0	0	0	0	0	1
13 McBee, Skylar	0-2	0-2	4-4	0-1-1	1	4	0	0	0	0	17
21 Goins, Melvin	3-6	0-0	0-0	0-2-2	2	6	0	2	0	2	17
22 Pearl, Steven	0-2	0-0	0-0	1-0-1	0	0	0	0	0	0	2
30 Prince, J.P.	6-8	1-2	4-5	0-0-0	1	17	1	1	1	2	22
33 Williams, Brian	3-5	0-0	0-1	4-4-8	3	6	0	1	1	0	19
TEAM				2-2-1							
Totals.....	27-54	6-15	15-23	9-27-36	23	75	10	11	3	6	200

FG **1st Half:** 14-27 51.9% **2nd Half:** 13-27 48.1% **Game:** 50.0%
3-Pt. FG **1st Half:** 2-9 22.2% **2nd Half:** 4-6 66.7% **Game:** 40.0%
FT **1st Half:** 7-8 87.5% **2nd Half:** 8-15 53.3% **Game:** 65.2%

MT (3-6)	FG	3FG	FT	REB	F	TP	A	T	B	S	MIN
15 Washington, J.*	2-10	1-5	6-10	0-2-2	1	11	3	3	0	2	34
24 Haddock, M.*	1-6	0-2	1-2	1-3-4	4	3	2	2	0	0	31
30 Sulton, J.T.*	3-4	0-0	2-5	3-2-5	4	8	1	1	0	2	22
31 Yates, Desmond*	11-19	2-5	2-2	3-1-4	1	26	0	2	0	0	36
34 Gallman, James*	0-5	0-2	0-0	1-3-4	4	0	2	2	0	0	22
04 O'Neil, Calvin	1-2	0-0	0-1	2-4-6	2	2	2	0	0	0	21
05 Emanuel, Rod	1-5	0-3	0-0	0-1-1	0	2	1	1	0	0	11
22 Little, John David	0-1	0-0	0-0	0-0-0	0	0	0	0	0	0	3
23 Murray, David	0-0	0-0	0-0	0-0-0	0	0	0	0	0	0	2
32 Ottley, Trevor	1-3	0-0	0-0	1-4-5	2	2	0	0	3	1	17
50 Jones, Josh	0-0	0-0	0-0	1-0-1	0	0	0	0	0	0	1
TEAM				2-2-4	1			1			
Totals.....	20-55	3-17	11-20	14-22-36	19	54	11	12	3	5	200

FG **1st Half:** 11-27 40.7% **2nd Half:** 9-28 32.1% **Game:** 36.4%
3-Pt. FG **1st Half:** 3-10 30.0% **2nd Half:** 0-7 0.0% **Game:** 17.6%
FT **1st Half:** 5-9 55.6% **2nd Half:** 6-11 54.5% **Game:** 55.0%

Score by Periods	1st	2nd	Total
Tennessee	37	38	75
Middle Tennessee	30	24	54

Game 10 — Murphy Center (2,200)

SIU EDWARDSVILLE 58
MIDDLE TENNESSEE 83

Dec. 13, 2009 - Murfreesboro, Tenn.

UT(7-1)	FG	3FG	FT	REB	F	TP	A	T	B	S	MIN
01 STINEMAN, Kevin*	4-11	1-3	2-4	0-0-0	4	11	2	4	0	1	27
11 JONES, Stephen*	3-3	1-1	3-5	1-1-2	1	10	4	2	0	0	34
15 BOWLES, Denykco*	5-7	2-2	0-2	0-4-4	2	12	0	2	0	0	25
32 MAVRAK, D.*	1-2	0-0	0-0	0-1-1	0	2	0	1	0	1	13
33 YELOVICH,Mark*	1-8	0-5	7-10	1-5-6	0	9	1	2	2	0	35
00 MURPHY, LeShaun	2-5	0-1	0-0	0-5-5	3	4	0	3	1	0	17
02 MITCHELL, Anthony	2-2	1-1	0-0	0-0-0	2	5	0	1	0	0	7
04 RINCKER, Cody	0-2	0-2	0-0	1-1-2	2	0	0	1	0	0	4
12 BUNDALO, Nikola	2-4	0-0	1-1	1-2-3	1	5	0	0	1	0	10
23 BOARDEN, David	0-2	0-1	0-2	0-2-2	2	0	0	1	0	0	22
34 SCHNEIDER, Zeke	0-2	0-0	0-0	1-0-1	2	0	0	0	0	0	6
TEAM				1-1-2							
Totals.....	20-48	5-16	13-24	6-22-28	19	58	7	17	4	2	200

FG **1st Half:** 8-18 44.4% **2nd Half:** 12-30 40.0% **Game:** 41.7%
3-Pt. FG **1st Half:** 4-8 50.0% **2nd Half:** 1-8 12.5% **Game:** 31.3%
FT **1st Half:** 4-10 40.0% **2nd Half:** 9-14 64.3% **Game:** 54.2%

MT (4-6)	FG	3FG	FT	REB	F	TP	A	T	B	S	MIN
04 O'Neil, Calvin*	2-4	0-0	0-0	1-1-2	2	4	3	0	0	1	23
05 Emanuel, Rod*	7-13	2-2	4-4	0-7-7	3	20	4	0	1	0	35
15 Washington, J.*	4-5	3-4	0-0	0-1-1	1	11	2	0	0	1	29
24 Haddock, M.*	8-12	0-0	2-2	3-8-11	4	18	1	5	0	0	29
31 Yates, Desmond*	3-9	2-3	0-0	0-1-1	4	8	1	1	0	0	23
22 Little, John David	3-3	1-1	2-3	0-2-2	0	9	0	0	0	0	6
23 Murray, David	0-0	0-0	0-0	0-0-0	1	0	0	0	1	0	3
30 Sulton, J.T.	0-1	0-0	2-2	3-2-5	1	2	0	3	0	0	12
32 Ottley, Trevor	0-3	0-0	0-0	1-4-5	2	0	2	0	1	3	15
33 Joines, Matt	0-0	0-0	2-2	0-1-1	0	2	0	0	0	0	2
34 Gallman, James	2-6	1-3	4-5	0-1-1	2	9	1	3	0	0	20
50 Jones, Josh	0-1	0-0	0-0	0-0-0	4	0	0	1	1	0	3
TEAM				2-2							
Totals.....	29-57	9-13	16-18	8-30-38	24	83	14	13	4	5	200

FG **1st Half:** 11-26 42.3% **2nd Half:** 18-31 58.1% **Game:** 50.9%
3-Pt. FG **1st Half:** 4-6 66.7% **2nd Half:** 5-7 71.4% **Game:** 69.2%
FT **1st Half:** 10-11 90.9% **2nd Half:** 6-7 85.7% **Game:** 88.9%

Score by Periods	1st	2nd	Total
SIU Edwardsville	24	34	58
Middle Tennessee	36	47	83

Game 11 — Murphy Center (2,412)

HOWARD 51
MIDDLE TENNESSEE 69

Dec. 22, 2009 - Murfreesboro, Tenn.

HU (1-10)	FG	3FG	FT	REB	F	TP	A	T	B	S	MIN
00 WHITE,Curtis*	1-2	1-2	0-0	0-3-3	1	3	1	1	1	1	32
02 THOMPSON,Calvin*	5-12	2-3	3-4	1-2-3	1	15	0	2	0	1	28
13 PHILLIPS,Mike*	6-8	0-1	0-3	1-7-8	2	12	1	4	1	0	31
15 RILEY,Kyle*	2-8	0-2	0-0	1-5-6	1	4	1	2	0	0	30
54 KIRKPATRICK,Paul*	2-2	0-0	2-8	1-1-2	0	6	0	4	0	1	14
01 MUKOLE,Kandi	0-3	0-1	0-2	2-1-3	1	0	0	0	1	0	14
04 DICKERSON,Anton	0-0	0-0	0-0	0-0-0	0	0	0	1	0	0	3
12 BRAIMBRIDGE,Y.	0-0	0-0	0-0	0-0-0	0	0	0	0	0	0	1
21 COLLINS,Dadrian	0-2	0-1	0-0	0-0-0	0	0	0	2	0	0	10
22 LAWRENCE,Gary	1-1	0-0	2-2	1-0-1	2	4	1	2	1	0	12
25 PRINCE,C.J.	0-0	0-0	0-0	0-0-0	0	0	0	0	0	0	4
32 COOPER,Nate	0-0	0-0	0-0	0-0-0	2	0	0	0	0	0	2
42 DECOSTA,Charles	3-4	0-0	1-2	2-2-4	2	7	0	0	1	1	19
TEAM				1-0-1				2			
Totals.....	20-42	3-10	8-21	10-21-31	12	51	4	20	5	4	200

FG **1st Half:** 5-18 27.8% **2nd Half:** 15-24 62.5% **Game:** 47.6%
3-Pt. FG **1st Half:** 1-5 20.0% **2nd Half:2-5 40.0%** **Game:** 31.3%
FT **1st Half:** 3-9 33.3% **2nd Half:** 5-12 41.7% **Game:** 38.1%

MT (5-6)	FG	3FG	FT	REB	F	TP	A	T	B	S	MIN
04 O'Neil, Calvin*	3-4	0-0	0-2	3-3-6	1	6	4	0	0	3	25
05 Emanuel, Rod*	1-7	0-3	0-0	0-2-2	2	2	1	2	0	1	25
15 Washington, J.*	0-6	0-4	2-2	0-2-2	0	2	2	3	0	3	30
31 Yates, Desmond*	5-11	1-2	2-2	4-4-8	4	13	1	1	0	0	24
32 Ottley, Trevor*	4-6	0-0	2-4	4-2-6	4	10	0	3	2	0	21
10 Williams, Demario	2-3	1-1	0-0	0-2-2	0	5	1	0	0	0	15
22 Little, John David	1-3	0-1	0-0	0-0-0	0	2	0	0	0	0	4
23 Murray, David	1-1	0-0	0-0	0-0-0	0	2	0	0	0	0	1
24 Haddock, M.	3-4	0-0	5-6	0-2-2	2	11	3	1	0	2	24
30 Sulton, J.T.	1-3	0-0	0-0	1-0-1	5	2	0	0	0	1	10
34 Gallman, James	5-8	2-3	2-3	0-3-3	0	14	1	1	0	0	20
50 Jones, Josh	0-0	0-0	0-0	0-0-0	0	0	0	0	0	0	1
TEAM				3-1-4							
Totals.....	26-56	4-14	13-19	15-21-36	18	69	13	11	2	10	200

FG **1st Half:** 12-28 42.9% **2nd Half:** 14-28 50.0% **Game:** 46.4%
3-Pt. FG **1st Half:** 3-9 33.3% **2nd Half:** 1-5 20.0% **Game:** 28.6%
FT **1st Half:** 7-11 63.6% **2nd Half:** 6-8 75.0% **Game:** 68.4%

Score by Periods	1st	2nd	Total
Howard	14	37	51
Middle Tennessee	34	35	69

Game 12 — UNO Lakeside Arena(365)

MIDDLE TENNESSEE 63
NEW ORLEANS 58

Dec. 31, 2009 - New Orleans

MT (6-6, 1-0)	FG	3FG	FT	REB	F	TP	A	T	B	S	MIN
31 Yates, Desmond*	6-17	2-5	4-4	1-0-1	3	18	2	1	1	1	37
32 Ottley, Trevor*	2-4	0-0	0-1	1-2-3	4	4	0	1	1	1	21
04 O'Neil, Calvin*	2-3	0-0	0-1	1-3-4	2	4	2	2	0	0	26
05 Emanuel, Rod*	2-3	0-1	0-0	0-1-1	0	4	0	3	0	0	19
10 Williams, Demario*	0-2	0-0	0-0	0-0-0	3	0	1	1	0	0	14
15 Washington, James	3-9	2-4	2-2	0-4-4	3	10	3	1	0	0	32
30 Sulton, J.T.	4-5	0-0	4-5	3-3-6	3	12	0	2	0	1	22
34 Gallman, James	3-7	3-6	2-2	1-4-5	2	11	5	0	0	0	29
50 Jones, Josh	0-0	0-0	0-0	0-0-0	0	0	0	0	0	1	0
TEAM				2-6-8				1			
Totals.....	22-50	7-16	12-15	9-23-32	20	63	13	12	2	4	200

FG **1st Half:** 12-26 46.2% **2nd Half:** 15-24 62.5% **Game:** 44.0%
3-Pt. FG **1st Half:** 5-9 55.6% **2nd Half:** 2-7 28.6% **Game:** 43.8%
FT **1st Half:** 8-11 72.7% **2nd Half:** 4-4 100% **Game:** 80.0%

UNO (5-9, 0-3)	FG	3FG	FT	REB	F	TP	A	T	B	S	MIN
04 Mpondo, Johann*	4-7	0-0	7-8	2-4-6	3	15	2	2	0	3	33
45 Hart, Ejike*	3-4	0-0	1-2	1-4-5	4	7	0	2	0	0	29
00 Blair, Carl*	4-9	2-4	4-4	0-2-2	0	14	2	0	0	2	27
14 Carmouche, C.*	1-4	1-2	1-2	0-5-5	4	4	1	1	0	0	27
31 Humphrey, Billy*	4-10	1-5	5-6	0-5-5	2	14	4	4	1	1	34
13 Tyrna, Jaroslav	1-3	0-0	0-0	1-0-1	3	2	1	0	0	0	12
15 McDonald, Devin	0-4	0-2	2-2	1-0-1	0	2	0	1	0	0	25
22 Diggs, Quincy	0-1	0-1	0-0	0-0-0	0	0	0	1	0	0	7
55 Lewis, J.L.	0-0	0-0	0-0	0-0-0	2	0	0	0	0	0	6
TEAM				0-1-1							
Totals.....	17-42	4-14	20-24	5-21-26	18	58	10	11	1	6	200

FG **1st Half:** 10-25 40.0% **2nd Half:** 7-17 41.2% **Game:** 40.5%
3-Pt. FG **1st Half:** 2-8 25.0% **2nd Half:** 2-6 33.3% **Game:** 28.6%
FT **1st Half:** 6-7 85.7% **2nd Half:** 14-17 82.4% **Game:** 83.3%

Score by Periods	1st	2nd	Total
Middle Tennessee	37	26	63
New Orleans	28	30	58

BOX SCORES

Game 13 — Murphy Center (2,501)

LOUISIANA 58
MIDDLE TENNESSEE 68

Jan. 2, 2010 - Murfreesboro, Tenn.

UL (4-10, 1-2)	FG	3FG	FT	REB	F	TP	A	T	B	S	MIN
00 Batiste, Colby*	0-1	0-0	0-0	2-2-4	3	0	0	0	0	0	10
01 Johnson, Tyren*	4-13	0-3	2-9	2-3-5	3	10	4	6	0	2	39
02 Daigle, Randell*	2-7	1-5	2-2	1-0-1	3	7	1	1	0	4	31
22 Andrews, R.*	1-2	0-0	0-0	2-0-2	3	2	1	0	0	1	9
33 Gradnigo, Chris*	8-12	0-1	7-8	0-4-4	4	23	1	1	0	1	31
03 Bureau, Travis	1-2	0-1	0-0	0-1-1	0	2	1	0	1	1	21
12 Lago, Willie	1-3	1-3	0-0	0-0-0	1	3	0	0	0	0	7
20 Wallace, Courtney	1-4	0-0	1-5	1-2-3	2	3	0	1	0	1	25
44 Mitchell, Javan	0-1	0-0	0-0	0-0-0	1	0	0	0	0	0	4
55 McCoy, Ryan	3-5	0-1	2-2	0-1-1	3	8	1	1	0	2	23
TEAM				2-1-3							
Totals.....	21-50	2-14	14-26	10-14-24	23	58	9	10	1	12	200

FG	**1st Half:** 14-31 45.2%	**2nd Half:** 7-19 36.8%	**Game:** 42.0%
3-Pt. FG	**1st Half:** 1-7 14.3%	**2nd Half:** 1-7 14.3%	**Game:** 14.3%
FT	**1st Half:** 4-6 66.7%	**2nd Half:** 10-20 50.0%	**Game:** 53.8%

MT (7-6, 2-0)	FG	3FG	FT	REB	F	TP	A	T	B	S	MIN
04 O'Neil, Calvin*	2-4	0-0	4-6	3-4-7	0	8	4	4	0	1	33
05 Emanuel, Rod*	1-5	1-3	2-2	0-5-5	2	5	0	4	1	0	20
15 Washington, J.*	5-10	4-8	9-11	0-4-4	3	23	5	2	0	1	36
31 Yates, Desmond*	3-7	1-2	0-0	0-1-1	5	7	0	2	0	0	12
32 Ottley, Trevor*	0-1	0-0	4-6	2-4-6	4	4	2	1	2	0	27
10 Williams, Demario	0-1	0-0	0-0	0-0-0	0	0	0	0	0	0	5
24 Haddock, M.	3-5	1-1	0-0	3-3-6	3	7	2	2	0	1	24
30 Sulton, J.T.	5-7	0-0	1-1	2-2-4	3	11	0	2	0	1	25
34 Gallman, James	1-2	0-1	1-3	0-2-2	0	3	0	3	0	1	18
TEAM				1-1-2							
Totals.....	20-42	7-15	21-29	11-26-37	20	68	13	20	3	5	200

FG	**1st Half:** 8-22 36.4%	**2nd Half:** 12-20 60.0%	**Game:** 47.6%
3-Pt. FG	**1st Half:** 4-10 40.0%	**2nd Half:** 3-5 60.0%	**Game:** 46.7%
FT	**1st Half:** 9-14 64.3%	**2nd Half:** 12-15 80.0%	**Game:** 72.4%

Score by Periods	1st	2nd	Total
Louisiana	33	25	58
Middle Tennessee	29	39	68

Game 14 — Memorial Gym (12,383)

MIDDLE TENNESSEE 53
VANDERBILT 73

Jan. 4, 2010 - Nashville, Tenn.

MT (7-7)	FG	3FG	FT	REB	F	TP	A	T	B	S	MIN
31 Yates, Desmond*	7-14	0-2	0-0	1-2-3	4	14	0	2	0	1	33
32 Ottley, Trevor*	0-4	0-0	2-2	2-4-6	3	2	0	0	2	1	21
04 O'Neil, Calvin*	3-4	0-0	0-1	2-1-3	1	6	0	0	0	1	32
05 Emanuel, Rod*	3-13	1-8	0-1	1-4-5	2	7	2	3	0	2	25
15 Washington, J.*	4-10	3-7	2-4	0-6-6	2	13	3	2	0	2	36
10 Williams, Demario	0-2	0-0	0-0	1-1-2	1	0	1	0	0	0	4
22 Little, John David	0-0	0-0	0-0	0-0-0	0	0	0	0	0	0	1
23 Murray, David	1-1	0-0	0-0	0-0-0	0	2	0	0	0	0	2
24 Haddock, M.	2-4	0-1	2-2	1-1-2	1	6	1	1	0	0	19
30 Sulton, J.T.	0-2	0-0	1-2	1-1-2	5	1	0	0	0	0	11
34 Gallman, James	1-2	0-1	0-0	0-0-0	1	2	2	2	0	0	15
50 Jones, Josh	0-0	0-0	0-0	0-0-0	0	0	0	1	0	0	1
TEAM				3-1-4				2			
Totals.....	21-56	4-19	7-12	12-21-33	20	53	9	13	2	7	200

FG	**1st Half:** 11-31 35.5%	**2nd Half:** 10-25 40.0%	**Game:** 37.5%
3-Pt. FG	**1st Half:** 2-10 20.0%	**2nd Half:** 2-9 22.2%	**Game:** 21.1%
FT	**1st Half:** 5-7 71.4%	**2nd Half:** 2-5 40.0%	**Game:** 58.3%

VU (11-3)	FG	3FG	FT	REB	F	TP	A	T	B	S	MIN
24 WALKER, Andre*	1-1	0-0	0-0	0-3-3	2	2	3	1	1	1	25
44 TAYLOR, Jeffery*	3-7	0-0	8-12	2-3-5	0	14	4	1	1	0	25
04 OGILVY, A.J.*	4-7	0-0	2-2	0-2-2	5	10	2	0	2	1	14
00 BEAL, Jermaine*	4-8	3-6	0-0	0-3-3	0	11	3	2	0	0	26
01 TINSLEY, Brad*	2-6	0-4	1-1	1-2-3	1	5	2	3	1	1	29
03 EZELI, Festus	5-8	0-0	0-2	1-2-3	2	10	0	1	3	0	21
05 GOULBOURNE, L.	1-1	0-0	2-2	1-4-5	0	4	1	0	1	0	14
10 MERIWETHER, C.	0-0	0-0	0-0	0-0-0	0	0	0	0	0	0	0+
12 SMART, Jordan	0-0	0-0	0-0	0-0-0	0	0	0	0	0	0	0+
14 NOLL, Aaron	0-0	0-0	0-0	0-0-0	0	0	0	0	0	0	0+
21 MCCLELLAN, D.	1-3	0-1	0-0	0-0-0	0	2	0	1	0	0	7
23 JENKINS, John	4-8	3-6	2-2	0-3-3	1	13	1	0	0	0	26
33 TCHIENGANG, Steve	1-2	0-0	0-0	0-2-2	1	2	1	1	1	0	12
50 DUFFY, Joe	0-0	0-0	0-0	0-0-0	0	0	1	0	0	1	1
TEAM				2-2-4							
Totals.....	26-51	6-17	15-21	7-26-33	12	73	18	10	10	4	200

FG	**1st Half:** 17-28 60.7%	**2nd Half:** 9-23 39.1%	**Game:** 51.0%
3-Pt. FG	**1st Half:** 4-9 44.4%	**2nd Half:** 2-8 25.0%	**Game:** 35.3%
FT	**1st Half:** 3-5 60.0%	**2nd Half:** 12-16 75.0%	**Game:** 71.4%

Score by Periods	1st	2nd	Total
Middle Tennessee	29	24	53
Vanderbilt	41	32	73

Game 15 — Convocation Center (1,634)

MIDDLE TENNESSEE 67
ARKANSAS STATE 69

Jan. 7, 2010 - Jonesboro, Ark.

MT (7-8, 2-1)	FG	3FG	FT	REB	F	TP	A	T	B	S	MIN
24 Haddock, M.*	7-12	1-4	9-9	4-2-6	4	24	3	1	0	1	23
31 Yates, Desmond*	3-13	0-3	4-4	1-1-2	4	10	0	0	1	0	36
04 O'Neil, Calvin*	1-4	0-0	0-0	4-2-6	2	2	2	4	0	0	26
05 Emanuel, Rod*	8-18	1-5	3-6	0-6-6	3	20	3	0	1	1	39
15 Washington, J.*	1-3	1-3	0-0	1-1-2	5	3	3	3	0	2	26
10 Williams, Demario	0-1	0-0	0-0	0-1-1	1	0	0	0	0	0	14
30 Sulton, J.T.	0-1	0-0	0-0	3-1-4	3	0	0	3	0	0	12
32 Ottley, Trevor	1-1	0-0	1-1	1-1-2	2	3	0	0	1	0	8
34 Gallman, James	2-2	1-1	0-0	0-1-1	2	5	1	0	0	2	16
TEAM				2-1-3							
Totals.....	23-55	4-16	17-20	16-17-33	26	67	12	11	3	6	200

FG	**1st Half:** 11-27 40.7%	**2nd Half:** 12-28 42.9%	**Game:** 41.8%
3-Pt. FG	**1st Half:** 2-8 25.0%	**2nd Half:** 2-8 25.0%	**Game:** 25.0%
FT	**1st Half:** 7-10 70.0%	**2nd Half:** 10-10 100%	**Game:** 85.0%

ASU (8-7, 3-1)	FG	3FG	FT	REB	F	TP	A	T	B	S	MIN
15 Peterson, B.*	3-5	0-0	7-12	2-0-2	4	13	0	3	2	1	24
13 Adams, Martavius*	3-3	0-0	3-4	3-3-6	4	9	1	3	1	0	31
01 Reed, Brandon*	3-14	2-7	5-6	2-3-5	1	13	1	0	1	1	33
02 Finn, Trey*	3-8	2-4	0-0	3-7-10	1	8	2	2	0	2	38
12 Allison, Rashad*	4-8	0-2	7-8	0-1-1	2	15	4	4	0	0	37
05 Thomas, Jeremy	2-2	0-0	2-2	1-1-2	2	6	1	0	0	0	15
10 Sterrenberg, A.	1-1	0-0	2-2	0-0-0	1	4	0	0	0	0	12
44 Butler, Justin	0-0	0-0	1-2	0-2-2	2	1	0	0	2	0	10
TEAM				0-2-2							
Totals.....	19-41	4-13	27-36	11-19-30	17	69	9	12	6	4	200

FG	**1st Half:** 9-20 45.0%	**2nd Half:** 10-21 47.6%	**Game:** 46.3%
3-Pt. FG	**1st Half:** 3-9 33.3%	**2nd Half:** 1-4 25.0%	**Game:** 30.8%
FT	**1st Half:** 12-16 75.0%	**2nd Half:** 15-20 75.0%	**Game:** 75.0%

Score by Periods	1st	2nd	Total
Middle Tennessee	31	36	67
Arkansas State	33	36	69

Game 16 — Jack Stephens Center (4,114)

MIDDLE TENNESSEE 66
ARKANSAS-LITTLE ROCK 52

Jan. 9, 2010 - Little Rock, Ark.

MT (8-8, 3-1)	FG	3FG	FT	REB	F	TP	A	T	B	S	MIN
04 O'Neil, Calvin*	2-7	0-0	6-6	2-3-5	1	10	2	2	0	0	36
05 Emanuel, Rod*	3-5	1-2	0-0	0-5-5	4	7	2	1	0	0	22
10 Williams, Demario*	1-2	0-0	0-0	0-0-0	1	2	1	0	0	0	10
24 Haddock, M.*	6-12	0-0	1-2	1-8-9	2	13	2	1	0	0	35
31 Yates, Desmond*	4-7	2-2	0-0	1-2-3	5	10	2	0	0	1	15
15 Washington, J.	0-4	0-3	6-8	1-1-2	2	6	2	1	1	0	32
30 Sulton, J.T.	1-6	0-0	2-2	3-6-9	3	4	0	1	0	0	28
34 Gallman, James	5-8	4-6	0-0	0-2-2	2	14	0	3	0	0	18
50 Jones, Josh	0-1	0-0	0-0	0-0-0	0	0	0	0	0	0	4
TEAM				2-3-5							
Totals.....	22-52	7-13	15-18	10-30-40	20	66	11	9	1	1	200

FG	**1st Half:** 10-31 32.3%	**2nd Half:** 12-21 57.1%	**Game:** 42.3%
3-Pt. FG	**1st Half:** 1-5 20.0%	**2nd Half:** 6-8 75.0%	**Game:** 53.8%
FT	**1st Half:** 6-6 100%	**2nd Half:** 9-12 75.0%	**Game:** 83.3%

UALR (4-12, 0-5)	FG	3FG	FT	REB	F	TP	A	T	B	S	MIN
12 Jackson, Courtney*	1-6	0-1	5-7	4-7-11	2	7	1	1	0	0	26
24 Burton, Wayne*	1-1	0-0	0-2	0-1-1	4	2	0	2	0	0	9
11 Foster, Lionel*	1-3	0-2	2-3	0-1-1	1	4	2	0	0	2	31
21 Garcia-Mendoza, A.*	1-7	0-3	5-5	1-3-4	2	7	1	1	0	1	34
22 Bozeman, Solomon*	3-10	2-5	3-4	0-2-2	1	11	3	3	0	0	25
02 Stewart, Kelson	0-3	0-2	2-2	0-0-0	1	2	0	0	0	0	16
03 Cicic, Nikola	0-1	0-1	0-0	0-0-0	2	0	1	0	0	0	6
23 Davison, Ricky	3-7	2-5	2-2	2-0-2	1	10	3	1	0	0	22
33 Bails, Derrick	0-4	0-0	0-0	0-1-1	1	0	0	1	0	0	6
40 Thornton, Montrell	4-6	0-0	1-3	3-4-7	3	9	0	1	2	1	25
Team				0-2-2							
Totals.....	14-48	4-19	20-28	10-21-31	18	52	11	10	2	4	200

FG	**1st Half:** 7-22 31.8%	**2nd Half:** 7-26 26.9%	**Game:** 29.2%
3-Pt. FG	**1st Half:** 3-9 33.3%	**2nd Half:** 1-10 10.0%	**Game:** 21.1%
FT	**1st Half:** 12-17 70.6%	**2nd Half:** 8-11 72.7%	**Game:** 71.4%

Score by Periods	1st	2nd	Total
Middle Tennessee	27	39	66
UALR	29	23	52

Game 17 — Murphy Center (2,614)

FLORIDA INTERNATIONAL 65
MIDDLE TENNESSEE 58

Jan. 14, 2010 - Murfreesboro, Tenn.

FIU (6-14, 3-4)	FG	3FG	FT	REB	F	TP	A	T	B	S	MIN
02 Weaver, Stephon*	3-6	2-3	1-2	0-0-0	1	9	0	0	0	2	26
10 Otero, JC*	5-8	1-3	0-1	2-5-7	1	11	1	1	0	3	31
21 Essola, Cedric*	2-2	0-0	0-0	0-1-1	3	4	0	1	0	0	17
33 Miro, Steven*	2-2	0-0	0-0	0-0-0	3	4	0	1	0	1	15
34 Bright, Marlon*	3-6	0-1	0-0	4-6-10	2	6	2	1	0	0	36
03 Russell, Tremayne	2-4	0-0	0-1	0-3-3	5	4	0	5	1	2	17
04 Gary, Phil	2-4	0-1	4-6	0-2-2	4	8	4	5	0	2	27
05 Kee, Martavis	1-2	0-1	0-0	0-0-0	0	2	0	1	0	0	6
11 Roberts, Marvin	6-12	1-4	4-5	0-4-4	3	17	1	3	0	1	25
TEAM				1-3-4							
Totals.....	26-46	4-13	9-15	7-24-31	22	65	8	18	1	11	200

FG **1st Half:** 12-23 52.2% **2nd Half:** 14-23 60.9% **Game:** 56.5%
3-Pt. FG **1st Half:** 1-7 14.3% **2nd Half:** 3-6 50.0% **Game:** 30.8%
FT **1st Half:** 3-5 60.0% **2nd Half:** 6-10 60.0% **Game:** 60.0%

MT (8-9, 3-2)	FG	3FG	FT	REB	F	TP	A	T	B	S	MIN
04 O'Neil, Calvin*	1-3	0-0	0-0	2-1-3	2	2	2	2	0	1	23
05 Emanuel, Rod*	0-4	0-4	0-0	0-2-2	3	0	1	2	0	1	20
15 Washington, J.*	1-9	0-6	2-4	1-3-4	4	4	3	1	0	2	30
24 Haddock, M.*	7-15	1-3	8-8	4-6-10	3	23	0	4	0	1	37
31 Yates, Desmond*	7-12	1-2	1-2	4-1-5	3	16	0	1	0	0	34
10 Williams, Demario	0-1	0-0	0-0	0-0-0	0	0	0	1	0	0	8
30 Sulton, J.T.	2-2	0-0	0-0	1-1-2	1	4	0	2	0	0	9
32 Ottley, Trevor	0-1	0-0	0-0	0-1-1	2	0	0	1	0	1	9
34 Gallman, James	2-8	2-8	3-4	0-1-1	2	9	1	2	0	0	29
45 Hudson, Theryn	0-0	0-0	0-0	0-0-0	0	0	0	0	0	0	1
TEAM				0-2-2							
Totals.....	20-55	4-23	14-18	12-18-30	20	58	7	16	0	6	200

FG **1st Half:** 10-24 41.7% **2nd Half:** 10-31 32.3% **Game:** 36.4%
3-Pt. FG **1st Half:** 1-7 14.3% **2nd Half:** 3-16 18.8% **Game:** 17.4%
FT **1st Half:** 4-4 100% **2nd Half:** 10-14 71.4% **Game:** 77.8%

Score by Periods	1st	2nd	Total
FIU	28	37	65
Middle Tennessee	25	33	58

Game 18 — Murphy Center (2,890)

FLORIDA ATLANTIC 61
MIDDLE TENNESSEE 60

Jan. 16, 2010 - Murfreesboro, Tenn.

FAU (8-10, 4-3)	FG	3FG	FT	REB	F	TP	A	T	B	S	MIN
02 Taylor, Raymond*	3-9	3-8	1-4	0-3-3	0	10	4	3	0	0	30
05 Tucker, Alex*	4-7	0-1	0-0	1-1-2	3	8	6	2	0	1	35
22 Gantt, Greg*	2-5	1-1	0-3	0-0-0	3	5	0	1	0	1	26
23 Hughley, Sanchez*	3-9	1-3	4-4	0-6-6	4	11	1	3	0	2	30
40 Royster, Brett*	3-6	0-0	3-4	2-6-8	5	9	0	3	7	0	28
01 Richardson, Shavar	4-10	2-6	0-0	1-3-4	3	10	0	2	0	2	29
04 Mattison, Andre	0-0	0-0	0-0	0-0-0	0	0	0	0	0	0	1
21 McCoy, Jordan	2-5	0-0	4-5	0-3-3	4	8	0	0	0	0	14
35 Stewart, Darren	0-0	0-0	0-0	0-0-0	0	0	0	0	0	0	0+
50 Simpson, DeMonte	0-2	0-0	0-0	1-0-1	0	0	0	0	0	0	7
TEAM				1-1-2							
Totals.....	21-53	7-19	12-20	6-23-29	22	61	11	14	7	6	200

FG **1st Half:** 11-31 35.5% **2nd Half:** 10-22 45.5% **Game:** 39.6%
3-Pt. FG **1st Half:** 5-12 41.7% **2nd Half:** 2-7 28.6% **Game:** 36.8%
FT **1st Half:** 3-3 100% **2nd Half:** 9-17 52.9% **Game:** 60.0%

MT (8-10, 3-3)	FG	3FG	FT	REB	F	TP	A	T	B	S	MIN
04 O'Neil, Calvin*	3-6	1-1	0-4	2-7-9	0	7	2	1	0	2	36
24 Haddock, M.*	4-8	1-1	2-4	4-4-8	3	11	0	3	1	2	26
31 Yates, Desmond*	8-15	1-3	2-2	2-2-4	5	19	0	1	0	0	20
34 Gallman, James*	0-1	0-0	0-0	0-1-1	3	0	1	4	0	0	16
45 Hudson, Theryn*	2-3	0-0	0-0	1-3-4	4	4	0	3	2	0	15
05 Emanuel, Rod	1-4	0-1	2-6	0-3-3	0	4	0	2	0	1	24
15 Washington, James	2-10	0-1	5-7	0-3-3	4	9	8	2	0	0	33
30 Sulton, J.T.	1-1	0-0	0-1	1-1-2	1	2	0	0	0	1	10
32 Ottley, Trevor	1-7	0-0	2-4	3-6-9	2	4	1	2	3	2	20
TEAM				3 -0-3							
Totals.....	22-55	3-7	13-28	16-30-46	22	60	12	18	6	8	200

FG **1st Half:** 10-29 34.5% **2nd Half:** 12-26 46.2% **Game:** 40.0%
3-Pt. FG **1st Half:** 1-4 25.0% **2nd Half:** 2-3 66.7% **Game:** 42.9%
FT **1st Half:** 6-11 54.5% **2nd Half:** 7-17 41.2% **Game:** 46.4%

Score by Periods	1st	2nd	Total
Florida Atlantic	30	31	61
Middle Tennessee	27	33	60

INDIVIDUAL PLAYER HIGHS

#4 CALVIN O'NEIL

	Season	Career
Points	10, 2x, last at UALR (01/9/10)	21, at Troy (02/28/07)
Field Goals	4, at Marshall (11/17/09)	6, 4X (last 01/29/09)
3-Pt Field Goals	1, vs. Florida Atlantic (1/16/10)	2, 3X (last 01/29/09)
Free Throws	6, at UALR (01/9/10)	8, at Troy (02/28/07)
Rebounds	9, vs. Florida Atlantic (1/16/10)	9, 2x, last vs. FAU (1/16/10)
Assists	4, 3x, last vs. Louisiana (1/2/10)	6, 2X (last 02/22/07)
Steals	3, vs. Howard (12/22/09)	3, 6X (last 12/22/09)
Blocked Shots	-	1, 10X (last 01/08/09)
Minutes	37, at Marshall (11/17/09)	40, at New Orleans (01/13/07)

#5 Rod Emanuel

	Season	Career
Points	20,2x, last at Arkansas St. (1/7/10)	Same
Field Goals	8, at Arkansas State (1/7/10)	Same
3-Pt Field Goals	3, at UAB (12/2/09)	Same
Free Throws	4, 2x, last vs. SIUE (12/15/09)	Same
Rebounds	7, 2x, last vs. SIUE (12/15/09)	Same
Assists	4, 2x, last vs. SIUE (12/15/09)	Same
Steals	2, 2x, last at Vanderbilt (1/4/10)	Same
Blocked Shots	1, 4x, last vs. FAU (1/16/10)	Same
Minutes	39, at Arkansas State (1/7/10)	Same

#10 DEMARIO WILLIAMS

	Season	Career
Points	5, 2x, last vs. Howard (12/22/09)	12, at Troy (02/12/09)
Field Goals	2, vs. Howard (12/22/09)	4, at Troy (02/12/09)
3-Pt Field Goals	1, vs. Howard (12/22/09)	1, 5X (last 12/22/09)
Free Throws	3, vs. Lamar (11/19/09)	4, vs. North Texas (02/14/09)
Rebounds	4, vs. Lamar (11/19/09)	4, vs. SIU-Edwardsville (12/07/08)
Assists	2, vs. King College (11/13/09	5, vs. Trevecca (11/14/08)
Steals	2, vs. Lamar (11/19/09)	4, vs. SIU-Edwardsville (12/07/08)
Blocked Shots	1, vs. Lamar (11/19/09)	1, vs. North Texas (02/14/09)
Minutes	18, at Ohio (11/15/09)	25, at Troy (02/12/09)

#15 James Washington

	Season	Career
Points	24, vs. King College (11/13/09)	Same
Field Goals	8, vs. King College (11/13/09)	Same
3-Pt Field Goals	5, vs. King College (11/13/09)	Same
Free Throws	11, vs. Lamar (11/19/09)	Same
Rebounds	6, at Vanderbilt (1/4/10)	Same
Assists	11, vs. Cumberland (11/23/09)	Same
Steals	5, vs. Cumberland (11/23/09)	Same
Blocked Shots	1, at UALR (1/9/10)	Same
Minutes	40, at UAB (12/2/09)	Same

#22 John David Little

	Season	Career
Points	9, vs. SIU Edwardsville (12/15/09)	Same
Field Goals	3, vs. SIU Edwardsville (12/15/09)	Same
3-Pt Field Goals	1, 3x, last vs. SIUE (12/15/09)	Same
Free Throws	2, vs. SIU Edwardsville (12/15/09)	Same
Rebounds	3, vs. Cumberland (11/23/09)	Same
Assists	1, vs. King College (11/13/09)	Same
Steals	-	Same
Blocked Shots	-	Same
Minutes	9, vs. Cumberland (11/23/09)	Same

#23 David Murray

	Season	Career
Points	2, 3x, last at Vanderbilt (1/4/10)	Same
Field Goals	1, 3x, last at Vanderbilt (1/4/10)	Same
3-Pt Field Goals	-	Same
Free Throws	-	Same
Rebounds	1, vs. King College (11/13/09)	Same
Assists	-	Same
Steals	-	Same
Blocked Shots	1, 2x, last vs. SIUE (12/15/09)	Same
Minutes	4, 2x, last vs. CU (11/23/09)	Same

#24 MONTARRIO HADDOCK

	Season	Career
Points	25, at Ohio (11/15/09)	26, vs. North Texas (3/8/09)
Field Goals	9, at Ohio (11/15/09)	Same
3-Pt Field Goals	3, at Ohio (11/15/09)	Same
Free Throws	13, vs. King College (11/13/09)	Same
Rebounds	11, vs. SIU Edwardsville (12/15/09)	12, 2X (last 02/12/09)
Assists	3, 3x, last at Arkansas State (1/7/10)	5, at Denver (02/05/09)
Steals	2, 3x, last vs. Howard (12/22/09)	3, at Missouri State (12/22/08)
Blocked Shots	1, vs. Florida Atlantic (1/16/10)	Same
Minutes	37, vs. FIU (01/14/10)	Same

#30 J.T. Sulton

	Season	Career
Points	14, 2x, last at Ohio (11/15/09)	Same
Field Goals	6, at Ohio (11/15/09)	Same
3-Pt Field Goals	-	Same
Free Throws	4, 3x, last at New Orleans (12/31/09)	Same
Rebounds	9, at UALR (01/9/10)	Same
Assists	1, 2x, last vs. CU (11/23/09)	Same
Steals	2, vs. Tennessee (12/11/09)	Same
Blocked Shots	1, 2x, last vs. Belmont (12/8/09)	Same
Minutes	28, at UALR (01/9/10)	Same

#31 DESMOND YATES

	Season	Career
Points	26, vs. Tennessee (12/11/09)	32, at Houston Baptist (02/07/09)
Field Goals	11, vs. Tennessee (12/11/09)	13, 2X (last 02/07/09)
3-Pt Field Goals	2, 4x, last at UALR (01/9/10)	3, 2X (last 12/31/08)
Free Throws	4, 2x, last at Arkansas State (1/7/10)	15, at New Orleans (11/24/07)
Rebounds	8, vs. Howard (12/22/09)	13, vs. Troy (12/11/08)
Assists	2, at New Orleans (12/31/09)	4, at South Alabama (12/22/07)
Steals	1, 3x, last at UALR (01/9/10)	3, vs. Arkansas State (01/22/09)
Blocked Shots	1, 2x, last at Arkansas State (1/7/10)	3, at FIU (02/09/08)
Minutes	37, at New Orleans (12/31/09)	45, at Arkansas State (02/04/08)

#32 Trevor Ottley

	Season	Career
Points	10, vs. Howard (12/22/09)	Same
Field Goals	4, 2x, last vs. Howard (12/22/09)	Same
3-Pt Field Goals	-	Same
Free Throws	4, vs. Louisiana (1/2/10)	Same
Rebounds	9, vs. Florida Atlantic (1/16/10)	Same
Assists	2, 2x, last vs. Louisiana (1/2/10)	Same
Steals	3, vs. SIU Edwardsville (12/15/09)	Same
Blocked Shots	3, 2x, last vs. FAU (1/16/10)	Same
Minutes	27, vs. Louisiana (1/2/10)	Same

INDIVIDUAL PLAYER HIGHS

#33 Matt Joines

	Season	Career
Points	2, vs. SIU Edwardsville (12/15/09)	Same
Field Goals	-	Same
3-Pt Field Goals	-	Same
Free Throws	2, vs. SIU Edwardsville (12/15/09)	Same
Rebounds	1, vs. SIU Edwardsville (12/15/09)	Same
Assists	-	Same
Steals	-	Same
Blocked Shots	-	Same
Minutes	2, vs. SIU Edwardsville (12/15/09)	Same

#34 James Gallman

	Season	Career
Points	19, vs. Cumberland (11/23/09)	Same
Field Goals	7, vs. Belmont (12/8/09)	Same
3-Pt Field Goals	4, 4x, last at UALR (01/9/10)	Same
Free Throws	5, vs. Cumberland (11/23/09)	Same
Rebounds	9, vs. FIU (01/14/10)	Same
Assists	5, at New Orleans (12/31/09)	Same
Steals	2, at Arkansas State (1/7/10)	Same
Blocked Shots	-	Same
Minutes	30, at North Carolina A&T(11/23/09)	Same

#44 KC ANUNA

	Season	Career
Points	2, vs. King College (11/13/09)	2, 3X (last 11/13/09)
Field Goals	1, vs. King College (11/13/09)	1, twice, vs. ULM (01/31/09)
3-Pt Field Goals	-	Same
Free Throws	-	2, vs. SIU-Edwardsville (12/07/08)
Rebounds	-	2, vs. SIU-Edwardsville (12/07/08)
Assists	-	Same
Steals	-	Same
Blocked Shots	-	Same
Minutes	1, 2x, last vs. CU (11/23/09)	2, vs. ULM (01/31/09)

#45 THERYN HUDSON

	Season	Career
Points	13, vs. Cumberland (11/23/09)	19, vs. ULM (03/05/08)
Field Goals	6, 2x, last at UAB (12/2/09)	8, vs. Belmont (12/12/07)
3-Pt Field Goals	-	Same
Free Throws	2, at Marshall (11/17/09)	5, 2X (last 3/5/08)
Rebounds	5, 3x, last vs. Lamar (11/19/09)	13, at WKU (01/02/08)
Assists	1, vs. Lamar (11/19/09)	2, 5X (last 11/23/07)
Steals	1, 2x, at NC A&T(11/23/09)	3, vs. Arkansas State (1/17/07)
Blocked Shots	2, 3x, last vs. FAU (1/16/10)	4, vs. UALR (02/07/08)
Minutes	24, at UAB (12/2/09)	35, vs. UALR (02/07/08)

#50 JOSH JONES

	Season	Career
Points	6, vs. Belmont (12/8/09)	6, vs. Belmont (12/8/09)
Field Goals	3, vs. Belmont (12/8/09)	3, vs. Belmont (12/8/09)
3-Pt Field Goals	-	Same
Free Throws	-	1, at New Orleans (01/24/09
Rebounds	2, 2x, last vs. Belmont (12/8/09)	3, 2X (11/16/08)
Assists	1, vs. Belmont (12/8/09)	1,2x, last vs. Belmont (12/8/09)
Steals	-	1, 2X (last 12/11/08)
Blocked Shots	1, vs. SIU Edwardsville (12/15/09)	1, 2x, last vs. SIUE(12/15/09)
Minutes	4, 2x, last at UALR (01/9/10)	10, 2X (last 02/21/09)

HEAD COACH KERMIT DAVIS

Kermit Davis File

In seven seasons at Middle Tennessee, Kermit Davis has established himself as one of the most successful men's basketball coaches in program history, and he's done so while rebuilding a program that had fallen on hard times. Prior to Davis' hiring in April 2002, Middle Tennessee had endured losing seasons in three of the four previous years and was one season removed from a 5-22 campaign, the worst in school history. The Blue Raiders registered four straight winning seasons under Davis to start his Blue Raider coaching career, making him only one of two of the 19 Middle Tennessee men's basketball coaches to start his Blue Raider career with four straight winning campaigns. The other was Bruce Stewart. The Blue Raiders' game against Indiana State (11/30/06) was Davis' 125th at Middle Tennessee. Davis' record after 125 games at Middle Tennessee was 71-54, making him the second-winningest coach in program history after 125 games. Davis is third on the all-time Middle Tennessee wins list with 118.

ACCOMPLISHMENTS

- 1989 Big Sky Regular Season/Tourney Champs/NCAA Regional appearance
- 1989 Big Sky Coach of the Year
- 1990 Big Sky Regular Season/Tourney Champs/NCAA Regional appearance
- 1990 Big Sky Coach of the Year
- 1994 No. 4 final ranking at Chipola
- 2000 SEC Championship/Sweet 16
- 2003 Sun Belt Coach of the Year
- 2008 College Insiders.com Sun Belt Coach of Year

COACHING STOPS

●1983-84	Mississippi State
●1985-86	Southwest Mississippi CC
●1987-90	Idaho
●1991	Texas A&M
●1992-94	Chipola JC
●1995-96	Utah State
●1997	Idaho
●1998-02	LSU
●2003-present	Middle Tennessee

NOTEWORTHY

- Youngest junior college coach in the country at Southwest JC at age 24
- Youngest Division I head coach in the nation at Idaho at age 28
- Tabbed Coach of the Year four times
- Second-fastest MT coach to reach 100 wins (182 games)

Kermit Davis vs ...

Alabama	0-2
Alabama State	2-0
Appalachian State	0-1
Arkansas	0-3
Arkansas-Little Rock	5-7
Arkansas State	10-3
Auburn	0-2
Austin Peay	2-4
Boise State	4-3
Baylor	1-1
Belmont	4-3
Brooklyn College	1-0
Cal Poly	0-1
Cal State-Fullerton	1-0
Centenary	2-0
Chattanooga	1-1
Christian Brothers	1-0
Cincinnati	0-1
College of Charleston	0-1
Covenant College	1-0
Cumberland	2-0
Delaware	1-0
Denver	6-4
East Carolina	0-1
Eastern Michigan	0-1
Eastern Oregon State	1-0
Eastern Washington	6-0
Florida Atlantic	6-2
Florida International	12-3
Freed-Hardeman	1-0
Gonzaga	2-1
Hawaii-Hilo	1-0
Houston	0-4
Houston Baptist	2-0
Howard	1-0
Idaho State	6-0
Indiana State	1-1
IP-Fort Wayne	3-0
IUPUI	1-0
Kansas	0-1
Kansas State	0-1
King College	1-0
Kennesaw State	1-0
Kent State	1-1
Lamar	1-0
Lambuth	1-0
Lewis-Clark State	1-0
Liberty	0-1
Lipscomb	1-0
Long Beach State	1-0
Louisiana-Lafayette	5-5
Louisiana-Monroe	2-3
Louisville	0-2
Marshall	0-1
Memphis	0-3
Mercer	1-0
Mississippi Valley State	1-1
Missouri State	1-0
Montana	4-1
Montana State	4-1
Murray State	0-2
Nebraska	2-0
Nevada	2-4
New Mexico State	3-3
New Orleans	5-3
Norfolk State	1-0
North Carolina A&T	0-1
North Texas	7-5
Northern Arizona	4-0
Ohio	0-1
Oklahoma	0-1
Pacific	0-1
Portland	1-0
Portland State	2-0
Purdue	0-2
Rice	0-3
Robert Morris	0-1
St. Martin's	1-0
Sam Houston State	1-0
San Jose State	0-1
Simon Fraser	3-0
SIU-Edwardsville	2-0
SMU	0-2
South Alabama	7-7
South Carolina State	1-0
South Dakota State	2-0
Southern Utah	2-1
Southwest Missouri State	0-1
TCU	0-2
Tennessee	0-4
Tennessee State	3-0
Tennessee Tech	0-2
Tennessee Wesleyan	3-0
Texas	0-2
Texas College	1-0
Texas Southern	1-1
Texas Tech	2-1
Toledo	1-1
Trevecca	1-0
Troy	5-4
UAB	0-1
UC-Irvine	2-0
UC-San Diego	1-0
UC-Santa Barbara	0-1
UNC-Greensboro	0-1
UNLV	0-1
Utah State	1-3
UT Martin	1-1
Vanderbilt	0-2
Villanova	0-1
VCU	1-1
Western Montana	1-0
Western Kentucky	4-13
Washington	0-1
Washington State	3-1
Weber State	3-1
Whitman	1-0
Whitworth	1-0
Willamette	1-0
Wyoming	1-1
Totals	197-156

Kermit Davis Head Coaching Stops ...

Season	School	Record
1984-85	Southwest Miss. CC	17-9
1985-86	Southwest Miss. CC	22-11
1988-89	Idaho	25-6
1989-90	Idaho	25-6
1990-91	Texas A&M	8-21
1993-94	Chipola JC	27-5
1996-97	Idaho	13-17
2002-03	Middle Tennessee	16-14
2003-04	Middle Tennessee	17-12
2004-05	Middle Tennessee	19-12
2005-06	Middle Tennessee	16-12
2006-07	Middle Tennessee	15-17
2007-08	Middle Tennessee	17-15
2008-09	Middle Tennessee	18-13
2009-10	Middle Tennessee	8-10
Totals	**15th season**	**263-181**
Div. I	**12th season**	**197-156**
MT	**8th season**	**126-106**

HEAD COACH KERMIT DAVIS

Davis secures career win 250

Kermit Davis secured his 250th win as a head coach when Middle Tennessee beat Louisiana-Lafayette, 83-76 (1/29/09) at Murphy Center. Davis currently owns 193 wins in his 11th season at the Division I level and he won 66 in three years as a junior college head coach. **He currently has 263 career wins**.

Davis notches milestone win

Head coach Kermit Davis became the second-fastest to reach 100 wins at Middle Tennessee when the Blue Raiders upset South Alabama, 82-73, in the semifinals of the 2008 Sun Belt Championships. Davis reached the milestone in his 182nd career game. The 100 wins under Davis in his first six seasons represent the best six-year total for the program since 1988-93 (105 wins). The Blue Raiders have averaged 17 wins in Davis' first six seasons, which is the second-best wins average for any Middle Tennessee coach after six seasons.

Davis among coaching leaders

Kermit Davis joined Bruce Stewart as the only head coaches in program history to begin their Blue Raider careers with four straight winning seasons in 2005-06. **He currently has 126 wins**. Jimmy Earle is the program's all-time winningest coach with 164 wins. Davis also is third in winning percentage (.554) among Blue Raider men's basketball coaches with a minimum of 50 games coached, trailing only Jimmy Earle (.614), and Bruce Stewart (.648).

Davis among Sun Belt's all-time winningest coaches

Middle Tennessee coach Kermit Davis is second in all-time victories among active Sun Belt coaches with 64, trailing only Ronnie Arrow in his second stint at South Alabama. Overall, Davis is among the league's all-time winningest coaches in Sun Belt play with 64 victories and he is three wins shy of Marty Fletcher (66) for fifth all-time. The all-time Sun Belt wins leader is Gene Bartow, who won 111 games during his 12 seasons at former conference member UAB. These totals only include regular-season conference wins.

Middle Tennessee among SBC's best under Davis

Middle Tennessee is one of three league members (WKU, Louisiana-Lafayette) to play in multiple SBC Championship games (2003, 2008) since 2003, and it is just one of three SBC members (WKU, South Alabama) to reach the quarterfinals in each of the last seven years. Middle Tennessee and WKU are the only SBC schools to reach the league's semifinals four times in the last six years.

MT All-Time Coaching Leaders By Wins

1.	Jimmy Earle	(1970-79)	164-103
2.	Bruce Stewart	(1985-91)	141-76
3.	**Kermit Davis Jr.**	**(2003 -)**	**126-106**
4.	Randy Wiel	(1997-02)	84-90
5.	Charles Greer	(1950-56)	76-104
6.	Stan Simpson	(1980-84)	71-66
7.	David Farrar	(1992-96)	61-73
8.	Ed Diddle Jr.	(1956-62)	56-80
9.	Frank Faulkinberry	(1927-33)	48-42
10.	Ken Trickey	(1966-69)	45-54
11.	Alfred Miles	(1914-15; 1923-24)	27-6
12.	Bill Stokes	(1963-65)	26-43
13.	E.W. Midgett	(1940-42)	25-35
14.	E.K. Patty	(1947-48)	24-20
15.	Guy Stephenson	(1925-26)	15-11
15.	Johnny Floyd	(1936-39)	15-34
17.	Charles Murphy	(1949)	11-12
18.	E.M. Waller	(1934-35)	7-13
19.	O.L. Freeman	(1946)	4-0

By Winning Percentage (Minimum 50 games coached)

1.	Bruce Stewart	(217 games)	.648
2.	Jimmy Earle	(267 games)	.614
3.	**Kermit Davis Jr.**	**(232 games)**	**.551**
4.	Frank Faulkinberry	(90 games)	.534
5.	Stan Simpson	(137 games)	.518
6.	Randy Wiel	(174 games)	.483
7.	Ken Trickey	(99 games)	.455
7.	David Farrar	(134 games)	.455
9.	Charles Greer	(180 games)	.422
10.	E.W. Midgett	(60 games)	.417
11.	Ed Diddle Jr.	(136 games)	.412

Sun Belt All-Time Coaching Leaders By Conference Wins (Tournament wins not included)

1.	Gene Bartow	UAB	111
2.	Dickey Nutt	Arkansas State	103
3.	Ronnie Arrow	South Alabama	92
4.	Jessie Evans	Louisiana-Lafayette	77
5.	Marty Fletcher	ULL/Denver	66
6.	**Kermit Davis**	**Middle Tennessee**	**64**
7.	Johnny Jones	North Texas	60
7.	Matt Kilcullen	Jacksonville/WKU	60
9.	J.D. Barnett	Virginia Commonwealth	59
10.	Steve Shields	UALR	58
11.	Darrin Horn	WKU	57
12.	Cliff Ellis	South Alabama	54
12.	Dennis Felton	WKU	54
14.	Lee Rose	UNCC/South Florida	53
15.	Wimp Sanderson	UALR	49

MIDDLE TENNESSEE UNDER DAVIS

	Overall	09-10
Overall Record	126-106	8-10
Home	73-36	6-4
Away	41-58	2-6
Neutral	12-12	0-0
vs. Sun Belt	75-55	3-3
Home	37-23	1-2
Away	31-30*	1-1
Tourney	11-5	0-0
Nonconference	52-46	5-7
Home	36-13	5-2
Away	9-27	0-4
Neutral	7-5	0-0
In Overtime	8-7	0-0
Leading at the Half	95-17	6-0
Leading with 5:00 Left	109-13	8-1
vs. Ranked Opponents	0-11	0-1
In Televised Games	11-27	0-3
MT Shoots >50%	48-9	2-0
MT Shoots <50%	77-93	6-10
Opponent Shoots >50%	6-36	0-3
Opponent Shoots <50%	118-68	8-7
MT Outshoots Opp.	104-15	6-2
MT Outrebounds Opp.	97-41	7-4
Opp. Outrebounds MT	25-58	1-3
MT Attempts More FTs	77-22	4-3
Opp. Attempts More FTs	44-83	4-7
In November	17-20	3-3
In December	31-26	3-3
In January	37-29	2-4
In February	30-22	0-0
In March	11-8	0-0
Final Margin 10 or less	69-61	3-3
MT Scores < 60 points	8-37	0-4
MT Scores 60-69 points	39-50	4-5
MT Scores 70-79 points	39-18	1-1
MT Scores 80-89 points	29-1	2-0
MT Scores 90-99 points	10-0	1-0
MT Scores 100+ points	0-0	0-0

* - includes tournament games vs. host school

4 CALVIN O'NEIL

R-SENIOR ■ GUARD ■ 6-4 ■ 190
NEWARK, N.J. (LUTHERAN CHRISTIAN ACADEMY)

2009-10 (R-SENIOR)
Started the season opener ... Grabbed two offensive rebounds ... Aided the offense with four assists and had two steals .. Fouled out against Ohio after scoring four points and grabbing three rebounds ... 2 for 3 from the charity stripe against Bobcats ... Played a season high 37 minutes at Marshall ... Scored 10 points and grabbed four rebounds ... Scored three points, had a steal, assist and rebound against Lamar ... Had a season high six rebounds against North Carolina A&T ... Perfect from charity stripe (2-2) against Cumberland ... Grabbed three rebounds and scored six points against UAB ... Pulled down a team high six rebounds against Tennessee ... Against Florida Atlantic grabbed a season high nine rebounds.

O'Neil's Career Highs

Points	21, at Troy (02/28/07)
Field Goals	6, 4X (last 01/29/09)
3-Pt. Field Goals	2, 3X (last 01/29/09)
Free Throws	8, at Troy (02/28/07)
Rebounds	9, 2x, last vs. FAU (1/16/10)
Assists	6, 2X (last 02/22/07)
Steals	3, 6X (last 12/22/09)
Blocked Shots	1, 10X (last 01/08/09)
Minutes	40, at New Orleans (01/13/07)

2009-10 Game-by-Game

	DATE	GS	MIN	FG	3FG	FT	O-D-T	PF	A	TO	BLK	S	PTS
KING COLLEGE	11/13/09	*	25	0-4	0-1	0-0	2-0-2	0	4	0	0	2	0
at Ohio Bobcats	11/15/09	*	20	1-2	0-0	2-3	2-1-3	5	0	2	0	0	4
at Marshall	11/17/09	*	37	4-10	0-1	2-2	3-1-4	2	1	1	0	1	10
LAMAR	11/19/09	*	25	1-6	0-0	1-2	0-1-1	1	1	3	0	1	3
at NC A&T	11/23/09		25	1-4	0-0	5-6	3-3-6	4	0	2	0	0	7
CUMBERLAND	11/27/09	*	14	0-2	0-0	2-2	1-0-1	3	0	0	0	0	2
at UAB	12/2/09		26	2-4	0-1	2-2	2-1-3	1	2	1	0	0	6
BELMONT	12/08/09		22	0-3	0-0	0-0	0-0-0	0	1	0	1	0	0
TENNESSEE	12/11/09		21	1-2	0-0	0-1	2-4-6	2	2	0	0	0	2
SIUE	12/13/09	*	23	2-4	0-0	0-0	1-1-2	2	3	0	0	1	4
HOWARD	12/22/09	*	25	3-4	0-0	0-2	3-3-6	1	4	0	0	3	6
at New Orleans	12/31/09	*	26	2-3	0-0	0-1	1-3-4	2	2	2	0	0	4
LOUISIANA	1/2/10	*	33	2-4	0-0	4-6	3-4-7	0	4	4	0	1	8
at Vanderbilt	1/04/10	*	32	3-4	0-0	0-1	2-1-3	1	0	0	0	1	6
at Arkansas State	1/7/10	*	26	1-4	0-0	0-0	4-2-6	2	2	4	0	0	2
at UALR	1/9/10	*	36	2-7	0-0	6-6	2-3-5	1	2	2	0	0	10
FIU	1/14/10	*	23	1-3	0-0	0-0	2-1-3	2	2	2	0	1	2
FLORIDA ATLANTIC	1/16/10	*	36	3-6	1-1	0-4	2-7-9	0	2	1	0	2	7
Totals		14	475	29-76	1-4	24-38	35-36-71	29	32	24	1	13	83

Minutes/game: 26.4
Points/game: 4.6
FG Pct: 38.2
3FG Pct: 25.0
FT Pct: 63.2

Rebounds/game: 3.9
Assists/game: 1.8
Turnovers/game: 1.3
Assist/turnover ratio: 1.3
Steals/game: 0.7
Blocks/game: 0.1

ONEIL'S CAREER STATISTICS

Year	GP-GS	Min	Avg	FG-A	Pct	3FG-A	Pct	FT-A	Pct	Off-Def-Tot	Avg	PF-FO	A	TO	Blk	Stl	Pts	Avg
2005-06	21-1	217	10.3	15-50	.300	3-13	.231	11-18	.611	11-23-34	1.6	17-0	11	14	1	13	44	2.1
2006-07	32-23	913	28.5	77-187	.412	10-41	.244	47-62	.758	19-77-96	3.0	70-3	55	50	5	19	211	6.6
2008-09	32-23	726	22.7	59-122	.484	5-10	.500	55-79	.696	59-58-117	3.7	66-0	24	21	4	27	178	5.6
2009-10	18-14	475	26.4	29-76	.382	1-4	.250	24-38	.632	35-36-71	3.9	29-1	32	24	1	13	83	4.6
TOTAL	**104-62**	**2347**	**22.6**	**182-439**	**.415**	**19-68**	**.279**	**143-205**	**.698**	**128-194-322**	**3.1**	**184-4**	**122**	**109**	**11**	**73**	**526**	**5.1**

2008-09 (R-JUNIOR)
Played 25 minutes in his first game as a Blue Raider ... Was a perfect 2 for 2 from the three-point line ... Had two defensive rebounds and four assists ... Scored four points and pulled down five rebounds against Ohio ... Scored a season high 11-points against Marshall ... Also grabbed four rebounds and had two assists ... Went 4 for 6 from the free throw line tallying nine total points against Lamar ... Posted a career high 20 points against SIU Edwardsville after going 7 for 13 from the field ... Also had a block, four assists and seven rebounds ... Posted a season high two steals at Vanderbilt ... Also scored seven points and pulled down five rebounds ... Recorded second 20 point game against Arkansas State.

Emanuel's Career Highs

Points	20, 2x, last at Arkanas State (1/7/10)
Field Goals	8, at Arkanas State (1/7/10)
3-Pt Field Goals	3, at UAB (12/2/09)
Free Throws	4, 2x, last vs. SIUE (12/15/09)
Rebounds	7, 2x, last vs. SIUE (12/15/09)
Assists	4, 2x, last vs. SIUE (12/15/09)
Steals	2, 2x, last at Vanderbilt (1/4/10)
Blocked Shots	1, 4x, last vs. FAU (1/16/10)
Minutes	35, vs. SIU Edwardsville (12/15/09)

2009-10 Game-by-Game

	DATE	GS	MIN	FG	3FG	FT	O-D-T	PF	A	TO	BLK	S	PTS
KING COLLEGE	11/13/09	*	25	2-5	2-2	0-0	0-2-2	2	4	2	0	0	6
at Ohio Bobcats	11/15/09	*	34	1-7	0-3	2-4	0-5-5	4	1	2	0	0	4
at Marshall	11/17/09	*	32	3-6	2-3	3-4	0-4-4	1	2	3	0	0	11
LAMAR	11/19/09	*	25	2-6	1-3	4-6	0-7-7	2	2	4	0	0	9
at NC A&T	11/23/09	*	10	1-5	0-3	0-0	0-0-0	1	0	1	0	0	2
CUMBERLAND	11/27/09	*	26	2-6	1-3	1-2	0-3-3	3	1	1	0	1	6
at UAB	12/2/09	*	20	3-5	3-4	0-0	0-5-5	1	0	3	0	0	9
BELMONT	12/08/09	*	26	1-4	1-2	1-2	0-5-5	5	1	1	0	2	4
TENNESSEE	12/11/09		11	1-5	0-3	0-0	0-1-1	0	1	1	0	0	2
SIUE	12/13/09	*	35	7-13	2-2	4-4	0-7-7	3	4	0	1	0	20
HOWARD	12/22/09	*	25	1-7	0-3	0-0	0-2-2	2	1	2	0	1	2
at New Orleans	12/31/09	*	19	2-3	0-1	0-0	0-1-1	0	0	3	0	0	4
LOUISIANA	1/2/10	*	20	1-5	1-3	2-2	0-5-5	2	0	4	1	0	5
at Vanderbilt	1/04/10	*	25	3-13	1-8	0-1	1-4-5	2	2	3	0	2	7
at Arkansas State	1/7/10	*	39	8-18	1-5	3-6	0-6-6	3	3	0	1	1	20
at UALR	1/9/10	*	22	3-5	1-2	0-0	0-5-5	4	2	1	0	0	7
FIU	1/14/10	*	20	0-4	0-4	0-0	0-2-2	3	1	2	0	1	0
FLORIDA ATLANTIC	1/16/10		24	1-4	0-1	2-6	0-3-3	0	0	2	0	1	4
Totals		16	438	42-121	16-55	22-37	1-67-68	38	25	35	3	9	122

Minutes/game: 24.3
Points/game: 6.8
FG Pct: 34.7
3FG Pct: 29.1
FT Pct: 59.5

Rebounds/game: 3.8
Assists/game: 1.4
Turnovers/game: 1.9
Assist/turnover ratio: 0.7
Steals/game: 0.5
Blocks/game: 0.2

EMANUEL'S CAREER STATISTICS

Year	GP-GS	Min	Avg	FG-A	Pct	3FG-A	Pct	FT-A	Pct	Off-Def-Tot	Avg	PF-FO	A	TO	Blk	Stl	Pts	Avg
2009-10	18-16	438	24.3	42-121	.347	16-55	.291	22-37	.595	1-67-68	3.8	38-1	25	35	3	9	122	6.8

10 DEMARIO WILLIAMS

SOPHOMORE ■ GUARD ■ 6-4 ■ 190
CULLEOKA, TENN. (CULLEOKA HS)

SOPHOMORE (2009-10)
Played nine total minutes playing off and on throughout the game ... Had two assists and one defensive rebound ... Grabbed three rebounds while picking up three assists and one steal against Ohio ... Scored two points and had one assist against Marshall ... Scored a season high seven points with four rebounds against Lamar ... Went 2 for 3 from the field against Howard.

Williams' Career Highs

Points	12, at Troy (02/12/09)
Field Goals	4, at Troy (02/12/09)
3-Pt. Field Goals	1, 5X (last 12/22/09)
Free Throws	4, vs. North Texas (02/14/09)
Rebounds	4, vs. SIU-Edwardsville (12/07/08)
Assists	5, vs. Trevecca (11/14/08)
Steals	4, vs. SIU-Edwardsville (12/07/08)
Blocked Shots	1, vs. North Texas (02/14/09)
Minutes	25, at Troy (02/12/09)

2009-10 Game-by-Game

	DATE	GS	MIN	FG	3FG	FT	O-D-T	PF	A	TO	BLK	S	PTS
KING COLLEGE	11/13/09		9	0-0	0-0	0-0	0-1-1	2	2	1	0	0	0
at Ohio Bobcats	11/15/09		18	0-4	0-1	0-0	0-2-2	0	2	2	0	1	0
at Marshall	11/17/09		12	1-2	0-0	0-0	0-1-1	1	1	1	0	0	2
LAMAR	11/19/09		17	1-3	0-0	3-4	1-3-4	1	0	1	1	2	5
at NC A&T	11/23/09	*	13	1-4	0-0	0-1	0-3-3	1	0	3	0	0	2
CUMBERLAND	11/27/09		11	0-3	0-1	0-0	0-1-1	1	2	0	0	1	0
HOWARD	12/22/09		15	2-3	1-1	0-0	0-2-2	0	1	0	0	0	5
at New Orleans	12/31/09	*	14	0-2	0-0	0-0	0-0-0	3	1	1	0	0	0
LOUISIANA	1/2/10		5	0-1	0-0	0-0	0-0-0	0	0	0	0	0	0
at Vanderbilt	1/04/10		4	0-2	0-0	0-0	1-1-2	1	1	0	0	0	0
at Arkansas State	1/7/10		14	0-1	0-0	0-0	0-1-1	1	0	0	0	0	0
at UALR	1/9/10	*	10	1-2	0-0	0-0	0-0-0	1	1	0	0	0	2
FIU	1/14/10		8	0-1	0-0	0-0	0-0-0	0	0	1	0	0	0
Totals		3	150	6-28	1-3	3-5	2-15-17	12	11	10	1	4	16

Minutes/game: 11.5
Points/game: 1.2
FG Pct: 21.4
3FG Pct: 33.3
FT Pct: 60.0

Rebounds/game: 1.3
Assists/game: 0.8
Turnovers/game: 0.8
Assist/turnover ratio: 1.1
Steals/game: 0.3
Blocks/game: 0.1

WILLIAMS' CAREER STATISTICS

Year	GP-GS	Min	Avg	FG-A	Pct	3FG-A	Pct	FT-A	Pct	Off-Def-Tot	Avg	PF-FO	A	TO	Blk	Stl	Pts	Avg
2008-09	28-2	265	9.5	21-69	.304	4-22	.182	15-21	.714	9-24-33	1.2	26-0	16	25	1	11	61	2.2
2009-10	13-3	150	11.5	6-28	.214	1-3	.333	3-5	.600	2-15-17	1.3	12-0	11	10	1	4	16	1.2
TOTAL	**41-5**	**415**	**10.1**	**27-97**	**.278**	**5-25**	**.200**	**18-26**	**.692**	**11-39-50**	**1.2**	**38-0**	**27**	**35**	**2**	**15**	**77**	**1.9**

15 JAMES WASHINGTON

JUNIOR ■ POINT GUARD ■ 6-0 ■ 170
ST. LOUIS (INDIAN HILLS CC)

Washington's Career Highs

Points	24, vs. King College (11/13/09)
Field Goals	8, vs. King College (11/13/09)
3-Pt Field Goals	5, vs. King College (11/13/09)
Free Throws	11, vs. Lamar (11/19/09)
Rebounds	6, at Vanderbilt (1/4/10)
Assists	11, vs. Cumberland (11/23/09)
Steals	5, vs. Cumberland (11/23/09)
Blocked Shots	1, at UALR (1/9/10)
Minutes	40, at UAB (12/2/09)

JUNIOR (2009-10)

Led team in scoring with 24 points in first game as a Blue Raider ... Went 8 for 10 in total field goals ... 5 for 6 from behind the arc ... Also pilled down two defensive rebounds ... Scored 11 points against Ohio ... 4 for 4 from free throw line ... Scored 14 points off the bench for Middle Tennessee against Marshall ... Recorded a season high four assists while going 5 for 8 from the field ... Against Lamar, scored a team high 19 points while going 11 for 15 from the charity stripe ... Posted a team high 17 points against North Carolina A&T ... Went 5 for 11 from field and 5 for 8 from the free throw line ... Had a season high three steals ... Season high 11 assists against Cumberland .... Also had season high four rebounds ... Scored 11 points against Tennessee after make 6 of 10 free throw opportunites ... Driving scoop layup against Tennessee on Friday night earned him the No. 1 play on SportsCenter's Top-10 plays ... Layup came with 13 minutes in the second half and kept the Blue Raiders within Tennessee's reach ... Scored 11 points against SIU Edwardsville ... Scored 10 points and pulled down four rebounds against New Orleans ... Also had heads up loose ball play against the Privateers with 56 seconds left to help seal the win ... Scored team high 23 points against Louisiana ... Ended game 5 for 10 from the field and 9 for 11 at the charity stripe ... Against Vanderbilt went 4 for 10 from the field scoring 13 points ... Had a season high six rebounds in the game.

2009-10 Game-by-Game

	DATE	GS	MIN	FG	3FG	FT	O-D-T	PF	A	TO	BLK	S	PTS
KING COLLEGE	11/13/09	*	33	8-10	5-6	3-4	0-2-2	2	1	5	0	0	24
at Ohio Bobcats	11/15/09	*	24	3-8	1-5	4-4	0-1-1	5	1	5	0	1	11
at Marshall	11/17/09		33	5-8	2-3	2-2	0-2-2	4	4	2	0	1	14
LAMAR	11/19/09	*	37	3-4	2-2	11-15	0-3-3	1	6	3	0	1	19
at NC A&T	11/23/09	*	34	5-11	2-7	5-8	0-3-3	4	3	7	0	3	17
CUMBERLAND	11/27/09	*	33	3-8	1-4	1-2	2-2-4	2	11	3	0	5	8
at UAB	12/2/09	*	40	2-9	1-3	2-2	0-0-0	2	4	5	0	2	7
BELMONT	12/08/09	*	38	1-12	0-6	0-0	1-1-2	3	4	0	0	1	2
TENNESSEE	12/11/09	*	34	2-10	1-5	6-10	0-2-2	1	3	3	0	2	11
SIUE	12/13/09	*	29	4-5	3-4	0-0	0-1-1	1	2	0	0	1	11
HOWARD	12/22/09	*	30	0-6	0-4	2-2	0-2-2	0	2	3	0	3	2
at New Orleans	12/31/09		32	3-9	2-4	2-2	0-4-4	3	3	1	0	0	10
LOUISIANA	1/2/10	*	36	5-10	4-8	9-11	0-4-4	3	5	2	0	1	23
at Vanderbilt	1/04/10	*	36	4-10	3-7	2-4	0-6-6	2	3	2	0	2	13
at Arkansas State	1/7/10	*	26	1-3	1-3	0-0	1-1-2	5	3	3	0	2	3
at UALR	1/9/10		32	0-4	0-3	6-8	1-1-2	2	2	1	1	0	6
FIU	1/14/10	*	30	1-9	0-6	2-4	1-3-4	4	3	1	0	2	4
FLORIDA ATLANTIC	1/16/10		33	2-10	0-1	5-7	0-3-3	4	8	2	0	0	9
Totals		14	590	52-146	28-81	62-85	6-41-47	48	68	48	1	27	194

Minutes/game: 32.8
Points/game: 10.8
FG Pct: 35.6
3FG Pct: 34.6
FT Pct: 72.9

Rebounds/game: 2.6
Assists/game: 3.8
Turnovers/game: 2.7
Assist/turnover ratio: 1.4
Steals/game: 1.5
Blocks/game: 0.1

WASHINGTON'S CAREER STATISTICS

Year	GP-GS	Min	Avg	FG-A	Pct	3FG-A	Pct	FT-A	Pct	Off-Def-Tot	Avg	PF-FO	A	TO	Blk	Stl	Pts	Avg
2009-10	18-14	590	32.8	52-146	.356	28-81	.346	62-85	.729	6-41-47	2.6	48-2	68	48	1	27	194	10.8

22 JOHN DAVID LITTLE

FRESHMAN ■ GUARD ■ 6-3 ■ 180
OLIVE BRANCH, MISS. (OLIVE BRANCH HS)

FRESHMAN (2009-10)
Entered the season opener in the final minutes ... One shot resulted in a basket after a goaltending call against King College ... Made first three-pointer of career at North Carolina A&T ... Played a season high seven minutes against the Aggies ... Had two field goals and five points against Cumberland ... Grabbed first rebounds of career with three against the Bulldogs ... Scored career high nine points against SIU Edwardsville after going 3 for 3 from the field and 2 for 3 at the charity stripe.

Little's Career Highs

Points	9, vs. SIU Edwardsville (12/15/09)
Field Goals	3, vs. SIU Edwardsville (12/15/09)
3-Pt Field Goals	1, 3x, last vs. SIUE (12/15/09)
Free Throws	2, vs. SIU Edwardsville (12/15/09)
Rebounds	3, vs. Cumberland (11/23/09)
Assists	1, vs. King College (11/13/09)
Steals	-
Blocked Shots	-
Minutes	9, vs. Cumberland (11/23/09)

2009-10 Game-by-Game

	DATE	GS	MIN	FG	3FG	FT	O-D-T	PF	A	TO	BLK	S	PTS
KING COLLEGE	11/13/09		2	1-1	0-0	.0-1	0-0-0	0	1	0	0	0	2
at Ohio Bobcats	11/15/09		1	0-1	0-0	0-0	0-0-0	0	0	0	0	0	0
at NC A&T	11/23/09		7	1-1	1-1	0-0	0-0-0	0	0	0	0	0	3
CUMBERLAND	11/27/09		9	2-3	1-1	0-1	0-3-3	0	0	1	0	0	5
BELMONT	12/08/09		6	0-0	0-0	0-0	0-1-1	0	1	0	0	0	0
TENNESSEE	12/11/09		3	0-1	0-0	0-0	0-0-0	0	0	0	0	0	0
SIUE	12/13/09		6	3-3	1-1	2-3	0-2-2	0	0	0	0	0	9
HOWARD	12/22/09		4	1-3	0-1	0-0	0-0-0	0	0	0	0	0	2
at Vanderbilt	1/04/10		1	0-0	0-0	0-0	0-0-0	0	0	0	0	0	0
Totals		0	39	8-13	3-4	2-5	0-6-6	0	2	1	0	0	21

Minutes/game: 4.3
Points/game: 2.3
FG Pct: 61.5
3FG Pct: 75.0
FT Pct: 40.0

Rebounds/game: 0.7
Assists/game: 0.2
Turnovers/game: 0.1
Assist/turnover ratio: 2.0

LITTLE'S CAREER STATISTICS

Year	GP-GS	Min	Avg	FG-A	Pct	3FG-A	Pct	FT-A	Pct	Off-Def-Tot	Avg	PF-FO	A	TO	Blk	Stl	Pts	Avg
2009-10	9-0	39	4.3	8-13	.615	3-4	.750	2-5	.400	0-6-6	0.7	0-0	2	1	0	0	21	2.3

23 DAVID MURRAY

FRESHMAN ■ GUARD/FORWARD ■ 6-4 ■ 210
LEEDS, ALA. (LEEDS HS)

FRESHMAN (2009-10)
Entered the season opener in the final minutes ... Made his only field goal attempt to post two points in the game ... Grabbed one defensive rebound ... Scored two points against Howard.

Murray's Career Highs

Points	2, 3x, last at Vanderbilt (1/4/10)
Field Goals	1, 3x, last at Vanderbilt (1/4/10)
3-Pt Field Goals	-
Free Throws	-
Rebounds	1, vs. King College (11/13/09)
Assists	-
Steals	-
Blocked Shots	1, 2x, last vs. SIUE (12/15/09)
Minutes	4, 2x, last vs. CU (11/23/09)

2009-10 Game-by-Game

	DATE	GS	MIN	FG	3FG	FT	O-D-T	PF	A	TO	BLK	S	PTS
KING COLLEGE	11/13/09		4	1-1	0-0	0-0	0-1-1	0	0	0	0	0	2
at Ohio Bobcats	11/15/09		0	0-0	0-0	0-0	0-0-0	0	0	0	0	0	0
LAMAR	11/19/09		2	0-1	0-0	0-0	0-0-0	1	0	0	0	0	0
at NC A&T	11/23/09		3	0-0	0-0	0-0	0-0-0	0	0	1	0	0	0
CUMBERLAND	11/27/09		4	0-3	0-1	0-0	0-0-0	1	0	0	1	0	0
BELMONT	12/08/09		0	0-0	0-0	0-0	0-0-0	0	0	0	0	0	0
TENNESSEE	12/11/09		2	0-0	0-0	0-0	0-0-0	0	0	0	0	0	0
SIUE	12/13/09		3	0-0	0-0	0-0	0-0-0	1	0	0	1	0	0
HOWARD	12/22/09		1	1-1	0-0	0-0	0-0-0	0	0	0	0	0	2
at Vanderbilt	1/04/10		2	1-1	0-0	0-0	0-0-0	0	0	0	0	0	2
Totals		0	21	3-7	0-1	0-0	0-1-1	3	0	1	2	0	6

Minutes/game: 2.1
Points/game: 0.6
FG Pct: 42.9
3FG Pct: 0.0

Rebounds/game: 0.1
Turnovers/game: 0.1
Blocks/game: 0.2

MURRAY'S CAREER STATISTICS

Year	GP-GS	Min	Avg	FG-A	Pct	3FG-A	Pct	FT-A	Pct	Off-Def-Tot	Avg	PF-FO	A	TO	Blk	Stl	Pts	Avg
2009-10	10-0	21	2.1	3-7	.429	0-1	.000	0-0	.000	0-1-1	0.1	3-0	0	1	2	0	6	0.6

24 MONTARRIO HADDOCK

SENIOR ■ GUARD/FORWARD ■ 6-5 ■ 230
GREENVILLE, N.C. (BRUNSWICK CC

Haddock's Career Highs

Points	26,vs. North Texas (3/8/09)
Field Goals	9, at Ohio (11/15/09)
3-Pt. Field Goals	3, at Ohio (11/15/09)
Free Throws	13, vs. King College (11/13/09)
Rebounds	12, 2X (last 02/12/09)
Assists	5, at Denver (02/05/09)
Steals	3, at Missouri State (12/22/08)
Blocked Shots	1, vs. Florida Atlantic (1/16/10)
Minutes	37, vs. FIU (01/14/10)

SENIOR (2009-10)
Played 29 minutes in the season opener ... Led the team at the charity stripe making 13 of 16 opportunities ... Went 2 for 4 from behind the arc ... Second on the team with 23 points ... Grabbed six rebounds, four of which were on defense ... Scored team and career high 25 points against Ohio ... Pulled down team high seven rebounds and was perfect 4 for 4 from charity stripe ... Grabbed a season and team high eight rebounds at Marshall ... Went 3 for 4 from free throw line and 3 for 8 from the field ... Went 8 for 16 from the field against Lamar scoring 17 points and grabbing six rebounds ... Scored a team high 17 against UAB ... Also had five rebounds ... Went 4 for 8 against Belmont and 5 for 6 from the free throw line to record 13 points ... One rebound shy of first double-double of the year with nine ... Against SIU Edwardsville, recorded the first double-double of the season by a Blue Raider with 18 points and 11 rebounds ... Scored 11 points against Howard ... Went 5 for 6 from the free throw line ... Had third 20 point game against Arkansas State ... Went 9 for 9 from free throw line and 7 for 12 from field ... Posted second double-double of the season with 23 points and 10 rebounds ... Went 7 for 15 from the field and made all eight of his free throws ... Against Florida Atlantic scored 11 points while grabbing eight rebounds.

2009-10 Game-by-Game

	DATE	GS	MIN	FG	3FG	FT	O-D-T	PF	A	TO	BLK	S	PTS
KING COLLEGE	11/13/09	*	29	4-9	2-4	13-16	2-4-6	3	3	1	0	0	23
at Ohio Bobcats	11/15/09	*	32	9-16	3-6	4-4	0-7-7	3	0	0	0	0	25
at Marshall	11/17/09	*	23	3-8	0-1	3-4	3-5-8	5	1	4	0	0	9
LAMAR	11/19/09	*	21	8-16	1-2	0-0	5-1-6	3	0	1	0	1	17
at NC A&T	11/23/09	*	19	2-6	1-2	0-0	0-3-3	1	0	2	0	2	5
CUMBERLAND	11/27/09	*	16	5-10	0-1	3-3	2-2-4	4	0	0	0	1	13
at UAB	12/2/09	*	32	5-9	1-1	6-7	0-5-5	4	2	5	0	2	17
BELMONT	12/08/09	*	31	4-8	0-1	5-6	3-6-9	2	2	4	0	2	13
TENNESSEE	12/11/09	*	31	1-6	0-2	1-2	1-3-4	4	2	2	0	0	3
SIUE	12/13/09	*	29	8-12	0-0	2-2	3-8-11	4	1	5	0	0	18
HOWARD	12/22/09		24	3-4	0-0	5-6	0-2-2	2	3	1	0	2	11
LOUISIANA	1/2/10		24	3-5	1-1	0-0	3-3-6	3	2	2	0	1	7
at Vanderbilt	1/04/10		19	2-4	0-1	2-2	1-1-2	1	1	1	0	0	6
at Arkansas State	1/7/10	*	23	7-12	1-4	9-9	4-2-6	4	3	1	0	1	24
at UALR	1/9/10	*	35	6-12	0-0	1-2	1-8-9	2	2	1	0	0	13
FIU	1/14/10	*	37	7-15	1-3	8-8	4-6-10	3	0	4	0	1	23
FLORIDA ATLANTIC	1/16/10	*	26	4-8	1-1	2-4	4-4-8	3	0	3	1	2	11
Totals		14	451	81-160	12-30	64-75	36-70-106	51	22	37	1	15	238

Minutes/game: 26.5
Points/game: 14.0
FG Pct: 50.6
3FG Pct: 40.0
FT Pct: 85.3

Rebounds/game: 6.2
Assists/game: 1.3
Turnovers/game: 2.2
Assist/turnover ratio: 0.6
Steals/game: 0.9
Blocks/game: 0.1

HADDOCK'S CAREER STATISTICS

Year	GP-GS	Min	Avg	FG-A	Pct	3FG-A	Pct	FT-A	Pct	Off-Def-Tot	Avg	PF-FO	A	TO	Blk	Stl	Pts	Avg
2008-09	31-9	616	19.9	116-247	.470	7-22	.318	69-104	.663	67-94-161	5.2	103-8	33	55	5	19	308	9.9
2009-10	17-14	451	26.5	81-160	.506	12-30	.400	64-75	.853	36-70-106	6.2	51-1	22	37	1	15	238	14.0
TOTAL	**48-23**	**1067**	**22.2**	**197-407**	**.484**	**19-52**	**.365**	**133-179**	**.743**	**103-164-267**	**5.6**	**154-9**	**55**	**92**	**6**	**34**	**546**	**11.4**

30 J.T. SULTON

FRESHMAN ■ FORWARD ■ 6-8 ■ 205
YAZOO CITY, MISS. (YAZOO CITY HS)

FRESHMAN (2009-10)
Three rebounds away from a double-double in first collegiate game ... Led team with seven rebounds, five of which were on defense ... One of four players in double figure scoring with 14 points ... 4 for 5 from the charity stripe and 5 for 9 in total field goals ... Also blocked one shot ... Went 11 for 16 against Ohio ... 6 for 7 from behind the line ... Scored 14 points in second straight game ... Fouled out after going 3 for 7 from the field and pulling down three rebounds ... Tallied seven points at North Carolina which included going 3 for 4 from the charity stripe ... Also had a team and season high eight rebounds ... Recorded third double-figure game with 12 against Cumberland ... Also pulled down six rebounds ... Against Tennessee was 3 for 4 from the field with eight points and five rebounds ... Scored 12 points and grabbed six rebounds in conference opener against New Orleans ... One of two players in double figures with 11 points against Louisiana ... Ended game 5 for 7 from the field with four rebounds.

Sulton's Career Highs

Points	14, 2x, last at Ohio (11/15/09)
Field Goals	6, at Ohio (11/15/09)
3-Pt Field Goals	-
Free Throws	4, 2x, last vs. CU (11/23/09)
Rebounds	9, at UALR (01/9/10)
Assists	1, 2x, last vs. CU (11/23/09)
Steals	2, vs. Tennessee (12/11/09)
Blocked Shots	1, 2x, last vs. Belmont (12/8/09)
Minutes	28, at UALR (01/9/10)

2009-10 Game-by-Game

	DATE	GS	MIN	FG	3FG	FT	O-D-T	PF	A	TO	BLK	S	PTS
KING COLLEGE	11/13/09		23	5-9	0-1	4-5	2-5-7	2	0	1	1	0	14
at Ohio Bobcats	11/15/09		24	6-7	0-1	2-2	1-2-3	4	0	2	0	1	14
at Marshall	11/17/09		17	3-7	0-1	0-0	1-2-3	5	0	3	0	0	6
LAMAR	11/19/09		19	2-3	0-0	0-0	0-5-5	3	0	0	0	1	4
at NC A&T	11/23/09		24	2-7	0-0	3-4	3-5-8	1	0	0	0	1	7
CUMBERLAND	11/27/09		21	4-8	0-0	4-5	3-3-6	2	1	1	0	1	12
at UAB	12/2/09	*	21	3-6	0-0	0-0	3-2-5	4	0	2	0	0	6
BELMONT	12/08/09		9	0-3	0-1	0-1	0-1-1	3	0	1	1	0	0
TENNESSEE	12/11/09	*	22	3-4	0-0	2-5	3-2-5	4	1	1	0	2	8
SIUE	12/13/09		12	0-1	0-0	2-2	3-2-5	1	0	3	0	0	2
HOWARD	12/22/09		10	1-3	0-0	0-0	1-0-1	5	0	0	0	1	2
at New Orleans	12/31/09		22	4-5	0-0	4-5	3-3-6	3	0	2	0	1	12
LOUISIANA	1/2/10		25	5-7	0-0	1-1	2-2-4	3	0	2	0	1	11
at Vanderbilt	1/04/10		11	0-2	0-0	1-2	1-1-2	5	0	0	0	0	1
at Arkansas State	1/7/10		12	0-1	0-0	0-0	3-1-4	3	0	3	0	0	0
at UALR	1/9/10		28	1-6	0-0	2-2	3-6-9	3	0	1	0	0	4
FIU	1/14/10		9	2-2	0-0	0-0	1-1-2	1	0	2	0	0	4
FLORIDA ATLANTIC	1/16/10		10	1-1	0-0	0-1	1-1-2	1	0	0	0	1	2
Totals		2	319	42-82	0-4	25-35	34-44-78	53	2	24	2	10	109

Minutes/game: 17.7
Points/game: 6.1
FG Pct: 51.2
3FG Pct: 0.0
FT Pct: 71.4

Rebounds/game: 4.3
Assists/game: 0.1
Turnovers/game: 1.3
Assist/turnover ratio: 0.1
Steals/game: 0.6
Blocks/game: 0.1

SULTON'S CAREER STATISTICS

Year	GP-GS	Min	Avg	FG-A	Pct	3FG-A	Pct	FT-A	Pct	Off-Def-Tot	Avg	PF-FO	A	TO	Blk	Stl	Pts	Avg
2009-10	18-2	319	17.7	42-82	.512	0-4	.000	25-35	.714	34-44-78	4.3	53-3	2	24	2	10	109	6.1

31 DESMOND YATES

R-SENIOR ■ FORWARD ■ 6-7 ■ 220
SOMERVILLE, TENN. (FAYETTE-WARE HS)

2009-10 (R-SENIOR)
Scored 20 points in his first game of the 2009-10 season to lead the team against Belmont ... Ended the game 9 for 17 from the field ... Pulled down four rebounds ... Against Tennessee scored a team high 26 points after going 11 for 19 from the field ... Scored 13 points against Howard after going 5 for 11 from the field and 2 for 2 from the charity stripe ... Also had a season high eight rebounds ... Scored team high 18 points in league opener against New Orleans ... Also had two assists, one block and one steal ... Scored team high 14 points against Vanderbilt ... Led the team with 19 points against Florida Atlantic ... Made 8 of 15 from the field and 2 for 2 at the charity stripe.

Yates' Career Highs

Points	32, at Houston Baptist (02/07/09)
Field Goals	13, 2X (last 02/07/09)
3-Pt. Field Goals	3, 2X (last 12/31/08)
Free Throws	15, at New Orleans (11/24/07)
Rebounds	13, vs. Troy (12/11/08)
Assists	4, at South Alabama (12/22/07)
Steals	3, vs. Arkansas State (01/22/09)
Blocked Shots	3, at FIU (02/09/08)
Minutes	45, at Arkansas State (02/04/08

2009-10 Game-by-Game

	DATE	GS	MIN	FG	3FG	FT	O-D-T	PF	A	TO	BLK	S	PTS
BELMONT	12/08/09	*	25	9-17	1-5	1-2	2-2-4	5	0	0	0	0	20
TENNESSEE	12/11/09	*	36	11-19	2-5	2-2	3-1-4	1	0	2	0	0	26
SIUE	12/13/09	*	23	3-9	2-3	0-0	0-1-1	4	1	1	0	0	8
HOWARD	12/22/09	*	24	5-11	1-2	2-2	4-4-8	4	1	1	0	0	13
at New Orleans	12/31/09	*	37	6-17	2-5	4-4	1-0-1	3	2	1	1	1	18
LOUISIANA	1/2/10	*	12	3-7	1-2	0-0	0-1-1	5	0	2	0	0	7
at Vanderbilt	1/04/10	*	33	7-14	0-2	0-0	1-2-3	4	0	2	0	1	14
at Arkansas State	1/7/10	*	36	3-13	0-3	4-4	1-1-2	4	0	0	1	0	10
at UALR	1/9/10	*	15	4-7	2-2	0-0	1-2-3	5	2	0	0	1	10
FIU	1/14/10	*	34	7-12	1-2	1-2	4-1-5	3	0	1	0	0	16
FLORIDA ATLANTIC	1/16/10	*	20	8-15	1-3	2-2	2-2-4	5	0	1	0	0	19
Totals		11	295	66-141	13-34	16-18	19-17-36	43	6	11	2	3	161

Minutes/game: 26.8
Points/game: 14.6
FG Pct: 46.8
3FG Pct: 38.2
FT Pct: 88.9

Rebounds/game: 3.3
Assists/game: 0.5
Turnovers/game: 1.0
Assist/turnover ratio: 0.5
Steals/game: 0.3
Blocks/game: 0.2

YATES' CAREER STATISTICS

Year	GP-GS	Min	Avg	FG-A	Pct	3FG-A	Pct	FT-A	Pct	Off-Def-Tot	Avg	PF-FO	A	TO	Blk	Stl	Pts	Avg
2006-07	32-18	790	24.7	141-263	.536	19-51	.373	48-67	.716	34-76-110	3.4	88-4	6	52	14	11	349	10.9
2007-08	32-31	1022	31.9	200-348	.575	20-39	.513	91-113	.805	53-88-141	4.4	110-4	30	50	18	20	511	16.0
2008-09	32-32	964	30.1	228-394	.579	20-60	.333	74-94	.787	44-101-145	4.5	103-9	8	58	13	20	550	17.2
2009-10	11-11	295	26.8	66-141	.468	13-34	.382	16-18	.889	19-17-36	3.3	43-4	6	11	2	3	161	14.6
TOTAL	**107-92**	**3071**	**28.7**	**635-1146**	**.554**	**72-184**	**.391**	**229-292**	**.784**	**150-282-432**	**4.0**	**344-21**	**50**	**171**	**47**	**54**	**1571**	**14.7**



JUNIOR (2009-10)
Entered the season opener in the final minutes ... Grabbed two defensive rebounds ... Block a shot and had two steals in first game as a Blue Raider ... Pulled down three rebounds and scored four points against Ohio ... At Marshall, played a season high 24 minutes ... Grabbed three rebounds, scored four points, blocked a shot and had one assist ... Grabbed a season high six rebounds at North Carolina A&T ... Scored seven points against Cumberland ... Also had four rebounds, one steal and one block ... Had four rebounds against UAB ... Scored eight points after going 4 for 7 from the field ... Against Tennessee blocked three shots, career high ... Also pulled down five rebounds ... Went 4 for 6 from the field against Howard ... Also grabbed six rebounds and blocked two shots ... Pulled down six rebounds against Vanderbilt ... Against Florida Atlantic grabbed a team high nine rebounds.

Ottley's Career Highs

Points	10, vs. Howard (12/22/09)
Field Goals	4, 2x, last vs. Howard (12/22/09)
3-Pt Field Goals	-
Free Throws	2, 2x, last vs. Howard (12/22/09)
Rebounds	9, vs. Florida Atlantic (1/16/10)
Assists	2, vs. SIU Edwardsville (12/15/09)
Steals	3, vs. SIU Edwardsville (12/15/09)
Blocked Shots	3, 2x, last vs. FAU (1/16/10
Minutes	24, at Marshall (11/17/09)

2009-10 Game-by-Game

	DATE	GS	MIN	FG	3FG	FT	O-D-T	PF	A	TO	BLK	S	PTS
KING COLLEGE	11/13/09		7	0-0	0-0	0-0	0-2-2	1	0	0	1	2	0
at Ohio Bobcats	11/15/09		7	1-1	0-0	2-2	1-2-3	2	1	3	1	0	4
at Marshall	11/17/09		24	2-6	0-0	0-1	1-2-3	2	1	3	1	0	4
LAMAR	11/19/09		16	1-3	0-0	0-0	1-1-2	2	0	1	2	0	2
at NC A&T	11/23/09		23	0-2	0-0	0-0	1-5-6	2	1	2	0	1	0
CUMBERLAND	11/27/09		16	3-4	0-0	1-2	2-2-4	1	0	2	1	1	7
at UAB	12/2/09		11	1-2	0-0	0-0	2-2-4	3	0	1	0	0	2
BELMONT	12/08/09	*	17	4-7	0-0	0-0	2-2-4	5	1	5	0	1	8
TENNESSEE	12/11/09		17	1-3	0-0	0-0	1-4-5	2	0	0	3	1	2
SIUE	12/13/09		15	0-3	0-0	0-0	1-4-5	2	2	0	1	3	0
HOWARD	12/22/09	*	21	4-6	0-0	2-4	4-2-6	4	0	3	2	0	10
at New Orleans	12/31/09	*	21	2-4	0-0	0-1	1-2-3	4	0	1	1	1	4
LOUISIANA	1/2/10	*	27	0-1	0-0	4-6	2-4-6	4	2	1	2	0	4
at Vanderbilt	1/04/10	*	21	0-4	0-0	2-2	2-4-6	3	0	0	2	1	2
at Arkansas State	1/7/10		8	1-1	0-0	1-1	1-1-2	2	0	0	1	0	3
FIU	1/14/10		9	0-1	0-0	0-0	0-1-1	2	0	1	0	1	0
FLORIDA ATLANTIC	1/16/10		20	1-7	0-0	2-4	3-6-9	2	1	2	3	2	4
Totals		5	280	21-55	0-0	14-23	25-46-71	43	9	25	21	14	56

Minutes/game: 16.5
Points/game: 3.3
FG Pct: 38.2
FT Pct: 60.9

Rebounds/game: 4.2
Assists/game: 0.5
Turnovers/game: 1.5
Assist/turnover ratio: 0.4
Steals/game: 0.8
Blocks/game: 1.2

OTTLEY'S CAREER STATISTICS

Year	GP-GS	Min	Avg	FG-A	Pct	3FG-A	Pct	FT-A	Pct	Off-Def-Tot	Avg	PF-FO	A	TO	Blk	Stl	Pts	Avg
2009-10	17-5	280	16.5	21-55	.382	0-0	.000	14-23	.609	25-46-71	4.2	43-1	9	25	21	14	56	3.3

33

MATT
JOINES

SENIOR ■ GUARD ■ 6-4 ■ 180
MURFREESBORO, TENN. (HANOVER COLLEGE)

Senior (2009-10)
Entered the season opener in the final minutes ... Made two free throws against SIU Edwardsville ... Also had one rebound.

Joines' Career Highs

Points	2, vs. SIU Edwardsville (12/15/09)
Field Goals	-
3-Pt Field Goals	-
Free Throws	2, vs. SIU Edwardsville (12/15/09)
Rebounds	1, vs. SIU Edwardsville (12/15/09)
Assists	-
Steals	-
Blocked Shots	-
Minutes	

2009-10 Game-by-Game

	DATE	GS	MIN	FG	3FG	FT	O-D-T	PF	A	TO	BLK	S	PTS
KING COLLEGE	11/13/09		0	0-0	0-0	0-0	0-0-0	0	0	0	0	0	0
CUMBERLAND	11/27/09		1	0-0	0-0	0-0	0-0-0	0	0	0	0	0	0
SIUE	12/13/09		2	0-0	0-0	2-2	0-1-1	0	0	0	0	0	2
Totals		0	3	0-0	0-0	2-2	0-1-1	0	0	0	0	0	2

Minutes/game: 1.0
Points/game: 0.7
FT Pct: 100.0
Rebounds/game: 0.3

JOINES' CAREER STATISTICS

Year	GP-GS	Min	Avg	FG-A	Pct	3FG-A	Pct	FT-A	Pct	Off-Def-Tot	Avg	PF-FO	A	TO	Blk	Stl	Pts	Avg
2009-10	3-0	3	1.0	0-0	.000	0-0	.000	2-2	1.000	0-1-1	0.3	0-0	0	0	0	0	2	0.7

44

K.C.
ANUNA

R-SOPHOMORE ■ GUARD ■ 6-3 ■ 205
NASHVILLE, TENN. (MCGAVOCK HS)

JUNIOR (2009-10)
Entered the season opener in the final minutes ... Made his only field goal attempt to post two points in the game.

Anuna's Career Highs

Points	2, 3X (last 11/13/09)
Field Goals	1, twice, vs. ULM (01/31/09)
3-Pt Field Goals	-
Free Throws	2, vs. SIU-Edwardsville (12/07/08)
Rebounds	2, vs. SIU-Edwardsville (12/07/08)
Assists	-
Steals	-
Blocked Shots	-
Minutes	2, vs. ULM (01/31/09)

2009-10 Game-by-Game

	DATE	GS	MIN	FG	3FG	FT	O-D-T	PF	A	TO	BLK	S	PTS
KING COLLEGE	11/13/09		1	1-1	0-0	0-0	0-0-0	0	0	1	0	0	2
CUMBERLAND	11/27/09		1	0-0	0-0	0-0	0-0-0	0	0	0	0	0	0
Totals		0	2	1-1	0-0	0-0	0-0-0	0	0	1	0	0	2

Minutes/game: 1.0
Points/game: 1.0
FG Pct: 100.0

Turnovers/game: 0.5

ANUNA'S CAREER STATISTICS

Year	GP-GS	Min	Avg	FG-A	Pct	3FG-A	Pct	FT-A	Pct	Off-Def-Tot	Avg	PF-FO	A	TO	Blk	Stl	Pts	Avg
2008-09	5-0	6	1.2	1-2	.500	0-0	.000	2-2	1.000	2-1-3	0.6	0-0	0	0	0	0	4	0.8
2009-10	2-0	2	1.0	1-1	1.000	0-0	.000	0-0	.000	0-0-0	0.0	0-0	0	1	0	0	2	1.0
TOTAL	**7-0**	**8**	**1.1**	**2-3**	**.667**	**0-0**	**.000**	**2-2**	**1.000**	**2-1-3**	**0.4**	**0-0**	**0**	**1**	**0**	**0**	**6**	**0.9**

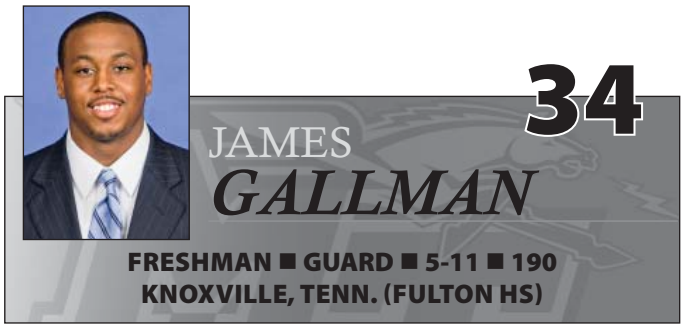

FRESHMAN (2009-10)
Scored 18 points in first collegiate game ... Went 4 for 8 in three-point field goal attempts ... Perfect from the charity stripe with four ... Third on the team in scoring ... Went 4 for 4 from free throw line against Ohio ... Received first collegiate start at Marshall ... Played 10 minutes due to early foul trouble ... Helped lead an 11-0 run against North Carolina A&T ... Ended the game 3 for 12 from behind the arc with 11 total points ... Also had a season high five rebounds ... Scored team and season high 19 points against Cumberland ... Was a perfect 5 for 5 from the free throw line ... Scored five points and pulled down four rebounds against UAB ... Against Belmont scored 18 points after going 7 for 10 from the field ... Went 4 for 6 from behind the arc ... Scored a team high 14 points against Howard after going 5 for 8 from the field ... Scored 11 points and grabbed five rebounds in conference opener against New Orleans.

Gallman's Career Highs

Points	19, vs. Cumberland (11/23/09)
Field Goals	7, vs. Belmont (12/8/09)
3-Pt Field Goals	4, 4x, last at UALR (01/9/10)
Free Throws	5, vs. Cumberland (11/23/09)
Rebounds	9, vs. FIU (01/14/10)
Assists	2, at Ohio (11/15/09)
Steals	1, 4x, last vs. Belmont (12/8/09)
Blocked Shots	-
Minutes	30, at North Carolina A&T(11/23/09)

2009-10 Game-by-Game

	DATE	GS	MIN	FG	3FG	FT	O-D-T	PF	A	TO	BLK	S	PTS
KING COLLEGE	11/13/09		24	5-9	4-8	4-4	0-1-1	2	1	1	0	1	18
at Ohio Bobcats	11/15/09		23	0-5	0-3	4-4	0-1-1	5	2	2	0	0	4
at Marshall	11/17/09	*	10	0-0	0-0	0-0	0-0-0	2	1	2	0	0	0
LAMAR	11/19/09		16	2-4	0-2	1-1	0-0-0	1	1	1	0	0	5
at NC A&T	11/23/09		30	3-14	3-12	2-2	2-3-5	3	1	1	0	1	11
CUMBERLAND	11/27/09		25	5-11	4-9	5-5	0-1-1	0	1	1	0	0	19
at UAB	12/2/09		26	1-7	0-3	3-3	0-4-4	2	1	0	0	1	5
BELMONT	12/08/09		22	7-10	4-6	0-1	1-0-1	2	1	0	0	1	18
TENNESSEE	12/11/09	*	22	0-5	0-2	0-0	1-3-4	4	2	2	0	0	0
SIUE	12/13/09		20	2-6	1-3	4-5	0-1-1	2	1	3	0	0	9
HOWARD	12/22/09		20	5-8	2-3	2-3	0-3-3	0	1	1	0	0	14
at New Orleans	12/31/09		29	3-7	3-6	2-2	1-4-5	2	5	0	0	0	11
LOUISIANA	1/2/10		18	1-2	0-1	1-3	0-2-2	0	0	3	0	1	3
at Vanderbilt	1/04/10		15	1-2	0-1	0-0	0-0-0	1	2	2	0	0	2
at Arkansas State	1/7/10		16	2-2	1-1	0-0	0-1-1	2	1	0	0	2	5
at UALR	1/9/10		18	5-8	4-6	0-0	0-2-2	2	0	3	0	0	14
FIU	1/14/10		29	2-8	2-8	3-4	0-1-1	2	1	2	0	0	9
FLORIDA ATLANTIC	1/16/10	*	16	0-1	0-0	0-0	0-1-1	3	1	4	0	0	0
Totals		3	379	44-109	28-74	31-37	5-28-33	35	23	28	0	7	147

Minutes/game: 21.1
Points/game: 8.2
FG Pct: 40.4
3FG Pct: 37.8
FT Pct: 83.8

Rebounds/game: 1.8
Assists/game: 1.3
Turnovers/game: 1.6
Assist/turnover ratio: 0.8
Steals/game: 0.4

GALLMAN'S CAREER STATISTICS

Year	GP-GS	Min	Avg	FG-A	Pct	3FG-A	Pct	FT-A	Pct	Off-Def-Tot	Avg	PF-FO	A	TO	Blk	Stl	Pts	Avg
2009-10	18-3	379	21.1	44-109	.404	28-74	.378	31-37	.838	5-28-33	1.8	35-1	23	28	0	7	147	8.2

45 THERYN HUDSON

R-SENIOR ■ CENTER ■ 6-10 ■ 245
LA VERGNE, TENN. (LA VERGNE HS)

2009-10 (R-Senior)
Hudson returned from a season-ending injury ... Blocked two shots and grabbed five rebounds in first game back ... Had five rebounds and one steal against Ohio ... Fouled out at Marshall after grabbing four rebounds and scoring four points ... Was a perfect 2 for 2 from the free throw line ... Scored 10 points against Lamar after going 5 for 7 from the field ... Scored season high 13 points against Cumberland after going 6 for 8 from the field ... Also had four rebounds ... Scored 12 points against UAB, one of two Blue Raiders in double figures ... Second game back from injury pulls down four rebounds and blocks two shots.

Hudson's Career Highs

Points	19, vs.ULM (3/5/08)
Rebounds	13, at WKU (1/2/08)
Assists	2, 5 times (last 11/23/07)
FG Made	8, vs. Belmont (12/12/07)
FG Attempted	11, 2 times (last 12/12/07)
3-Pt. FG Made	None
3-Pt. FG Attempted	None
FT Made	5, 2 times (last 3/5/08)
FT Attempted	9, vs. Troy (3/1/08)
Minutes	35, vs. UALR (2/7/08)

2009-10 Game-by-Game

	DATE	GS	MIN	FG	3FG	FT	O-D-T	PF	A	TO	BLK	S	PTS
KING COLLEGE	11/13/09	*	17	1-1	0-0	0-0	0-5-5	4	0	1	2	0	2
at Ohio Bobcats	11/15/09	*	17	1-4	0-0	0-0	3-2-5	3	0	3	0	1	2
at Marshall	11/17/09	*	12	1-3	0-0	2-2	2-2-4	5	0	2	1	0	4
LAMAR	11/19/09	*	22	5-7	0-0	0-1	4-1-5	3	1	1	0	0	10
at NC A&T	11/23/09	*	12	1-2	0-0	0-0	2-0-2	3	0	0	0	1	2
CUMBERLAND	11/27/09	*	19	6-8	0-0	1-2	2-2-4	3	0	0	1	0	13
at UAB	12/2/09	*	24	6-8	0-0	0-1	1-2-3	3	0	0	2	0	12
FIU	1/14/10		1	0-0	0-0	0-0	0-0-0	0	0	0	0	0	0
FLORIDA ATLANTIC	1/16/10	*	15	2-3	0-0	0-0	1-3-4	4	0	3	2	0	4
Totals		8	139	23-36	0-0	3-6	15-17-32	28	1	10	8	2	49

Minutes/game: 15.4
Points/game: 5.4
FG Pct: 63.9
FT Pct: 50.0

Rebounds/game: 3.6
Assists/game: 0.1
Turnovers/game: 1.1
Assist/turnover ratio: 0.1
Steals/game: 0.2
Blocks/game: 0.9

HUDSON'S CAREER STATISTICS

Year	GP-GS	Min	Avg	FG-A	Pct	3FG-A	Pct	FT-A	Pct	Off-Def-Tot	Avg	PF-FO	A	TO	Blk	Stl	Pts	Avg
2005-06	27-10	314	11.6	41-77	.532	0-0	.000	15-23	.652	23-35-58	2.1	51-1	11	15	16	3	97	3.6
2006-07	32-17	553	17.3	81-136	.596	0-0	.000	28-50	.560	38-78-116	3.6	86-2	8	35	20	9	190	5.9
2007-08	29-24	740	25.5	108-167	.647	0-0	.000	47-87	.540	59-99-158	5.4	106-5	14	48	24	11	263	9.1
2008-09	7-1	61	8.7	7-12	.583	0-0	.000	1-4	.250	7-10-17	2.4	8-0	2	6	1	0	15	2.1
2009-10	9-8	139	15.4	23-36	.639	0-0	.000	3-6	.500	15-17-32	3.6	28-1	1	10	8	2	49	5.4
TOTAL	**104-60**	**1807**	**17.4**	**260-428**	**.607**	**0-0**	**.000**	**94-170**	**.553**	**142-239-381**	**3.7**	**279-9**	**36**	**114**	**69**	**25**	**614**	**5.9**

50 JOSH JONES

SENIOR ■ FORWARD/CENTER ■ 6-9 ■ 230
GREENVILLE, N.C. (BRUNSWICK CC)

SENIOR (2009-10)
Entered the season opener as a reserve player off the bench ... Went 3 for 3 against Belmont scoring six points ... Also pulled down two rebounds ... Blocked one shot against SIU Edwardsville.

Jones' Career Highs

Points	6, vs. Belmont (12/8/09)
Field Goals	3, vs. Belmont (12/8/09)
3-Pt. Field Goals	0
Free Throws	1, at New Orleans (01/24/09)
Rebounds	3, 2X (11/16/08)
Assists	1, 2x, last vs. Belmont (12/8/09)
Steals	1, 2X (last 12/11/08)
Blocked Shots	1, 2x, last vs. SIUE(12/15/09)
Minutes	10, 2X (last 02/21/09)

2009-10 Game-by-Game

	DATE	GS	MIN	FG	3FG	FT	O-D-T	PF	A	TO	BLK	S	PTS
KING COLLEGE	11/13/09		1	0-1	0-0	0-0	0-0-0	0	0	0	0	0	0
CUMBERLAND	11/27/09		4	1-3	0-0	0-0	2-0-2	2	0	0	0	0	2
BELMONT	12/08/09		3	3-3	0-0	0-0	2-0-2	1	1	0	0	0	6
TENNESSEE	12/11/09		1	0-0	0-0	0-0	1-0-1	0	0	0	0	0	0
SIUE	12/13/09		3	0-1	0-0	0-0	0-0-0	4	0	1	1	0	0
HOWARD	12/22/09		1	0-0	0-0	0-0	0-0-0	0	0	0	0	0	0
at New Orleans	12/31/09		0	0-0	0-0	0-0	0-0-0	0	0	0	0	1	0
at Vanderbilt	1/04/10		1	0-0	0-0	0-0	0-0-0	0	0	1	0	0	0
at UALR	1/9/10		4	0-1	0-0	0-0	0-0-0	0	0	0	0	0	0
Totals		0	18	4-9	0-0	0-0	5-0-5	7	1	2	1	1	8

Minutes/game: 2.0
Points/game: 0.9
FG Pct: 44.4

Rebounds/game: 0.6
Assists/game: 0.1
Turnovers/game: 0.2
Assist/turnover ratio: 0.5
Steals/game: 0.1
Blocks/game: 0.1

JONES' CAREER STATISTICS

Year	GP-GS	Min	Avg	FG-A	Pct	3FG-A	Pct	FT-A	Pct	Off-Def-Tot	Avg	PF-FO	A	TO	Blk	Stl	Pts	Avg
2008-09	17-0	64	3.8	5-9	.556	0-0	.000	1-6	.167	5-7-12	0.7	8-0	1	3	1	2	11	0.6
2009-10	9-0	18	2.0	4-9	.444	0-0	.000	0-0	.000	5-0-5	0.6	7-0	1	2	1	1	8	0.9
TOTAL	**26-0**	**82**	**3.2**	**9-18**	**.500**	**0-0**	**.000**	**1-6**	**.167**	**10-7-17**	**0.7**	**15-0**	**2**	**5**	**2**	**3**	**19**	**0.7**