GOBLUERAIDERS.COM

Middle Tennessee
2009-10 MEN'S BASKETBALL

10 Conference Championships, 6 NCAA Appearances, 2 NIT Appearances

Middle Tennessee Athletic Communications ● 1500 Greenland Drive ● Murfreesboro, Tenn. 37132 ● Fax (615) 898-5626
Jessica Stauffacher, Assistant Athletic Communications Director (Basketball Contact) ● (615) 904-8115 ● Email - stauffacher@goblueraiders.com

SCHEDULE/RESULTS

Overall Record: 17-12

Home:	12-5	**Sun Belt:**	11-5
Away:	5-7	**Neutral:**	0-0

NOVEMBER

9	**North Alabama (Exh-DH)**	**W, 99-60**
13	**King College**	**W, 93-73**
15	Ohio University	L, 81-68
17	Marshall	L, 63-60
19	**Lamar University**	**W, 74-66**
23	North Carolina A&T	L,65-56
27	**Cumberland University**	**W, 87-54**

DECEMBER

2	UAB	L, 65-64
8	**Belmont University**	**L, 83-71**
11	**#9 Tennessee^ (CSS) (DH)**	**L, 75-54**
13	**SIU Edwardsville**	**W, 83-58**
22	**Howard University**	**W, 69-51**
31	New Orleans*	W, 63-58

JANUARY

2	**Louisiana-Lafayette***	**W, 68-58**
4	Vanderbilt (Fox Sports South)	L, 73-53
7	Arkansas State*	L, 69-67
9	UALR*	W, 66-52
14	**Florida International***	**L, 65-58**
16	**Florida Atlantic***	**L, 61-60**
18	**Western Kentucky***	**W, 47-46**
21	Louisiana-Monroe*	W, 69-60
23	Western Kentucky* (ESPN2)	W, 84-74
28	**New Orleans***	**W, 66-46**
30	**North Texas***	**W, 69-64**

FEBRUARY

4	**Troy***	**L, 70-67**
6	South Alabama* (CSS)	W, 80-68
11	**Denver***	**W, 57-50**
13	**Houston Baptist**	**W, 109-79**
18	Troy*	L, 66-62
20	**South Alabama* (ESPN 360.com)**	**W, 81-54**
25	Florida International*	7 p.m.
27	Florida Atlantic*	6 p.m.

MARCH

6-9	Sun Belt Tournament	TBA

^ - Sommet Center
* - Sun Belt Conference game
Home games in **bold**
Note: All times listed are Central Time

Bench tallies 42, O'Neil leads team with 15; Blue Raiders to round out regular-season in Florida

MIDDLE TENNESSEE
BLUE RAIDERS

Record: 17-12, 11-5
Ranking: None
Coach: Kermit Davis
Alma Mater: Mississippi St.
Career record: 272-183/15
School record: 135-108/8
Contact: Jessica Stauffacher
Website: GoBlueRaiders.com
Last game: Feb. 20, 2010
Win vs. South Alabama, 81-54

FIU
GOLDEN PANTHERS

Record: 7-22, 4-12
Ranking: None
Coach: Isiah Thomas
Alma Mater: NA
Career record: 7-22/1
School record: 7-22/1
Contact: Paul Dodson
Website: FIUSports.com
Last game: Feb. 18, 2010
Loss vs. Florida Atlantic, 77-74

GAME INFORMATION
Date: Feb. 25, 2010
Location: FIU Arena (5,000) in Miami
Tipoff: 7 PM (CT)
Radio: Blue Raider Network: WGNS 1450 AM, 560 AM, Internet
Talent: Chip Walters (PXP)

QUICK HITTERS: Senior Calvin O'Neil has been the defensive force for the Blue Raiders in the last two games ... Against Troy, held their top scorer Brandon Hazzard to no field goals ... O'Neil was also the leading scorer for the Blue Raiders against Troy (18) and South Alabama (15) ... The bench posted its highest point total of the season with 42 against the Jags ... Senior Desmond "Boogie" Yates became Middle Tennessee's all-time leading scorer after posting 28 at Western Kentucky ... Head coach Kermit Davis is fifth-place on the Sun Belt All-Time Coaching Leaders by conference wins with 72 ... Davis is second among active coaches ... Middle Tennessee swept rival Western Kentucky for the first time since 1974-75 and did it in less than a calendar week.

Middle Tennessee Blue Raiders

			Ht.	Wt.	Cl.	Hometown, Previous School	PPG	RPG	APG
Probable Starters									
G	4	Calvin O'Neil	6-4	190	r-Sr.	Newark, N.J. (Lutheran Christian Academy)	6.8	3.9	2.0
G	15	James Washington	6-0	170	Jr.	St. Louis, Mo./Indian Hills CC	12.1	2.8	3.7
F	24	Montarrio Haddock	6-5	235	Sr.	Greenville, N.C. (Brunswick CC)	13.4	5.9	1.3
F	30	J.T. Sulton	6-7	205	Fr.	Yazoo City, Miss./Yazoo City HS	5.3	4.0	0.5^
F	31	Desmond Yates	6-7	220	r-Sr.	Somerville, Tenn./Fayette-Ware HS	13.7	3.9	0.5
Reserves									
G	5	Rod Emanuel	6-3	180	Jr.	Orlando, Fla./Santa Fe CC	5.9	3.0	1.3
G	10	Demario Williams	6-4	190	So.	Culleoka, Tenn./Culleoka HS	1.4	1.6	0.8
G	22	John David Little	6-3	180	Fr.	Olive Branch, Miss./Olive Branch HS	2.1	0.5	0.2
G	23	David Murray	6-4	210	Fr.	Leeds, Ala./Leeds HS	1.1	0.5	0.1*
F	32	Trevor Ottley	6-9	210	Jr.	Hays, Kan./Garden City CC	3.6	4.2	1.2*
G	33	Matt Joines	6-4	180	Sr.	Murfreesboro, Tenn./Hanover College	0.8	0.2	0.1
G	34	James Gallman	5-11	190	Fr.	Knoxville, Tenn./Fulton HS	7.8	1.6	1.2
F	44	KC Anuna	6-3	205	Jr.	Nashville, Tenn. (McGavock HS)	1.0	0.0	0.0
C	45	Theryn Hudson	6-10	245	r-Sr.	La Vergne, Tenn./La Vergne HS	4.9	3.2	0.9*
F	50	Josh Jones	6-9	230	Sr.	Greenville, N.C. (Brunswick CC)	0.8	0.5	0.1*

Head Coach: Kermit Davis, Eighth Season (Mississippi State 1982) ^- steals *- blocked shots
Assistant Coaches: Win Case (Univ. of Science/Arts, Okla.,1977), Artie Pepelea (Wisconsin-Parkside, 1994), Al Pinkins (N.C. State, 1998)
Director of Operations: Mike Scutero (Central Florida, 2004)

QUICK FACTS

Location	Murfreesboro, Tenn.
Founded	1911
Enrollment	25,191
President	Dr. Sidney McPhee
Director of Athletics	Chris Massaro
Nickname	Blue Raiders
Colors	Royal Blue & White
Affiliation	Division I
Conference	Sun Belt
Arena	Murphy Center
Capacity	11,520

Basketball Staff

Head Coach	Kermit Davis
Alma Mater	Mississippi State/1982
Career Record (All levels)	272-183 (15th season)
Career Record (Div. I)	206-158 (12th Season)
Record at MT	135-108 (8th Season)
Assistant Coach	Win Case
Assistant Coach	Artie Pepelea
Assistant Coach	Al Pinkins
Director of Operations	Mike Scutero
Athletic Trainer	Drew Shea
MBB Secretary	Melinda Messick
Office Phone	(615) 898-2916

Athletic Communications

MBB Contact	Jessica Stauffacher
Office	(615) 904-8115
Cell	(615) 631-9523
Fax	(615) 898-5626
Email	stauffacher@goblueraiders.com
Press Row	(615) 898-2807

History

Seasons of basketball	88th
First season	1913-14
All-time record	1,036-965
NCAA Tournament Appearances	6/2-6
Last Appearance	1989
NIT Appearances	2/2-2
Last Appearance	1988

Blue Bits

MT's All-Time Record	1,036-965 (.517)
Consecutive games with 3PT field goal	430
Consecutive games/opponent under 100	85
100-Point games in MT history	65
100-Point games under Davis	1
Record vs. Top 25 teams under Davis	0-11
MT's record from 1913-30	73-37 (.664)
MT's record from 1931-40	49-80 (.380)
MT's record from 1941-50	69-68 (.504)
MT's record from 1951-60	103-145 (.415)
MT's record from 1961-70	101-133 (.432)
MT's record from 1971-80	162-105 (.607)
MT's record from 1981-90	178-120 (.597)
MT's record from 1991-00	146-135 (.520)
MT's record from 2001-Present	153-144 (.513)

2009-10 SUN BELT STANDINGS

EAST	OVERALL							SUN BELT			
STANDINGS	W	L	Pct	Stk.	Home	Away	Neutral	W	L	Pct.	Stk.
Middle Tennessee	17	12	.593	W1	12-5	5-7	0-0	11	5	.688	W1
Troy	16	11	.586	W3	10-2	4-8	2-0	11	5	.688	W3
Western Kentucky	17	12	.586	W4	13-4	3-8	1-0	10	6	.625	W5
Florida Atlantic	14	13	.519	L1	9-2	5-10	0-1	10	6	.625	L1
South Alabama	15	14	.517	L2	8-6	5-8	2-0	7	10	.412	L2
FIU	7	22	.241	L6	4-7	3-15	0-0	4	12	.250	L6

WEST	OVERALL							SUN BELT			
STANDINGS	W	L	Pct	Stk.	Home	Away	Neutral	W	L	Pct.	Stk.
North Texas	19	8	.704	W6	11-2	8-6	0-0	11	5	.688	W5
Louisiana-Lafayette	13	14	.481	W2	9-5	3-10	0-0	10	6	.625	W2
Arkansas State	15	12	.556	L2	9-4	5-8	1-0	10	6	.625	L2
Denver	16	11	.593	W2	14-1	2-10	0-0	9	7	.563	W2
ULM	11	17	.393	L3	8-5	3-12	0-0	6	11	.353	L3
UALR	7	20	.296	L5	7-6	0-14	0-0	3	13	.188	L5
New Orleans	8	19	.259	L1	6-7	2-9	0-0	3	13	.188	L1

GOING FOR A DOZEN...

With one league win the Blue Raiders will have 12 which would be the most since joining the Sun Belt in 2000-01. Middle Tennessee tied its record for most conference wins with an 81-54 win over South Alabama. In 2007-08, the Blue Raiders ended the season 11-7 in Sun Belt play.

GAMES DECIDED BY 5 POINTS OR LESS...

Middle Tennessee has played nine games this season that have been decided by five points or less. The Blue Raiders are 3-6 in those games with the three wins coming at home in the friendly confines of Murphy Center. Five of Middle Tennessee's last 11 games have been decided by five points or less which includes a win over rival Western Kentucky.

RECORD SETTING NIGHT...

Junior James Washington's record performance and Middle Tennessee's hot shooting guided the team to a 109-79 win.

Junior James Washington went 10-17 from behind the arc, and the game, as he broke the school record for three-pointers in a game. The Saint Louis, Mo., native ended the game with 34 points and eight assists. With his 10 treys, Washington surpassed Robert "Cat-Eye" Taylor and John Humphrey, who had hit eight in three different games, to break the record.

It was the first time since 1994 that a Blue Raider scored 33 or more points. Washington is the only Blue Raider under the Kermit Davis era to do so. The last Middle Tennessee player was Milton Dean who scored 41 against South East Missouri on Jan. 14, 1994.

As a team, the Blue Raiders made 15 three-pointers which tied the school record set on Feb. 3, 2000 against Eastern Kentucky. Senior Matt Joines hit the record tying trey with 1:19 remaining in the game. The Blue Raiders were 15-33 from behind the arc which also tied the most attempted in a game, which has happened twice before (1/18/97; 12/12/00).

HADDOCK GUIDING TEAM...

Senior Montarrio Haddock has performed very well for the Blue Raiders in the last 13 games. Haddock has had only six games during the stretch with less than eight rebounds and has double figuring scoring in all but one game. Middle Tennessee is 10-3 in that span. This season he has had eight or more rebounds and not scored in double figures just once.

O'NEIL TURNS IT UP A NOTCH...

Senior Calvin O'Neil is averaging 10.6 points per game in the last 10 games for the Blue Raiders. O'Neil's scoring average during the streak is double what it was to begin the season. O'Neil has been the leader on defense holding opponent's top scorers to below their normal per game scoring averages.

In the two games with Western Kentucky, he held A.J. Slaughter to just eight field goals as he scored most of his points on free throws. Defensively, O'Neil had eight rebounds and a steal while scoring 18 points.

Against Troy, O'Neil did not allow Bradon Hazzard, their top scorer, to make a field goal. In the last 10 games, he has 36 rebounds, seven steals and four blocks. Against Troy, O'Neil ended the game with 18 points, after going 6-8 from the field, seven rebounds, and one steal in 37 minutes of action.

RECORD BREAKER...

Desmond "Boogie" Yates became the all-time leading scorer at Middle Tennessee as it defeated Western Kentucky, 84-74, on ESPN 2.

Needing just 22 points to claim the scoring title going into Saturday's game, Yates scored 13 in the first half. A layup by Yates after a pass from senior Calvin O'Neil made him the all-time leading scorer at Middle Tennessee and extended the Blue Raider lead to nine with 1:07 to play.

The Sommerville, Tenn., native ended the game with 28 points after going 8 for 12 from the field and 9 for 10 at the charity stripe. Yates now has 1,711 points in his career passing Robert Taylor who scored 1,622 during his career (1989-93) at Middle Tennessee.

Yates received Sun Belt Player of the Week honors after the impressive week where he averaged 19.3 points per game and 5.3 rebounds per game.

ROAD WARRIORS...

With the win over South Alabama, Middle Tennessee recorded its 35th Sun Belt road win since the 2002-03 season. The Blue Raiders are currently tied for first with South Alabama (35) in Sun Belt road wins during that span. Middle Tennessee has the best Sun Belt road record this season at 5-2.

DEFENSE PERFORMS WELL...

Middle Tennessee pulled down 33 rebounds against Vanderbilt. The Commodores also had 33 rebounds in the game but Middle Tennessee had 12 offensive rebounds to their seven.

The Blue Raiders have had 30 or more rebounds in all but three games this season. Middle Tennessee grabbed a season high 46 rebounds against Florida Atlantic.

The Blue Raiders have had double figure offensive rebounds in 17 games, with a season high 16 against Arkansas State and Florida Atlantic.

DEEP BENCH PROVIDES OFFENSE..

Middle Tennessee's players who have come into games off the bench have scored 613 total points thus far this season. Against South Alabama the bench outscored the Jaguars 42-5.

Middle Tennessee's bench has outscored the opponents in 18 games including seven of the last 14 games.

2009-10 SBC Preseason Coaches Poll
First-place votes in parenthesis

East Division

1. WKU (12).....77 points
2. Troy (1) .....62 points
3. **Middle Tennessee ..... 53 points**
4. South Alabama .....40 points
5. Florida Atlantic.....21 points
6. FIU .....20 points

West Division

1. North Texas (9).....85 points
2. Denver (1).....73 points
3. Louisiana-Lafayette (1).....56 points
4. UALR (1) .....53 points
5. Louisiana-Monroe (1) .....45 points
6. Arkansas State .....36 points
7. New Orleans.....17 points

2008-09 Preseason All-SBC Team

First Team
Nate Rohnert, Denver
Desmond Yates, Middle Tennessee
Eric Tramiel, North Texas
Brandon Hazzard, Troy
A.J. Slaughter, WKU

Second Team
Chris Gradnigo, Louisiana-Lafayette
Josh White, North Texas
Richard Delk, Troy
Sergio Kerusch, WKU
Steffphon Pettigrew, WKU

Third Team
Donald Boone, Arkansas State
Tony Hooper, Louisiana-Monroe
Malcolm Thomas, Louisiana-Monroe
Michael Vogler, Troy
Jeremy Evans, WKU

Player of the Year
AJ Slaughter, WKU

Tracking the Blue Raiders...

Opponent	Big Lead	Big Deficit	Best Run	Opp. Run	Record
King College	93-70 (23)	19-29 (10)	8-0	9-0	1-0
at Ohio University	-	11-0 (11)	13-2	11-0	1-1
at Marshall	54-51 (3)	23-16 (7)	11-3	14-2	1-2
Lamar University	66-52 (14)	14-6 (8)	23-6	6-0	2-2
at North Carolina A&T	6-4 (2)	46-34(12)	11-0	16-8	2-3
Cumberland University	87-50 (37)	10-7 (3)	20-0	3-0	3-3
at UAB	39-24 (5)	64-59 (5)	10-5	8-0	3-4
Belmont	24-22 (2)	83-71 (12)	8-0	8-0	3-5
Tennessee	2-0 (2)	72-48 (24)	7-1	17-2	3-6
SIU Edwardsville	83-58 (25)	6-2 (4)	14-7	6-2	4-6
Howard	52-19 (33)	-	20-5	15-4	5-6
at New Orleans*	41-30 (11)	12-4 (8)	18-0	8-0	6-6
Louisiana-Lafayette*	67-54 (13)	33-29 (4)	10-0	4-0	7-6
at Vanderbilt	2-0 (2)	73-53 (20)	11-5	11-4	7-7
at Arkansas State*	52-47 (5)	63-58 (5)	8-2	8-0	7-8
at UALR*	54-37 (17)	19-15 (4)	18-0	12-4	8-8
Florida International*	12-9 (3)	47-30 (17)	8-0	16-5	8-9
Florida Atlantic*	51-40 (11)	27-20 (7)	19-2	12-7	8-10
Western Kentucky*	37-24 (13)	45-44 (1)	14-6	10-2	9-10
at Louisiana-Monroe*	41-24 (17)	-	11-6	9-5	10-10
at Western Kentucky* (ESPN2)	66-49 (17)	30-28 (2)	13-5	13-3	11-10
New Orleans*	54-31 (21)	10-9 (1)	20-0	2-0	12-10
North Texas*	22-10 (12)	-	13-4	9-2	13-10
Troy*	-	33-21 (12)	11-6	13-4	13-11
at South Alabama*	80-68 (12)	22-6 (16)	28-7	22-6	14-11
Denver*	56-46 (10)	29-21 (8)	13-2	12-6	15-11
Houston Baptist	109-75 (34)	5-0 (5)	20-8	10-3	16-11
at Troy*	9-2 (7)	51-38 (13)	15-9	11-0	16-12
South Alabama*	81-54 (27)	11-6 (5)	13-6	7-4	17-12
at Florida International*	0-0	0-0	0-0	0-0	0-0
at Florida Atlantic*	0-0	0-0	0-0	0-0	0-0

MEDIA INFORMATION

Blue Raider basketball is on the air! The 2009-10 basketball season marks the fourth year of the Blue Raider Network under the umbrella of a joint venture between Middle Tennessee athletics and Nelligan Sports Marketing. Nelligan started managing the exclusive athletics marketing rights in January 2007.

The Blue Raider Network, which actually debuted in the early 1960s, is blessed with two flagship stations for men's basketball and football. The local flagship is WGNS 1450 AM in Murfreesboro, and 560 AM .

Middle Tennessee fans throughout the southeast region also can follow their favorite teams on WMOT FM 89.5, which reaches a three-state area.

The combination of the three stations provides coverage to Middle Tennessee sports fans in a 100-mile radius of Murfreesboro.

WGNS and 560 AMcarry all Blue Raider men's basketball games along with the Kermit Davis radio show.

WGNS, which made its return to carrying Blue Raider athletics in 2005, blankets the local area by reaching to McMinnville to the east, Columbia to the west, and Gallatin to the north.

All Blue Raider men's basketball broadcasts can also be heard on the Internet at GoBlueRaiders.com.

CHIP WALTERS

Play-by-Play

Chip Walters begins his 18th season in the booth for Middle Tennessee and his first as the "Voice of the Blue Raiders." Walters, who spent the previous six years as a color analyst for football, took over the play-by-play duties for football and men's basketball in April 2009.

Walters holds the third-longest tenure for Middle Tennessee broadcasters behind only the late Monte Hale and current women's basketball and baseball broadcaster Dick Palmer.

In addition to these duties, Walters hosts the Rick Stockstill and Kermit Davis radio shows, emcees various Blue Raider events, and is the host of the Two-Minute Drill on GoBlueRaiders.com. Walters also sells corporate sponsorships for Nelligan Sports Marketing.

Pregame Interviews

Middle Tennessee players will not be available for any media activities on the day of the game at home or away; however, head coach Kermit Davis will be available following the team's gameday preparation practice. Media are suggested to contact Jessica Stauffacher in advance to arrange this interview.

Postgame Interviews

The Middle Tennessee locker room is closed at home and on the road. Requested players will be made available in the media room at all home games following a 10-minute cooling off period. Head Coach Kermit Davis will be brought to the media room and then he will conduct his postgame radio show at press row.

NEWCOMERS GUIDING BLUE RAIDERS...

Juniors James Washington and Rod Emanuel and freshmen James Gallman and J.T. Sulton have played in every game this season. Between the four of them they have scored 899 points and had 25 double-figure scoring games. Washington has scored 10 or more points in all but nine games this season and has four games with 20 or more points.

FRESHMAN DRAINS THREES...

Freshman James Gallman was 4 for 6 from behind the arc at UALR which included joining with senior Desmond Yates to go on a 16-0 run with just three-pointers. This season he has made 43 shots from behind the arc which includes two in the last four minutes against Troy to give the Blue Raiders a chance at taking a win. Gallman ended the game 3-8. Nine times this season Gallman has made three or more three-pointers in a game.

2009-10 SBC Statistics

Through February 23, 2010

Team

	All	SBC
Scoring	6th (69.1)	9th (66.5)
Scoring Defense	1st (63.7)	1st (60.1)
Scoring Margin	1st (+5.4)	2nd (+6.4)
Field Goal %	7th (.442)	8th (.437)
Field Goal % Def.	7th (.440)	2nd (.413)
Free Throw %	1st (.743)	1st (.756)
3-Pt. Field Goal %	4th (.374)	3rd(.384)
3-Pt. Field Goal % Def.	2nd (.321)	1st (.284)
Rebounding Margin	3rd (+2.3)	4th (+3.0)
Assists	11th (11.2)	11th (10.1)
Assist/Turnover Ratio	9th (0.9)	9th (0.8)
Steals	11th (6.2)	8th (5.6)
Blocks	11th (2.4)	10th (2.6)

Individual

	All	SBC
Scoring		
Montarrio Haddock	16th (13.4)	11th (14.2)
Desmond Yates	15th (13.7)	20th (12.5)
James Washington	22nd (12.1)	30th (11.1)
Rebounds		
Montarrio Haddock	12th (6.0)	9th (6.6)
Field Goal Percentage		
Montarrio Haddock	15th (.486)	-
Calvin O'Neil	-	11th (.510)
Free Throw Percentage		
Montarrio Haddock	2nd (.863)	2nd (.880)
Desmond Yates	-	6th (.825)
James Washington	9th (.791)	4th (.833)
3-Point Field Goal Percentage		
Desmond Yates	8th (.417)	3rd (.463)
James Gallman	-	15th (.386)
Assists		
James Washington	8th (3.8)	8th (3.6)
Assist/Turnover Ratio		
James Washington	8th (1.6)	6th (1.9)
Steals		
James Washington	12th (1.3)	-
Blocked Shots		
Trevor Ottley	6th (1.2)	6th (1.3)

vs. WESTERN KENTUCKY...

The Blue Raiders swept rival Western Kentucky in the regular season for the first time since the 1974-75 season. Middle Tennessee won the first meeting, 47-46, on a Monday and five days later 84-74 on national television.

SUN BELT ACTION...

Middle Tennessee opened Sun Belt play with a 63-58 road win over New Orleans. The Blue Raiders had a big run at the end of the first half and used the momentum throughout the second half to take the win. Middle Tennessee returned home and used a 10-0 run late in the second half to take a 68-58 win over Louisiana.

The Blue Raiders tied the game with 5.3 seconds to play after a three-pointer by senior Montarrio Haddock but Arkansas State drove the floor and hit a jumper with .7 seconds to give the Red Wolves a 69-67 win. Senior Desmond Yates and freshman James Gallman drained four threes and one jumper for an 18-0 run which guided Middle Tennessee in a 66-52 win over UALR.

Middle Tennessee lost two at home to FIU and FAU but ended the three-game home stand on a high note with a 47-46 win over Western Kentucky. Junior James Washington hit a three-pointer with 8.1 seconds on the clock to give the Blue Raiders a 47-46 lead and the defense came through in the clutch giving Middle Tennessee the win. The Blue Raiders led throughout the game trailing only after two free throws by Western Kentucky's Jeremy Evans with 1:22 remaining. Middle Tennessee took a time out and drew up the play to go for the win and snap a two-game losing streak.

After defeating Western Kentucky at home the Blue Raiders won four straight conference games. Two of those were on the road at ULM and Western Kentucky and the other two were at home against North Texas and New Orleans.

ANY DAY ANY TIME...

Middle Tennessee has played everyday of the week this season. The Blue Raiders are currently best on Saturday with a 7-1 record.

DOUBLE-DOUBLE...

Senior Montarrio Haddock recorded the first double-double by a Blue Raider this season after scoring 18 points and pulling down 11 rebounds against SIU Edwardsville. The Greenville, N.C., native scored 23 points and grabbed 11 rebounds against FIU to post the second double-double by a Blue Raider this season.

There have been 497 double-doubles in Blue Raider basketball history dating back to the 1970-71 season.

YATES COMES OUT STRONG...

In his first appearance of the 2009-10 season, senior forward Desmond Yates scored 20 points. Yates led all scorers after going 9 for 17 from the field. Yates continued his impressive start to the season scoring 26 against No. 9 Tennessee. He ended the game 11 for 19 from the field.

NUMEROLOGY

3

Middle Tennessee head coach Kermit Davis is No. 3 on the school's all-time wins list with 135 victories.

7

Middle Tennessee has seven newcomers on the 2009-10 squad.

9

Number games where senior Montarrio Haddock has scored in double figures and grabbed eight or more rebounds.

18

Number of times Middle Tennessee's bench has outscored the opponent's bench this season.

29

Middle Tennessee senior forward Desmond Yates has 29 career games with 20 or more points. The Blue Raiders are 21-8 in those contests.

35

Middle Tennessee's 35 Sun Belt Conference road wins are tied for first-most of any league member since 2002-03 - Kermit Davis' first season at Middle Tennessee.

43

Blue Raiders are 43-1 under Kermit Davis when scoring 80 or more points.

272

Career wins for Kermit Davis as head coach.

430

Consecutive games Middle Tennessee has made at least one 3-point field goal.

1,000

Desmond Yates (1,711) joined an elite group of 1,000- point scorers at Middle Tennessee and is Middle Tennessee's all-time leading scorer.

WASHINGTON RECEIVES TOP PLAY NOD...

James Washington's driving scoop layup against Tennessee on Friday night earned him the No. 1 play on SportsCenter's Top-10 plays.

Washington's layup came with 13 minutes in the second half and kept the Blue Raiders within Tennessee's reach.

The Saint Louis, Mo., native ended the night with 11 points and went 6 for 10 from the free throw line. He also had three assists, two rebounds and two steals on the night.

IN THE GLASS HOUSE...

Middle Tennessee has won 12 of its 16 games in the Murphy Center. The Blue Raiders have outscored their opponents at home 1,159-978.

GLOBAL SPORTS CHALLENGE...

The Blue Raiders ended the Global Sports Challenge 1-3, its one win was against Lamar 74-66. Marshall, North Carolina A&T, Ohio and Lamar competed in the exemption tournament along with the Blue Raiders.

CHARITY STRIPE GOOD FOR MT...

Middle Tennessee has shot 60 percent or better in all but five games this season. The Blue Raiders shot a season high 88.5 percent at ULM after going 23 for 26.

FRESHMAN GETS FIRST START...

Freshman James Gallman became the first freshman to start a game for the Blue Raiders this season. Gallman started against Marshall but did not have big numbers as he had in the previous two games due to foul trouble.

SCORING DROUGHTS RESULT IN LOSSES...

In each half of Middle Tennessee's game at Ohio the Blue Raiders were outscored 11-0 in the first five minutes of action. Middle Tennessee did recover later cutting the lead to five twice and took a 13-2 run to end the first half down by just four-points.

After going on an 11-0 run in the second half to cut the North Carolina A&T lead the Blue Raiders had only two field goals from the 6:32 to the 1:17 mark of the second half and ended up losing the game by nine points.

HADDOCK FOR 20...

Senior Montarrio Haddock picked up his second straight 20-point game as he scored a season-high 25 against Ohio.

NEWCOMERS START STRONG...

Three of Middle Tennessee's top four scorers in its opening game are new to the team this season. Junior James Washington and freshmen James Gallman and J.T. Sulton accounted for 56 of the Blue Raiders 93 points with Washington leading the team with 24.

"Boogie" Nights

Junior forward Desmond "Boogie" Yates has 29 career games with 20-plus points, including 11during the 2008-09 season. The Blue Raiders are 21-8 in those games. Following is a game-by-game look at such games:

Date	Opponent	Points	W/L
2/13/10	Houston Baptist	20	W
1/23/10	Western Kentucky	28	W
12/11/09	#9 Tennessee	26	L
12/8/09	Belmont	20	L
02/26/09	FIU	23	W
02/07/09	Houston Baptist	32	W
01/24/09	New Orleans	22	L
01/08/09	Florida Atlantic	20	W
12/31/08	North Texas	25	W
12/22/08	Missouri State	22	W
12/20/08	UC-Irvine	22	W
12/15/08	UT-Martin	21	L
12/11/08	Troy	27	W
12/07/08	SIU-Edwardsville	25	W
11/14/08	Trevecca	20	W
03/05/08	UL-Monroe	22	W
02/14/08	South Alabama	26	W
02/04/08	Arkansas State	28	W
01/24/08	UL-Monroe	24	L
01/19/08	New Orleans	30	W
01/16/08	Troy	24	W
01/05/08	Denver	23	W
12/18/07	FIU	23	W
12/12/07	Belmont	20	W
12/01/07	Houston	21	L
02/15/07	FIU	21	L
01/17/07	Arkansas State	23	L
01/13/07	New Orleans	21	W
11/27/06	Belmont	23	W

Wins by SBC members since 2002-03 (including SBC Tourn.)

1.	Western Kentucky	107
2.	South Alabama	84
3.	Louisiana-Lafayette	88
4.	**Middle Tennessee**	**82**
5.	UALR	73
6.	North Texas	66
7.	Denver	62
8.	New Orleans	59
9.	Arkansas State	52
10.	Troy	41
11.	FIU	36
12.	Florida Atlantic	29
13.	Louisiana-Monroe	27

ROAD wins of SBC members since 2002-03

t1.	**Middle Tennessee**	**35**
t1.	South Alabama	35
3.	Western Kentucky	34
4.	UALR	28
t5.	Louisiana-Lafayette	26
t5.	North Texas	26
7.	Arkansas State	19
8.	New Orleans	17
9.	Troy	16
10.	Denver	13
t11.	FIU	9
t11.	Florida Atlantic	9
12.	Louisiana-Monroe	8

RECORD WATCH

MIDDLE TENNESSEE CAREER RECORDS WATCH

Scoring

Rank	Player	Pts
1.	**Desmond Yates (2006-)**	**1,711**
2.	Robert Taylor (1989-93)	1,622
3.	Kerry Hammonds (1984-89)	1,616
4.	Tommy Gunn (2000-04)	1,528
5.	Willie Brown (1966-69)	1,524
6.	Randy Henry (1985-89)	1,484
7.	Ken Trickey (1951-55)	1,456
8.	Tim Sisneros (1972-76)	1,426
8.	Chris Rainey (1986-89)	1,426
10.	Greg Joyner (1976-79)	1,424
11.	Sleepy Taylor (1974-78)	1,421
12.	Jerry Beck (1978-82)	1,401
13.	Tim Gaither (1992-96)	1,318
14.	Kevin Kanaskie (2005-09)	1,251
15.	Bob Burden (1958-61)	1,242
16.	John Price (1953-59)	1,215
17.	Warren Kidd (1990-93)	1,165
18.	Kim Cooksey (1984-86)	1,160
19.	Harry Gupton (1949-52)	1,154
20.	Ty Baynham (1985-88)	1,125
21.	Fred Allen (1973-76)	1,108
22.	Doug Shrader (1953-56)	1,094
23.	Render Carden (1953-56)	1,090
24.	Chris Harris (1978-82)	1,070
25.	Lee Nosse (1997-02)	1,056

Field Goal Percentage Leaders

Rank	Player	Total
1.	Warren Kidd (496-747)	.664
2.	**Theryn Hudson (260-429)**	**.606**
3.	Jerry Beck (513-866)	.592
4.	Bob Martin (331-577)	.574
5.	Kyle Young (318-555)	.573
6.	Quincy Vance (376-661)	.569
7.	**Desmond Yates (687-1252)**	**.549**

3-PT Field Goal Percentage Leaders

Rank	Player	Total
1.	Chris Rainey (180-382)	.471
2.	Jonathan Whitworth (63-144)	.438
3.	Adam Vogelsberg (68-163)	.417
4.	Nod Carter (106-257)	.412
5.	Kelvin Hammonds (73-181)	.403
6.	**Desmond Yates (84-210)**	**.400**
t7.	Tommy Gunn (185-469)	.394
t7.	Torrey Moore (87-221)	.394

Drawing a crowd

Top 5 attendance marks for Middle Tennessee men's basketball games in the 37th season playing in Murphy Center.

#	Attend.	Opponent	Date
1	11,807	Western Kentucky	02/26/04
2	11,802	Tennessee	11/21/08
3	11,800	Tennessee Tech	02/08/75
4	11,600	Austin Peay	01/26/74
5	11,520	Western Kentucky	03/01/75
5	11,520	Tennessee	03/18/88

HOT FROM BEHIND THE ARC...

Middle Tennessee made 13 three-point shots in the season opener with King College. The team was just two shy of tying the record for threes made in a game and three away from breaking it. Washington and Gallman accounted for nine of the shots from behind the mark. Washington went 5 for 6 while Gallman was 4 for 8.

SULTON STRONG ON BOTH SIDES OF BALL...

Freshman J.T. Sulton was just three rebounds short of a double-double in his first collegiate game. Sulton had 14 points and a team high seven rebounds in the season opener against King College.

FRESHMAN FIRST...

Freshman John David Little's first collegiate basket came after a goaltending call against King College.

PICKED THIRD IN EAST...

Middle Tennessee was picked to finish third following a vote of the league's head coaches.

The Blue Raiders followed Western Kentucky, who received 12 of the 13 first place votes, and Troy, who were picked to finish at the top of the East Division.

PRESEASON HONORS...

Senior Desmond "Boogie" Yates was named to the First Team All-Sun Belt Preseason team. Yates was the only Blue Raider named to the preseason team after rounding out the 2008-09 season as a First Team selection.

The Somerville, Tenn., native reached 1,000 points in his career as a junior while scoring 550 points during the season. Yates also had 145 total rebounds, 13 blocks and 20 steals during the 2008-09 campaign.

IT'S ALL IN THE LETTER J...

Six players on the 2009-10 squad have first or last names that begin with the letter J (James Gallman, Matt Joines, Josh Jones, John David Little, J.T. Sulton, James Washington).

DID YOU KNOW...

Middle Tennessee has hit at least one 3-pointer in 430 consecutive games. The last time the Blue Raiders failed to hit a shot from beyond the arc was Jan. 20, 1996 at Morehead State.

YATES' SCORING BINGES KEY VICTORIES...

Desmond "Boogie" Yates has registered 29 games with 20-plus points in his career and the Blue Raiders are 21-8 in those games. He has scored double figures in 89 of 118 career games (77 percent). He had a string of 15 consecutive double figure scoring games snapped with eight vs. Tennessee (11/21/08) after getting into early foul trouble. He has been the team's leading scorer in 55 of 118 career games.

WHAT'S IN A NAME?...

Junior forward Desmond Yates' nickname is "Boogie," which he says was given to him by his grandmother when he was 1-year-old. Yates isn't sure why his grandmother gave him the particular nickname but he has always liked it and prefers to go by "Boogie," as opposed to Desmond.

Haddock Guides Scoring



Senior Montarrio Haddock has guiding the Blue Raiders in scoring and rebounds throughout the season. Haddock has scored in double figures in 22 of 28 games this season. He has 10 games with eight or more rebounds and double figure points. Following is a game-by-game look at such games:

Date	Opponent	Pts	Reb	W/L
11/17/09	Marshall	9	8	L
12/8/09	Belmont	13	9	L
12/13/09	SIU-Edwardsville	18	11	W
1/9/10	UALR	13	9	W
1/14/10	FIU	23	10	L
1/16/10	Florida Atlantic	11	8	L
1/18/10	Western Kentucky	11	8	W
1/21/10	ULM	11	8	W
1/28/10	New Orleans	14	8	W
1/30/10	North Texas	15	8	W

Gallman For Three

Freshman James Gallman has recorded three or more three-pointers in eight games this season. The Blue Raiders are 6-3 in those games. Following is a game-by-game look at such games:

Date	Opponent	3-ptr	W/L
11/13/09	King College	4	W
11/23/09	NC A&T	3	L
11/27/09	Cumberland	4	W
12/08/09	Belmont	4	L
12/31/09	New Orleans	3	W
1/9/10	UALR	3	W
2/4/10	Troy	3	L
2/13/10	Houston Baptist	3	W
2/20/10	South Alabama	3	W

2009-10 Statistics

RECORD:	OVERALL	HOME	AWAY	NEUTRAL
ALL GAMES	17-12	12-5	5-7	0-0
CONFERENCE	11-5	6-3	5-2	0-0
NONCONFERENCE	6-7	6-2	0-5	0-0

##	Player	GP-GS	Min.-Avg.	FG-A	Pct.	3FG-A	Pct.	FT-A	Pct.	OR-DR-Tot	Avg.	PF	FO	A	TO	Blk.	Stl.	Pts	Avg.
04	O'Neil, Calvin	29-25	837-28.9	69-148	.466	3-8	.375	55-79	.696	45-67-112	3.9	50	1	58	39	5	21	196	6.8
05	Emanuel, Rod	29-16	590-20.3	62-160	.388	18-60	.300	29-49	.592	2-84-86	3.0	58	1	38	45	4	24	171	5.9
10	Williams, Demario	17-3	162-9.5	9-34	.265	2-4	.500	3-5	.600	5-22-27	1.6	12	0	13	10	1	6	23	1.4
15	Washington, James	29-25	986-34.0	95-248	.383	58-149	.389	102-129	.791	12-70-82	2.8	71	3	110	69	1	38	350	12.1
22	Little, John David	12-0	46-3.8	9-15	.600	4-6	.667	3-7	.429	0-6-6	0.5	0	0	3	3	0	1	25	2.1
23	Murray, David	17-0	51-3.0	8-22	.364	0-3	.000	3-4	.750	2-7-9	0.5	5	0	2	2	2	2	19	1.1
24	Haddock, Montarrio	28-25	786-28.1	134-274	.489	20-53	.377	88-102	.863	51-114-165	5.9	89	4	36	62	3	23	376	13.4
30	Sulton, J.T.	29-12	483-16.7	59-116	.509	0-4	.000	35-50	.700	47-70-117	4.0	80	3	3	36	5	14	153	5.3
31	Yates, Desmond	22-22	617-28.0	118-247	.478	25-60	.417	40-48	.833	32-54-86	3.9	72	4	11	21	4	11	301	13.7
32	Ottley, Trevor	28-5	426-15.2	35-85	.412	0-0	.000	30-47	.638	35-82-117	4.2	79	3	11	35	34	26	100	3.6
33	Joines, Matt	6-0	7-1.2	1-2	.500	1-1	1.000	2-2	1.000	0-1-1	0.2	0	0	1	0	0	0	5	0.8
34	Gallman, James	29-3	634-21.9	69-176	.392	43-117	.368	44-58	.759	7-38-45	1.6	60	1	35	39	0	11	225	7.8
44	Anuna, K.C.	2-0	2-1.0	1-1	1.000	0-0	.000	0-0	.000	0-0-0	0.0	0	0	0	1	0	0	2	1.0
45	Hudson, Theryn	10-8	143-14.3	23-37	.622	0-0	.000	3-6	.500	15-17-32	3.2	29	1	1	10	9	2	49	4.9
50	Jones, Josh	12-1	29-2.4	5-12	.417	0-0	.000	0-2	.000	5-1-6	0.5	7	0	2	2	2	1	10	0.8
TM	TEAM.....									44-46-90	3.1	1			7			0	
	Total.....	29		697-1577	.442	174-465	.374	437-588	.743	302-679-981	33.8	613	21	324	381	70	180	2005	69.1
	Opponents.....	29		620-1409	.440	152-474	.321	455-690	.659	244-669-913	31.5	544	-	311	437	94	158	1847	63.7

SCORE BY PERIODS:	1st	2nd	OT	Total
Middle Tennessee	929	1076	-	2005
Opponents	867	980	-	1847

DEADBALL REBOUNDS:	OFF	DEF	TOTAL
Middle Tennessee	58	1	59
Opponents	100	2	102

TEAM STATISTICS

	MT	OPP
Scoring		
Scoring	2005	1847
Points per game	69.1	63.7
Scoring margin	+5.4	-
FIELD GOALS		
Attempted	697-1577	620-1409
Field goal pct	.442	.440
3 POINT FG		
Attempted	174-465	152-474
3-point FG pct	.374	.321
3-pt FG made per game	6.0	5.2
FREE THROWS		
Attempted	437-588	455-690
Free throw pct	.743	.659
F-Throws made per game	15.1	15.7
REBOUNDS		
Total	981	913
Rebounds per game	33.8	31.5
Rebounding margin	+2.3	-
ASSISTS		
Total	324	311
Assists per game	11.2	10.7
TURNOVERS		
Total	381	437
Turnovers per game	13.1	15.1
Turnover margin	+1.9	-
Assist/turnover ratio	0.9	0.7
STEALS		
Total	180	158
Steals per game	6.2	5.4
BLOCKS		
Total	70	94
Blocks per game	2.4	3.2
ATTENDANCE		
Total	61310	44048
Home games-Avg/Game	17-3606	12-3671

RESULTS

Date	Opponent	W/L	Score	Attendance
11/13/09	KING COLLEGE	W	93-73	2400
#11/15/09	at Ohio Bobcats	L	68-81	3355
#11/17/09	at Marshall	L	60-63	4598
#11/19/09	LAMAR	W	74-66	2717
#11/23/09	at North Carolina A&T	L	56-65	189
11/27/09	CUMBERLAND	W	87-54	2658
12/2/09	at UAB	L	64-65	3207
12/08/09	BELMONT	L	71-83	2738
12/11/09	TENNESSEE	L	54-75	14516
12/13/09	SIU EDWARDSVILLE	W	83-58	2200
12/22/09	HOWARD	W	69-51	2412
*12/31/09	at New Orleans	W	63-58	365
*1/2/10	LOUISIANA	W	68-58	2501
1/04/10	at Vanderbilt	L	53-73	12383
*1/7/10	at Arkansas State	L	67-69	1634
*1/9/10	at UALR	W	66-52	4114
*1/14/10	FIU	L	58-65	2614
*1/16/10	FLORIDA ATLANTIC	L	60-61	2890
*1/18/10	WESTERN KENTUCKY	W	47-46	3605
*1/21/10	at ULM	W	69-60	1215
*1/23/10	at Western Kentucky	W	84-74	6026
*1/28/10	NEW ORLEANS	W	66-46	3628
*1/30/10	NORTH TEXAS	W	69-64	3012
*2/04/10	TROY	L	67-70	3305
*2/06/10	at South Alabama	W	80-68	3186
*2/11/10	DENVER	W	57-50	2930
2/13/10	HOUSTON BAPTIST	W	109-79	2864
*2/18/10	at TROY	L	62-66	2071
*2/20/10	SOUTH ALABAMA	W	81-54	4320

- Global Sports Challenge
* - Sun Belt Conference Match

2009-10 Sun Belt Statistics

RECORD:	OVERALL	HOME	AWAY	NEUTRAL
CONFERENCE	11-5	7-3	5-2	0-0

##	Player	GP-GS	Min.-Avg.	FG-A	Pct.	3FG-A	Pct.	FT-A	Pct.	OR-DR-Tot	Avg.	PF	FO	A	TO	Blk.	Stl.	Pts	Avg.
04	O'Neil, Calvin	16-16	516-32.2	49-96	.510	3-5	.600	41-58	.707	21-49-70	4.4	25	0	36	30	3	12	142	8.9
05	Emanuel, Rod	16-5	278-17.4	31-72	.431	5-21	.238	14-24	.583	1-38-39	2.4	29	0	14	22	3	16	81	5.1
10	Williams, Demario	8-2	60-7.5	2-11	.182	0-0	.000	0-0	.000	3-4-7	0.9	5	0	2	2	0	1	4	0.5
15	Washington, James	16-13	549-34.3	45-130	.346	27-76	.355	60-72	.833	9-44-53	3.3	44	2	58	30	1	15	177	11.1
22	Little, John David	2-0	5-2.5	1-1	1.000	1-1	1.000	0-0	.000	0-0-0	0.0	0	0	0	0	0	0	3	1.5
23	Murray, David	6-0	22-3.7	4-10	.400	0-1	.000	3-4	.750	2-4-6	1.0	2	0	1	1	0	2	11	1.8
24	Haddock, Montarrio	15-14	458-30.5	78-161	.484	12-30	.400	44-50	.880	30-65-95	6.3	48	2	18	34	3	11	212	14.1
30	Sulton, J.T.	16-9	255-15.9	25-48	.521	0-0	.000	15-21	.714	24-39-63	3.9	37	0	1	20	3	7	65	4.1
31	Yates, Desmond	16-16	444-27.8	74-163	.454	19-41	.463	33-40	.825	17-43-60	3.8	52	3	9	13	4	5	200	12.5
32	Ottley, Trevor	15-2	220-14.7	17-42	.405	0-0	.000	23-35	.657	17-50-67	4.5	45	1	4	15	20	15	57	3.8
33	Joines, Matt	2-0	3-1.5	0-1	.000	0-0	.000	0-0	.000	0-0-0	0.0	0	0	0	0	0	0	0	0.0
34	Gallman, James	16-1	358-22.4	34-86	.395	22-57	.386	18-26	.692	3-18-21	1.3	35	0	19	22	0	5	108	6.8
45	Hudson, Theryn	3-1	20-6.7	2-4	.500	0-0	.000	0-0	.000	1-3-4	1.3	5	0	0	3	3	0	4	1.3
50	Jones, Josh	4-1	12-3.0	0-3	.000	0-0	.000	0-2	.000	0-1-1	0.3	0	0	0	0	1	1	0	0.0
TM	TEAM.....									24-26-50	3.1	0			2			0	
	Total.....	16		362-828	.437	89-232	.384	251-332	.756	152-384-536	33.5	327	8	162	194	41	90	1064	66.5
	Opponents.....	16		317-767	.413	74-261	.284	253-368	.688	132-356-488	30.5	298	-	146	211	48	89	961	60.1

SCORE BY PERIODS:	1st	2nd	OT	Total
Middle Tennessee	485	579	-	1064
Opponents	454	507	-	961

DEADBALL REBOUNDS:	OFF	DEF	TOTAL
Middle Tennessee	37	1	38
Opponents	48	2	50

TEAM STATISTICS

	MT	OPP
Scoring		
Scoring	1064	961
Points per game	66.5	60.1
Scoring margin	+6.4	-
FIELD GOALS		
Attempted	362-828	317-767
Field goal pct	.437	.413
3 POINT FG		
Attempted	89-232	74-261
3-point FG pct	.384	.284
3-pt FG made per game	5.6	4.6
FREE THROWS		
Attempted	251-332	253-368
Free throw pct	.756	.688
F-Throws made per game	15.7	15.8
REBOUNDS		
Total	536	488
Rebounds per game	33.5	30.5
Rebounding margin	+3.0	-
ASSISTS		
Total	162	146
Assists per game	10.1	9.1
TURNOVERS		
Total	194	211
Turnovers per game	12.1	13.2
Turnover margin	+1.1	-
Assist/turnover ratio	0.8	0.7
STEALS		
Total	90	89
Steals per game	5.6	5.6
BLOCKS		
Total	41	48
Blocks per game	2.6	3.0
ATTENDANCE		
Home games-Avg/Game	28805	18611
Home games-Avg/Game	9-3201	7-2659

RESULTS

Date	Opponent	W/L	Score	Attendance
*12/31/09	at New Orleans	W	63-58	365
*1/2/10	LOUISIANA	W	68-58	2501
*1/7/10	at Arkansas State	L	67-69	1634
*1/9/10	at UALR	W	66-52	4114
*1/14/10	FIU	L	58-65	2614
*1/16/10	FLORIDA ATLANTIC	L	60-61	2890
*1/18/10	WESTERN KENTUCKY	W	47-46	3605
*1/21/10	at ULM	W	69-60	1215
*1/28/10	NEW ORLEANS	W	66-46	3628
*1/30/10	NORTH TEXAS	W	69-64	3012
*2/04/10	TROY	L	67-70	3305
*2/06/10	at South Alabama	W	80-68	3186
*2/11/10	DENVER	W	57-50	2930
*2/18/10	at TROY	L	62-66	2071
*2/20/10	SOUTH ALABAMA	W	81-54	4320

* - Sun Belt Conference Match

Roster

NUMERICAL LISTING

NO.	NAME	POS.	HT.	WT.	CL	HOMETOWN/LAST SCHOOL
4	Calvin O'Neil	G	6-4	190	r-Sr.	Newark, N.J./Lutheran Christian Academy
5	Rod Emanuel	G	6-3	180	Jr.	Orlando, Fla./Santa Fe CC
10	Demario Williams	G	6-4	190	So.	Culleoka, Tenn./Culleoka HS
15	James Washington	G	6-0	170	Jr.	St. Louis, Mo./Indian Hills CC
22	John David Little	G	6-3	180	Fr.	Olive Branch, Miss./Olive Branch HS
23	David Murray	G/F	6-4	210	Fr.	Leeds, Ala./Leeds HS
24	Montarrio Haddock	F	6-5	230	Sr.	Greenville, N.C./Brunswick CC
30	J.T. Sulton	F	6-7	205	Fr.	Yazoo City, Miss./Yazoo City HS
31	Desmond Yates	F	6-7	220	r-Sr.	Somerville, Tenn./Fayette-Ware HS
32	Trevor Ottley	F	6-9	210	Jr.	Hays, Kan./Garden City CC
33	Matt Joines	G	6-4	180	Sr.	Murfreesboro, Tenn./Hanover College
34	James Gallman	G	5-11	190	Fr.	Knoxville, Tenn./Fulton HS
44	K.C. Anuna	F	6-3	210	Jr.	Nashville, Tenn./McGavock HS
45	Theryn Hudson	C	6-10	245	r-Sr.	La Vergne, Tenn./La Vergne HS
50	Josh Jones	F	6-9	230	Sr.	Greenville, N.C./Brunswick CC
	Zane Gibson	G	6-2	175	Fr.	Chattanooga, Tenn./Baylor School
	Jason Jones	G/F	6-6	200	r-So.	Memphis, Tenn./UTEP
	James Oden	G	6-3	188	Jr.	Murfreesboro, Tenn./Lipscomb

ALPHABETICAL LISTING

NO.	NAME	POS.	HT.	WT.	CL	HOMETOWN/LAST SCHOOL
44	K.C. Anuna	F	6-3	210	Jr.	Nashville, Tenn./McGavock HS
5	Rod Emanuel	G	6-3	180	Jr.	Orlando, Fla./Santa Fe CC
34	James Gallman	G	5-11	190	Fr.	Knoxville, Tenn./Fulton HS
	Zane Gibson	G	6-2	175	Fr.	Chattanooga, Tenn./Baylor School
24	Montarrio Haddock	F	6-5	230	Sr.	Greenville, N.C./Brunswick CC
45	Theryn Hudson	C	6-10	245	r-Sr.	La Vergne, Tenn./La Vergne HS
33	Matt Joines	G	6-4	180	Sr.	Murfreesboro, Tenn./Hanover College
	Jason Jones	G/F	6-6	180	r-So.	Memphis, Tenn./UTEP
50	Josh Jones	F	6-9	230	Sr.	Greenville, N.C./Brunswick CC
22	John David Little	G	6-3	180	Fr.	Olive Branch, Miss./Olive Branch HS
23	David Murray	G/F	6-4	210	Fr.	Leeds, Ala./Leeds HS
	James Oden	G	6-3	188	Jr.	Murfreesboro, Tenn./Lipscomb Univ.
4	Calvin O'Neil	G	6-4	190	r-Sr.	Newark, N.J./Lutheran Christian Academy
32	Trevor Ottley	F	6-9	210	Jr.	Hays, Kan./Garden City CC
30	J.T. Sulton	F	6-7	205	Fr.	Yazoo City, Miss./Yazoo City HS
15	James Washington	G	6-0	170	Jr.	St. Louis, Mo./Indian Hills CC
10	Demario Williams	G	6-4	190	So.	Culleoka, Tenn./Culleoka HS
31	Desmond Yates	F	6-7	220	r-Sr.	Somerville, Tenn./Fayette-Ware HS

COACHING STAFF

Head Coach: Kermit Davis (Mississippi State, 1982)
Assistant Coach: Win Case (Univ. of Science and Arts of Oklahoma, 1986)
Assistant Coach: Artie Pepelea (Wisconsin-Parkside, 1994)
Assistant Coach: Al Pinkins (North Carolina State, 1998)
Director of Operations: Mike Scutero (Central Florida, 2004)

PRONUNCIATION GUIDE

Theryn Hudson .....THAIR-an
Montarrio Haddock.....Mon-Tear-E-O
Trevor **Ottley** .....Ot-LEE
Demario Williams .....D-Mar-E-O
Artie **Pepelea**.....Puh-Pale-uh

TV/RADIO SPEED CHART



4 - CALVIN O'NEIL
6-4 ■ 190 ■ r-SR
Newark, N.J.

5 - ROD EMANUEL
6-3 ■ 180 ■ JR
Orlando, Fla.



10 - DEMARIO WILLIAMS
6-4 ■ 190 ■ SO
Culleoka, Tenn.

15 - JAMES WASHINGTON
5-10 ■ 170 ■ JR
St. Louis, Mo.

22 - JOHN DAVID LITTLE
5-10 ■ 180 ■ FR
Olive Branch, Miss.



23 - DAVID MURRAY
6-4 ■ 210 ■ FR
Leeds, Ala.



24 - MONTARRIO HADDOCK
6-5 ■ 230 ■ SR
Greenville, N.C.



30 - J.T. SULTON
6-7 ■ 205 ■ FR
Yazoo City, Mo.



31 - DESMOND YATES
6-7 ■ 225 ■ r-SR
Somerville, Tenn.

32 - TREVOR OTTLEY
6-9 ■ 210 ■ JR
Hays, Kan.

33 - Matt Joines
6-4 ■ 180 ■ SR
Murfreesboro, Tenn.

34 - JAMES GALLMAN
5-11 ■ 190 ■ FR
Knoxville, Tenn.



44 - KC Anuna
6-3 ■ 205 ■ JR
Nashville, Tenn.



45 - THERYN HUDSON
6-10 ■ 245 ■ r-SR
La Vergne, Tenn.



50 - JOSH JONES
6-9 ■ 230 ■ SR
Greenville, N.C.

KERMIT DAVIS
Head Coach
Eighth season

WIN CASE
Assistant Coach
Second season

ARTIE PEPELEA III
Assistant Coach
Fourth season

AL PINKINS
Assistant Coach
Seventh season

MIKE SCUTERO
Director of Operations
First season

TRENDS

Overall Record	17-12
When the Blue Raiders ...	**they are...**
Play day games	4-1
Play night games	13-11
Lead at halftime	14-0
Trail at halftime	3-11
Tied at halftime	0-1
Lead with 5:00 remaining	17-1
Trail with 5:00 remaining	0-10
Tied with 5:00 remaining	0-1
In overtime	0-0
Shoot better from field than opponent	13-2
Shoot worse from field than opponent	4-10
Shoot same from field as opponent	0-0
Shoot better from 3-point than opponent	13-4
Shoot worse from 3-point than opponent	5-8
Shoot same from 3-point as opponent	0-0
Shoot better from line than opponent	13-7
Shoot worse from line than opponent	4-5
Shoot same from line as opponent	0-0
Outrebound opponent	10-6
Are outrebounded by opponent	7-4
Are even in rebounds with opponent	0-2
Have more offensive rebounds than opponent	11-10
Have fewer offensive rebounds than opponent	4-2
Have the same number of offensive rebounds	2-0
Have more defensive rebounds than opponent	9-6
Have fewer defensive rebounds than opponent	6-6
Have the same number of defensive rebounds	2-0
Have more assists than opponent	11-3
Have fewer assists than opponent	4-9
Have same number of assists	2-0
Commit fewer turnovers than opponent	11-4
Commit more turnovers than opponent	3-7
Commit the same number of turnovers	3-1
Bench outscores opponent's	13-5
Bench is outscored by opponent's	3-7
Bench points are even	1-0
Shoot 50 percent or better	4-0
Shoot less than 50 percent	12-12
Allow opponent to shoot 50 percent or better	1-4
Hold opponent to below 50 percent	16-8

Points Scored/Allowed Summary

Record When Scoring		Record When Allowing
1-0	**40-49**	2-0
1-4	**50-59**	8-0
7-7	**60-69**	4-7
1-1	**70-79**	3-3
5-0	**80-89**	0-2
1-0	**90-99**	0-0
1-0	**100+**	0-0

Record When Margin Is ...

1 (pt.)	2	3	4	5	6
1-2	0-1	0-2	0-1	2-0	0-0
7	**8**	**9**	**10-15**	**16-20**	**20+**
1-1	1-0	1-1	4-2	1-1	6-1

Record By Month

Nov.	Dec.	Jan.	Feb.	March
3-3	3-3	7-4	4-2	0-0

Record By Day of the Week

Sun.	Mon.	Tue.	Wed.	Thur.	Fri.	Sat.
1-1	1-2	1-2	0-1	5-4	2-1	7-1

Miscellaneous Statistics

		Games	Double Figure Scoring	20-Pt. Games	Double Figure Reb(Ast)	Double Doubles
4	O'Neil	29	6	-	-	-
5	Emanuel	29	6	2	-	-
15	Washington	29	17	4	(1)	-
24	Haddock	28	22	5	2	2
30	Sulton	29	6	-	1	-
31	Yates	22	16	4	-	-
32	Ottley	28	1	-	1	-
34	Gallman	29	10	-	-	-
45	Hudson	10	2	-	-	-

Starting Lineups

O'Neil, Emanuel, Washington, Haddock, Hudson 3-1
O'Neil, Emanuel, Haddock, Gallman, Hudson 0-1
Emanuel, Williams, Washington, Haddock, Hudson 0-1
Emanuel, Washington, Haddock, Sulton, Hudson 0-1
Emanuel, Washington, Haddock, Yates, Ottley 0-1
Washington, Haddock, Sulton, Yates, Gallman 0-1
O'Neil, Emanuel, Washington, Haddock, Yates 1-2
O'Neil, Emanuel, Washington, Yates, Ottley 2-1
O'Neil, Emanuel, Williams, Yates, Ottley 1-0
O'Neil, Emanuel, Williams, Haddock, Yates 1-0
O'Neil, Haddock, Yates, Gallman, Hudson 0-1
O'Neil, Washington, Haddock, Sulton, Yates 8-2
O'Neil, Washington, Haddock, Yates, Jones 1-0

TEAM HIGH/LOWS

MIDDLE TENNESSEE HIGHS

POINTS	109	HOUSTON BAPTIST (2/13/10)
FG MADE	42	HOUSTON BAPTIST (2/13/10)
FG ATT.	74	HOUSTON BAPTIST (2/13/10)
FG PERCENTAGE	.568 (42-74)	HOUSTON BAPTIST (2/13/10)
3 PT FG MADE	15	HOUSTON BAPTIST (2/13/10)
3 PT FG ATTEMPTS	33	HOUSTON BAPTIST (2/13/10)
3 PT FG PERCENTAGE	.692 (9-13)	2x, last at Western Kentucky (01/23/10)
FT MADE	26	at South Alabama (02/06/10)
FT ATTEMPTS	30	2x, last at South Alabama (02/06/10)
FT PERCENTAGE	.889 (16-18)	SIU EDWARDSVILLE (12/13/09)
REBOUNDS	46	FLORIDA ATLANTIC (1/16/10)
ASSISTS	28	HOUSTON BAPTIST (2/13/10)
STEALS	15	HOUSTON BAPTIST (2/13/10)
BLOCKED SHOTS	6	2x, last NORTH TEXAS (1/30/10)
TURNOVERS	21	3x, last at North Carolina A&T (11/23/09)
FOULS	31	at Ohio Bobcats (11/15/09)

OPPONENT HIGHS

POINTS	83	BELMONT (12/08/09)
FG MADE	28	BELMONT (12/08/09
FG ATTEMPTS	58	King College (11/13/09)
FG PERCENTAGE	.596 (28-47)	BELMONT (12/08/09)
3 PT FIELD GOALS MADE	12	at North Carolina A&T (11/23/09)
3 PT FG ATTEMPTS	33	at North Carolina A&T (11/23/09)
3 PT FG PERCENTAGE	.563 (9-16)	BELMONT (12/08/09)
FT MADE	29	at Ohio Bobcats (11/15/09)
FT ATTEMPTS	40	at Ohio Bobcats (11/15/09)
FT PERCENTAGE	.833 (20-24)	at New Orleans (12/31/09)
REBOUNDS	39	at Ohio Bobcats (11/15/09)
ASSISTS	18	2x, last at Vanderbilt (1/04/10)
STEALS	12	LOUISIANA (1/2/10)
BLOCKED SHOTS	10	at Vanderbilt (1/04/10)
TURNOVERS	28	CUMBERLAND (11/27/09)
FOULS	24	2x, last CUMBERLAND (11/27/09)

MIDDLE TENNESSEE LOWS

POINTS	47	WESTERN KENTUCKY (1/18/10)
FG MADE	17	at North Carolina A&T (11/23/09)
FG ATTEMPTS	42	LOUISIANA (1/2/10)
FG PERCENTAGE	.304 (17-56)	at North Carolina A&T (11/23/09)
3 PT FIELD GOALS MADE	2	NORTH TEXAS (1/30/10)
3 PT FG ATTEMPTS	6	NORTH TEXAS (1/30/10)
3 PT FG PERCENTAGE	.174 (4-23)	FIU (1/14/10)
FT MADE	6	WESTERN KENTUCKY (1/18/10)
FT ATTEMPTS	8	UNIV. OF NEW ORLEANS (1/28/10)
FT PERCENTAGE	.464 (13-28)	FLORIDA ATLANTIC (1/16/10)
REBOUNDS	22	at Western Kentucky (01/23/10)
ASSISTS	4	DENVER (2/11/10)
STEALS	2	at Marshall (11/17/09)
BLOCKED SHOTS	0	3x, last at ULM (01/21/10)
TURNOVERS	7	at South Alabama (02/06/10)
FOULS	16	DENVER (2/11/10)

OPPONENT LOWS

POINTS	46	2x, last UNIV. OF NEW ORLEANS (1/28/10)
FG MADE	14	2x, last WESTERN KENTUCKY (1/18/10)
FG ATTEMPTS	38	CUMBERLAND (11/27/09)
FG PERCENTAGE	.292 (14-48)	at UALR (1/9/10)
3 PT FIELD GOALS MADE	1	SOUTH ALABAMA (2/20/10)
3 PT FG ATTEMPTS	10	HOWARD (12/22/09)
3 PT FG PERCENTAGE	.091 (1-11)	SOUTH ALABAMA (2/20/10)
FT MADE	7	DENVER (2/11/10)
FT ATTEMPTS	10	DENVER (2/11/10)
FT PERCENTAGE	.381 (8-21)	HOWARD (12/22/09)
REBOUNDS	24	LOUISIANA (1/2/10)
ASSISTS	4	HOWARD (12/22/09)
STEALS	1	at South Alabama (02/06/10)
BLOCKED SHOTS	0	2x, last TROY (2/04/10)
TURNOVERS	9	2x, last at TROY (2/18/10)
FOULS	12	3x, last UNIV. OF NEW ORLEANS (1/28/10)

The Last Time a Blue Raider ...

Scored 30+ Points
James Washington (34) vs. Houston Baptist (2/13/10)
Scored 40+ Points
Milton Dean (41) vs. Southeast Missouri (1/14/94)
Grabbed 15+ Rebounds
Lee Nosse vs. New Mexico State (15) (1/10/02)
Grabbed 20+ Rebounds
Napoleon Rhodes vs. UNC-Greensboro (20) (11/30/02)
Made 5+ 3-pointers
James Washington vs. Houston Baptist (10-17) (2/13/10)
Tallied 10+ Assists
James Washington vs. Cumberland (11) (11/27/09)
Had a Double-Double
Montarrio Haddock vs. FIU (23 points, 10 rebounds) (1/14/10)
Had a Triple-Double
Roni Bailey vs. Lyon College (17 points, 11 rebounds, 10 assists) (12/03/94)

The Last Time the Blue Raiders ...

Scored 100+ Points
vs. Houston Baptist (109) (2/11/10)
Allowed 100+ Points
at Tennessee (109) (11/20/07)
Scored 50 or Less Points
vs. WKU (47) (01/18/10)
Held a Team Under 50 Points
vs. New Orleans (46) (01/28/10)
Shot Better Than 55%
vs. Missouri State (.568) (42-74) (2/13/10)
Held Opponent Under 40%
vs. North Texas (.375) (18-48) (01/30/10)
Beat an Opponent by 20+ Points
vs. Houston Baptist (30) (2/13/10)
Had 45+ Rebounds
vs. Florida Atlantic (46) (01/16/10)

BOX SCORES

Game 1 — Murphy Center (2,400)

KING COLLEGE 73
MIDDLE TENNESSEE 93

Nov. 13, 2009 - Murfreesboro, Tenn.

KC(1-1)	FG	3FG	FT	REB	F	TP	A	T	B	S	MIN
11 Seymore, Jason*	1-2	1-2	2-2	0-2-2	2	5	1	0	0	0	22
20 McCargo, Craig*	5-13	1-6	3-4	0-0-0	2	14	3	2	0	1	31
30 Murray, Elisha*	2-6	1-4	3-4	1-1-2	3	8	2	4	0	1	28
33 Dockery, Josh*	7-12	5-9	0-1	2-4-6	2	19	1	1	0	0	33
53 Smith, Clarence*	6-15	0-0	3-4	1-3-4	5	15	3	1	0	2	30
23 Johnson, David	0-0	0-0	0-0	1-1-2	0	0	0	0	0	0	6
25 Blair, J.T.	2-3	1-2	0-0	0-0-0	1	5	1	0	0	0	16
31 Padgett, Josh	0-0	0-0	2-3	0-1-1	0	2	0	0	0	0	4
35 Kite, Stephen	0-4	0-1	1-2	4-2-6	1	1	0	3	0	1	15
41 Thomas, Brent	1-1	0-0	0-0	2-1-3	4	2	2	0	0	0	8
55 Cleland, Andrew	1-2	0-0	0-0	0-2-2	2	2	0	1	1	0	7
TEAM				2-2				1			
Totals.....	25-58	9-24	14-20	11-19-30	22	73	13	13	1	5	200

FG **1st Half:** 13-25 52.0% **2nd Half:** 12-33 36.4% **Game:** 43.1%
3-Pt. FG **1st Half:** 5-11 45.5% **2nd Half:** 4-13 30.8% **Game:** 37.5%
FT **1st Half:** 4-6 66.7% **2nd Half:** 10-14 71.4% **Game:** 70.0%

MT (1-0)	FG	3FG	FT	REB	F	TP	A	T	B	S	MIN
04 O'Neil, Calvin*	0-4	0-1	0-0	2-0-2	0	0	4	0	0	2	25
05 Emanuel, Rod*	2-5	2-2	0-0	0-2-2	2	6	4	2	0	0	25
15 Washington, J.*	8-10	5-6	3-4	0-2-2	2	24	1	5	0	0	33
24 Haddock, M.*	4-9	2-4	13-16	2-4-6	3	23	3	1	0	0	29
45 Hudson, Theryn*	1-1	0-0	0-0	0-5-5	4	2	0	1	2	0	17
10 Williams, Demario	0-0	0-0	0-0	0-1-1	2	0	2	1	0	0	9
22 Little, John David	1-1	0-0	0-1	0-0-0	0	2	1	0	0	0	2
23 Murray, David	1-1	0-0	0-0	0-1-1	0	2	0	0	0	0	4
30 Sulton, J.T.	5-9	0-1	4-5	2-5-7	2	14	0	1	1	0	23
32 Ottley, Trevor	0-0	0-0	0-0	0-2-2	1	0	0	0	1	2	7
33 Joines, Matt	0-0	0-0	0-0	0-0-0	0	0	0	0	0	0	0+
34 Gallman, James	5-9	4-8	4-4	0-1-1	2	18	1	1	0	1	24
44 Anuna, K.C.	1-1	0-0	0-0	0-0-0	0	2	0	1	0	0	1
50 Jones, Josh	0-1	0-0	0-0	0-0-0	0	0	0	0	0	0	1
TEAM				2-2-4							
Totals.....	28-51	13-22	24-30	8-25-33	18	93	16	13	4	5	200

FG **1st Half:** 13-25 52.0% **2nd Half:** 15-26 57.7% **Game:** 54.9%
3-Pt. FG **1st Half:** 7-11 63.6% **2nd Half:** 6-11 54.5% **Game:** 59.1%
FT **1st Half:** 5-7 71.4% **2nd Half:** 19-23 82.6% **Game:** 80.0%

Score by Periods	1st	2nd	Total
King College	35	38	73
Middle Tennessee	38	55	93

Game 2 — The Convo (3,355)

MIDDLE TENNESSEE 68
OHIO 81

Nov. 15, 2009 - Athens, Ohio

MT (1-1)	FG	3FG	FT	REB	F	TP	A	T	B	S	MIN
04 O'Neil, C.*	1-2	0-0	2-3	2-1-3	5	4	0	2	0	0	20
24 Haddock, M.*	9-16	3-6	4-4	0-7-7	3	25	0	0	0	0	32
45 Hudson, Theryn*	1-4	0-0	0-0	3-2-5	3	2	0	3	0	1	17
05 Emanuel, Rod*	1-7	0-3	2-4	0-5-5	4	4	1	2	0	0	34
15 Washington, J.*	3-8	1-5	4-4	0-1-1	5	11	1	5	0	1	24
10 Williams, Demario	0-4	0-1	0-0	0-2-2	0	0	2	2	0	1	18
22 Little, John David	0-1	0-0	0-0	0-0-0	0	0	0	0	0	0	1
23 Murray, David	0-0	0-0	0-0	0-0-0	0	0	0	0	0	0	0+
30 Sulton, J.T.	6-7	0-1	2-2	1-2-3	4	14	0	2	0	1	24
32 Ottley, Trevor	1-1	0-0	2-2	1-2-3	2	4	1	3	1	0	7
34 Gallman, James	0-5	0-3	4-4	0-1-1	5	4	2	2	0	0	23
TEAM				1-1-2							
Totals.....	22-55	4-19	20-23	8-24-32	31	68	7	21	1	4	200

TOTAL FG% **1st Half:** 9-24 37.5% **2nd Half:** 13-31 41.9% **Game:** 40.0%
3-Pt. FG% **1st Half:** 2-7 28.6% **2nd Half:** 2-12 16.7% **Game:** 21.1%
F Throw % **1st Half:** 14-17 82.4% **2nd Half:** 6-6 100% **Game:** 87.0%

Ohio (2-0)	FG	3FG	FT	REB	F	TP	A	T	B	S	MIN
01 WASHINGTON, D.*	8-14	0-0	2-5	3-3-6	2	18	1	3	0	0	29
12 VAN KEMPEN, K.*	1-1	0-0	0-0	0-2-2	4	2	1	2	0	0	15
02 COLEMAN, Steven*	6-12	1-3	8-9	2-2-4	5	21	3	4	0	4	26
05 COOPER, D.J.*	2-6	1-4	10-13	1-8-9	1	15	8	3	0	3	37
24 FREEMAN, Tommy*	3-4	2-3	3-5	0-1-1	2	11	1	1	0	1	32
03 BALTIC, Ivo	2-6	0-0	5-6	2-5-7	2	9	0	4	1	0	24
11 ADEDIPE, Adetunji	0-0	0-0	0-0	0-0-0	0	0	0	0	0	0	0+
23 KINNEY, Jay	2-5	0-1	1-2	0-0-0	3	5	1	1	0	0	17
30 KEELY, Reggie	0-2	0-0	0-0	0-1-1	2	0	0	2	0	0	13
44 SAYLES, Asown	0-0	0-0	0-0	0-1-1	1	0	0	0	1	0	7
Team				3-5-8							
Totals.....	24-50	4-11	29-40	11-28-39	22	81	15	20	2	8	200

FG **1st Half:** 11-26 42.3% **2nd Half:** 13-24 54.2% **Game:** 48.0%
3-Pt. FG **1st Half:** 2-7 28.6% **2nd Half:** 2-4 50.0% **Game:** 36.4%
FT **1st Half:** 14-23 60.9% **2nd Half:** 915-17 88.2% **Game:** 72.5%

Score by Periods	1st	2nd	Total
Middle Tennessee	34	34	68
Ohio	38	43	81

Game 3 — Cam Henderson Center (5,598)

MIDDLE TENNESSEE 60
MARSHALL 63

Nov. 17, 2009 - Huntingdon, W.V.

MT(1-2)	FG	3FG	FT	REB	F	TP	A	T	B	S	MIN
04 O'Neil, Calvin*	4-10	0-1	2-2	3-1-4	2	10	1	1	0	1	37
05 Emanuel, Rod*	3-6	2-3	3-4	0-4-4	1	11	2	3	0	0	32
24 Haddock, M.*	3-8	0-1	3-4	3-5-8	5	9	1	4	0	0	23
34 Gallman, James*	0-0	0-0	0-0	0-0-0	2	0	1	2	0	0	10
45 Hudson, Theryn*	1-3	0-0	2-2	2-2-4	5	4	0	2	1	0	12
10 Williams, Demario	1-2	0-0	0-0	0-1-1	1	2	1	1	0	0	12
15 Washington, James	5-8	2-3	2-2	0-2-2	4	14	4	2	0	1	33
30 Sulton, J.T.	3-7	0-1	0-0	1-2-3	5	6	0	3	0	0	17
32 Ottley, Trevor	2-6	0-0	0-1	1-2-3	2	4	1	3	1	0	24
TEAM				1-2-3							
Totals.....	22-50	4-9	12-15	11-21-32	27	60	11	21	2	2	200

FG **1st Half:** 9-26 34.6% **2nd Half:** 13-24 54.2% **Game:** 44.0%
3-Pt. FG **1st Half:** 3-6 50.0% **2nd Half:** 1-3 33.3% **Game:** 44.4%
FT **1st Half:** 8-11 72.7% **2nd Half:** 4-4 100% **Game:** 80.0%

MU (2-0)	FG	3FG	FT	REB	F	TP	A	T	B	S	MIN
00 MERTHIE, Darryl*	0-6	0-3	1-3	1-2-3	0	1	4	2	0	4	33
14 LUTZ, Chris*	1-5	1-5	0-0	0-2-2	0	3	1	1	0	1	28
23 JOHNSON, S.*	5-9	0-1	1-3	3-3-6	4	11	5	2	0	2	29
30 BAINES, Tirrell*	5-9	0-0	2-3	2-3-5	2	12	0	2	1	2	27
32 WILKERSON, Tyler*	5-9	1-2	0-2	2-2-4	4	11	1	3	0	0	20
01 HAYMON, Antonio	2-2	0-0	1-2	0-0-0	0	5	0	0	1	0	5
02 MILLER, Camden	1-3	1-3	1-2	1-0-1	2	4	1	1	0	0	11
03 PITTS, Damier	1-2	0-1	6-6	1-0-1	4	8	3	4	0	0	19
10 PENA, Dago	0-1	0-1	0-0	0-0-0	0	0	0	0	0	0	3
21 WHITESIDE, Hassan	2-6	0-0	4-8	4-6-10	1	8	0	1	4	0	23
45 SPIKES, Nigel	0-1	0-0	0-0	1-0-1	2	0	0	0	0	0	2
TEAM				1-1-2							
Totals.....	22-53	3-16	16-29	16-19-35	19	63	15	16	6	9	200

FG **1st Half:** 10-24 41.7% **2nd Half:** 12-29 41.4% **Game:** 41.5%
3-Pt. FG **1st Half:** 1-6 16.7% **2nd Half:** 2-10 20.0% **Game:** 18.8%
FT **1st Half:** 9-18 50.0% **2nd Half:** 7-11 63.6% **Game:** 55.2%

Score by Periods	1st	2nd	Total
Middle Tennessee	29	31	60
Marshall	30	33	63

Game 2 of the Global Sports Invitational

Game 4 — Murphy Center (2,717)

LAMAR 66
MIDDLE TENNESSEE 74

Nov. 19, 2009 - Murfreesboro, Tenn.

LU(12-1)	FG	3FG	FT	REB	F	TP	A	T	B	S	MIN
01 Miles, Anthony*	8-11	3-4	0-0	0-6-6	4	19	6	3	0	3	40
21 Harper, Charlie*	7-10	1-1	2-7	3-12-15	5	17	1	0	1	0	34
23 Harris, Kendrick*	5-13	1-6	3-4	0-1-1	3	14	1	2	0	0	33
24 Nabors, Justin*	3-9	0-2	0-0	1-1-2	2	6	2	3	0	2	30
55 Nwevo, Lawrence*	1-4	0-0	2-4	1-1-2	4	4	0	1	0	0	9
00 Mathis, Reggie	0-1	0-1	0-0	1-0-1	1	0	2	1	0	0	7
11 Wesley, Justin	0-0	0-0	0-0	0-0-0	0	0	0	1	0	0	5
22 Minor, Donley	1-2	0-0	0-0	1-0-1	1	2	0	1	0	0	8
35 Brown, Stan	0-2	0-0	0-0	0-1-1	1	0	0	1	0	0	11
52 Custer, Coy	1-3	0-0	2-4	1-1-2	3	4	1	2	0	0	23
Team								2		2	
Totals.....	26-55	5-14	9-19	10-23-33	24	66	13	15	1	5	200

FG **1st Half:** 13-28 46.4% **2nd Half:** 13-27 48.1% **Game:** 47.3%
3-Pt. FG **1st Half:** 3-7 42.9% **2nd Half:** 2-7 28.6% **Game:** 35.7%
FT **1st Half:** 2-9 22.2% **2nd Half:** -10 70.0% **Game:** 47.4%

MT (2-2)	FG	3FG	FT	REB	F	TP	A	T	B	S	MIN
04 O'Neil, Calvin*	1-6	0-0	1-2	0-1-1	1	3	1	3	0	1	25
05 Emanuel, Rod*	2-6	1-3	4-6	0-7-7	2	9	2	4	0	0	25
15 Washington, J.*	3-4	2-2	11-15	0-3-3	1	19	6	3	0	1	37
24 Haddock, M.*	8-16	1-2	0-0	5-1-6	3	17	0	1	0	1	21
45 Hudson, Theryn*	5-7	0-0	0-1	4-1-5	3	10	1	1	0	0	22
10 Williams, Demario	1-3	0-0	3-4	1-3-4	1	5	0	1	1	2	17
23 Murray, David	0-1	0-0	0-0	0-0-0	1	0	0	0	0	0	2
30 Sulton, J.T.	2-3	0-0	0-0	0-5-5	3	4	0	0	0	1	19
32 Ottley, Trevor	1-3	0-0	0-0	1-1-2	2	2	0	1	2	0	16
34 Gallman, James	2-4	0-2	1-1	0-0-0	1	5	1	1	0	0	16
TEAM				1-2-3							
Totals.....	25-53	4-9	20-29	12-24-36	18	74	11	15	3	6	200

FG **1st Half:** 12-25 48.0% **2nd Half:** 13-28 46.4% **Game:** 47.2%
3-Pt. FG **1st Half:** 2-4 50.0% **2nd Half:** 2-5 40.0% **Game:** 44.4%
FT **1st Half:** 11-16 68.8% **2nd Half:** 9-13 69.2% **Game:** 69.0%

Score by Periods	1st	2nd	Total
Lamar	31	35	66
Middle Tennessee	37	37	74

BOX SCORES

Game 5 — Corbett Sports Center

MIDDLE TENNESSEE 56
NORTH CAROLINA A&T 65

Nov. 23, 2009 - Greensboro, N.C.

MT(2-3)	FG	3FG	FT	REB	F	TP	A	T	B	S	MIN
05 Emanuel, Rod*	1-5	0-3	0-0	0-0-0	1	2	0	1	0	0	10
10 Williams, Demario*	1-4	0-0	0-1	0-3-3	1	2	0	3	0	0	13
15 Washington, J.*	5-11	2-7	5-8	0-3-3	4	17	3	7	0	3	34
24 Haddock, M.*	2-6	1-2	0-0	0-3-3	1	5	0	2	0	2	19
45 Hudson, Theryn*	1-2	0-0	0-0	2-0-2	3	2	0	0	0	1	12
04 O'Neil, Calvin	1-4	0-0	5-6	3-3-6	4	7	0	2	0	0	25
22 Little, John David	1-1	1-1	0-0	0-0-0	0	3	0	0	0	0	7
23 Murray, David	0-0	0-0	0-0	0-0-0	0	0	0	1	0	0	3
30 Sulton, J.T.	2-7	0-0	3-4	3-5-8	1	7	0	0	0	1	24
32 Ottley, Trevor	0-2	0-0	0-0	1-5-6	2	0	1	2	0	1	23
34 Gallman, James	3-14	3-12	2-2	2-3-5	3	11	1	1	0	1	30
TEAM				4-5-9				2			
Totals.....	17-56	7-25	15-21	15-30-45	20	56	5	21	0	9	198

FG **1st Half:** 8-27 29.6% **2nd Half:** 9-29 31.0% **Game:** 30.4%
3-Pt. FG **1st Half:** 2-10 20.0% **2nd Half:** 5-15 33.3% **Game:** 28.0%
FT **1st Half:** 6-8 75.0% **2nd Half:** 9-13 69.2% **Game:** 71.4%

NCAT (3-2)	FG	3FG	FT	REB	F	TP	A	T	B	S	MIN
33 UPCHURCH*	1-1	0-0	1-2	0-2-2	1	3	0	1	0	1	8
34 JOHNSON,R.*	3-12	1-7	0-0	0-2-2	1	7	0	1	1	1	27
23 COLEMAN,T.*	3-4	0-0	2-4	0-7-7	3	8	2	2	2	0	22
03 ALSTON,T.*	5-11	4-8	0-0	0-0-0	1	14	4	3	0	2	29
12 SIMPSON,N.*	1-6	1-5	0-0	0-3-3	2	3	2	4	0	1	29
05 JOSHUA,D.	5-11	3-7	5-6	1-7-8	2	18	1	3	0	0	31
10 HILL,M.	0-3	0-2	1-5	0-0-0	0	1	7	1	0	1	22
31 WITTER,A.	4-5	3-4	0-0	1-0-1	2	11	0	0	0	1	11
50 PORTER,J.	0-1	0-0	0-0	0-2-2	2	0	2	1	2	0	21
TEAM				3-4-7							
Totals.....	22-54	12-33	9-17	5-27-32	14	65	18	16	5	7	197

FG **1st Half:** 8-24 33.3% **2nd Half:** 14-30 46.7% **Game:** 40.7%
3-Pt. FG **1st Half:** 7-16 43.8% **2nd Half:** 5-17 29.4% **Game:** 36.4%
FT **1st Half:** 4-8 50.0% **2nd Half:** 5-9 55.6% **Game:** 52.9%

Score by Periods	1st	2nd	Total
Middle Tennessee	24	32	56
North Carolina A&T	27	38	65

Game 6 — Murphy Center (2,658)

CUMBERLAND 54
MIDDLE TENNESSEE 87

Nov. 27, 2009 - Murfreesboro, Tenn.

CU(1-6)	FG	3FG	FT	REB	F	TP	A	T	B	S	MIN
01 Aydoesi,Andrew*	3-8	1-2	1-2	0-2-2	3	8	1	3	0	1	26
02 Brinkley, Lamar*	1-2	0-0	5-10	1-7-8	4	7	0	4	0	0	28
10 Williamson, A.*	0-2	0-0	0-0	0-1-1	4	0	0	4	0	0	19
15 Simon, Walter*	2-4	0-1	2-2	1-3-4	4	6	0	5	1	0	29
20 Springer, Brandon*	8-12	2-3	6-9	2-4-6	2	24	2	6	0	1	36
04 Batalevic, Haris	2-4	2-3	0-0	0-3-3	2	6	2	4	1	0	24
05 Scott, Terrance	0-3	0-1	1-2	0-3-3	0	1	1	1	0	0	18
12 Pierce, Josh	0-1	0-1	0-0	0-1-1	1	0	0	0	0	0	9
23 Van Buren, Jimmy	0-0	0-0	1-2	1-0-1	0	1	0	0	0	0	1
33 Pettiford, Michael	0-2	0-0	1-2	1-3-4	4	1	1	1	1	0	10
TEAM				2-1-3							
Totals.....	16-38	5-11	17-29	8-28-36	24	54	7	28	3	2	200

FG **1st Half:** 8-16 50.0% **2nd Half:** 8-22 36.4% **Game:** 42.1%
3-Pt. FG **1st Half:** 2-4 50.0% **2nd Half:** 3-7 42.9% **Game:** 45.5%
FT **1st Half:** 12-17 70.6% **2nd Half:** 5-12 41.7% **Game:** 58.6%

MT (3-3)	FG	3FG	FT	REB	F	TP	A	T	B	S	MIN
04 O'Neil, Calvin*	0-2	0-0	2-2	1-0-1	3	2	0	0	0	0	14
05 Emanuel, Rod*	2-6	1-3	1-2	0-3-3	3	6	1	1	0	1	26
15 Washington, J.*	3-8	1-4	1-2	2-2-4	2	8	11	3	0	5	33
24 Haddock, M.*	5-10	0-1	3-3	2-2-4	4	13	0	0	0	1	16
45 Hudson, T.*	6-8	0-0	1-2	2-2-4	3	13	0	0	1	0	19
10 Williams, D.	0-3	0-1	0-0	0-1-1	1	0	2	0	0	1	11
22 Little, John David	2-3	1-1	0-1	0-3-3	0	5	0	1	0	0	9
23 Murray, David	0-3	0-1	0-0	0-0-0	1	0	0	0	1	0	4
30 Sulton, J.T.	4-8	0-0	4-5	3-3-6	2	12	1	1	0	1	21
32 Ottley, Trevor	3-4	0-0	1-2	2-2-4	1	7	0	2	1	1	16
33 Joines, Matt	0-0	0-0	0-0	0-0-0	0	0	0	0	0	0	1
34 Gallman, James	5-11	4-9	5-5	0-1-1	0	19	1	1	0	0	25
44 Anuna, K.C.	0-0	0-0	0-0	0-0-0	0	0	0	0	0	0	1
50 Jones, Josh	1-3	0-0	0-0	2-0-2	2	2	0	0	0	0	4
TEAM				1-1							
Totals.....	31-69	7-20	18-24	14-20-34	22	87	16	9	3	10	200

FG **1st Half:** 13-34 38.2% **2nd Half:** 18-35 51.4% **Game:** 44.9%
3-Pt. FG **1st Half:** 2-10 20.0% **2nd Half:** 5-10 50.0% **Game:** 35.0%
FT **1st Half:** 9-11 81.8% **2nd Half:** 9-13 69.2% **Game:** 75.0%

Score by Periods	1st	2nd	Total
Cumberland	30	24	54
Middle Tennessee	37	50	87

* Exhibition game for Cumberland - did not count on season record

Game 7 — Bartow Arena (3,207)

MIDDLE TENNESSEE 64
UAB 65

Dec. 2, 2009 - Birmingham, Ala.

MT(3-4)	FG	3FG	FT	REB	F	TP	A	T	B	S	MIN
24 Haddock, M.*	5-9	1-1	6-7	0-5-5	4	17	2	5	0	2	32
30 Sulton, J.T.*	3-6	0-0	0-0	3-2-5	4	6	0	2	0	0	21
45 Hudson, Theryn*	6-8	0-0	0-1	1-2-3	3	12	0	0	2	0	24
05 Emanuel, Rod*	3-5	3-4	0-0	0-5-5	1	9	0	3	0	0	20
15 Washington, J.*	2-9	1-3	2-2	0-0-0	2	7	4	5	0	2	40
04 O'Neil, Calvin	2-4	0-1	2-2	2-1-3	1	6	2	1	0	0	26
32 Ottley, Trevor	1-2	0-0	0-0	2-2-4	3	2	0	1	0	0	11
34 Gallman, James	1-7	0-3	3-3	0-4-4	2	5	1	0	0	1	26
TEAM				3-0-3							
Totals.....	23-50	5-12	13-15	11-21-32	20	64	9	17	2	5	200

FG **1st Half:** 12-30 40.0% **2nd Half:** 11-20 55.0% **Game:** 46.0%
3-Pt. FG **1st Half:** 2-6 33.3% **2nd Half:** 3-6 50.0% **Game:** 41.7%
FT **1st Half:** 3-4 75.0% **2nd Half:** 10-11 90.9% **Game:** 86.7%

UAB (7-1)	FG	3FG	FT	REB	F	TP	A	T	B	S	MIN
22 MOORE, Cameron*	2-4	0-0	1-2	1-1-2	1	5	0	0	1	0	17
35 CRAWFORD, H.*	4-7	1-2	3-3	0-1-1	4	12	2	1	0	1	19
01 JOHNSON, Aaron*	3-3	2-2	1-2	1-1-2	2	9	5	2	0	1	35
04 SANDERS, Jamarr*	3-9	2-5	0-0	0-4-4	1	8	4	0	1	1	35
24 MILLSAP, Elijah*	2-5	0-2	5-9	2-6-8	3	9	4	5	0	1	36
15 COOPER, Kenneth	5-8	0-0	1-3	1-3-4	4	11	0	2	0	0	23
34 DRAKE, George	3-10	0-4	5-6	2-1-3	1	11	1	0	2	3	35
TEAM				1-0-1				1			
Totals.....	22-46	5-15	16-25	7-18-25	16	65	16	11	4	7	200

FG **1st Half:** 10-25 40.0% **2nd Half:** 12-21 57.1% **Game:** 47.8%
3-Pt. FG **1st Half:** 2-8 25.0% **2nd Half:** 3-7 42.9% **Game:** 33.3%
FT **1st Half:** 7-10 70.0% **2nd Half:** 9-15 60.0% **Game:** 64.0%

Score by Periods	1st	2nd	Total
Middle Tennessee	29	35	64
UAB	29	36	65

Game 8 — Murphy Center (2,738)

BELMONT 83
MIDDLE TENNESSEE 71

Dec. 8, 2009 - Murfreesboro, Tenn.

Belmont (7-2)	FG	3FG	FT	REB	F	TP	A	T	B	S	MIN
03 BELCHER, Keaton*	2-5	1-3	1-2	0-2-2	1	6	1	0	0	1	25
13 HOUSE, Jon*	6-7	3-3	2-3	0-5-5	2	17	0	3	0	0	31
14 JOHNSON, Kerron*	3-5	0-0	5-6	0-6-6	3	11	5	0	0	1	23
21 CLARK, Ian*	6-9	3-5	5-6	0-4-4	2	20	4	3	0	0	29
34 HEDGEPETH, Mick*	4-7	0-0	5-7	1-4-5	3	13	1	5	0	0	24
01 HANLEN, Drew	0-2	0-1	0-0	0-1-1	1	0	4	2	0	0	17
12 DEJWOREK, Mike	0-1	0-0	0-0	0-0-0	0	0	0	0	0	0	0
23 SAUNDERS, Scott	4-5	0-0	0-2	2-1-3	2	8	0	4	0	1	16
30 NOACK, Trevor	0-0	0-0	0-0	1-0-1	1	0	0	1	0	0	2
32 CAMPBELL, Jordan	1-4	1-3	0-0	0-3-3	2	3	1	0	0	2	24
45 BAKER, Brandon	2-2	1-1	0-0	0-3-3	1	5	0	0	0	0	10
TEAM				1-1-2				1			
Totals.....	28-47	9-16	18-26	5-30-35	18	83	16	19	0	5	200

FG **1st Half: 16-26 61.5%** **2nd Half: 12-21 57.1%** **Game: 59.6%**
3-Pt. FG **1st Half: 6-10 60.0%** **2nd Half: 3-6 50.0%** **Game: 56.3%**
FT **1st Half: 0-1 0.0%** **2nd Half: 18-25 72.0%** **Game: 69.2%**

MT (3-5)	FG	3FG	FT	REB	F	TP	A	T	B	S	MIN
05 Emanuel, Rod*	1-4	1-2	1-2	0-5-5	5	4	1	1	0	2	26
15 Washington, J.*	1-12	0-6	0-0	1-1-2	3	2	4	0	0	1	38
24 Haddock, M.*	4-8	0-1	5-6	3-6-9	2	13	2	4	0	2	31
31 Yates, Desmond*	9-17	1-5	1-2	2-2-4	5	20	0	0	0	0	25
32 Ottley, Trevor*	4-7	0-0	0-0	2-2-4	5	8	1	5	0	1	17
04 O'Neil, Calvin	0-3	0-0	0-0	0-0-0	0	0	1	0	1	0	22
22 Little, John David	0-0	0-0	0-0	0-1-1	0	0	1	0	0	0	6
23 Murray, David	0-0	0-0	0-0	0-0-0	0	0	0	0	0	0	0+
30 Sulton, J.T.	0-3	0-1	0-1	0-1-1	3	0	0	1	1	0	9
34 Gallman, James	7-10	4-6	0-1	1-0-1	2	18	1	0	0	1	22
50 Jones, Josh	3-3	0-0	0-0	2-0-2	1	6	1	0	0	0	3
TEAM											
Totals.....	29-67	6-21	7-12	11-18-29	26	71	12	11	2	7	200

FG **1st Half:** 14-31 45.2% **2nd Half:** 15-36 41.7% **Game:** 43.3%
3-Pt. FG **1st Half:** 3-9 33.3% **2nd Half:** 3-12 25.0% **Game:** 28.6%
FT **1st Half:** 1-4 25.0% **2nd Half:** 6-8 75.0% **Game:** 58.3%

Score by Periods	1st	2nd	Total
Belmont	38	45	83
Middle Tennessee	32	39	71

BOX SCORES

Game 9 — Sommet Center (14,516)

NO. 9 TENNESSEE 75
MIDDLE TENNESSEE 54

Dec. 11, 2009 - Nashville, Tenn.

UT(7-1)	FG	3FG	FT	REB	F	TP	A	T	B	S	MIN
01 Smith, Tyler*	3-6	0-0	1-4	0-4-4	4	7	5	0	0	0	23
03 Maze, Bobby*	5-9	2-5	0-0	0-1-1	1	12	3	1	0	0	22
04 Chism, Wayne*	3-7	2-3	1-2	2-7-9	3	9	0	3	0	0	27
23 Tatum, Cameron*	3-4	1-1	2-3	1-1-2	3	9	1	1	0	0	17
32 Hopson, Scotty*	0-3	0-2	1-2	0-3-3	3	1	0	2	1	1	24
00 Woolridge, R.	1-2	0-0	2-2	1-2-3	1	4	0	0	0	1	8
10 Hubert, Michael	0-0	0-0	0-0	0-0-0	0	0	0	0	0	0	1
11 Cannington, Quinn	0-0	0-0	0-0	0-0-0	0	0	0	0	0	0	1
13 McBee, Skylar	0-2	0-2	4-4	0-1-1	1	4	0	0	0	0	17
21 Goins, Melvin	3-6	0-0	0-0	0-2-2	2	6	0	2	0	2	17
22 Pearl, Steven	0-2	0-0	0-0	1-0-1	0	0	0	0	0	0	2
30 Prince, J.P.	6-8	1-2	4-5	0-0-0	1	17	1	1	1	2	22
33 Williams, Brian	3-5	0-0	0-1	4-4-8	3	6	0	1	1	0	19
TEAM				2-2-1							
Totals.....	27-54	6-15	15-23	9-27-36	23	75	10	11	3	6	200

FG **1st Half:** 14-27 51.9% **2nd Half:** 13-27 48.1% **Game:** 50.0%
3-Pt. FG **1st Half:** 2-9 22.2% **2nd Half:** 4-6 66.7% **Game:** 40.0%
FT **1st Half:** 7-8 87.5% **2nd Half:** 8-15 53.3% **Game:** 65.2%

MT (3-6)	FG	3FG	FT	REB	F	TP	A	T	B	S	MIN
15 Washington, J.*	2-10	1-5	6-10	0-2-2	1	11	3	3	0	2	34
24 Haddock, M.*	1-6	0-2	1-2	1-3-4	4	3	2	2	0	0	31
30 Sulton, J.T.*	3-4	0-0	2-5	3-2-5	4	8	1	1	0	2	22
31 Yates, Desmond*	11-19	2-5	2-2	3-1-4	1	26	0	2	0	0	36
34 Gallman, James*	0-5	0-2	0-0	1-3-4	4	0	2	2	0	0	22
04 O'Neil, Calvin	1-2	0-0	0-1	2-4-6	2	2	2	0	0	0	21
05 Emanuel, Rod	1-5	0-3	0-0	0-1-1	0	2	1	1	0	0	11
22 Little, John David	0-1	0-0	0-0	0-0-0	0	0	0	0	0	0	3
23 Murray, David	0-0	0-0	0-0	0-0-0	0	0	0	0	0	0	2
32 Ottley, Trevor	1-3	0-0	0-0	1-4-5	2	2	0	0	3	1	17
50 Jones, Josh	0-0	0-0	0-0	1-0-1	0	0	0	0	0	0	1
TEAM				2-2-4	1			1			
Totals.....	20-55	3-17	11-20	14-22-36	19	54	11	12	3	5	200

FG **1st Half:** 11-27 40.7% **2nd Half:** 9-28 32.1% **Game:** 36.4%
3-Pt. FG **1st Half:** 3-10 30.0% **2nd Half:** 0-7 0.0% **Game:** 17.6%
FT **1st Half:** 5-9 55.6% **2nd Half:** 6-11 54.5% **Game:** 55.0%

Score by Periods	1st	2nd	Total
Tennessee	37	38	75
Middle Tennessee	30	24	54

Game 10 — Murphy Center (2,200)

SIU EDWARDSVILLE 58
MIDDLE TENNESSEE 83

Dec. 13, 2009 - Murfreesboro, Tenn.

UT(7-1)	FG	3FG	FT	REB	F	TP	A	T	B	S	MIN
01 STINEMAN, Kevin*	4-11	1-3	2-4	0-0-0	4	11	2	4	0	1	27
11 JONES, Stephen*	3-3	1-1	3-5	1-1-2	1	10	4	2	0	0	34
15 BOWLES, Denykco*	5-7	2-2	0-2	0-4-4	2	12	0	2	0	0	25
32 MAVRAK, D.*	1-2	0-0	0-0	0-1-1	0	2	0	1	0	1	13
33 YELOVICH,Mark*	1-8	0-5	7-10	1-5-6	0	9	1	2	2	0	35
00 MURPHY, LeShaun	2-5	0-1	0-0	0-5-5	3	4	0	3	1	0	17
02 MITCHELL, Anthony	2-2	1-1	0-0	0-0-0	2	5	0	1	0	0	7
04 RINCKER, Cody	0-2	0-2	0-0	1-1-2	2	0	0	1	0	0	4
12 BUNDALO, Nikola	2-4	0-0	1-1	1-2-3	1	5	0	0	1	0	10
23 BOARDEN, David	0-2	0-1	0-2	0-2-2	2	0	0	1	0	0	22
34 SCHNEIDER, Zeke	0-2	0-0	0-0	1-0-1	2	0	0	0	0	0	6
TEAM				1-1-2							
Totals.....	20-48	5-16	13-24	6-22-28	19	58	7	17	4	2	200

FG **1st Half:** 8-18 44.4% **2nd Half:** 12-30 40.0% **Game:** 41.7%
3-Pt. FG **1st Half:** 4-8 50.0% **2nd Half:** 1-8 12.5% **Game:** 31.3%
FT **1st Half:** 4-10 40.0% **2nd Half:** 9-14 64.3% **Game:** 54.2%

MT (4-6)	FG	3FG	FT	REB	F	TP	A	T	B	S	MIN
04 O'Neil, Calvin*	2-4	0-0	0-0	1-1-2	2	4	3	0	0	1	23
05 Emanuel, Rod*	7-13	2-2	4-4	0-7-7	3	20	4	0	1	0	35
15 Washington, J.*	4-5	3-4	0-0	0-1-1	1	11	2	0	0	1	29
24 Haddock, M.*	8-12	0-0	2-2	3-8-11	4	18	1	5	0	0	29
31 Yates, Desmond*	3-9	2-3	0-0	0-1-1	4	8	1	1	0	0	23
22 Little, John David	3-3	1-1	2-3	0-2-2	0	9	0	0	0	0	6
23 Murray, David	0-0	0-0	0-0	0-0-0	1	0	0	0	1	0	3
30 Sulton, J.T.	0-1	0-0	2-2	3-2-5	1	2	0	3	0	0	12
32 Ottley, Trevor	0-3	0-0	0-0	1-4-5	2	0	2	0	1	3	15
33 Joines, Matt	0-0	0-0	2-2	0-1-1	0	2	0	0	0	0	2
34 Gallman, James	2-6	1-3	4-5	0-1-1	2	9	1	3	0	0	20
50 Jones, Josh	0-1	0-0	0-0	0-0-0	4	0	0	1	1	0	3
TEAM				2-2							
Totals.....	29-57	9-13	16-18	8-30-38	24	83	14	13	4	5	200

FG **1st Half:** 11-26 42.3% **2nd Half:** 18-31 58.1% **Game:** 50.9%
3-Pt. FG **1st Half:** 4-6 66.7% **2nd Half:** 5-7 71.4% **Game:** 69.2%
FT **1st Half:** 10-11 90.9% **2nd Half:** 6-7 85.7% **Game:** 88.9%

Score by Periods	1st	2nd	Total
SIU Edwardsville	24	34	58
Middle Tennessee	36	47	83

Game 11 — Murphy Center (2,412)

HOWARD 51
MIDDLE TENNESSEE 69

Dec. 22, 2009 - Murfreesboro, Tenn.

HU (1-10)	FG	3FG	FT	REB	F	TP	A	T	B	S	MIN
00 WHITE,Curtis*	1-2	1-2	0-0	0-3-3	1	3	1	1	1	1	32
02 THOMPSON,Calvin*	5-12	2-3	3-4	1-2-3	1	15	0	2	0	1	28
13 PHILLIPS,Mike*	6-8	0-1	0-3	1-7-8	2	12	1	4	1	0	31
15 RILEY,Kyle*	2-8	0-2	0-0	1-5-6	1	4	1	2	0	0	30
54 KIRKPATRICK,Paul*	2-2	0-0	2-8	1-1-2	0	6	0	4	0	1	14
01 MUKOLE,Kandi	0-3	0-1	0-2	2-1-3	1	0	0	0	1	0	14
04 DICKERSON,Anton	0-0	0-0	0-0	0-0-0	0	0	0	1	0	0	3
12 BRAIMBRIDGE,Y.	0-0	0-0	0-0	0-0-0	0	0	0	0	0	0	1
21 COLLINS,Dadrian	0-2	0-1	0-0	0-0-0	0	0	0	2	0	0	10
22 LAWRENCE,Gary	1-1	0-0	2-2	1-0-1	2	4	1	2	1	0	12
25 PRINCE,C.J.	0-0	0-0	0-0	0-0-0	0	0	0	0	0	0	4
32 COOPER,Nate	0-0	0-0	0-0	0-0-0	2	0	0	0	0	0	2
42 DECOSTA,Charles	3-4	0-0	1-2	2-2-4	2	7	0	0	1	1	19
TEAM				1-0-1				2			
Totals.....	20-42	3-10	8-21	10-21-31	12	51	4	20	5	4	200

FG **1st Half:** 5-18 27.8% **2nd Half:** 15-24 62.5% **Game:** 47.6%
3-Pt. FG **1st Half:** 1-5 20.0% **2nd Half:2-5 40.0%** **Game:** 31.3%
FT **1st Half:** 3-9 33.3% **2nd Half:** 5-12 41.7% **Game:** 38.1%

MT (5-6)	FG	3FG	FT	REB	F	TP	A	T	B	S	MIN
04 O'Neil, Calvin*	3-4	0-0	0-2	3-3-6	1	6	4	0	0	3	25
05 Emanuel, Rod*	1-7	0-3	0-0	0-2-2	2	2	1	2	0	1	25
15 Washington, J.*	0-6	0-4	2-2	0-2-2	0	2	2	3	0	3	30
31 Yates, Desmond*	5-11	1-2	2-2	4-4-8	4	13	1	1	0	0	24
32 Ottley, Trevor*	4-6	0-0	2-4	4-2-6	4	10	0	3	2	0	21
10 Williams, Demario	2-3	1-1	0-0	0-2-2	0	5	1	0	0	0	15
22 Little, John David	1-3	0-1	0-0	0-0-0	0	2	0	0	0	0	4
23 Murray, David	1-1	0-0	0-0	0-0-0	0	2	0	0	0	0	1
24 Haddock, M.	3-4	0-0	5-6	0-2-2	2	11	3	1	0	2	24
30 Sulton, J.T.	1-3	0-0	0-0	1-0-1	5	2	0	0	0	1	10
34 Gallman, James	5-8	2-3	2-3	0-3-3	0	14	1	1	0	0	20
50 Jones, Josh	0-0	0-0	0-0	0-0-0	0	0	0	0	0	0	1
TEAM				3-1-4							
Totals.....	26-56	4-14	13-19	15-21-36	18	69	13	11	2	10	200

FG **1st Half:** 12-28 42.9% **2nd Half:** 14-28 50.0% **Game:** 46.4%
3-Pt. FG **1st Half:** 3-9 33.3% **2nd Half:** 1-5 20.0% **Game:** 28.6%
FT **1st Half:** 7-11 63.6% **2nd Half:** 6-8 75.0% **Game:** 68.4%

Score by Periods	1st	2nd	Total
Howard	14	37	51
Middle Tennessee	34	35	69

Game 12 — UNO Lakeside Arena(365)

MIDDLE TENNESSEE 63
NEW ORLEANS 58

Dec. 31, 2009 - New Orleans

MT (6-6, 1-0)	FG	3FG	FT	REB	F	TP	A	T	B	S	MIN
31 Yates, Desmond*	6-17	2-5	4-4	1-0-1	3	18	2	1	1	1	37
32 Ottley, Trevor*	2-4	0-0	0-1	1-2-3	4	4	0	1	1	1	21
04 O'Neil, Calvin*	2-3	0-0	0-1	1-3-4	2	4	2	2	0	0	26
05 Emanuel, Rod*	2-3	0-1	0-0	0-1-1	0	4	0	3	0	0	19
10 Williams, Demario*	0-2	0-0	0-0	0-0-0	3	0	1	1	0	0	14
15 Washington, James	3-9	2-4	2-2	0-4-4	3	10	3	1	0	0	32
30 Sulton, J.T.	4-5	0-0	4-5	3-3-6	3	12	0	2	0	1	22
34 Gallman, James	3-7	3-6	2-2	1-4-5	2	11	5	0	0	0	29
50 Jones, Josh	0-0	0-0	0-0	0-0-0	0	0	0	0	0	1	0
TEAM				2-6-8				1			
Totals.....	22-50	7-16	12-15	9-23-32	20	63	13	12	2	4	200

FG **1st Half:** 12-26 46.2% **2nd Half:** 15-24 62.5% **Game:** 44.0%
3-Pt. FG **1st Half:** 5-9 55.6% **2nd Half:** 2-7 28.6% **Game:** 43.8%
FT **1st Half:** 8-11 72.7% **2nd Half:** 4-4 100% **Game:** 80.0%

UNO (5-9, 0-3)	FG	3FG	FT	REB	F	TP	A	T	B	S	MIN
04 Mpondo, Johann*	4-7	0-0	7-8	2-4-6	3	15	2	2	0	3	33
45 Hart, Ejike*	3-4	0-0	1-2	1-4-5	4	7	0	2	0	0	29
00 Blair, Carl*	4-9	2-4	4-4	0-2-2	0	14	2	0	0	2	27
14 Carmouche, C.*	1-4	1-2	1-2	0-5-5	4	4	1	1	0	0	27
31 Humphrey, Billy*	4-10	1-5	5-6	0-5-5	2	14	4	4	1	1	34
13 Tyrna, Jaroslav	1-3	0-0	0-0	1-0-1	3	2	1	0	0	0	12
15 McDonald, Devin	0-4	0-2	2-2	1-0-1	0	2	0	1	0	0	25
22 Diggs, Quincy	0-1	0-1	0-0	0-0-0	0	0	0	1	0	0	7
55 Lewis, J.L.	0-0	0-0	0-0	0-0-0	2	0	0	0	0	0	6
TEAM				0-1-1							
Totals.....	17-42	4-14	20-24	5-21-26	18	58	10	11	1	6	200

FG **1st Half:** 10-25 40.0% **2nd Half:** 7-17 41.2% **Game:** 40.5%
3-Pt. FG **1st Half:** 2-8 25.0% **2nd Half:** 2-6 33.3% **Game:** 28.6%
FT **1st Half:** 6-7 85.7% **2nd Half:** 14-17 82.4% **Game:** 83.3%

Score by Periods	1st	2nd	Total
Middle Tennessee	37	26	63
New Orleans	28	30	58

BOX SCORES

Game 13 — Murphy Center (2,501)

LOUISIANA 58
MIDDLE TENNESSEE 68

Jan. 2, 2010 - Murfreesboro, Tenn.

UL (4-10, 1-2)	FG	3FG	FT	REB	F	TP	A	T	B	S	MIN
00 Batiste, Colby*	0-1	0-0	0-0	2-2-4	3	0	0	0	0	0	10
01 Johnson, Tyren*	4-13	0-3	2-9	2-3-5	3	10	4	6	0	2	39
02 Daigle, Randell*	2-7	1-5	2-2	1-0-1	3	7	1	1	0	4	31
22 Andrews, R.*	1-2	0-0	0-0	2-0-2	3	2	1	0	0	1	9
33 Gradnigo, Chris*	8-12	0-1	7-8	0-4-4	4	23	1	1	0	1	31
03 Bureau, Travis	1-2	0-1	0-0	0-1-1	0	2	1	0	1	1	21
12 Lago, Willie	1-3	1-3	0-0	0-0-0	1	3	0	0	0	0	7
20 Wallace, Courtney	1-4	0-0	1-5	1-2-3	2	3	0	1	0	1	25
44 Mitchell, Javan	0-1	0-0	0-0	0-0-0	1	0	0	0	0	0	4
55 McCoy, Ryan	3-5	0-1	2-2	0-1-1	3	8	1	1	0	2	23
TEAM				2-1-3							
Totals.....	21-50	2-14	14-26	10-14-24	23	58	9	10	1	12	200

FG	**1st Half:** 14-31 45.2%	**2nd Half:** 7-19 36.8%	**Game:** 42.0%
3-Pt. FG	**1st Half:** 1-7 14.3%	**2nd Half:** 1-7 14.3%	**Game:** 14.3%
FT	**1st Half:** 4-6 66.7%	**2nd Half:** 10-20 50.0%	**Game:** 53.8%

MT (7-6, 2-0)	FG	3FG	FT	REB	F	TP	A	T	B	S	MIN
04 O'Neil, Calvin*	2-4	0-0	4-6	3-4-7	0	8	4	4	0	1	33
05 Emanuel, Rod*	1-5	1-3	2-2	0-5-5	2	5	0	4	1	0	20
15 Washington, J.*	5-10	4-8	9-11	0-4-4	3	23	5	2	0	1	36
31 Yates, Desmond*	3-7	1-2	0-0	0-1-1	5	7	0	2	0	0	12
32 Ottley, Trevor*	0-1	0-0	4-6	2-4-6	4	4	2	1	2	0	27
10 Williams, Demario	0-1	0-0	0-0	0-0-0	0	0	0	0	0	0	5
24 Haddock, M.	3-5	1-1	0-0	3-3-6	3	7	2	2	0	1	24
30 Sulton, J.T.	5-7	0-0	1-1	2-2-4	3	11	0	2	0	1	25
34 Gallman, James	1-2	0-1	1-3	0-2-2	0	3	0	3	0	1	18
TEAM				1-1-2							
Totals.....	20-42	7-15	21-29	11-26-37	20	68	13	20	3	5	200

FG	**1st Half:** 8-22 36.4%	**2nd Half:** 12-20 60.0%	**Game:** 47.6%
3-Pt. FG	**1st Half:** 4-10 40.0%	**2nd Half:** 3-5 60.0%	**Game:** 46.7%
FT	**1st Half:** 9-14 64.3%	**2nd Half:** 12-15 80.0%	**Game:** 72.4%

Score by Periods	1st	2nd	Total
Louisiana	33	25	58
Middle Tennessee	29	39	68

Game 14 — Memorial Gym (12,383)

MIDDLE TENNESSEE 53
VANDERBILT 73

Jan. 4, 2010 - Nashville, Tenn.

MT (7-7)	FG	3FG	FT	REB	F	TP	A	T	B	S	MIN
31 Yates, Desmond*	7-14	0-2	0-0	1-2-3	4	14	0	2	0	1	33
32 Ottley, Trevor*	0-4	0-0	2-2	2-4-6	3	2	0	0	2	1	21
04 O'Neil, Calvin*	3-4	0-0	0-1	2-1-3	1	6	0	0	0	1	32
05 Emanuel, Rod*	3-13	1-8	0-1	1-4-5	2	7	2	3	0	2	25
15 Washington, J.*	4-10	3-7	2-4	0-6-6	2	13	3	2	0	2	36
10 Williams, Demario	0-2	0-0	0-0	1-1-2	1	0	1	0	0	0	4
22 Little, John David	0-0	0-0	0-0	0-0-0	0	0	0	0	0	0	1
23 Murray, David	1-1	0-0	0-0	0-0-0	0	2	0	0	0	0	2
24 Haddock, M.	2-4	0-1	2-2	1-1-2	1	6	1	1	0	0	19
30 Sulton, J.T.	0-2	0-0	1-2	1-1-2	5	1	0	0	0	0	11
34 Gallman, James	1-2	0-1	0-0	0-0-0	1	2	2	2	0	0	15
50 Jones, Josh	0-0	0-0	0-0	0-0-0	0	0	0	1	0	0	1
TEAM				3-1-4				2			
Totals.....	21-56	4-19	7-12	12-21-33	20	53	9	13	2	7	200

FG	**1st Half:** 11-31 35.5%	**2nd Half:** 10-25 40.0%	**Game:** 37.5%
3-Pt. FG	**1st Half:** 2-10 20.0%	**2nd Half:** 2-9 22.2%	**Game:** 21.1%
FT	**1st Half:** 5-7 71.4%	**2nd Half:** 2-5 40.0%	**Game:** 58.3%

VU (11-3)	FG	3FG	FT	REB	F	TP	A	T	B	S	MIN
24 WALKER, Andre*	1-1	0-0	0-0	0-3-3	2	2	3	1	1	1	25
44 TAYLOR, Jeffery*	3-7	0-0	8-12	2-3-5	0	14	4	1	1	0	25
04 OGILVY, A.J.*	4-7	0-0	2-2	0-2-2	5	10	2	0	2	1	14
00 BEAL, Jermaine*	4-8	3-6	0-0	0-3-3	0	11	3	2	0	0	26
01 TINSLEY, Brad*	2-6	0-4	1-1	1-2-3	1	5	2	3	1	1	29
03 EZELI, Festus	5-8	0-0	0-2	1-2-3	2	10	0	1	3	0	21
05 GOULBOURNE, L.	1-1	0-0	2-2	1-4-5	0	4	1	0	1	0	14
10 MERIWETHER, C.	0-0	0-0	0-0	0-0-0	0	0	0	0	0	0	0+
12 SMART, Jordan	0-0	0-0	0-0	0-0-0	0	0	0	0	0	0	0+
14 NOLL, Aaron	0-0	0-0	0-0	0-0-0	0	0	0	0	0	0	0+
21 MCCLELLAN, D.	1-3	0-1	0-0	0-0-0	0	2	0	1	0	0	7
23 JENKINS, John	4-8	3-6	2-2	0-3-3	1	13	1	0	0	0	26
33 TCHIENGANG, Steve	1-2	0-0	0-0	0-2-2	1	2	1	1	1	0	12
50 DUFFY, Joe	0-0	0-0	0-0	0-0-0	0	0	1	0	0	1	1
TEAM				2-2-4							
Totals.....	26-51	6-17	15-21	7-26-33	12	73	18	10	10	4	200

FG	**1st Half:** 17-28 60.7%	**2nd Half:** 9-23 39.1%	**Game:** 51.0%
3-Pt. FG	**1st Half:** 4-9 44.4%	**2nd Half:** 2-8 25.0%	**Game:** 35.3%
FT	**1st Half:** 3-5 60.0%	**2nd Half:** 12-16 75.0%	**Game:** 71.4%

Score by Periods	1st	2nd	Total
Middle Tennessee	29	24	53
Vanderbilt	41	32	73

Game 15 — Convocation Center (1,634)

MIDDLE TENNESSEE 67
ARKANSAS STATE 69

Jan. 7, 2010 - Jonesboro, Ark.

MT (7-8, 2-1)	FG	3FG	FT	REB	F	TP	A	T	B	S	MIN
24 Haddock, M.*	7-12	1-4	9-9	4-2-6	4	24	3	1	0	1	23
31 Yates, Desmond*	3-13	0-3	4-4	1-1-2	4	10	0	0	1	0	36
04 O'Neil, Calvin*	1-4	0-0	0-0	4-2-6	2	2	2	4	0	0	26
05 Emanuel, Rod*	8-18	1-5	3-6	0-6-6	3	20	3	0	1	1	39
15 Washington, J.*	1-3	1-3	0-0	1-1-2	5	3	3	3	0	2	26
10 Williams, Demario	0-1	0-0	0-0	0-1-1	1	0	0	0	0	0	14
30 Sulton, J.T.	0-1	0-0	0-0	3-1-4	3	0	0	3	0	0	12
32 Ottley, Trevor	1-1	0-0	1-1	1-1-2	2	3	0	0	1	0	8
34 Gallman, James	2-2	1-1	0-0	0-1-1	2	5	1	0	0	2	16
TEAM				2-1-3							
Totals.....	23-55	4-16	17-20	16-17-33	26	67	12	11	3	6	200

FG	**1st Half:** 11-27 40.7%	**2nd Half:** 12-28 42.9%	**Game:** 41.8%
3-Pt. FG	**1st Half:** 2-8 25.0%	**2nd Half:** 2-8 25.0%	**Game:** 25.0%
FT	**1st Half:** 7-10 70.0%	**2nd Half:** 10-10 100%	**Game:** 85.0%

ASU (8-7, 3-1)	FG	3FG	FT	REB	F	TP	A	T	B	S	MIN
15 Peterson, B.*	3-5	0-0	7-12	2-0-2	4	13	0	3	2	1	24
13 Adams, Martavius*	3-3	0-0	3-4	3-3-6	4	9	1	3	1	0	31
01 Reed, Brandon*	3-14	2-7	5-6	2-3-5	1	13	1	0	1	1	33
02 Finn, Trey*	3-8	2-4	0-0	3-7-10	1	8	2	2	0	2	38
12 Allison, Rashad*	4-8	0-2	7-8	0-1-1	2	15	4	4	0	0	37
05 Thomas, Jeremy	2-2	0-0	2-2	1-1-2	2	6	1	0	0	0	15
10 Sterrenberg, A.	1-1	0-0	2-2	0-0-0	1	4	0	0	0	0	12
44 Butler, Justin	0-0	0-0	1-2	0-2-2	2	1	0	0	2	0	10
TEAM				0-2-2							
Totals.....	19-41	4-13	27-36	11-19-30	17	69	9	12	6	4	200

FG	**1st Half:** 9-20 45.0%	**2nd Half:** 10-21 47.6%	**Game:** 46.3%
3-Pt. FG	**1st Half:** 3-9 33.3%	**2nd Half:** 1-4 25.0%	**Game:** 30.8%
FT	**1st Half:** 12-16 75.0%	**2nd Half:** 15-20 75.0%	**Game:** 75.0%

Score by Periods	1st	2nd	Total
Middle Tennessee	31	36	67
Arkansas State	33	36	69

Game 16 — Jack Stephens Center (4,114)

MIDDLE TENNESSEE 66
ARKANSAS-LITTLE ROCK 52

Jan. 9, 2010 - Little Rock, Ark.

MT (8-8, 3-1)	FG	3FG	FT	REB	F	TP	A	T	B	S	MIN
04 O'Neil, Calvin*	2-7	0-0	6-6	2-3-5	1	10	2	2	0	0	36
05 Emanuel, Rod*	3-5	1-2	0-0	0-5-5	4	7	2	1	0	0	22
10 Williams, Demario*	1-2	0-0	0-0	0-0-0	1	2	1	0	0	0	10
24 Haddock, M.*	6-12	0-0	1-2	1-8-9	2	13	2	1	0	0	35
31 Yates, Desmond*	4-7	2-2	0-0	1-2-3	5	10	2	0	0	1	15
15 Washington, J.	0-4	0-3	6-8	1-1-2	2	6	2	1	1	0	32
30 Sulton, J.T.	1-6	0-0	2-2	3-6-9	3	4	0	1	0	0	28
34 Gallman, James	5-8	4-6	0-0	0-2-2	2	14	0	3	0	0	18
50 Jones, Josh	0-1	0-0	0-0	0-0-0	0	0	0	0	0	0	4
TEAM				2-3-5							
Totals.....	22-52	7-13	15-18	10-30-40	20	66	11	9	1	1	200

FG	**1st Half:** 10-31 32.3%	**2nd Half:** 12-21 57.1%	**Game:** 42.3%
3-Pt. FG	**1st Half:** 1-5 20.0%	**2nd Half:** 6-8 75.0%	**Game:** 53.8%
FT	**1st Half:** 6-6 100%	**2nd Half:** 9-12 75.0%	**Game:** 83.3%

UALR (4-12, 0-5)	FG	3FG	FT	REB	F	TP	A	T	B	S	MIN
12 Jackson, Courtney*	1-6	0-1	5-7	4-7-11	2	7	1	1	0	0	26
24 Burton, Wayne*	1-1	0-0	0-2	0-1-1	4	2	0	2	0	0	9
11 Foster, Lionel*	1-3	0-2	2-3	0-1-1	1	4	2	0	0	2	31
21 Garcia-Mendoza, A.*	1-7	0-3	5-5	1-3-4	2	7	1	1	0	1	34
22 Bozeman, Solomon*	3-10	2-5	3-4	0-2-2	1	11	3	3	0	0	25
02 Stewart, Kelson	0-3	0-2	2-2	0-0-0	1	2	0	0	0	0	16
03 Cicic, Nikola	0-1	0-1	0-0	0-0-0	2	0	1	0	0	0	6
23 Davison, Ricky	3-7	2-5	2-2	2-0-2	1	10	3	1	0	0	22
33 Bails, Derrick	0-4	0-0	0-0	0-1-1	1	0	0	1	0	0	6
40 Thornton, Montrell	4-6	0-0	1-3	3-4-7	3	9	0	1	2	1	25
Team				0-2-2							
Totals.....	14-48	4-19	20-28	10-21-31	18	52	11	10	2	4	200

FG	**1st Half:** 7-22 31.8%	**2nd Half:** 7-26 26.9%	**Game:** 29.2%
3-Pt. FG	**1st Half:** 3-9 33.3%	**2nd Half:** 1-10 10.0%	**Game:** 21.1%
FT	**1st Half:** 12-17 70.6%	**2nd Half:** 8-11 72.7%	**Game:** 71.4%

Score by Periods	1st	2nd	Total
Middle Tennessee	27	39	66
UALR	29	23	52

BOX SCORES

Game 17 — Murphy Center (2,614)

FLORIDA INTERNATIONAL 65
MIDDLE TENNESSEE 58

Jan. 14, 2010 - Murfreesboro, Tenn.

FIU (6-14, 3-4)	FG	3FG	FT	REB	F	TP	A	T	B	S	MIN
02 Weaver, Stephon*	3-6	2-3	1-2	0-0-0	1	9	0	0	0	2	26
10 Otero, JC*	5-8	1-3	0-1	2-5-7	1	11	1	1	0	3	31
21 Essola, Cedric*	2-2	0-0	0-0	0-1-1	3	4	0	1	0	0	17
33 Miro, Steven*	2-2	0-0	0-0	0-0-0	3	4	0	1	0	1	15
34 Bright, Marlon*	3-6	0-1	0-0	4-6-10	2	6	2	1	0	0	36
03 Russell, Tremayne	2-4	0-0	0-1	0-3-3	5	4	0	5	1	2	17
04 Gary, Phil	2-4	0-1	4-6	0-2-2	4	8	4	5	0	2	27
05 Kee, Martavis	1-2	0-1	0-0	0-0-0	0	2	0	1	0	0	6
11 Roberts, Marvin	6-12	1-4	4-5	0-4-4	3	17	1	3	0	1	25
TEAM				1-3-4							
Totals.....	26-46	4-13	9-15	7-24-31	22	65	8	18	1	11	200

FG	**1st Half:** 12-23 52.2%	**2nd Half:** 14-23 60.9%	**Game:** 56.5%
3-Pt. FG	**1st Half:** 1-7 14.3%	**2nd Half:** 3-6 50.0%	**Game:** 30.8%
FT	**1st Half:** 3-5 60.0%	**2nd Half:** 6-10 60.0%	**Game:** 60.0%

MT (8-9, 3-2)	FG	3FG	FT	REB	F	TP	A	T	B	S	MIN
04 O'Neil, Calvin*	1-3	0-0	0-0	2-1-3	2	2	2	2	0	1	23
05 Emanuel, Rod*	0-4	0-4	0-0	0-2-2	3	0	1	2	0	1	20
15 Washington, J.*	1-9	0-6	2-4	1-3-4	4	4	3	1	0	2	30
24 Haddock, M.*	7-15	1-3	8-8	4-6-10	3	23	0	4	0	1	37
31 Yates, Desmond*	7-12	1-2	1-2	4-1-5	3	16	0	1	0	0	34
10 Williams, Demario	0-1	0-0	0-0	0-0-0	0	0	0	1	0	0	8
30 Sulton, J.T.	2-2	0-0	0-0	1-1-2	1	4	0	2	0	0	9
32 Ottley, Trevor	0-1	0-0	0-0	0-1-1	2	0	0	1	0	1	9
34 Gallman, James	2-8	2-8	3-4	0-1-1	2	9	1	2	0	0	29
45 Hudson, Theryn	0-0	0-0	0-0	0-0-0	0	0	0	0	0	0	1
TEAM				0-2-2							
Totals.....	20-55	4-23	14-18	12-18-30	20	58	7	16	0	6	200

FG	**1st Half:** 10-24 41.7%	**2nd Half:** 10-31 32.3%	**Game:** 36.4%
3-Pt. FG	**1st Half:** 1-7 14.3%	**2nd Half:** 3-16 18.8%	**Game:** 17.4%
FT	**1st Half:** 4-4 100%	**2nd Half:** 10-14 71.4%	**Game:** 77.8%

Score by Periods	1st	2nd	Total
FIU	28	37	65
Middle Tennessee	25	33	58

Game 18 — Murphy Center (2,890)

FLORIDA ATLANTIC 61
MIDDLE TENNESSEE 60

Jan. 16, 2010 - Murfreesboro, Tenn.

FAU (8-10, 4-3)	FG	3FG	FT	REB	F	TP	A	T	B	S	MIN
02 Taylor, Raymond*	3-9	3-8	1-4	0-3-3	0	10	4	3	0	0	30
05 Tucker, Alex*	4-7	0-1	0-0	1-1-2	3	8	6	2	0	1	35
22 Gantt, Greg*	2-5	1-1	0-3	0-0-0	3	5	0	1	0	1	26
23 Hughley, Sanchez*	3-9	1-3	4-4	0-6-6	4	11	1	3	0	2	30
40 Royster, Brett*	3-6	0-0	3-4	2-6-8	5	9	0	3	7	0	28
01 Richardson, Shavar	4-10	2-6	0-0	1-3-4	3	10	0	2	0	2	29
04 Mattison, Andre	0-0	0-0	0-0	0-0-0	0	0	0	0	0	0	1
21 McCoy, Jordan	2-5	0-0	4-5	0-3-3	4	8	0	0	0	0	14
35 Stewart, Darren	0-0	0-0	0-0	0-0-0	0	0	0	0	0	0	0+
50 Simpson, DeMonte	0-2	0-0	0-0	1-0-1	0	0	0	0	0	0	7
TEAM				1-1-2							
Totals.....	21-53	7-19	12-20	6-23-29	22	61	11	14	7	6	200

FG	**1st Half:** 11-31 35.5%	**2nd Half:** 10-22 45.5%	**Game:** 39.6%
3-Pt. FG	**1st Half:** 5-12 41.7%	**2nd Half:** 2-7 28.6%	**Game:** 36.8%
FT	**1st Half:** 3-3 100%	**2nd Half:** 9-17 52.9%	**Game:** 60.0%

MT (8-10, 3-3)	FG	3FG	FT	REB	F	TP	A	T	B	S	MIN
04 O'Neil, Calvin*	3-6	1-1	0-4	2-7-9	0	7	2	1	0	2	36
24 Haddock, M.*	4-8	1-1	2-4	4-4-8	3	11	0	3	1	2	26
31 Yates, Desmond*	8-15	1-3	2-2	2-2-4	5	19	0	1	0	0	20
34 Gallman, James*	0-1	0-0	0-0	0-1-1	3	0	1	4	0	0	16
45 Hudson, Theryn*	2-3	0-0	0-0	1-3-4	4	4	0	3	2	0	15
05 Emanuel, Rod	1-4	0-1	2-6	0-3-3	0	4	0	2	0	1	24
15 Washington, James	2-10	0-1	5-7	0-3-3	4	9	8	2	0	0	33
30 Sulton, J.T.	1-1	0-0	0-1	1-1-2	1	2	0	0	0	1	10
32 Ottley, Trevor	1-7	0-0	2-4	3-6-9	2	4	1	2	3	2	20
TEAM				3 -0-3							
Totals.....	22-55	3-7	13-28	16-30-46	22	60	12	18	6	8	200

FG	**1st Half:** 10-29 34.5%	**2nd Half:** 12-26 46.2%	**Game:** 40.0%
3-Pt. FG	**1st Half:** 1-4 25.0%	**2nd Half:** 2-3 66.7%	**Game:** 42.9%
FT	**1st Half:** 6-11 54.5%	**2nd Half:** 7-17 41.2%	**Game:** 46.4%

Score by Periods	1st	2nd	Total
Florida Atlantic	30	31	61
Middle Tennessee	27	33	60

Game 19 — Murphy Center (3,605)

WESTERN KENTUCKY 46
MIDDLE TENNESSEE 47

Jan. 18, 2010 - Murfreesboro, Tenn.

WKU (11-5, 4-2)	FG	3FG	FT	REB	F	TP	A	T	B	S	MIN
04 Slaughter, AJ*	3-8	2-4	3-5	0-2-2	1	11	2	1	0	2	40
10 Dickerson, Caden*	1-3	0-1	2-2	0-0-0	2	4	1	0	0	0	36
14 Crook, Jamal*	0-1	0-0	0-0	0-0-0	2	0	1	3	0	0	6
30 Pettigrew, S.*	4-8	2-3	2-4	0-4-4	3	12	0	3	0	1	23
40 Evans, Jeremy*	2-6	0-0	4-7	4-7-11	3	8	1	0	2	3	36
05 Dixon, Cliff	1-2	0-0	2-2	0-4-4	4	4	0	1	0	1	13
12 Swing, Jordan	0-1	0-1	0-0	0-0-0	0	0	0	0	0	0	3
13 Tipping, Jameson	0-0	0-0	0-0	0-0-0	0	0	0	0	0	0	1
45 Milosevic, Nemanja	0-1	0-0	0-0	1-2-3	1	0	0	1	0	0	9
55 Sally,Anthony	3-11	1-6	0-2	0-2-2	3	7	3	1	0	1	33
TEAM				3-3-6				1			
Totals.....	14-41	5-15	13-22	8-24-32	19	46	8	11	2	8	200

FG	**1st Half:** 4-19 21.1%	**2nd Half:** 10-22 45.5%	**Game:** 34.1%
3-Pt. FG	**1st Half:** 2-7 28.6%	**2nd Half:** 3-8 37.5%	**Game:** 33.3%
FT	**1st Half:** 5-10 50.0%	**2nd Half:** 8-12 66.7%	**Game:** 59.1%

MT (9-10, 4-3)	FG	3FG	FT	REB	F	TP	A	T	B	S	MIN
04 O'Neil, Calvin*	3-6	0-1	1-3	1-4-5	2	7	1	2	0	1	36
15 Washington, J.*	3-7	1-3	2-4	2-5-7	3	9	3	2	0	1	40
24 Haddock, M.*	5-10	1-4	0-0	2-6-8	4	11	0	5	0	0	34
30 Sulton, J.T.*	2-2	0-0	0-0	1-2-3	3	4	0	1	0	0	12
31 Yates, Desmond*	5-16	1-3	3-4	3-4-7	3	14	0	1	0	1	38
05 Emanuel, Rod	0-3	0-1	0-0	0-1-1	1	0	2	0	0	0	9
32 Ottley, Trevor	1-1	0-0	0-0	1-0-1	3	2	0	1	0	0	8
34 Gallman, James	0-5	0-3	0-0	0-1-1	2	0	0	0	0	0	19
45 Hudson, Theryn	0-1	0-0	0-0	0-0-0	1	0	0	0	1	0	4
TEAM				2-2-4							
Totals.....	19-51	3-15	6-11	12-25-37	22	47	6	12	1	3	200

FG	**1st Half:** 12-29 41.4%	**2nd Half:** 7-22 31.8%	**Game:** 37.3%
3-Pt. FG	**1st Half:** 1-8 12.5%	**2nd Half:** 2-7 28.6%	**Game:** 20.0%
FT	**1st Half:** 0-0 0.0%	**2nd Half:** 6-11 54.5%	**Game:** 54.5%

Score by Periods	1st	2nd	Total
Western Kentucky	15	31	46
Middle Tennessee	25	22	47

Game 20 — Fant-Ewing Coliseum (1,215)

LOUISIANA-MONROE 60
MIDDLE TENNESSEE 69

Jan. 21, 2010 - Monroe, La.

MT (10-10, 5-3)	FG	3FG	FT	REB	F	TP	A	T	B	S	MIN
30 Sulton, J.T.*	2-6	0-0	0-0	3-1-4	4	4	0	0	0	1	16
31 Yates, Desmond*	6-12	2-3	2-3	0-5-5	2	16	3	0	0	1	37
04 O'Neil, Calvin*	2-6	0-0	8-9	2-3-5	0	12	5	3	0	0	35
15 Washington, J.*	4-13	4-11	8-8	0-2-2	1	20	2	3	0	2	36
24 Haddock, M.*	3-9	0-1	5-6	2-6-8	4	11	3	0	0	1	30
05 Emanuel, Rod	0-2	0-0	0-0	0-0-0	1	0	0	3	0	2	9
32 Ottley, Trevor	2-3	0-0	0-0	1-1-2	3	4	0	0	0	1	13
34 Gallman, James	1-4	0-3	0-0	0-3-3	2	2	1	3	0	1	24
Team				0-1-1							
Totals.....	20-55	6-18	23-26	8-22-30	17	69	14	12	0	9	200

FG	**1st Half:** 12-29 41.4%	**2nd Half:** 8-26 30.8%	**Game:** 36.4%
3-Pt. FG	**1st Half:** 4-11 36.4%	**2nd Half:** 2-7 28.6%	**Game:** 33.3%
FT	**1st Half:** 4-5 80.0%	**2nd Half:** 19-21 90.5%	**Game:** 88.5%

ULM (8-12, 3-6)	FG	3FG	FT	REB	F	TP	A	T	B	S	MIN
03 Turner, Rudy*	4-7	0-0	4-9	0-6-6	3	12	1	6	1	1	26
22 Gilbert, Lawrence*	4-12	4-9	2-2	0-10-10	2	14	0	4	0	1	29
00 Hooper, Tony*	2-7	1-5	2-2	0-2-2	4	7	4	4	0	2	32
02 Carr, Colby*	2-6	0-0	2-2	1-1-2	4	6	0	2	0	2	24
05 Forbes, Dynile*	4-9	3-7	3-4	0-4-4	0	14	0	3	0	0	34
10 Williams, Brandon	0-1	0-1	0-0	0-1-1	4	0	3	0	0	0	25
13 Sykes, Tommie	2-2	0-0	3-3	3-2-5	1	7	1	2	1	0	27
21 Nelson, Robert	0-1	0-1	0-0	0-0-0	2	0	0	0	0	0	1
45 Burt, Rory	0-0	0-0	0-0	1-0-1	0	0	0	1	0	0	2
Team				1-2-3							
Totals.....	18-45	8-23	16-22	6-28-34	20	60	9	22	2	6	200

FG	**1st Half:** 8-22 36.4%	**2nd Half:** 10-23 43.5%	**Game:** 40.0%
3-Pt. FG	**1st Half:** 2-9 22.2%	**2nd Half:** 6-14 42.9%	**Game:** 34.8%
FT	**1st Half:** 3-4 75.0%	**2nd Half:** 13-18 72.2%	**Game:** 72.7%

Score by Periods	1st	2nd	Total
Middle Tennessee	32	37	69
ULM	21	39	60

BOX SCORES

Game 21 — E.A. Diddle Arena (6,026)

MIDDLE TENNESSEE 84
WESTERN KENTUCKY 74

Jan. 23, 2010 - Bowling Green, Ky.

MT (11-10, 6-3)	FG	3FG	FT	REB	F	TP	A	T	B	S	MIN
24 Haddock, M.*	6-9	1-1	1-2	0-4-4	5	14	2	3	0	1	32
30 Sulton, J.T.*	0-3	0-0	0-0	1-1-2	3	0	0	1	0	0	19
31 Yates, Desmond*	8-12	3-3	9-10	0-4-4	3	28	0	1	0	0	30
04 O'Neil, Calvin*	4-6	1-1	2-3	0-3-3	2	11	5	0	0	0	37
15 Washington, J.*	4-11	2-5	8-8	0-4-4	3	18	4	2	0	2	38
05 Emanuel, Rod	0-2	0-1	0-0	0-0-0	1	0	0	0	0	0	7
32 Ottley, Trevor	2-2	0-0	1-2	0-4-4	4	5	0	0	2	0	10
34 Gallman, James	2-3	2-2	2-2	0-1-1	3	8	3	1	0	0	27
Totals.....	26-48	9-13	23-27	1-21-22	24	84	14	8	2	3	200

FG **1st Half:** 12-25 48.0% **2nd Half:** 14-23 60.9% **Game:** 54.2%
3-Pt. FG **1st Half:** 6-9 66.7% **2nd Half:** 3-4 75.0% **Game:** 69.2%
FT **1st Half:** 3-4 75.0% **2nd Half:** 20-23 87.0% **Game:** 85.2%

WKU (11-8, 4-4)	FG	3FG	FT	REB	F	TP	A	T	B	S	MIN
10 Dickerson, Caden*	1-7	0-4	0-0	0-0-0	3	2	2	0	0	2	32
30 Pettigrew, S.*	8-15	1-3	5-8	6-3-9	4	22	0	0	1	0	37
40 Evans, Jeremy*	5-7	0-0	0-0	3-6-9	3	10	0	2	2	0	31
04 Slaughter, AJ*	5-16	2-9	8-12	0-6-6	2	20	4	1	0	0	40-
14 Crook, Jamal*	2-3	0-0	0-0	0-1-1	1	4	1	1	0	0	20
05 Dixon, Cliff	4-6	0-0	4-5	2-3-5	1	12	0	2	0	0	14
12 Swing, Jordan	0-1	0-0	1-2	1-0-1	0	1	0	0	1	0	1
13 Tipping, Jameson	0-0	0-0	0-0	0-0-0	0	0	0	0	0	0	2
45 Milosevic, Nemanja	0-1	0-0	0-0	0-0-0	0	0	0	0	0	0	2
55 Sally, Anthony	0-1	0-1	3-4	0-3-3	2	3	3	3	0	0	21
TEAM				1-0 -1							
Totals.....	25-57	3-17	21-31	13-22-35	16	74	10	9	4	2	200

FG **1st Half:** 12-29 41.4% **2nd Half:** 13-28 46.4% **Game:** 43.9%
3-Pt. FG **1st Half:** 2-7 28.6% **2nd Half:** 1-10 10.0% **Game:** 17.6%
FT **1st Half:** 4-9 44.4% **2nd Half:** 17-22 77.3% **Game:** 67.7%

Score by Periods	1st	2nd	Total
Middle Tennessee	33	51	84
Western Kentucky	30	44	74

Game 22 — Murphy Center (3,628)

NEW ORLEANS 46
MIDDLE TENNESSEE 66

Jan. 28, 2010 - Murfreesboro, Tenn.

UNO (7-14, 2-8)	FG	3FG	FT	REB	F	TP	A	T	B	S	MIN
00 Blair, Carl*	0-3	0-1	0-0	0-1-1	1	0	2	6	0	0	23
04 Mpondo, Johann*	2-6	0-0	0-0	2-1-3	0	4	0	2	1	0	22
14 Carmouche, C.*	4-10	0-2	4-7	0-3-3	0	12	1	2	0	3	38
15 McDonald, Devin*	2-6	1-3	0-0	0-2-2	1	5	3	2	0	2	39
45 Hart, Ejike*	2-6	0-0	0-0	1-7-8	3	4	0	3	0	0	28
05 Damachoua, D.	0-0	0-0	0-0	0-0-0	1	0	0	2	0	0	6
13 Tyrna, Jaroslav	3-5	3-5	4-4	0-2-2	3	13	0	5	0	0	26
22 Diggs, Quincy	2-3	0-0	4-6	4-1-5	2	8	0	1	0	0	15
55 Lewis, J.L.	0-2	0-2	0-0	0-0-0	1	0	0	1	0	0	3
TEAM				2-3-5							
Totals.....	15-41	4-13	12-17	9-20-29	12	46	6	24	1	5	200

FG **1st Half:** 10-25 40.0% **2nd Half:** 5-16 31.3% **Game:** 36.6%
3-Pt. FG **1st Half:** 2-6 33.3% **2nd Half:** 2-7 28.6% **Game:** 30.8%
FT **1st Half:** 2-3 66.7% **2nd Half:** 10-14 71.4% **Game:** 70.6%

MT (12-10, 7-3)	FG	3FG	FT	REB	F	TP	A	T	B	S	MIN
04 O'Neil, Calvin*	4-7	0-0	0-0	1-1-2	3	8	1	1	1	0	22
15 Washington, J.*	4-8	3-5	0-0	0-0-0	1	11	4	2	0	0	34
24 Haddock, M.*	6-11	0-2	2-2	2-6-8	5	14	1	4	0	1	29
30 Sulton, J.T.*	1-3	0-0	0-0	1-1-2	1	2	1	3	1	0	15
31 Yates, Desmond*	2-10	1-4	0-0	1-6-7	2	5	1	0	0	0	30
05 Emanuel, Rod	6-7	0-0	2-3	1-2-3	2	14	1	1	0	4	22
10 Williams, Demario	0-1	0-0	0-0	0-1-1	0	0	0	0	0	1	2
22 Little, John David	0-0	0-0	0-0	0-0-0	0	0	0	0	0	0	2
23 Murray, David	2-4	0-1	0-0	1-0-1	1	4	0	1	0	0	7
32 Ottley, Trevor	0-0	0-0	0-0	0-0-0	1	0	0	0	0	4	8
33 Joines, Matt	0-0	0-0	0-0	0-0-0	0	0	0	0	0	0	1
34 Gallman, James	2-4	1-2	3-3	0-2-2	4	8	1	1	0	1	26
50 Jones, Josh	0-0	0-0	0-0	0-0-0	0	0	0	0	0	0	2
TEAM				1-1-2							
Totals.....	27-55	5-14	7-8	8-20-28	20	66	10	13	2	11	200

FG **1st Half:** 14-29 48.3% **2nd Half:** 13-26 50.0% **Game:** 49.1%
3-Pt. FG **1st Half:** 1-6 16.7% **2nd Half:** 4-8 50.0% **Game:** 35.7%
FT **1st Half:** 3-3 100% **2nd Half:** 4-5 80.0% **Game:** 87.5%

Score by Periods	1st	2nd	Total
Univ. of New Orleans	24	22	46
Middle Tennessee	32	34	66

Game 23 — Murphy Center (3,012)

NORTH TEXAS 64
MIDDLE TENNESSEE 69

Jan. 30, 2010 - Murfreesboro, Tenn.

UNT (13-8, 6-5)	FG	3FG	FT	REB	F	TP	A	T	B	S	MIN
04 Odufuwa, George*	4-7	0-0	3-7	1-12-13	4	11	2	1	1	0	37
10 White, Josh*	2-9	1-3	8-9	0-3-3	1	13	3	3	0	2	37
14 Thompson, Tristan*	5-12	2-5	5-6	1-2-3	4	17	0	2	1	1	38
21 Shorter, Shannon*	2-8	1-1	1-2	1-0-1	2	6	0	1	1	0	22
25 Tramiel, Eric*	0-2	0-1	2-2	0-3-3	5	2	0	2	1	0	17
03 Williams, Alzee	0-0	0-0	0-0	0-1-1	0	0	0	0	0	0	3
20 Mangrum, Collin	1-2	1-2	0-0	0-2-2	4	3	0	2	0	2	25
30 Holmen, Jacob	2-6	0-1	0-0	1-3-4	2	4	2	3	1	0	13
42 Spencer, Cameron	2-2	0-0	4-4	1-2-3	1	8	1	0	1	0	8
TEAM				2-0 -2							
Totals.....	18-48	5-13	23-30	7-28-35	23	64	8	14	6	5	200

FG **1st Half:** 7-22 31.8% **2nd Half:** 11-26 42.3% **Game:** 37.5%
3-Pt. FG **1st Half:** 1-4 25.0% **2nd Half:** 4-9 44.4% **Game:** 38.5%
FT **1st Half:** 16-20 80.0% **2nd Half:** 7-10 70.0% **Game:** 76.7%

MT (13-10, 8-3)	FG	3FG	FT	REB	F	TP	A	T	B	S	MIN
04 O'Neil, Calvin*	5-9	0-0	3-6	0-4-4	2	13	3	1	1	2	35
15 Washington, .*	1-2	0-0	1-2	0-1-1	2	3	1	2	0	0	27
24 Haddock, M.*	4-13	0-0	7-8	1-7-8	3	15	1	0	1	0	37
30 Sulton, J.T.*	0-1	0-0	2-2	2-2-4	4	2	0	1	0	2	17
31 Yates, Desmond*	4-10	1-2	3-3	0-1-1	4	12	1	1	1	1	26
05 Emanuel, Rod	6-8	0-0	0-1	0-3-3	3	12	1	2	0	3	23
23 Murray, David	2-3	0-0	3-4	0-1-1	0	7	0	0	0	2	7
32 Ottley, Trevor	1-2	0-0	0-1	2-3-5	3	2	0	1	3	1	13
34 Gallman, James	1-4	1-4	0-0	0-0-0	3	3	1	2	0	0	15
TEAM				2-4-6							
Totals.....	24-52	2-6	19-27	7-26-33	24	69	8	10	6	11	200

FG **1st Half:** 12-26 46.2% **2nd Half:** 12-26 46.2% **Game:** 46.2%
3-Pt. FG **1st Half:** 2-4 50.0% **2nd Half:** 0-2 0.0% **Game:** 33.3%
FT **1st Half:** 9-13 69.2% **2nd Half:** 10-14 71.4% **Game:** 70.4%

Score by Periods	1st	2nd	Total
North Texas	31	33	64
Middle Tennessee	35	34	69

Game 24 — Murphy Center (3,305)

TROY 70
MIDDLE TENNESSEE 67

Feb. 4, 2010 - Murfreesboro, Tenn.

Troy (13-10, 8-4)	FG	3FG	FT	REB	F	TP	A	T	B	S	MIN
14 Hazzard, Brandon*	7-16	5-10	2-2	2-1-3	1	21	0	2	0	2	36
20 Jones, Antywan*	3-7	0-1	1-4	0-5-5	2	7	3	2	0	1	25
24 Vogler, Michael*	5-9	0-2	6-6	0-1-1	3	16	5	4	0	0	38
33 Delk, Richard*	3-5	1-3	0-1	0-7-7	3	7	0	0	0	0	32
35 Coleman, Yamene*	5-7	0-0	2-2	2-2-4	4	12	0	0	0	1	22
02 Taylor, Vernon	2-8	1-5	0-0	1-4-5	2	5	1	1	0	0	24
03 Patsatsia, Levan	0-0	0-0	0-0	0-1-1	0	0	0	0	0	1	5
21 Toombs, Bernard	1-3	0-0	0-2	2-2-4	2	2	1	0	0	0	18
TEAM				1-0 -1				1			
Totals.....	26-55	7-21	11-17	8-23-31	17	70	10	10	0	5	200

FG **1st Half:** 14-30 46.7% **2nd Half:** 12-25 48.0% **Game:** 47.3%
3-Pt. FG **1st Half:** 2-7 28.6% **2nd Half:** 5-14 35.7% **Game:** 33.3%
FT **1st Half:** 9-12 75.0% **2nd Half:** 2-5 40.0% **Game:** 64.7%

MT (13-11, 8-4)	FG	3FG	FT	REB	F	TP	A	T	B	S	MIN
04 O'Neil, Calvin*	3-6	0-0	1-2	1-2-3	1	7	2	2	0	1	37
15 Washington, J.*	4-9	2-7	5-6	2-3-5	3	15	4	4	0	1	38
24 Haddock, M.*	3-11	2-3	2-2	1-3-4	3	10	0	1	1	2	30
30 Sulton, J.T.*	2-3	0-0	1-4	2-9-11	1	5	0	1	1	0	20
31 Yates, Desmond*	4-7	0-1	0-0	1-1-2	3	8	0	1	0	0	20
05 Emanuel, Rod	0-0	0-0	0-0	0-1-1	1	0	1	0	0	0	11
32 Ottley, Trevor	3-5	0-0	2-3	1-5-6	5	8	0	0	1	0	15
34 Gallman, James	5-11	3-8	1-2	0-0-0	1	14	1	0	0	0	29
TEAM				1-0-1				1			
Totals.....	24-52	7-19	12-19	9-24-33	18	67	8	10	3	4	200

FG **1st Half:** 11-26 42.3% **2nd Half:** 13-26 50.0% **Game:** 46.2%
3-Pt. FG **1st Half:** 3-7 42.9% **2nd Half:** 4-12 33.3% **Game:** 36.8%
FT **1st Half:** 7-9 77.8% **2nd Half:** 5-10 50.0% **Game:** 63.2%

Score by Periods	1st	2nd	Total
TROY	39	31	70
Middle Tennessee	32	35	67

BOX SCORES

Game 25 — Mitchell Center (3,186)

MIDDLE TENNESSEE 80
SOUTH ALABAMA 68

Feb. 6, 2010 - Mobile, Ala.

MT (14-11, 9-4)	FG	3FG	FT	REB	F	TP	A	T	B	S	MIN
24 Haddock, M.*	6-11	1-1	0-0	1-1-2	2	13	1	3	0	0	27
30 Sulton, J.T.*	1-2	0-0	3-4	0-3-3	2	5	0	0	1	0	12
31 Yates, Desmond*	6-9	2-3	2-2	1-3-4	3	16	0	1	1	0	28
04 O'Neil, Calvin*	2-5	0-1	5-6	0-0-0	1	9	3	1	0	3	32
15 Washington, J.*	4-11	4-9	6-6	1-3-4	2	18	4	1	0	1	40
05 Emanuel, Rod*	0-2	0-0	0-0	0-2-2	3	0	3	0	0	0	10
23 Murray, David*	0-0	0-0	0-0	0-0-0	1	0	0	0	0	0	2
32 Ottley, Trevor*	0-2	0-0	8-10	0-6-6	1	8	0	0	2	1	21
34 Gallman, James*	4-7	1-2	2-2	0-0-0	2	11	0	1	0	0	28
TEAM				3-1-4							
Totals.....	23-49	8-16	26-30	6-19-25	17	80	11	7	4	5	200

FG	**1st Half:** 9-23 39.1%	**2nd Half:** 14-26 53.8%	**Game:** 46.9%
3-Pt. FG	**1st Half:** 3-6 50.0%	**2nd Half:** 5-10 50.0%	**Game:** 50.0%
FT	**1st Half:** 13-14 92.9%	**2nd Half:** 13-16 81.3%	**Game:** 86.7%

USA (13-12, 5-8)	FG	3FG	FT	REB	F	TP	A	T	B	S	MIN
01 Brock, Martino*	5-12	2-4	0-0	1-3-4	2	12	5	5	0	0	36
32 Carter, Javier*	2-5	0-0	0-0	2-4-6	2	4	1	0	1	0	18
03 Sherrer, Bryan*	5-7	2-4	2-2	0-1-1	3	14	3	3	0	0	32
22 Redus, Gary*	4-11	3-9	2-2	2-3-5	4	13	1	1	1	1	33
33 Williams, Tim*	6-13	2-6	2-3	3-3-6	1	16	3	2	1	0	39
02 Tabet, Charles	3-6	0-0	1-2	4-3-7	5	7	0	0	0	0	16
05 Cooks, Allyn	0-2	0-1	1-2	0-1-1	1	1	3	2	0	0	16
11 Tabet, Philip	0-0	0-0	0-0	0-2-2	2	0	0	1	0	0	6
12 Phillips, Rob	0-0	0-0	0-0	0-0-0	0	0	0	0	0	0	1
24 Hersey, DeAndre	0-0	0-0	1-2	0-0-0	0	1	0	1	0	0	3
TEAM				1-2-3							
Totals.....	25-56	9-24	9-13	13-22-35	20	68	16	15	3	1	200

FG	**1st Half:** 13-27 48.1%	**2nd Half:** 12-29 41.4%	**Game:** 44.6%
3-Pt. FG	**1st Half:** 5-9 55.6%	**2nd Half:** 4-15 26.7%	**Game:** 37.5%
FT	**1st Half:** 2-4 50.0%	**2nd Half:** 7-9 77.8%	**Game:** 69.2%

Score by Periods	1st	2nd	Total
Middle Tennessee	34	46	80
South Alabama	33	35	68

Game 26 — Murphy Center (2,930)

DENVER 50
MIDDLE TENNESSEE 57

Feb. 11, 2010 - Murfreesboro, Tenn.

DU (14-10, 7-6)	FG	3FG	FT	REB	F	TP	A	T	B	S	MIN
05 Stafford,Brian*	4-10	2-6	0-0	1-4-5	4	10	2	2	0	0	38
11 Lewis,Kyle*	0-2	0-1	0-0	0-1-1	2	0	0	2	0	0	25
12 Coughlin,Justin*	2-3	0-0	1-2	0-1-1	2	5	2	1	0	0	22
24 Rohnert,Nate*	5-13	0-3	3-5	0-5-5	1	13	1	2	0	2	34
32 Hallam,Chase*	5-10	1-4	1-1	1-6-7	2	12	0	0	1	1	36
10 Lewis,Rob	1-2	1-2	2-2	0-3-3	1	5	2	0	0	1	22
15 Hallam,Travis	2-2	1-1	0-0	0-0-0	4	5	0	1	0	0	11
23 Chen,Sabatino	0-0	0-0	0-0	0-0-0	0	0	0	0	0	0	0+
33 Hooper,Andrew	0-3	0-3	0-0	0-1-1	2	0	0	3	1	0	12
TEAM				2-1-3							
Totals.....	19-45	5-20	7-10	4-22-26	18	50	7	11	2	4	200

FG	**1st Half:** 11-22 50.0%	**2nd Half:** 8-23 34.8%	**Game:** 42.2%
3-Pt. FG	**1st Half:** 3-10 30.0%	**2nd Half:** 2-10 20.0%	**Game:** 25.0%
FT	**1st Half:** 0-0 0.0%	**2nd Half:** 7-10 70.0%	**Game:** 70.0%

MT (15-11, 10-4)	FG	3FG	FT	REB	F	TP	A	T	B	S	MIN
04 O'Neil, Calvin*	2-7	0-0	5-5	0-5-5	4	9	0	1	0	0	36
15 Washington, J. *	3-5	2-2	0-0	0-3-3	1	8	1	2	0	1	40
24 Haddock, M. *	8-15	1-2	5-5	2-4-6	1	22	2	2	0	0	31
30 Sulton, J.T. *	1-2	0-0	0-0	1-1-2	2	2	0	0	0	1	9
31 Yates, Desmond *	2-5	0-1	2-3	2-5-7	0	6	0	2	0	0	34
05 Emanuel, Rod	1-3	0-0	0-0	0-2-2	1	2	0	0	1	0	14
23 Murray, David	0-0	0-0	0-0	0-1-1	0	0	0	0	0	0	0
32 Ottley, Trevor	1-4	0-0	0-0	1-2-3	4	2	0	2	3	1	12
34 Gallman, James	1-5	1-3	3-6	1-0-1	3	6	1	1	0	0	24
TEAM				0-2-2							
Totals.....	19-46	4-8	15-19	7-25-32	16	57	4	10	4	3	200

FG	**1st Half:** 8-26 30.8%	**2nd Half:** 11-20 55.0%	**Game:** 41.3%
3-Pt. FG	**1st Half:** 0-3 0.0%	**2nd Half:** 4-5 80.0%	**Game:** 50.0%
FT	**1st Half:** 5-8 62.5%	**2nd Half:** 10-11 90.9%	**Game:** 78.9%

Score by Periods	1st	2nd	Total
Denver	25	25	50
Middle Tennessee	21	36	57

Game 27 — Murphy Center (2,864)

HOUSTON BAPTIST 79
MIDDLE TENNESSEE 109

Feb. 13, 2010 - Murfreesboro, Tenn.

HBU (6-18)	FG	3FG	FT	REB	F	TP	A	T	B	S	MIN
05 DIXON,Miles*	5-6	3-4	2-2	0-1-1	4	15	2	4	0	1	28
12 MOSS,Michael*	0-3	0-2	1-2	0-1-1	3	1	4	2	0	0	31
20 PREADOM,W.*	1-6	0-1	8-9	1-5-6	1	10	2	3	0	2	34
31 GONZALEZ,Andrew*	6-9	2-4	5-5	1-4-5	2	19	0	3	0	0	28
45 FLAHERTY,Mario*	5-8	0-0	1-3	2-6-8	2	11	2	7	1	0	20
03 DANIELS,Ben	0-1	0-1	0-0	1-0-1	0	0	1	1	0	0	6
04 BOSWELL,Remy	1-1	0-0	2-2	0-3-3	1	4	0	3	0	0	12
11 ROBERTSON,Jamal	2-3	1-2	0-0	0-0-0	1	5	0	3	0	0	8
13 HINNENKAMP,Fred	2-4	0-1	2-3	0-2-2	1	6	2	1	0	1	15
15 ECHOLS,Shawn	3-3	0-0	0-0	0-0-0	2	6	0	2	0	1	11
44 LEWIS,Damian	0-2	0-0	2-2	2-2-4	4	2	0	1	1	0	7
TEAM				0-1-1							
Totals.....	25-46	6-15	23-28	7-25-32	21	79	13	30	2	5	200

FG	**1st Half:** 12-18 66.7%	**2nd Half:** 13-28 46.4%	**Game:** 54.3%
3-Pt. FG	**1st Half:** 5-9 55.6%	**2nd Half:** 1-6 16.7%	**Game:** 40.0%
FT	**1st Half:** 10-11 90.9%	**2nd Half:** 13-17 76.5%	**Game:** 82.1%

MT (16-11)	FG	3FG	FT	REB	F	TP	A	T	B	S	MIN
04 O'Neil, Calvin*	2-3	0-0	0-0	3-2-5	3	4	4	0	1	0	26
15 Washington, J.*	10-17	10-17	4-4	0-1-1	0	34	8	1	0	1	36
24 Haddock, M.*	2-5	0-2	0-0	1-2-3	5	4	3	2	0	2	22
30 Sulton, J.T.*	5-8	0-0	2-3	2-1-3	4	12	0	2	0	0	15
31 Yates, Desmond*	9-14	0-2	2-2	5-1-6	2	20	0	2	0	5	32
05 Emanuel, Rod	4-6	0-0	0-2	0-1-1	3	8	5	0	0	2	18
10 Williams, Demario	2-2	1-1	0-0	0-4-4	0	5	2	0	0	1	3
22 Little, John David	0-1	0-1	1-2	0-0-0	0	1	1	2	0	1	2
23 Murray, David	1-5	0-1	0-0	0-2-2	0	2	1	0	0	0	8
32 Ottley, Trevor	1-2	0-0	0-1	0-0-0	5	2	1	0	0	1	11
33 Joines, Matt	1-1	1-1	0-0	0-0-0	0	3	1	0	0	0	1
34 Gallman, James	4-9	3-8	1-4	0-3-3	1	12	1	1	0	2	23
50 Jones, Josh	1-1	0-0	0-0	0-0-0	0	2	1	0	0	0	3
TEAM				0-1-1							
Totals.....	42-74	15-33	10-18	11-18-29	23	109	28	10	1	15	200

FG	**1st Half:** 22-37 59.5%	**2nd Half:** 20-37 54.1%	**Game:** 56.8%
3-Pt. FG	**1st Half:** 4-11 36.4%	**2nd Half:** 11-22 50.0%	**Game:** 45.5%
FT	**1st Half:** 7-11 63.6%	**2nd Half:** 3-7 42.9%	**Game:** 55.6%

Score by Periods	1st	2nd	Total
Houston Baptist	39	40	79
Middle Tennessee	55	54	109

Game 28 — Trojan Arena (2,071)

MIDDLE TENNESSEE 62
TROY 66

Feb. 18, 2010 - Troy, Ala.

MT (16-12, 10-5)	FG	3FG	FT	REB	F	TP	A	T	B	S	MIN
24 Haddock, M.*	4-10	2-5	0-0	0-1-1	4	10	1	5	0	0	29
30 Sulton, J.T.*	0-1	0-0	0-0	0-4-4	0	0	0	2	0	0	10
31 Yates, Desmond*	4-7	1-2	1-2	0-5-5	4	10	0	0	0	0	32
04 O'Neil, Calvin*	6-8	1-1	5-6	2-5-7	1	18	0	3	0	1	37
15 Washington, J.*	5-15	1-7	4-4	0-2-2	5	15	4	1	0	2	39
05 Emanuel, Rod	0-0	0-0	1-2	0-0-0	1	1	0	2	0	1	9
10 Williams, Demario	0-2	0-0	0-0	2-1-3	0	0	0	0	0	0	4
23 Murray, David	0-1	0-0	0-0	0-1-1	0	0	0	0	0	0	2
32 Ottley, Trevor	2-5	0-0	0-1	1-11-12	3	4	0	2	1	2	23
34 Gallman, James	2-8	0-2	0-0	1-0-1	3	4	2	0	0	0	15
TEAM				2-1-3							
Totals.....	23-57	5-17	11-15	8-31-39	21	62	7	15	1	6	200

FG	**1st Half:** 9-28 32.1%	**2nd Half:** 14-29 48.3%	**Game:** 40.4%
3-Pt. FG	**1st Half:** 2-9 22.2%	**2nd Half:** 3-8 37.5%	**Game:** 29.4%
FT	**1st Half:** 8-10 80.0%	**2nd Half:** 3-5 60.0%	**Game:** 73.3%

TROY (15-11, 10-5)	FG	3FG	FT	REB	F	TP	A	T	B	S	MIN
20 Jones, Antywan*	4-8	1-4	1-4	0-3-3	1	10	0	6	0	0	31
35 Coleman, Yamene*	3-6	0-0	3-4	0-5-5	4	9	0	0	1	1	20
14 Hazzard, Brandon*	0-6	0-1	6-8	0-2-2	3	6	0	0	0	1	35
24 Vogler, Michael*	4-6	0-0	3-5	0-4-4	3	11	5	1	0	1	37
33 Delk, Richard*	5-11	1-5	4-4	3-6-9	0	15	2	0	1	0	36
02 Taylor, Vernon	2-7	0-2	0-0	0-3-3	0	4	0	1	1	1	13
03 Patsatsia, Levan	0-1	0-0	1-2	1-0-1	0	1	1	1	0	2	8
21 Toombs, Bernard	4-5	0-0	2-3	1-4-5	3	10	0	0	2	0	20
TEAM				0-1-1							
Totals.....	22-50	2-12	20-30	5-28-33	14	66	8	9	5	6	200

FG	**1st Half:** 11-29 37.9%%	**2nd Half:** 11-21 52.4%	**Game:** 44.0%
3-Pt. FG	**1st Half:** 1-5 20.0%	**2nd Half:** 1-7 14.3%	**Game:** 16.7%
FT	**1st Half:** 6-11 54.5%	**2nd Half:** 14-19 73.7%	**Game:** 66.7%

Score by Periods	1st	2nd	Total
Middle Tennessee	28	34	62
Troy	29	37	66

BOX SCORES

Game 29 ***Murphy Center (4,320)***

SOUTH ALABAMA 54

MIDDLE TENNESSEE 81

Feb. 20, 2010 - Murfreesboro, Tenn.

USA (15-14, 7-10)	FG	3FG	FT	REB	F	TP	A	T	B	S	MIN
01 Brock, Martino*	3-6	1-1	7-8	3-2-5	1	14	1	7	1	2	36
05 Cooks, Allyn*	2-7	0-3	0-0	0-2-2	3	4	3	1	0	0	36
22 Redus, Gary*	0-7	0-2	2-2	1-1-2	3	2	1	1	1	1	29
32 Carter, Javier*	4-8	0-0	4-6	0-7-7	4	12	0	0	2	0	28
33 Williams, Tim*	6-13	0-3	5-6	2-2-4	2	17	1	1	1	1	30
02 Tabet, Charles	0-0	0-0	0-2	1-0-1	2	0	0	0	0	0	5
11 Tabet, Philip	0-0	0-0	0-0	0-0-0	1	0	0	0	0	0	3
12 Phillips, Rob	0-3	0-1	0-0	1-0-1	1	0	0	0	0	0	11
24 Hersey, DeAndre	1-3	0-0	1-1	0-0-0	2	3	0	1	0	0	18
31 Guerrier, Jayson	1-2	0-1	0-2	0-1-1	0	2	0	0	0	0	4
TEAM				2-2-4							
Totals.....	17-49	1-11	19-27	10-17-27	19	54	6	11	5	4	200

FG **1st Half:** 8-23 34.8% **2nd Half:** 9-26 34.6% **Game:** 34.7%
3-Pt. FG **1st Half:** 1-7 14.3% **2nd Half:** 0-4 0.0% **Game:** 9.1%
FT **1st Half:** 9-12 75.0% **2nd Half:** 10-15 66.7% **Game:** 70.4%

MT (17-12, 11-5)	FG	3FG	FT	REB	F	TP	A	T	B	S	MIN
04 O'Neil, Calvin*	7-9	0-0	1-1	0-2-2	2	15	2	1	1	0	29
15 Washington, J.*	1-4	1-2	2-2	1-5-6	2	5	7	1	0	0	28
24 Haddock, M.*	6-10	0-2	2-2	3-4-7	2	14	0	0	0	1	34
31 Yates, Desmond*	2-4	1-2	0-1	0-2-2	3	5	0	1	0	0	15
50 Jones, Josh*	0-2	0-0	0-2	0-1-1	0	0	0	0	1	0	6
05 Emanuel, Rod	3-6	2-3	4-4	0-5-5	3	12	0	2	0	3	20
10 Williams, Demario	1-1	0-0	0-0	1-1-2	0	2	0	0	0	0	3
22 Little, John David	1-1	1-1	0-0	0-0-0	0	3	0	0	0	0	3
23 Murray, David	0-2	0-0	0-0	1-1-2	0	0	1	0	0	0	4
30 Sulton, J.T.	3-3	0-0	2-2	0-1-1	3	8	0	1	0	0	19
32 Ottley, Trevor	1-4	0-0	5-6	3-4-7	4	7	1	4	1	1	12
33 Joines, Matt	0-1	0-0	0-0	0-0-0	0	0	0	0	0	0	2
34 Gallman, James	3-7	3-6	1-2	0-0-0	1	10	1	1	0	0	25
TEAM				3-1-4							
Totals.....	28-54	8-16	17-22	12-27-39	20	81	12	11	3	5	200

FG **1st Half:** 13-26 50.0% **2nd Half:** 15-28 53.6% **Game:** 51.9%
3-Pt. FG **1st Half:** 4-9 44.4% **2nd Half:** 4-7 57.1% **Game:** 50.0%
FT **1st Half:** 7-9 77.8% **2nd Half:** 10-13 76.9% **Game:** 77.3%

Score by Periods	1st	2nd	Total
South Alabama	26	28	54
Middle Tennessee	37	44	81

INDIVIDUAL PLAYER HIGHS

#4 CALVIN O'NEIL

	Season	Career
Points	18, at Troy (02/18/10)	21, at Troy (02/28/07)
Field Goals	7, vs. South Alabama (02/20/10)	7, vs. South Alabama (02/20/10)
3-Pt Field Goals	1, 3x, last at Troy (02/18/10)	2, 3X (last 01/29/09)
Free Throws	8, at ULM (01/21/10)	8, at Troy (02/28/07)
Rebounds	9, vs. Florida Atlantic (1/16/10)	9, 2x, last vs. FAU (1/16/10)
Assists	5, 2x, last at WKU (1/23/10)	6, 2X (last 02/22/07)
Steals	3, 2x, last at S. Alabama (2/6/10)	3, 7X (last 2/6/10)
Blocked Shots	1, 4x, last 7, vs. South Alabama (02/20/10)	1, 14X (last 2/20/10)
Minutes	37, 4x, last at Troy (02/18/10)	40, at New Orleans (01/13/07)

#5 Rod Emanuel

	Season	Career
Points	20, 2x, last at Arkansas St. (1/7/10)	Same
Field Goals	8, at Arkansas State (1/7/10)	Same
3-Pt Field Goals	3, at UAB (12/2/09)	Same
Free Throws	4, 3x, last vs. South Alabama (02/20/10)	Same
Rebounds	7, 2x, last vs. SIUE (12/15/09)	Same
Assists	5, vs. Houston Baptist (2/13/10)	Same
Steals	4, vs. New Orleans (1/28/10)	Same
Blocked Shots	1, 5x, last vs. Denver (2/11/10)	Same
Minutes	39, at Arkansas State (1/7/10)	Same

#10 DEMARIO WILLIAMS

	Season	Career
Points	5, 3x, last vs. Houston Baptist (2/13/10)	12, at Troy (02/12/09)
Field Goals	2, 2x, last vs. Houston Baptist (2/13/10)	4, at Troy (02/12/09)
3-Pt Field Goals	1, 2x, last vs. Houston Baptist (2/13/10)	1, 6X (last 2/13/10)
Free Throws	3, vs. Lamar (11/19/09)	4, vs. North Texas (02/14/09)
Rebounds	4, 2x, last vs. Houston Baptist (2/13/10)	4, 2x, last vs. Houston Baptist (2/13/10)
Assists	2, 2x, vs. Houston Baptist (2/13/10)	5, vs. Trevecca (11/14/08)
Steals	2, vs. Lamar (11/19/09)	4, vs. SIU-Edwardsville (12/07/08)
Blocked Shots	1, vs. Lamar (11/19/09)	1, vs. North Texas (02/14/09)
Minutes	18, at Ohio (11/15/09)	25, at Troy (02/12/09)

#15 James Washington

	Season	Career
Points	34, vs. Houston Baptist (2/13/10)	Same
Field Goals	10, vs. Houston Baptist (2/13/10)	Same
3-Pt Field Goals	10, vs. Houston Baptist (2/13/10)	Same
Free Throws	11, vs. Lamar (11/19/09)	Same
Rebounds	6, 2x, last 7, vs. South Alabama (02/20/10)	Same
Assists	11, vs. Cumberland (11/23/09)	Same
Steals	5, vs. Cumberland (11/23/09)	Same
Blocked Shots	1, at UALR (1/9/10)	Same
Minutes	40, 4x, last vs. Denver (2/11/10)	Same

#22 John David Little

	Season	Career
Points	9, vs. SIU Edwardsville (12/15/09)	Same
Field Goals	3, vs. SIU Edwardsville (12/15/09)	Same
3-Pt Field Goals	1, 4x, last vs. South Alabama (02/20/10)	Same
Free Throws	2, vs. SIU Edwardsville (12/15/09)	Same
Rebounds	3, vs. Cumberland (11/23/09)	Same
Assists	1, 2x, last vs. Houston Baptist (2/13/10)	Same
Steals	1, vs. Houston Baptist (2/13/10)	Same
Blocked Shots	-	Same
Minutes	9, vs. Cumberland (11/23/09)	Same

#23 David Murray

	Season	Career
Points	7, vs. North Texas (01/30/10)	Same
Field Goals	2, 2x, last vs. North Texas (01/30/10)	Same
3-Pt Field Goals	-	Same
Free Throws	3, vs. North Texas (01/30/10)	Same
Rebounds	2, 2x, last vs. South Alabama (02/20/10)	Same
Assists	1, 2x, last vs. South Alabama (02/20/10)	Same
Steals	2, vs. North Texas (01/30/10)	Same
Blocked Shots	1, 2x, last vs. SIUE (12/15/09)	Same
Minutes	8, vs. Houston Baptist (2/13/10)	Same

#24 MONTARRIO HADDOCK

	Season	Career
Points	25, at Ohio (11/15/09)	26, vs. North Texas (3/8/09)
Field Goals	9, at Ohio (11/15/09)	Same
3-Pt Field Goals	3, at Ohio (11/15/09)	Same
Free Throws	13, vs. King College (11/13/09)	Same
Rebounds	11, vs. SIU Edwardsville (12/15/09)	12, 2X (last 02/12/09)
Assists	3, 5x, last vs. Houston Baptist (2/13/10)	5, at Denver (02/05/09)
Steals	2, 5x, last vs. Houston Baptist (2/13/10)	3, at Missouri St.(12/22/08)
Blocked Shots	1, 2x, last vs. Troy (2/4/10)	Same
Minutes	37, 2x, last vs. North Texas (01/30/10)	Same

#30 J.T. Sulton

	Season	Career
Points	14, 2x, last at Ohio (11/15/09)	Same
Field Goals	6, at Ohio (11/15/09)	Same
3-Pt Field Goals	-	Same
Free Throws	4, 3x, last at New Orleans (12/31/09)	Same
Rebounds	11, vs. Troy (2/4/10)	Same
Assists	1, 2x, last vs. CU (11/23/09)	Same
Steals	2, vs. Tennessee (12/11/09)	Same
Blocked Shots	1, 5x, last at S. Alabama (2/6/10)	Same
Minutes	28, at UALR (01/9/10)	Same

#31 DESMOND YATES

	Season	Career
Points	28, at Western Kentucky (1/23/10)	32, at Houston Baptist (02/07/09)
Field Goals	11, vs. Tennessee (12/11/09)	13, 2X (last 02/07/09)
3-Pt Field Goals	3, at Western Kentucky (1/23/10)	3, 3X (last (1/23/10)
Free Throws	9, at Western Kentucky (1/23/10)	15, at New Orleans (11/24/07)
Rebounds	8, vs. Howard (12/22/09)	13, vs. Troy (12/11/08)
Assists	3, at ULM (01/21/10)	4, at South Alabama (12/22/07)
Steals	5, vs. Houston Baptist (2/13/10)	5, vs. Houston Baptist (2/13/10)
Blocked Shots	1, 4x, last at S. Alabama (2/6/10)	3, at FIU (02/09/08)
Minutes	38, vs WKU (01/18/10)	45, at Arkansas State (02/04/08)

#32 Trevor Ottley

	Season	Career
Points	10, vs. Howard (12/22/09)	Same
Field Goals	4, 2x, last vs. Howard (12/22/09)	Same
3-Pt Field Goals	-	Same
Free Throws	8, at South Alabama (2/6/10)	Same
Rebounds	12, at Troy (02/18/10)	Same
Assists	2, 2x, last vs. Louisiana (1/2/10)	Same
Steals	4, vs. New Orleans (1/28/10)	Same
Blocked Shots	3, 4x, last vs. Denver (2/11/10))	Same
Minutes	27, vs. Louisiana (1/2/10)	Same

INDIVIDUAL PLAYER HIGHS

#33 Matt Joines

	Season	Career
Points	3, vs. Houston Baptist (2/13/10)	Same
Field Goals	1, vs. Houston Baptist (2/13/10)	Same
3-Pt Field Goals	1, vs. Houston Baptist (2/13/10)	Same
Free Throws	2, vs. SIU Edwardsville (12/15/09)	Same
Rebounds	1, vs. SIU Edwardsville (12/15/09)	Same
Assists	1, vs. Houston Baptist (2/13/10)	Same
Steals	-	Same
Blocked Shots	-	Same
Minutes	2, 2x, last vs. South Alabama (02/20/10)	Same

#34 James Gallman

	Season	Career
Points	19, vs. Cumberland (11/23/09)	Same
Field Goals	7, vs. Belmont (12/8/09)	Same
3-Pt Field Goals	4, 4x, last at UALR (01/9/10)	Same
Free Throws	5, vs. Cumberland (11/23/09)	Same
Rebounds	9, vs. FIU (01/14/10)	Same
Assists	5, at New Orleans (12/31/09)	Same
Steals	2, 2x, last vs. Houston Baptist (2/13/10)	Same
Blocked Shots	-	Same
Minutes	30, at North Carolina A&T(11/23/09)	Same

#44 KC ANUNA

	Season	Career
Points	2, vs. King College (11/13/09)	2, 3X (last 11/13/09)
Field Goals	1, vs. King College (11/13/09)	1, twice, vs. ULM (01/31/09)
3-Pt Field Goals	-	Same
Free Throws	-	2, vs. SIU-Edwardsville (12/07/08)
Rebounds	-	2, vs. SIU-Edwardsville (12/07/08)
Assists	-	Same
Steals	-	Same
Blocked Shots	-	Same
Minutes	1, 2x, last vs. CU (11/23/09)	2, vs. ULM (01/31/09)

#45 THERYN HUDSON

	Season	Career
Points	13, vs. Cumberland (11/23/09)	19, vs. ULM (03/05/08)
Field Goals	6, 2x, last at UAB (12/2/09)	8, vs. Belmont (12/12/07)
3-Pt Field Goals	-	Same
Free Throws	2, at Marshall (11/17/09)	5, 2X (last 3/5/08)
Rebounds	5, 3x, last vs. Lamar (11/19/09)	13, at WKU (01/02/08)
Assists	1, vs. Lamar (11/19/09)	2, 5X (last 11/23/07)
Steals	1, 2x, at NC A&T(11/23/09)	3, vs. Arkansas State (1/17/07)
Blocked Shots	2, 3x, last vs. FAU (1/16/10)	4, vs. UALR (02/07/08)
Minutes	24, at UAB (12/2/09)	35, vs. UALR (02/07/08)

#50 JOSH JONES

	Season	Career
Points	6, vs. Belmont (12/8/09)	6, vs. Belmont (12/8/09)
Field Goals	3, vs. Belmont (12/8/09)	3, vs. Belmont (12/8/09)
3-Pt Field Goals	-	-
Free Throws	-	1, at New Orleans (01/24/09
Rebounds	2, 2x, last vs. Belmont (12/8/09)	3, 2X (11/16/08)
Assists	1, 2x, last vs. Houston Baptist (2/13/10)	1,3x, last (2/13/10)
Steals	-	1, 2X (last 12/11/08)
Blocked Shots	1, 2x, last vs. South Alabama (02/20/10)	1, 3x, last vs. S. Alabama (02/20/10)
Minutes	6, vs. South Alabama (02/20/10)	10, 2X (last 02/21/09)

HEAD COACH KERMIT DAVIS

Kermit Davis File

In seven seasons at Middle Tennessee, Kermit Davis has established himself as one of the most successful men's basketball coaches in program history, and he's done so while rebuilding a program that had fallen on hard times. Prior to Davis' hiring in April 2002, Middle Tennessee had endured losing seasons in three of the four previous years and was one season removed from a 5-22 campaign, the worst in school history. The Blue Raiders registered four straight winning seasons under Davis to start his Blue Raider coaching career, making him only one of two of the 19 Middle Tennessee men's basketball coaches to start his Blue Raider career with four straight winning campaigns. The other was Bruce Stewart. The Blue Raiders' game against Indiana State (11/30/06) was Davis' 125th at Middle Tennessee. Davis' record after 125 games at Middle Tennessee was 71-54, making him the second-winningest coach in program history after 125 games. Davis is third on the all-time Middle Tennessee wins list with 131.

ACCOMPLISHMENTS

- 1989 Big Sky Regular Season/Tourney Champs/NCAA Regional appearance
- 1989 Big Sky Coach of the Year
- 1990 Big Sky Regular Season/Tourney Champs/NCAA Regional appearance
- 1990 Big Sky Coach of the Year
- 1994 No. 4 final ranking at Chipola
- 2000 SEC Championship/Sweet 16
- 2003 Sun Belt Coach of the Year
- 2008 College Insiders.com Sun Belt Coach of Year

COACHING STOPS

●1983-84	Mississippi State
●1985-86	Southwest Mississippi CC
●1987-90	Idaho
●1991	Texas A&M
●1992-94	Chipola JC
●1995-96	Utah State
●1997	Idaho
●1998-02	LSU
●2003-present	Middle Tennessee

NOTEWORTHY

- Youngest junior college coach in the country at Southwest JC at age 24
- Youngest Division I head coach in the nation at Idaho at age 28
- Tabbed Coach of the Year four times
- Second-fastest MT coach to reach 100 wins (182 games)

Kermit Davis vs ...

Alabama	0-2
Alabama State	2-0
Appalachian State	0-1
Arkansas	0-3
Arkansas-Little Rock	5-7
Arkansas State	10-3
Auburn	0-2
Austin Peay	2-4
Boise State	4-3
Baylor	1-1
Belmont	4-3
Brooklyn College	1-0
Cal Poly	0-1
Cal State-Fullerton	1-0
Centenary	2-0
Chattanooga	1-1
Christian Brothers	1-0
Cincinnati	0-1
College of Charleston	0-1
Covenant College	1-0
Cumberland	2-0
Delaware	1-0
Denver	7-4
East Carolina	0-1
Eastern Michigan	0-1
Eastern Oregon State	1-0
Eastern Washington	6-0
Florida Atlantic	6-2
Florida International	12-3
Freed-Hardeman	1-0
Gonzaga	2-1
Hawaii-Hilo	1-0
Houston	0-4
Houston Baptist	3-0
Howard	1-0
Idaho State	6-0
Indiana State	1-1
IP-Fort Wayne	3-0
IUPUI	1-0
Kansas	0-1
Kansas State	0-1
King College	1-0
Kennesaw State	1-0
Kent State	1-1
Lamar	1-0
Lambuth	1-0
Lewis-Clark State	1-0
Liberty	0-1
Lipscomb	1-0
Long Beach State	1-0
Louisiana-Lafayette	5-5
Louisiana-Monroe	3-3
Louisville	0-2
Marshall	0-1
Memphis	0-3
Mercer	1-0
Mississippi Valley State	1-1
Missouri State	1-0
Montana	4-1
Montana State	4-1
Murray State	0-2
Nebraska	2-0
Nevada	2-4
New Mexico State	3-3
New Orleans	6-3
Norfolk State	1-0
North Carolina A&T	0-1
North Texas	8-5
Northern Arizona	4-0
Ohio	0-1
Oklahoma	0-1
Pacific	0-1
Portland	1-0
Portland State	2-0
Purdue	0-2
Rice	0-3
Robert Morris	0-1
St. Martin's	1-0
Sam Houston State	1-0
San Jose State	0-1
Simon Fraser	3-0
SIU-Edwardsville	2-0
SMU	0-2
South Alabama	9-7
South Carolina State	1-0
South Dakota State	2-0
Southern Utah	2-1
Southwest Missouri State	0-1
TCU	0-2
Tennessee	0-4
Tennessee State	3-0
Tennessee Tech	0-2
Tennessee Wesleyan	3-0
Texas	0-2
Texas College	1-0
Texas Southern	1-1
Texas Tech	2-1
Toledo	1-1
Trevecca	1-0
Troy	5-6
UAB	0-1
UC-Irvine	2-0
UC-San Diego	1-0
UC-Santa Barbara	0-1
UNC-Greensboro	0-1
UNLV	0-1
Utah State	1-3
UT Martin	1-1
Vanderbilt	0-2
Villanova	0-1
VCU	1-1
Western Montana	1-0
Western Kentucky	6-13
Washington	0-1
Washington State	3-1
Weber State	3-1
Whitman	1-0
Whitworth	1-0
Willamette	1-0
Wyoming	1-1
Totals	206-158

Kermit Davis Head Coaching Stops ...

Season	School	Record
1984-85	Southwest Miss. CC	17-9
1985-86	Southwest Miss. CC	22-11
1988-89	Idaho	25-6
1989-90	Idaho	25-6
1990-91	Texas A&M	8-21
1993-94	Chipola JC	27-5
1996-97	Idaho	13-17
2002-03	Middle Tennessee	16-14
2003-04	Middle Tennessee	17-12
2004-05	Middle Tennessee	19-12
2005-06	Middle Tennessee	16-12
2006-07	Middle Tennessee	15-17
2007-08	Middle Tennessee	17-15
2008-09	Middle Tennessee	18-13
2009-10	Middle Tennessee	17-12
Totals	**15th season**	**272-183**
Div. I	**12th season**	**206-158**
MT	**8th season**	**135-108**

HEAD COACH KERMIT DAVIS

Davis secures career win 250

Kermit Davis secured his 250th win as a head coach when Middle Tennessee beat Louisiana-Lafayette, 83-76 (1/29/09) at Murphy Center. Davis currently owns 199 wins in his 11th season at the Division I level and he won 66 in three years as a junior college head coach. **He currently has 272 career wins**.

Davis notches milestone win

Head coach Kermit Davis became the second-fastest to reach 100 wins at Middle Tennessee when the Blue Raiders upset South Alabama, 82-73, in the semifinals of the 2008 Sun Belt Championships. Davis reached the milestone in his 182nd career game. The 100 wins under Davis in his first six seasons represent the best six-year total for the program since 1988-93 (105 wins). The Blue Raiders have averaged 17 wins in Davis' first six seasons, which is the second-best wins average for any Middle Tennessee coach after six seasons.

Davis among coaching leaders

Kermit Davis joined Bruce Stewart as the only head coaches in program history to begin their Blue Raider careers with four straight winning seasons in 2005-06. **He currently has 135 wins**. Jimmy Earle is the program's all-time winningest coach with 164 wins. Davis also is third in winning percentage (.554) among Blue Raider men's basketball coaches with a minimum of 50 games coached, trailing only Jimmy Earle (.614), and Bruce Stewart (.648).

Davis among Sun Belt's all-time winningest coaches

Middle Tennessee coach Kermit Davis is second in all-time victories among active Sun Belt coaches with 72, trailing only Ronnie Arrow in his second stint at South Alabama. Overall, Davis is among the league's all-time winningest coaches in Sun Belt play with 72 victories and is fifth all-time. The all-time Sun Belt wins leader is Gene Bartow, who won 111 games during his 12 seasons at former conference member UAB. These totals only include regular-season conference wins.

Middle Tennessee among SBC's best under Davis

Middle Tennessee is one of three league members (WKU, Louisiana-Lafayette) to play in multiple SBC Championship games (2003, 2008) since 2003, and it is just one of three SBC members (WKU, South Alabama) to reach the quarterfinals in each of the last seven years. Middle Tennessee and WKU are the only SBC schools to reach the league's semifinals four times in the last six years.

MT All-Time Coaching Leaders By Wins

1.	Jimmy Earle	(1970-79)	164-103
2.	Bruce Stewart	(1985-91)	141-76
3.	**Kermit Davis Jr.**	**(2003 -)**	**135-108**
4.	Randy Wiel	(1997-02)	84-90
5.	Charles Greer	(1950-56)	76-104
6.	Stan Simpson	(1980-84)	71-66
7.	David Farrar	(1992-96)	61-73
8.	Ed Diddle Jr.	(1956-62)	56-80
9.	Frank Faulkinberry	(1927-33)	48-42
10.	Ken Trickey	(1966-69)	45-54
11.	Alfred Miles	(1914-15; 1923-24)	27-6
12.	Bill Stokes	(1963-65)	26-43
13.	E.W. Midgett	(1940-42)	25-35
14.	E.K. Patty	(1947-48)	24-20
15.	Guy Stephenson	(1925-26)	15-11
15.	Johnny Floyd	(1936-39)	15-34
17.	Charles Murphy	(1949)	11-12
18.	E.M. Waller	(1934-35)	7-13
19.	O.L. Freeman	(1946)	4-0

By Winning Percentage (Minimum 50 games coached)

1.	Bruce Stewart	(217 games)	.648
2.	Jimmy Earle	(267 games)	.614
3.	**Kermit Davis Jr.**	**(243 games)**	**.554**
4.	Frank Faulkinberry	(90 games)	.534
5.	Stan Simpson	(137 games)	.518
6.	Randy Wiel	(174 games)	.483
7.	Ken Trickey	(99 games)	.455
7.	David Farrar	(134 games)	.455
9.	Charles Greer	(180 games)	.422
10.	E.W. Midgett	(60 games)	.417
11.	Ed Diddle Jr.	(136 games)	.412

Sun Belt All-Time Coaching Leaders By Conference Wins (Tournament wins not included)

1.	Gene Bartow	UAB	111
2.	Dickey Nutt	Arkansas State	103
3.	Ronnie Arrow	South Alabama	95
4.	Jessie Evans	Louisiana-Lafayette	77
5.	**Kermit Davis**	**Middle Tennessee**	**72**
6.	Marty Fletcher	ULL/Denver	66
7.	Johnny Jones	North Texas	60
7.	Matt Kilcullen	Jacksonville/WKU	60
9.	J.D. Barnett	Virginia Commonwealth	59
10.	Steve Shields	UALR	58
11.	Darrin Horn	WKU	57
12.	Cliff Ellis	South Alabama	54
12.	Dennis Felton	WKU	54
14.	Lee Rose	UNCC/South Florida	53
15.	Wimp Sanderson	UALR	49

MIDDLE TENNESSEE UNDER DAVIS

	Overall	09-10
Overall Record	135-108	17-12
Home	79-37	12-5
Away	44-59	5-7
Neutral	12-12	0-0
vs. Sun Belt	83-57	11-5
Home	42-24	6-3
Away	35-31*	5-2
Tourney	11-5	0-0
Nonconference	53-46	6-7
Home	37-13	6-2
Away	9-27	0-4
Neutral	7-5	0-0
In Overtime	8-7	0-0
Leading at the Half	103-17	14-0
Leading with 5:00 Left	118-13	17-1
vs. Ranked Opponents	0-11	0-1
In Televised Games	15-28	4-4
MT Shoots >50%	51-9	5-0
MT Shoots <50%	83-95	12-12
Opponent Shoots >50%	7-36	1-3
Opponent Shoots <50%	126-70	16-9
MT Outshoots Opp.	112-15	14-2
MT Outrebounds Opp.	100-43	10-6
Opp. Outrebounds MT	31-58	7-3
MT Attempts More FTs	79-23	6-4
Opp. Attempts More FTs	51-84	11-8
In November	17-20	3-3
In December	31-26	3-3
In January	42-29	7-4
In February	34-24	4-2
In March	11-8	0-0
Final Margin 10 or less	72-63	6-5
MT Scores < 60 points	10-37	2-4
MT Scores 60-69 points	42-52	7-7
MT Scores 70-79 points	39-18	1-1
MT Scores 80-89 points	32-1	5-0
MT Scores 90-99 points	10-0	1-0
MT Scores 100+ points	1-0	1-0

* - includes tournament games vs. host school

CALVIN O'NEIL

4

R-SENIOR ■ GUARD ■ 6-4 ■ 190
NEWARK, N.J. (LUTHERAN CHRISTIAN ACADEMY)

2009-10 (R-SENIOR)
Started the season opener ... Grabbed two offensive rebounds ... Aided the offense with four assists and had two steals .. Fouled out against Ohio after scoring four points and grabbing three rebounds ... 2 for 3 from the charity stripe against Bobcats ... Played a season high 37 minutes at Marshall ... Scored 10 points and grabbed four rebounds ... Scored three points, had a steal, assist and rebound against Lamar ... Had a season high six rebounds against North Carolina A&T ... Perfect from charity stripe (2-2) against Cumberland ... Grabbed three rebounds and scored six points against UAB ... Pulled down a team high six rebounds against Tennessee ... Against Florida Atlantic grabbed a season high nine rebounds ... Scored a season high 12 points ... Went 8 for 9 from the charity stripe ... Held Troy's leading scorer Brandon Hazzard to just six points, all of which were off free throws ... Ended game 6-8 and 5-6 at the charity stripe with team high 18 points ... Held South Alabama's Tim Williams to no field goals in the first half ... Led Middle Tennessee in scoring with 15 points after going 7-9 from the field.

O'Neil's Career Highs

Points	21, at Troy (02/28/07)
Field Goals	7, vs. South Alabama (02/20/10)
3-Pt. Field Goals	2, 3X (last 01/29/09)
Free Throws	8, at Troy (02/28/07)
Rebounds	9, 2x, last vs. FAU (1/16/10)
Assists	6, 2X (last 02/22/07)
Steals	3, 7X (last 2/6/10)
Blocked Shots	1, 14X (last 2/20/10)
Minutes	40, at New Orleans (01/13/07)

2009-10 Game-by-Game

	DATE	GS	MIN	FG	3FG	FT	O-D-T	PF	A	TO	BLK	S	PTS
KING COLLEGE	11/13/09	*	25	0-4	0-1	0-0	2-0-2	0	4	0	0	2	0
at Ohio Bobcats	11/15/09	*	20	1-2	0-0	2-3	2-1-3	5	0	2	0	0	4
at Marshall	11/17/09	*	37	4-10	0-1	2-2	3-1-4	2	1	1	0	1	10
LAMAR	11/19/09	*	25	1-6	0-0	1-2	0-1-1	1	1	3	0	1	3
at NC A&T	11/23/09		25	1-4	0-0	5-6	3-3-6	4	0	2	0	0	7
CUMBERLAND	11/27/09	*	14	0-2	0-0	2-2	1-0-1	3	0	0	0	0	2
at UAB	12/2/09		26	2-4	0-1	2-2	2-1-3	1	2	1	0	0	6
BELMONT	12/08/09		22	0-3	0-0	0-0	0-0-0	0	1	0	1	0	0
TENNESSEE	12/11/09		21	1-2	0-0	0-1	2-4-6	2	2	0	0	0	2
SIUE	12/13/09	*	23	2-4	0-0	0-0	1-1-2	2	3	0	0	1	4
HOWARD	12/22/09	*	25	3-4	0-0	0-2	3-3-6	1	4	0	0	3	6
at New Orleans	12/31/09	*	26	2-3	0-0	0-1	1-3-4	2	2	2	0	0	4
LOUISIANA	1/2/10	*	33	2-4	0-0	4-6	3-4-7	0	4	4	0	1	8
at Vanderbilt	1/04/10	*	32	3-4	0-0	0-1	2-1-3	1	0	0	0	1	6
at Arkansas State	1/7/10	*	26	1-4	0-0	0-0	4-2-6	2	2	4	0	0	2
at UALR	1/9/10	*	36	2-7	0-0	6-6	2-3-5	1	2	2	0	0	10
FIU	1/14/10	*	23	1-3	0-0	0-0	2-1-3	2	2	2	0	1	2
FLORIDA ATLANTIC	1/16/10	*	36	3-6	1-1	0-4	2-7-9	0	2	1	0	2	7
WKU	1/18/10	*	36	3-6	0-1	1-3	1-4-5	2	1	2	0	1	7
at ULM	1/21/10	*	35	2-6	0-0	8-9	2-3-5	0	5	3	0	0	12
at WKU	1/23/10	*	37	4-6	1-1	2-3	0-3-3	2	5	0	0	0	11
UNO	1/28/10	*	22	4-7	0-0	0-0	1-1-2	3	1	1	1	0	8
NORTH TEXAS	1/30/10	*	35	5-9	0-0	3-6	0-4-4	2	3	1	1	2	13
TROY	2/04/10	*	37	3-6	0-0	1-2	1-2-3	1	2	2	0	1	7
at S. Alabama	2/06/10	*	32	2-5	0-1	5-6	0-0-0	1	3	1	0	3	9
DENVER	2/11/10	*	36	2-7	0-0	5-5	0-5-5	4	0	1	0	0	9
HOUSTON BAPTIST	2/13/10	*	26	2-3	0-0	0-0	3-2-5	3	4	0	1	0	4
at TROY	2/18/10	*	37	6-8	1-1	5-6	2-5-7	1	0	3	0	1	18
SOUTH ALABAMA	2/20/10	*	29	7-9	0-0	1-1	0-2-2	2	2	1	1	0	15
Totals		25	837	69-148	3-8	55-79	45-67-112	50	58	39	5	21	196

Minutes/game: 28.9
Points/game: 6.8
FG Pct: 46.6
3FG Pct: 37.5
FT Pct: 69.6

Rebounds/game: 3.9
Assists/game: 2.0
Turnovers/game: 1.3
Assist/turnover ratio: 1.5
Steals/game: 0.7
Blocks/game: 0.2

ONEIL'S CAREER STATISTICS

Year	GP-GS	Min	Avg	FG-A	Pct	3FG-A	Pct	FT-A	Pct	Off-Def-Tot	Avg	PF-FO	A	TO	Blk	Stl	Pts	Avg
2005-06	21-1	217	10.3	15-50	.300	3-13	.231	11-18	.611	11-23-34	1.6	17-0	11	14	1	13	44	2.1
2006-07	32-23	913	28.5	77-187	.412	10-41	.244	47-62	.758	19-77-96	3.0	70-3	55	50	5	19	211	6.6
2008-09	32-23	726	22.7	59-122	.484	5-10	.500	55-79	.696	59-58-117	3.7	66-0	24	21	4	27	178	5.6
2009-10	29-25	837	28.9	69-148	.466	3-8	.375	55-79	.696	45-67-112	3.9	50-1	58	39	5	21	196	6.8
TOTAL	**115-73**	**2709**	**23.6**	**222-511**	**.434**	**21-72**	**.292**	**174-246**	**.707**	**138-225-363**	**3.2**	**205-4**	**148**	**124**	**15**	**81**	**639**	**5.6**

2008-09 (R-JUNIOR)
Played 25 minutes in his first game as a Blue Raider ... Was a perfect 2 for 2 from the three-point line ... Had two defensive rebounds and four assists ... Scored four points and pulled down five rebounds against Ohio ... Scored a season high 11-points against Marshall ... Also grabbed four rebounds and had two assists ... Went 4 for 6 from the free throw line tallying nine total points against Lamar ... Posted a career high 20 points against SIU Edwardsville after going 7 for 13 from the field ... Also had a block, four assists and seven rebounds ... Posted a season high two steals at Vanderbilt ... Also scored seven points and pulled down five rebounds ... Recorded second 20 point game against Arkansas State ... Scored in double firgures with 14 against New Orleans ... Went 6-7 from field and 2-3 at the charity stripe in addition to four steals on the defensive side ... Scored 12 points against South Alabama after going 2-3 from behind the arc and 4-4 at the free throw line ... Also pulled down five rebounds.

Emanuel's Career Highs

Points	20, 2x, last at Arkanas State (1/7/10)
Field Goals	8, at Arkanas State (1/7/10)
3-Pt Field Goals	3, at UAB (12/2/09)
Free Throws	4, 3x, last vs. S. Alabama (02/20/10)
Rebounds	7, 2x, last vs. SIUE (12/15/09)
Assists	5, vs. Houston Baptist (2/13/10)
Steals	4, vs. New Orleans (1/28/10)
Blocked Shots	1, 5x, last vs. Denver (2/11/10)
Minutes	35, vs. SIU Edwardsville (12/15/09)

2009-10 Game-by-Game

	DATE	GS	MIN	FG	3FG	FT	O-D-T	PF	A	TO	BLK	S	PTS
KING COLLEGE	11/13/09	*	25	2-5	2-2	0-0	0-2-2	2	4	2	0	0	6
at Ohio Bobcats	11/15/09	*	34	1-7	0-3	2-4	0-5-5	4	1	2	0	0	4
at Marshall	11/17/09	*	32	3-6	2-3	3-4	0-4-4	1	2	3	0	0	11
LAMAR	11/19/09	*	25	2-6	1-3	4-6	0-7-7	2	2	4	0	0	9
at NC A&T	11/23/09	*	10	1-5	0-3	0-0	0-0-0	1	0	1	0	0	2
CUMBERLAND	11/27/09	*	26	2-6	1-3	1-2	0-3-3	3	1	1	0	1	6
at UAB	12/2/09	*	20	3-5	3-4	0-0	0-5-5	1	0	3	0	0	9
BELMONT	12/08/09	*	26	1-4	1-2	1-2	0-5-5	5	1	1	0	2	4
TENNESSEE	12/11/09		11	1-5	0-3	0-0	0-1-1	0	1	1	0	0	2
SIUE	12/13/09	*	35	7-13	2-2	4-4	0-7-7	3	4	0	1	0	20
HOWARD	12/22/09	*	25	1-7	0-3	0-0	0-2-2	2	1	2	0	1	2
at New Orleans	12/31/09	*	19	2-3	0-1	0-0	0-1-1	0	0	3	0	0	4
LOUISIANA	1/2/10	*	20	1-5	1-3	2-2	0-5-5	2	0	4	1	0	5
at Vanderbilt	1/04/10	*	25	3-13	1-8	0-1	1-4-5	2	2	3	0	2	7
at Arkansas State	1/7/10	*	39	8-18	1-5	3-6	0-6-6	3	3	0	1	1	20
at UALR	1/9/10	*	22	3-5	1-2	0-0	0-5-5	4	2	1	0	0	7
FIU	1/14/10	*	20	0-4	0-4	0-0	0-2-2	3	1	2	0	1	0
FLORIDA ATLANTIC	1/16/10		24	1-4	0-1	2-6	0-3-3	0	0	2	0	1	4
WKU	1/18/10		9	0-3	0-1	0-0	0-1-1	1	2	0	0	0	0
at ULM	1/21/10		9	0-2	0-0	0-0	0-0-0	1	0	3	0	2	0
at WKU	1/23/10		7	0-2	0-1	0-0	0-0-0	1	0	0	0	0	0
UNO	1/28/10		22	6-7	0-0	2-3	1-2-3	2	1	1	0	4	14
NORTH TEXAS	1/30/10		23	6-8	0-0	0-1	0-3-3	3	1	2	0	3	12
TROY	2/04/10		11	0-0	0-0	0-0	0-1-1	1	1	0	0	0	0
at S. Alabama	2/06/10		10	0-2	0-0	0-0	0-2-2	3	3	0	0	0	0
DENVER	2/11/10		14	1-3	0-0	0-0	0-2-2	1	0	0	1	0	2
HOUSTON BAPTIST	2/13/10		18	4-6	0-0	0-2	0-1-1	3	5	0	0	2	8
at TROY	2/18/10		9	0-0	0-0	1-2	0-0-0	1	0	2	0	1	1
SOUTH ALABAMA	2/20/10		20	3-6	2-3	4-4	0-5-5	3	0	2	0	3	12
Totals		16	590	62-160	18-60	29-49	2-84-86	58	38	45	4	24	171

Minutes/game: 20.3
Points/game: 5.9
FG Pct: 38.8
3FG Pct: 30.0
FT Pct: 59.2

Rebounds/game: 3.0
Assists/game: 1.3
Turnovers/game: 1.6
Assist/turnover ratio: 0.8
Steals/game: 0.8
Blocks/game: 0.1

EMANUEL'S CAREER STATISTICS

Year	GP-GS	Min	Avg	FG-A	Pct	3FG-A	Pct	FT-A	Pct	Off-Def-Tot	Avg	PF-FO	A	TO	Blk	Stl	Pts	Avg
2009-10	29-16	590	20.3	62-160	.388	18-60	.300	29-49	.592	2-84-86	3.0	58-1	38	45	4	24	171	5.9



SOPHOMORE (2009-10)
Played nine total minutes playing off and on throughout the game ... Had two assists and one defensive rebound ... Grabbed three rebounds while picking up three assists and one steal against Ohio ... Scored two points and had one assist against Marshall ... Scored a season high seven points with four rebounds against Lamar ... Went 2 for 3 from the field against Howard ... Went 2-2 from the field and 1-1 from behind the arc scoring five points against Houston Baptist ... Also grabbed four rebounds and had two assists.

Williams' Career Highs

Points	12, at Troy (02/12/09)
Field Goals	4, at Troy (02/12/09)
3-Pt. Field Goals	1, 6X (last 2/13/10)
Free Throws	4, vs. North Texas (02/14/09)
Rebounds	4, 2x, last vs. Houston Baptist (2/13/10)
Assists	5, vs. Trevecca (11/14/08)
Steals	4, vs. SIU-Edwardsville (12/07/08)
Blocked Shots	1, vs. North Texas (02/14/09)
Minutes	25, at Troy (02/12/09)

2009-10 Game-by-Game

	DATE	GS	MIN	FG	3FG	FT	O-D-T	PF	A	TO	BLK	S	PTS
KING COLLEGE	11/13/09		9	0-0	0-0	0-0	0-1-1	2	2	1	0	0	0
at Ohio Bobcats	11/15/09		18	0-4	0-1	0-0	0-2-2	0	2	2	0	1	0
at Marshall	11/17/09		12	1-2	0-0	0-0	0-1-1	1	1	1	0	0	2
LAMAR	11/19/09		17	1-3	0-0	3-4	1-3-4	1	0	1	1	2	5
at NC A&T	11/23/09	*	13	1-4	0-0	0-1	0-3-3	1	0	3	0	0	2
CUMBERLAND	11/27/09		11	0-3	0-1	0-0	0-1-1	1	2	0	0	1	0
HOWARD	12/22/09		15	2-3	1-1	0-0	0-2-2	0	1	0	0	0	5
at New Orleans	12/31/09	*	14	0-2	0-0	0-0	0-0-0	3	1	1	0	0	0
LOUISIANA	1/2/10		5	0-1	0-0	0-0	0-0-0	0	0	0	0	0	0
at Vanderbilt	1/04/10		4	0-2	0-0	0-0	1-1-2	1	1	0	0	0	0
at Arkansas State	1/7/10		14	0-1	0-0	0-0	0-1-1	1	0	0	0	0	0
at UALR	1/9/10	*	10	1-2	0-0	0-0	0-0-0	1	1	0	0	0	2
FIU	1/14/10		8	0-1	0-0	0-0	0-0-0	0	0	1	0	0	0
UNO	1/28/10		2	0-1	0-0	0-0	0-1-1	0	0	0	0	1	0
HOUSTON BAPTIST	2/13/10		3	2-2	1-1	0-0	0-4-4	0	2	0	0	1	5
at TROY	2/18/10		4	0-2	0-0	0-0	2-1-3	0	0	0	0	0	0
SOUTH ALABAMA	2/20/10		3	1-1	0-0	0-0	1-1-2	0	0	0	0	0	2
Totals		3	162	9-34	2-4	3-5	5-22-27	12	13	10	1	6	23

Minutes/game: 9.5
Points/game: 1.4
FG Pct: 26.5
3FG Pct: 50.0
FT Pct: 60.0

Rebounds/game: 1.6
Assists/game: 0.8
Turnovers/game: 0.6
Assist/turnover ratio: 1.3
Steals/game: 0.4
Blocks/game: 0.1

WILLIAMS' CAREER STATISTICS

Year	GP-GS	Min	Avg	FG-A	Pct	3FG-A	Pct	FT-A	Pct	Off-Def-Tot	Avg	PF-FO	A	TO	Blk	Stl	Pts	Avg
2008-09	28-2	265	9.5	21-69	.304	4-22	.182	15-21	.714	9-24-33	1.2	26-0	16	25	1	11	61	2.2
2009-10	17-3	162	9.5	9-34	.265	2-4	.500	3-5	.600	5-22-27	1.6	12-0	13	10	1	6	23	1.4
TOTAL	**45-5**	**427**	**9.5**	**30-103**	**.291**	**6-26**	**.231**	**18-26**	**.692**	**14-46-60**	**1.3**	**38-0**	**29**	**35**	**2**	**17**	**84**	**1.9**

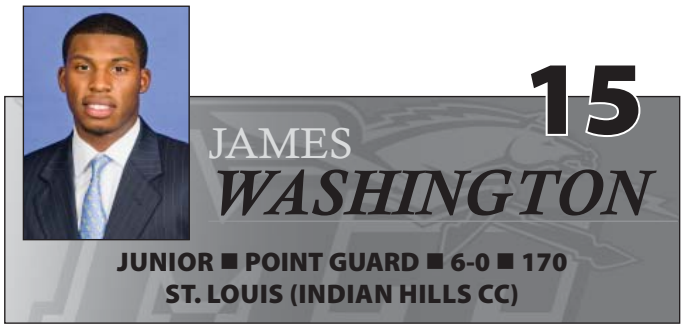

Washington's Career Highs

Points	34, vs. Houston Baptist (2/13/10)
Field Goals	10, vs. Houston Baptist (2/13/10)
3-Pt Field Goals	10, vs. Houston Baptist (2/13/10)
Free Throws	11, vs. Lamar (11/19/09)
Rebounds	6, 2x, last vs. South Alabama (02/20/10)
Assists	11, vs. Cumberland (11/23/09)
Steals	5, vs. Cumberland (11/23/09)
Blocked Shots	1, at UALR (1/9/10)
Minutes	40, 4x, last vs. Denver (2/11/10)

JUNIOR (2009-10)
Led team in scoring with 24 points in first game as a Blue Raider ... Went 8 for 10 in total field goals ... 5 for 6 from behind the arc ... Also pilled down two defensive rebounds ... Scored 11 points against Ohio ... 4 for 4 from free throw line ... Scored 14 points off the bench for Middle Tennessee against Marshall ... Recorded a season high four assists while going 5 for 8 from the field ... Against Lamar, scored a team high 19 points while going 11 for 15 from the charity stripe ... Posted a team high 17 points against North Carolina A&T ... Went 5 for 11 from field and 5 for 8 from the free throw line ... Had a season high three steals ... Season high 11 assists against Cumberland .... Also had season high four rebounds ... Scored 11 points against Tennessee after make 6 of 10 free throw opportunites ... Driving scoop layup against Tennessee on Friday night earned him the No. 1 play on SportsCenter's Top-10 plays ... Layup came with 13 minutes in the second half and kept the Blue Raiders within Tennessee's reach ... Scored 11 points against SIU Edwardsville ... Scored 10 points and pulled down four rebounds against New Orleans ... Also had heads up loose ball play against the Privateers with 56 seconds left to help seal the win ... Scored team high 23 points against Louisiana ... Ended game 5 for 10 from the field and 9 for 11 at the charity stripe ... Hit a three-pointer with 8.1 seconds on the clock to give the Blue Raiders a 47-46 lead and the win against Western Kentucky ... Scored a team high 20 points against ULM ... Went 8 for 8 at the free throw line ... Posted 18 points at Western Kentucky after going 4 -11 and 8-8 from the field and free throw line ... Went 4-8 from the field against New Orleans and 3-5 from behind the arc scoring 11 points ... Scored a team high 15 points against Troy after going 4-9 from the field and 5-6 at the charity stripe ... Scored a team high 18 points and made all six of his free throws at South Alabama ... Set the school record for three-pointers in a game against Houston Baptist with 10 ... Ended the game 10-17 from the field and behind the arc ... Scored 34 points which was also the most points posted by a Blue Raider since 1994.

2009-10 Game-by-Game

	DATE	GS	MIN	FG	3FG	FT	O-D-T	PF	A	TO	BLK	S	PTS
KING COLLEGE	11/13/09	*	33	8-10	5-6	3-4	0-2-2	2	1	5	0	0	24
at Ohio Bobcats	11/15/09	*	24	3-8	1-5	4-4	0-1-1	5	1	5	0	1	11
at Marshall	11/17/09		33	5-8	2-3	2-2	0-2-2	4	4	2	0	1	14
LAMAR	11/19/09	*	37	3-4	2-2	11-15	0-3-3	1	6	3	0	1	19
at NC A&T	11/23/09	*	34	5-11	2-7	5-8	0-3-3	4	3	7	0	3	17
CUMBERLAND	11/27/09	*	33	3-8	1-4	1-2	2-2-4	2	11	3	0	5	8
at UAB	12/2/09	*	40	2-9	1-3	2-2	0-0-0	2	4	5	0	2	7
BELMONT	12/08/09	*	38	1-12	0-6	0-0	1-1-2	3	4	0	0	1	2
TENNESSEE	12/11/09	*	34	2-10	1-5	6-10	0-2-2	1	3	3	0	2	11
SIUE	12/13/09	*	29	4-5	3-4	0-0	0-1-1	1	2	0	0	1	11
HOWARD	12/22/09	*	30	0-6	0-4	2-2	0-2-2	0	2	3	0	3	2
at New Orleans	12/31/09		32	3-9	2-4	2-2	0-4-4	3	3	1	0	0	10
LOUISIANA	1/2/10	*	36	5-10	4-8	9-11	0-4-4	3	5	2	0	1	23
at Vanderbilt	1/04/10	*	36	4-10	3-7	2-4	0-6-6	2	3	2	0	2	13
at Arkansas State	1/7/10	*	26	1-3	1-3	0-0	1-1-2	5	3	3	0	2	3
at UALR	1/9/10		32	0-4	0-3	6-8	1-1-2	2	2	1	1	0	6
FIU	1/14/10	*	30	1-9	0-6	2-4	1-3-4	4	3	1	0	2	4
FLORIDA ATLANTIC	1/16/10		33	2-10	0-1	5-7	0-3-3	4	8	2	0	0	9
WKU	1/18/10	*	40	3-7	1-3	2-4	2-5-7	3	3	2	0	1	9
at ULM	1/21/10	*	36	4-13	4-11	8-8	0-2-2	1	2	3	0	2	20
at WKU	1/23/10	*	38	4-11	2-5	8-8	0-4-4	3	4	2	0	2	18
UNO	1/28/10	*	34	4-8	3-5	0-0	0-0-0	1	4	2	0	0	11
NORTH TEXAS	1/30/10	*	27	1-2	0-0	1-2	0-1-1	2	1	2	0	0	3
TROY	2/04/10	*	38	4-9	2-7	5-6	2-3-5	3	4	4	0	1	15
at S. Alabama	2/06/10	*	40	4-11	4-9	6-6	1-3-4	2	4	1	0	1	18
DENVER	2/11/10	*	40	3-5	2-2	0-0	0-3-3	1	1	2	0	1	8
HOUSTON BAPTIST	2/13/10	*	36	10-17	10-17	4-4	0-1-1	0	8	1	0	1	34
at TROY	2/18/10	*	39	5-15	1-7	4-4	0-2-2	5	4	1	0	2	15
SOUTH ALABAMA	2/20/10	*	28	1-4	1-2	2-2	1-5-6	2	7	1	0	0	5
Totals		25	986	95-248	58-149	102-129	12-70-82	71	110	69	1	38	350

Minutes/game: 34.0
Points/game: 12.1
FG Pct: 38.3
3FG Pct: 38.9
FT Pct: 79.1

Rebounds/game: 2.8
Assists/game: 3.8
Turnovers/game: 2.4
Assist/turnover ratio: 1.6
Steals/game: 1.3
Blocks/game: 0.0

WASHINGTON'S CAREER STATISTICS

Year	GP-GS	Min	Avg	FG-A	Pct	3FG-A	Pct	FT-A	Pct	Off-Def-Tot	Avg	PF-FO	A	TO	Blk	Stl	Pts	Avg
2009-10	29-25	986	34.0	95-248	.383	58-149	.389	102-129	.791	12-70-82	2.8	71-3	110	69	1	38	350	12.1

22 JOHN DAVID LITTLE

FRESHMAN ■ GUARD ■ 6-3 ■ 180
OLIVE BRANCH, MISS. (OLIVE BRANCH HS)

FRESHMAN (2009-10)
Entered the season opener in the final minutes ... One shot resulted in a basket after a goal-tending call against King College ... Made first three-pointer of career at North Carolina A&T ... Played a season high seven minutes against the Aggies ... Had two field goals and five points against Cumberland ... Grabbed first rebounds of career with three against the Bulldogs ... Scored career high nine points against SIU Edwardsville after going 3 for 3 from the field and 2 for 3 at the charity stripe.

Little's Career Highs

Points	9, vs. SIU Edwardsville (12/15/09)
Field Goals	3, vs. SIU Edwardsville (12/15/09)
3-Pt Field Goals	1, 4x, last vs. S. Ala. (02/20/10)
Free Throws	2, vs. SIU Edwardsville (12/15/09)
Rebounds	3, vs. Cumberland (11/23/09)
Assists	1, 2x, last vs. Houston Baptist (2/13/10)
Steals	1, vs. Houston Baptist (2/13/10)
Blocked Shots	-
Minutes	9, vs. Cumberland (11/23/09)

2009-10 Game-by-Game

	DATE	GS	MIN	FG	3FG	FT	O-D-T	PF	A	TO	BLK	S	PTS
KING COLLEGE	11/13/09		2	1-1	0-0	.0-1	0-0-0	0	1	0	0	0	2
at Ohio Bobcats	11/15/09		1	0-1	0-0	0-0	0-0-0	0	0	0	0	0	0
at NC A&T	11/23/09		7	1-1	1-1	0-0	0-0-0	0	0	0	0	0	3
CUMBERLAND	11/27/09		9	2-3	1-1	0-1	0-3-3	0	0	1	0	0	5
BELMONT	12/08/09		6	0-0	0-0	0-0	0-1-1	0	1	0	0	0	0
TENNESSEE	12/11/09		3	0-1	0-0	0-0	0-0-0	0	0	0	0	0	0
SIUE	12/13/09		6	3-3	1-1	2-3	0-2-2	0	0	0	0	0	9
HOWARD	12/22/09		4	1-3	0-1	0-0	0-0-0	0	0	0	0	0	2
at Vanderbilt	1/04/10		1	0-0	0-0	0-0	0-0-0	0	0	0	0	0	0
UNO	1/28/10		2	0-0	0-0	0-0	0-0-0	0	0	0	0	0	0
HOUSTON BAPTIST	2/13/10		2	0-1	0-1	1-2	0-0-0	0	1	2	0	1	1
SOUTH ALABAMA	2/20/10		3	1-1	1-1	0-0	0-0-0	0	0	0	0	0	3
Totals		0	46	9-15	4-6	3-7	0-6-6	0	3	3	0	1	25

Minutes/game: 3.8
Points/game: 2.1
FG Pct: 60.0
3FG Pct: 66.7
FT Pct: 42.9

Rebounds/game: 0.5
Assists/game: 0.3
Turnovers/game: 0.3
Assist/turnover ratio: 1.0
Steals/game: 0.1

LITTLE'S CAREER STATISTICS

Year	GP-GS	Min	Avg	FG-A	Pct	3FG-A	Pct	FT-A	Pct	Off-Def-Tot	Avg	PF-FO	A	TO	Blk	Stl	Pts	Avg
2009-10	12-0	46	3.8	9-15	.600	4-6	.667	3-7	.429	0-6-6	0.5	0-0	3	3	0	1	25	2.1

23 DAVID MURRAY

FRESHMAN ■ GUARD/FORWARD ■ 6-4 ■ 210
LEEDS, ALA. (LEEDS HS)

FRESHMAN (2009-10)
Entered the season opener in the final minutes ... Made his only field goal attempt to post two points in the game ... Grabbed one defensive rebound ... Scored two points against Howard ... Enter the game off the bench to go 2-3 from the field and 3-4 at the charity stripe scoring a season high seven points against North Texas.

Murray's Career Highs

Points	7, vs. North Texas (01/30/10)
Field Goals	2, 2x, last vs. North Texas (01/30/10)
3-Pt Field Goals	-
Free Throws	3, vs. North Texas (01/30/10)
Rebounds	2, 2x, last vs. South Alabama (02/20/10
Assists	1, 2x, last vs. South Alabama (02/20/10)
Steals	2, vs. North Texas (01/30/10)
Blocked Shots	1, 2x, last vs. SIUE (12/15/09)
Minutes	8, vs. Houston Baptist (2/13/10)

2009-10 Game-by-Game

	DATE	GS	MIN	FG	3FG	FT	O-D-T	PF	A	TO	BLK	S	PTS
KING COLLEGE	11/13/09		4	1-1	0-0	0-0	0-1-1	0	0	0	0	0	2
at Ohio Bobcats	11/15/09		0	0-0	0-0	0-0	0-0-0	0	0	0	0	0	0
LAMAR	11/19/09		2	0-1	0-0	0-0	0-0-0	1	0	0	0	0	0
at NC A&T	11/23/09		3	0-0	0-0	0-0	0-0-0	0	0	1	0	0	0
CUMBERLAND	11/27/09		4	0-3	0-1	0-0	0-0-0	1	0	0	1	0	0
BELMONT	12/08/09		0	0-0	0-0	0-0	0-0-0	0	0	0	0	0	0
TENNESSEE	12/11/09		2	0-0	0-0	0-0	0-0-0	0	0	0	0	0	0
SIUE	12/13/09		3	0-0	0-0	0-0	0-0-0	1	0	0	1	0	0
HOWARD	12/22/09		1	1-1	0-0	0-0	0-0-0	0	0	0	0	0	2
at Vanderbilt	1/04/10		2	1-1	0-0	0-0	0-0-0	0	0	0	0	0	2
UNO	1/28/10		7	2-4	0-1	0-0	1-0-1	1	0	1	0	0	4
NORTH TEXAS	1/30/10		7	2-3	0-0	3-4	0-1-1	0	0	0	0	2	7
at S. Alabama	2/06/10		2	0-0	0-0	0-0	0-0-0	1	0	0	0	0	0
DENVER	2/11/10		0	0-0	0-0	0-0	0-1-1	0	0	0	0	0	0
HOUSTON BAPTIST	2/13/10		8	1-5	0-1	0-0	0-2-2	0	1	0	0	0	2
at TROY	2/18/10		2	0-1	0-0	0-0	0-1-1	0	0	0	0	0	0
SOUTH ALABAMA	2/20/10		4	0-2	0-0	0-0	1-1-2	0	1	0	0	0	0
Totals		0	51	8-22	0-3	3-4	2-7-9	5	2	2	2	2	19

Minutes/game: 3.0
Points/game: 1.1
FG Pct: 36.4
3FG Pct: 0.0
FT Pct: 75.0

Rebounds/game: 0.5
Assists/game: 0.1
Turnovers/game: 0.1
Assist/turnover ratio: 1.0
Steals/game: 0.1
Blocks/game: 0.1

MURRAY'S CAREER STATISTICS

Year	GP-GS	Min	Avg	FG-A	Pct	3FG-A	Pct	FT-A	Pct	Off-Def-Tot	Avg	PF-FO	A	TO	Blk	Stl	Pts	Avg
2009-10	17-0	51	3.0	8-22	.364	0-3	.000	3-4	.750	2-7-9	0.5	5-0	2	2	2	2	19	1.1

Haddock's Career Highs

Points	26,vs. North Texas (3/8/09)
Field Goals	9, at Ohio (11/15/09)
3-Pt. Field Goals	3, at Ohio (11/15/09)
Free Throws	13, vs. King College (11/13/09)
Rebounds	12, 2X (last 02/12/09)
Assists	5, at Denver (02/05/09)
Steals	3, at Missouri State (12/22/08)
Blocked Shots	1, 2x, last vs. Troy (2/4/10)
Minutes	37, 2x, last vs. North Texas (01/30/10)

SENIOR (2009-10)
Played 29 minutes in the season opener ... Led the team at the charity stripe making 13 of 16 opportunities ... Went 2 for 4 from behind the arc ... Second on the team with 23 points ... Grabbed six rebounds, four of which were on defense ... Scored team and career high 25 points against Ohio ... Pulled down team high seven rebounds and was perfect 4 for 4 from charity stripe ... Grabbed a season and team high eight rebounds at Marshall ... Went 3 for 4 from free throw line and 3 for 8 from the field ... Went 8 for 16 from the field against Lamar scoring 17 points and grabbing six rebounds ... Scored a team high 17 against UAB ... Also had five rebounds ... Went 4 for 8 against Belmont and 5 for 6 from the free throw line to record 13 points ... One rebound shy of first double-double of the year with nine ... Against SIU Edwardsville, recorded the first double-double of the season by a Blue Raider with 18 points and 11 rebounds ... Scored 11 points against Howard ... Went 5 for 6 from the free throw line ... Had third 20 point game against Arkansas State ... Went 9 for 9 from free throw line and 7 for 12 from field ... Posted second double-double of the season with 23 points and 10 rebounds ... Went 7 for 15 from the field and made all eight of his free throws ... Against Florida Atlantic scored 11 points while grabbing eight rebounds ... Scored 11 points at ULM ... Made 5 of 8 free throw opportunities ... Also had eight rebounds ... Against New Orleans went 8-11 from the field to score 14 points and pulled down eight rebounds.

2009-10 Game-by-Game

	DATE	GS	MIN	FG	3FG	FT	O-D-T	PF	A	TO	BLK	S	PTS
KING COLLEGE	11/13/09	*	29	4-9	2-4	13-16	2-4-6	3	3	1	0	0	23
at Ohio Bobcats	11/15/09	*	32	9-16	3-6	4-4	0-7-7	3	0	0	0	0	25
at Marshall	11/17/09	*	23	3-8	0-1	3-4	3-5-8	5	1	4	0	0	9
LAMAR	11/19/09	*	21	8-16	1-2	0-0	5-1-6	3	0	1	0	1	17
at NC A&T	11/23/09	*	19	2-6	1-2	0-0	0-3-3	1	0	2	0	2	5
CUMBERLAND	11/27/09	*	16	5-10	0-1	3-3	2-2-4	4	0	0	0	1	13
at UAB	12/2/09	*	32	5-9	1-1	6-7	0-5-5	4	2	5	0	2	17
BELMONT	12/08/09	*	31	4-8	0-1	5-6	3-6-9	2	2	4	0	2	13
TENNESSEE	12/11/09	*	31	1-6	0-2	1-2	1-3-4	4	2	2	0	0	3
SIUE	12/13/09	*	29	8-12	0-0	2-2	3-8-11	4	1	5	0	0	18
HOWARD	12/22/09		24	3-4	0-0	5-6	0-2-2	2	3	1	0	2	11
LOUISIANA	1/2/10		24	3-5	1-1	0-0	3-3-6	3	2	2	0	1	7
at Vanderbilt	1/04/10		19	2-4	0-1	2-2	1-1-2	1	1	1	0	0	6
at Arkansas State	1/7/10	*	23	7-12	1-4	9-9	4-2-6	4	3	1	0	1	24
at UALR	1/9/10	*	35	6-12	0-0	1-2	1-8-9	2	2	1	0	0	13
FIU	1/14/10	*	37	7-15	1-3	8-8	4-6-10	3	0	4	0	1	23
FLORIDA ATLANTIC	1/16/10	*	26	4-8	1-1	2-4	4-4-8	3	0	3	1	2	11
WKU	1/18/10	*	34	5-10	1-4	0-0	2-6-8	4	0	5	0	0	11
at ULM	1/21/10	*	30	3-9	0-1	5-6	2-6-8	4	3	0	0	1	11
at WKU	1/23/10	*	32	6-9	1-1	1-2	0-4-4	5	2	3	0	1	14
UNO	1/28/10	*	29	6-11	0-2	2-2	2-6-8	5	1	4	0	1	14
NORTH TEXAS	1/30/10	*	37	4-13	0-0	7-8	1-7-8	3	1	0	1	0	15
TROY	2/04/10	*	30	3-11	2-3	2-2	1-3-4	3	0	1	1	2	10
at S. Alabama	2/06/10	*	27	6-11	1-1	0-0	1-1-2	2	1	3	0	0	13
DENVER	2/11/10	*	31	8-15	1-2	5-5	2-4-6	1	2	2	0	0	22
HOUSTON BAPTIST	2/13/10	*	22	2-5	0-2	0-0	1-2-3	5	3	2	0	2	4
at TROY	2/18/10	*	29	4-10	2-5	0-0	0-1-1	4	1	5	0	0	10
SOUTH ALABAMA	2/20/10	*	34	6-10	0-2	2-2	3-4-7	2	0	0	0	1	14
Totals		25	786	134-274	20-53	88-102	51-114-165	89	36	62	3	23	376

Minutes/game: 28.1
Points/game: 13.4
FG Pct: 48.9
3FG Pct: 37.7
FT Pct: 86.3

Rebounds/game: 5.9
Assists/game: 1.3
Turnovers/game: 2.2
Assist/turnover ratio: 0.6
Steals/game: 0.8
Blocks/game: 0.1

HADDOCK'S CAREER STATISTICS

Year	GP-GS	Min	Avg	FG-A	Pct	3FG-A	Pct	FT-A	Pct	Off-Def-Tot	Avg	PF-FO	A	TO	Blk	Stl	Pts	Avg
2008-09	31-9	616	19.9	116-247	.470	7-22	.318	69-104	.663	67-94-161	5.2	103-8	33	55	5	19	308	9.9
2009-10	28-25	786	28.1	134-274	.489	20-53	.377	88-102	.863	51-114-165	5.9	89-4	36	62	3	23	376	13.4
TOTAL	**59-34**	**1402**	**23.8**	**250-521**	**.480**	**27-75**	**.360**	**157-206**	**.762**	**118-208-326**	**5.5**	**192-12**	**69**	**117**	**8**	**42**	**684**	**11.6**

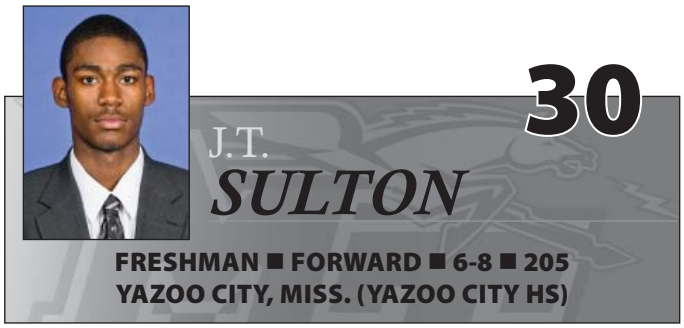

FRESHMAN (2009-10)
Three rebounds away from a double-double in first collegiate game ... Led team with seven rebounds, five of which were on defense ... One of four players in double figure scoring with 14 points ... 4 for 5 from the charity stripe and 5 for 9 in total field goals ... Also blocked one shot ... Went 11 for 16 against Ohio ... 6 for 7 from behind the line ... Scored 14 points in second straight game ... Fouled out after going 3 for 7 from the field and pulling down three rebounds ... Tallied seven points at North Carolina which included going 3 for 4 from the charity stripe ... Also had a team and season high eight rebounds ... Recorded third double-figure game with 12 against Cumberland ... Also pulled down six rebounds ... Against Tennessee was 3 for 4 from the field with eight points and five rebounds ... Scored 12 points and grabbed six rebounds in conference opener against New Orleans ... One of two players in double figures with 11 points against Louisiana ... Ended game 5 for 7 from the field with four rebounds ... Grabbed a career and team high 11 rebounds against Troy.

Sulton's Career Highs

Points	14, 2x, last at Ohio (11/15/09)
Field Goals	6, at Ohio (11/15/09)
3-Pt Field Goals	-
Free Throws	4, 2x, last vs. CU (11/23/09)
Rebounds	11, vs. Troy (2/4/10)
Assists	1, 2x, last vs. CU (11/23/09)
Steals	2, vs. Tennessee (12/11/09)
Blocked Shots	1, 5x, last at S. Alabama (2/6/10)
Minutes	28, at UALR (01/9/10)

2009-10 Game-by-Game

	DATE	GS	MIN	FG	3FG	FT	O-D-T	PF	A	TO	BLK	S	PTS
KING COLLEGE	11/13/09		23	5-9	0-1	4-5	2-5-7	2	0	1	1	0	14
at Ohio Bobcats	11/15/09		24	6-7	0-1	2-2	1-2-3	4	0	2	0	1	14
at Marshall	11/17/09		17	3-7	0-1	0-0	1-2-3	5	0	3	0	0	6
LAMAR	11/19/09		19	2-3	0-0	0-0	0-5-5	3	0	0	0	1	4
at NC A&T	11/23/09		24	2-7	0-0	3-4	3-5-8	1	0	0	0	1	7
CUMBERLAND	11/27/09		21	4-8	0-0	4-5	3-3-6	2	1	1	0	1	12
at UAB	12/2/09	*	21	3-6	0-0	0-0	3-2-5	4	0	2	0	0	6
BELMONT	12/08/09		9	0-3	0-1	0-1	0-1-1	3	0	1	1	0	0
TENNESSEE	12/11/09	*	22	3-4	0-0	2-5	3-2-5	4	1	1	0	2	8
SIUE	12/13/09		12	0-1	0-0	2-2	3-2-5	1	0	3	0	0	2
HOWARD	12/22/09		10	1-3	0-0	0-0	1-0-1	5	0	0	0	1	2
at New Orleans	12/31/09		22	4-5	0-0	4-5	3-3-6	3	0	2	0	1	12
LOUISIANA	1/2/10		25	5-7	0-0	1-1	2-2-4	3	0	2	0	1	11
at Vanderbilt	1/04/10		11	0-2	0-0	1-2	1-1-2	5	0	0	0	0	1
at Arkansas State	1/7/10		12	0-1	0-0	0-0	3-1-4	3	0	3	0	0	0
at UALR	1/9/10		28	1-6	0-0	2-2	3-6-9	3	0	1	0	0	4
FIU	1/14/10		9	2-2	0-0	0-0	1-1-2	1	0	2	0	0	4
FLORIDA ATLANTIC	1/16/10		10	1-1	0-0	0-1	1-1-2	1	0	0	0	1	2
WKU	1/18/10	*	12	2-2	0-0	0-0	1-2-3	3	0	1	0	0	4
at ULM	1/21/10	*	16	2-6	0-0	0-0	3-1-4	4	0	0	0	1	4
at WKU	1/23/10	*	19	0-3	0-0	0-0	1-1-2	3	0	1	0	0	0
UNO	1/28/10	*	15	1-3	0-0	0-0	1-1-2	1	1	3	1	0	2
NORTH TEXAS	1/30/10	*	17	0-1	0-0	2-2	2-2-4	4	0	1	0	2	2
TROY	2/04/10	*	20	2-3	0-0	1-4	2-9-11	1	0	1	1	0	5
at S. Alabama	2/06/10	*	12	1-2	0-0	3-4	0-3-3	2	0	0	1	0	5
DENVER	2/11/10	*	9	1-2	0-0	0-0	1-1-2	2	0	0	0	1	2
HOUSTON BAPTIST	2/13/10	*	15	5-8	0-0	2-3	2-1-3	4	0	2	0	0	12
at TROY	2/18/10	*	10	0-1	0-0	0-0	0-4-4	0	0	2	0	0	0
SOUTH ALABAMA	2/20/10		19	3-3	0-0	2-2	0-1-1	3	0	1	0	0	8
Totals		12	483	59-116	0-4	35-50	47-70-117	80	3	36	5	14	153

Minutes/game: 16.7
Points/game: 5.3
FG Pct: 50.9
3FG Pct: 0.0
FT Pct: 70.0

Rebounds/game: 4.0
Assists/game: 0.1
Turnovers/game: 1.2
Assist/turnover ratio: 0.1
Steals/game: 0.5
Blocks/game: 0.2

SULTON'S CAREER STATISTICS

Year	GP-GS	Min	Avg	FG-A	Pct	3FG-A	Pct	FT-A	Pct	Off-Def-Tot	Avg	PF-FO	A	TO	Blk	Stl	Pts	Avg
2009-10	29-12	483	16.7	59-116	.509	0-4	.000	35-50	.700	47-70-117	4.0	80-3	3	36	5	14	153	5.3

31 DESMOND YATES

R-SENIOR ■ FORWARD ■ 6-7 ■ 220
SOMERVILLE, TENN. (FAYETTE-WARE HS)

2009-10 (R-SENIOR)
Became the all-time leading scorer at Middle Tennessee after scoring 28 points at Western Kentucky ... Went 8-12 from the field, 3-3 from behind the arc and 9-10 from the charity stripe ... First time in career had scored more than 20 points against Western Kentucky ... Named Sun Belt Player of the Week after guiding the Blue Raiders to three wins, two over the Hilltoppers, while averaging 19.3 points per game ... Scored 20 points in his first game of the 2009-10 season to lead the team against Belmont ... Ended the game 9 for 17 from the field ... Pulled down four rebounds ... Against Tennessee scored a team high 26 points after going 11 for 19 from the field ... Scored 13 points against Howard after going 5 for 11 from the field and 2 for 2 from the charity stripe ... Also had a season high eight rebounds ... Scored team high 18 points in league opener against New Orleans ... Also had two assists, one block and one steal ... Scored team high 14 points against Vanderbilt ... Led the team with 19 points against Florida Atlantic ... Made 8 of 15 from the field and 2 for 2 at the charity stripe ... Scored team high 14 points and pulled down seven rebounds against Western Kentucky ... Scored 16 points and pulled down five rebounds at ULM ... Went 6-9 from the field at South Alabama scoring 16 points ... Recorded fourth 20-point game of season against Houston Baptist ... Went 9-14 from the field with six rebounds and a career high five steals.

Yates' Career Highs

Points	32, at Houston Baptist (02/07/09)
Field Goals	13, 2X (last 02/07/09)
3-Pt. Field Goals	3, 3X (last (1/23/10)
Free Throws	15, at New Orleans (11/24/07)
Rebounds	13, vs. Troy (12/11/08)
Assists	4, at South Alabama (12/22/07)
Steals	5, vs. Houston Baptist (2/13/10)
Blocked Shots	3, at FIU (02/09/08)
Minutes	45, at Arkansas State (02/04/08

2009-10 Game-by-Game

	DATE	GS	MIN	FG	3FG	FT	O-D-T	PF	A	TO	BLK	S	PTS
BELMONT	12/08/09	*	25	9-17	1-5	1-2	2-2-4	5	0	0	0	0	20
TENNESSEE	12/11/09	*	36	11-19	2-5	2-2	3-1-4	1	0	2	0	0	26
SIUE	12/13/09	*	23	3-9	2-3	0-0	0-1-1	4	1	1	0	0	8
HOWARD	12/22/09	*	24	5-11	1-2	2-2	4-4-8	4	1	1	0	0	13
at New Orleans	12/31/09	*	37	6-17	2-5	4-4	1-0-1	3	2	1	1	1	18
LOUISIANA	1/2/10	*	12	3-7	1-2	0-0	0-1-1	5	0	2	0	0	7
at Vanderbilt	1/04/10	*	33	7-14	0-2	0-0	1-2-3	4	0	2	0	1	14
at Arkansas State	1/7/10	*	36	3-13	0-3	4-4	1-1-2	4	0	0	1	0	10
at UALR	1/9/10	*	15	4-7	2-2	0-0	1-2-3	5	2	0	0	1	10
FIU	1/14/10	*	34	7-12	1-2	1-2	4-1-5	3	0	1	0	0	16
FLORIDA ATLANTIC	1/16/10	*	20	8-15	1-3	2-2	2-2-4	5	0	1	0	0	19
WKU	1/18/10	*	38	5-16	1-3	3-4	3-4-7	3	0	1	0	1	14
at ULM	1/21/10	*	37	6-12	2-3	2-3	0-5-5	2	3	0	0	1	16
at WKU	1/23/10	*	30	8-12	3-3	9-10	0-4-4	3	0	1	0	0	28
UNO	1/28/10	*	30	2-10	1-4	0-0	1-6-7	2	1	0	0	0	5
NORTH TEXAS	1/30/10	*	26	4-10	1-2	3-3	0-1-1	4	1	1	1	1	12
TROY	2/04/10	*	20	4-7	0-1	0-0	1-1-2	3	0	1	0	0	8
at S. Alabama	2/06/10	*	28	6-9	2-3	2-2	1-3-4	3	0	1	1	0	16
DENVER	2/11/10	*	34	2-5	0-1	2-3	2-5-7	0	0	2	0	0	6
HOUSTON BAPTIST	2/13/10	*	32	9-14	0-2	2-2	5-1-6	2	0	2	0	5	20
at TROY	2/18/10	*	32	4-7	1-2	1-2	0-5-5	4	0	0	0	0	10
SOUTH ALABAMA	2/20/10	*	15	2-4	1-2	0-1	0-2-2	3	0	1	0	0	5
Totals		22	617	118-247	25-60	40-48	32-54-86	72	11	21	4	11	301

Minutes/game: 28.0
Points/game: 13.7
FG Pct: 47.8
3FG Pct: 41.7
FT Pct: 83.3

Rebounds/game: 3.9
Assists/game: 0.5
Turnovers/game: 1.0
Assist/turnover ratio: 0.5
Steals/game: 0.5
Blocks/game: 0.2

YATES' CAREER STATISTICS

Year	GP-GS	Min	Avg	FG-A	Pct	3FG-A	Pct	FT-A	Pct	Off-Def-Tot	Avg	PF-FO	A	TO	Blk	Stl	Pts	Avg
2006-07	32-18	790	24.7	141-263	.536	19-51	.373	48-67	.716	34-76-110	3.4	88-4	6	52	14	11	349	10.9
2007-08	32-31	1022	31.9	200-348	.575	20-39	.513	91-113	.805	53-88-141	4.4	110-4	30	50	18	20	511	16.0
2008-09	32-32	964	30.1	228-394	.579	20-60	.333	74-94	.787	44-101-145	4.5	103-9	8	58	13	20	550	17.2
2009-10	22-22	617	28.0	118-247	.478	25-60	.417	40-48	.833	32-54-86	3.9	72-4	11	21	4	11	301	13.7
TOTAL	**118-103**	**3393**	**28.8**	**687-1252**	**.549**	**84-210**	**.400**	**253-322**	**.786**	**163-319-482**	**4.1**	**373-21**	**55**	**181**	**49**	**62**	**1711**	**14.5**



JUNIOR (2009-10)
Entered the season opener in the final minutes ... Grabbed two defensive rebounds ... Block a shot and had two steals in first game as a Blue Raider ... Pulled down three rebounds and scored four points against Ohio ... At Marshall, played a season high 24 minutes ... Grabbed three rebounds, scored four points, blocked a shot and had one assist ... Grabbed a season high six rebounds at North Carolina A&T ... Scored seven points against Cumberland ... Also had four rebounds, one steal and one block ... Had four rebounds against UAB ... Scored eight points after going 4 for 7 from the field ... Against Tennessee blocked three shots, career high ... Also pulled down five rebounds ... Went 4 for 6 from the field against Howard ... Also grabbed six rebounds and blocked two shots ... Pulled down six rebounds against Vanderbilt ... Against Florida Atlantic grabbed a team high nine rebounds ... Recorded a season high four steals against New Orleans ... Went 3-5 from the field aginst Troy scoring eight points ... Also made 2 of 3 free throw opportunites while pulling down six rebounds ... Scored eight points after going 8-10 at the charity stripe against South Alabama ... Pulled down a career and team high 12 rebounds at Troy.

Ottley's Career Highs

Points	10, vs. Howard (12/22/09)
Field Goals	4, 2x, last vs. Howard (12/22/09)
3-Pt Field Goals	-
Free Throws	8, at South Alabama (2/6/10)
Rebounds	12, at Troy (02/18/10)
Assists	2, vs. SIU Edwardsville (12/15/09)
Steals	4, vs. New Orleans (1/28/10)
Blocked Shots	3, 4x, last vs. Denver (2/11/10)
Minutes	24, at Marshall (11/17/09)

2009-10 Game-by-Game

	DATE	GS	MIN	FG	3FG	FT	O-D-T	PF	A	TO	BLK	S	PTS
KING COLLEGE	11/13/09		7	0-0	0-0	0-0	0-2-2	1	0	0	1	2	0
at Ohio Bobcats	11/15/09		7	1-1	0-0	2-2	1-2-3	2	1	3	1	0	4
at Marshall	11/17/09		24	2-6	0-0	0-1	1-2-3	2	1	3	1	0	4
LAMAR	11/19/09		16	1-3	0-0	0-0	1-1-2	2	0	1	2	0	2
at NC A&T	11/23/09		23	0-2	0-0	0-0	1-5-6	2	1	2	0	1	0
CUMBERLAND	11/27/09		16	3-4	0-0	1-2	2-2-4	1	0	2	1	1	7
at UAB	12/2/09		11	1-2	0-0	0-0	2-2-4	3	0	1	0	0	2
BELMONT	12/08/09	*	17	4-7	0-0	0-0	2-2-4	5	1	5	0	1	8
TENNESSEE	12/11/09		17	1-3	0-0	0-0	1-4-5	2	0	0	3	1	2
SIUE	12/13/09		15	0-3	0-0	0-0	1-4-5	2	2	0	1	3	0
HOWARD	12/22/09	*	21	4-6	0-0	2-4	4-2-6	4	0	3	2	0	10
at New Orleans	12/31/09	*	21	2-4	0-0	0-1	1-2-3	4	0	1	1	1	4
LOUISIANA	1/2/10	*	27	0-1	0-0	4-6	2-4-6	4	2	1	2	0	4
at Vanderbilt	1/04/10	*	21	0-4	0-0	2-2	2-4-6	3	0	0	2	1	2
at Arkansas State	1/7/10		8	1-1	0-0	1-1	1-1-2	2	0	0	1	0	3
FIU	1/14/10		9	0-1	0-0	0-0	0-1-1	2	0	1	0	1	0
FLORIDA ATLANTIC	1/16/10		20	1-7	0-0	2-4	3-6-9	2	1	2	3	2	4
WKU	1/18/10		8	1-1	0-0	0-0	1-0-1	3	0	1	0	0	2
at ULM	1/21/10		13	2-3	0-0	0-0	1-1-2	3	0	0	0	1	4
at WKU	1/23/10		10	2-2	0-0	1-2	0-4-4	4	0	0	2	0	5
UNO	1/28/10		8	0-0	0-0	0-0	0-0-0	1	0	0	0	4	0
NORTH TEXAS	1/30/10		13	1-2	0-0	0-1	2-3-5	3	0	1	3	1	2
TROY	2/04/10		15	3-5	0-0	2-3	1-5-6	5	0	0	1	0	8
at S. Alabama	2/06/10		21	0-2	0-0	8-10	0-6-6	1	0	0	2	1	8
DENVER	2/11/10		12	1-4	0-0	0-0	1-2-3	4	0	2	3	1	2
HOUSTON BAPTIST	2/13/10		11	1-2	0-0	0-1	0-0-0	5	1	0	0	1	2
at TROY	2/18/10		23	2-5	0-0	0-1	1-11-12	3	0	2	1	2	4
SOUTH ALABAMA	2/20/10		12	1-4	0-0	5-6	3-4-7	4	1	4	1	1	7
Totals		5	426	35-85	0-0	30-47	35-82-117	79	11	35	34	26	100

Minutes/game: 15.2
Points/game: 3.6
FG Pct: 41.2
FT Pct: 63.8

Rebounds/game: 4.2
Assists/game: 0.4
Turnovers/game: 1.3
Assist/turnover ratio: 0.3
Steals/game: 0.9
Blocks/game: 1.2

OTTLEY'S CAREER STATISTICS

Year	GP-GS	Min	Avg	FG-A	Pct	3FG-A	Pct	FT-A	Pct	Off-Def-Tot	Avg	PF-FO	A	TO	Blk	Stl	Pts	Avg
2009-10	28-5	426	15.2	35-85	.412	0-0	.000	30-47	.638	35-82-117	4.2	79-3	11	35	34	26	100	3.6

33 MATT JOINES

SENIOR ■ GUARD ■ 6-4 ■ 180
MURFREESBORO, TENN. (HANOVER COLLEGE)

Joines' Career Highs

Points	3, vs. Houston Baptist (2/13/10)
Field Goals	1, vs. Houston Baptist (2/13/10)
3-Pt Field Goals	1, vs. Houston Baptist (2/13/10)
Free Throws	2, vs. SIU Edwardsville (12/15/09)
Rebounds	1, vs. SIU Edwardsville (12/15/09)
Assists	1, vs. Houston Baptist (2/13/10)
Steals	-
Blocked Shots	-
Minutes	2, 2x, last vs. South Alabama (02/20/10)

Senior (2009-10)
Entered the season opener in the final minutes ... Made two free throws against SIU Edwardsville ... Also had one rebound ... His three-pointer against Houston Baptist tied the school record for treys in a game by a team with 10.

2009-10 Game-by-Game

	DATE	GS	MIN	FG	3FG	FT	O-D-T	PF	A	TO	BLK	S	PTS
KING COLLEGE	11/13/09		0	0-0	0-0	0-0	0-0-0	0	0	0	0	0	0
CUMBERLAND	11/27/09		1	0-0	0-0	0-0	0-0-0	0	0	0	0	0	0
SIUE	12/13/09		2	0-0	0-0	2-2	0-1-1	0	0	0	0	0	2
UNO	1/28/10		1	0-0	0-0	0-0	0-0-0	0	0	0	0	0	0
HOUSTON BAPTIST	2/13/10		1	1-1	1-1	0-0	0-0-0	0	1	0	0	0	3
SOUTH ALABAMA	2/20/10		2	0-1	0-0	0-0	0-0-0	0	0	0	0	0	0
Totals		0	7	1-2	1-1	2-2	0-1-1	0	1	0	0	0	5

Minutes/game: 1.2
Points/game: 0.8
FG Pct: 50.0
3FG Pct: 100.0
FT Pct: 100.0

Rebounds/game: 0.2
Assists/game: 0.2
Assist/turnover ratio: 99.9

JOINES' CAREER STATISTICS

Year	GP-GS	Min	Avg	FG-A	Pct	3FG-A	Pct	FT-A	Pct	Off-Def-Tot	Avg	PF-FO	A	TO	Blk	Stl	Pts	Avg
2009-10	6-0	7	1.2	1-2	.500	1-1	1.000	2-2	1.000	0-1-1	0.2	0-0	1	0	0	0	5	0.8

44 K.C. ANUNA

R-SOPHOMORE ■ GUARD ■ 6-3 ■ 205
NASHVILLE, TENN. (MCGAVOCK HS)

Anuna's Career Highs

Points	2, 3X (last 11/13/09)
Field Goals	1, twice, vs. ULM (01/31/09)
3-Pt Field Goals	-
Free Throws	2, vs. SIU-Edwardsville (12/07/08)
Rebounds	2, vs. SIU-Edwardsville (12/07/08)
Assists	-
Steals	-
Blocked Shots	-
Minutes	2, vs. ULM (01/31/09)

JUNIOR (2009-10)
Entered the season opener in the final minutes ... Made his only field goal attempt to post two points in the game.

2009-10 Game-by-Game

	DATE	GS	MIN	FG	3FG	FT	O-D-T	PF	A	TO	BLK	S	PTS
KING COLLEGE	11/13/09		1	1-1	0-0	0-0	0-0-0	0	0	1	0	0	2
CUMBERLAND	11/27/09		1	0-0	0-0	0-0	0-0-0	0	0	0	0	0	0
Totals		0	2	1-1	0-0	0-0	0-0-0	0	0	1	0	0	2

Minutes/game: 1.0
Points/game: 1.0
FG Pct: 100.0
Turnovers/game: 0.5

ANUNA'S CAREER STATISTICS

Year	GP-GS	Min	Avg	FG-A	Pct	3FG-A	Pct	FT-A	Pct	Off-Def-Tot	Avg	PF-FO	A	TO	Blk	Stl	Pts	Avg
2008-09	5-0	6	1.2	1-2	.500	0-0	.000	2-2	1.000	2-1-3	0.6	0-0	0	0	0	0	4	0.8
2009-10	2-0	2	1.0	1-1	1.000	0-0	.000	0-0	.000	0-0-0	0.0	0-0	0	1	0	0	2	1.0
TOTAL	**7-0**	**8**	**1.1**	**2-3**	**.667**	**0-0**	**.000**	**2-2**	**1.000**	**2-1-3**	**0.4**	**0-0**	**0**	**1**	**0**	**0**	**6**	**0.9**

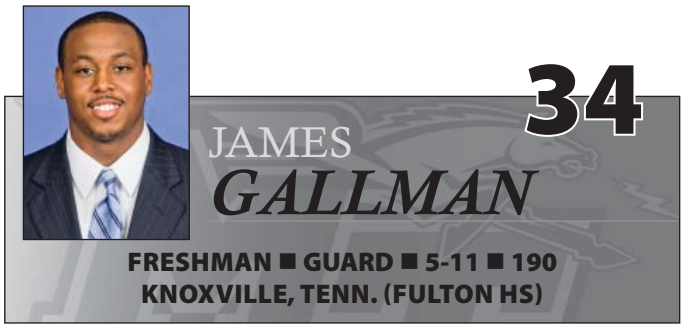

FRESHMAN (2009-10)
Scored 18 points in first collegiate game ... Went 4 for 8 in three-point field goal attempts ... Perfect from the charity stripe with four ... Third on the team in scoring ... Went 4 for 4 from free throw line against Ohio ... Received first collegiate start at Marshall ... Played 10 minutes due to early foul trouble ... Helped lead an 11-0 run against North Carolina A&T ... Ended the game 3 for 12 from behind the arc with 11 total points ... Also had a season high five rebounds ... Scored team and season high 19 points against Cumberland ... Was a perfect 5 for 5 from the free throw line ... Scored five points and pulled down four rebounds against UAB ... Against Belmont scored 18 points after going 7 for 10 from the field ... Went 4 for 6 from behind the arc ... Scored a team high 14 points against Howard after going 5 for 8 from the field ... Scored 11 points and grabbed five rebounds in conference opener against New Orleans ... Scored eight points after going 2-3 against Western Kentucky ... Went 2-4 against New Orleans scoring eight points ... Had two key three-pointers late in the game against Troy to give the Blue Raiders a shot a picking up a win ... Ended game with 14 points after going 5-11 from field and 3-8 from behind the arc ... Scored 10 points against South Alabama after going 3-6 from behind the arc.

Gallman's Career Highs

Points	19, vs. Cumberland (11/23/09)
Field Goals	7, vs. Belmont (12/8/09)
3-Pt Field Goals	4, 4x, last at UALR (01/9/10)
Free Throws	5, vs. Cumberland (11/23/09)
Rebounds	9, vs. FIU (01/14/10)
Assists	2, at Ohio (11/15/09)
Steals	2, 2x, last vs. Houston Baptist (2/13/10)
Blocked Shots	-
Minutes	30, at North Carolina A&T(11/23/09)

2009-10 Game-by-Game

	DATE	GS	MIN	FG	3FG	FT	O-D-T	PF	A	TO	BLK	S	PTS
KING COLLEGE	11/13/09		24	5-9	4-8	4-4	0-1-1	2	1	1	0	1	18
at Ohio Bobcats	11/15/09		23	0-5	0-3	4-4	0-1-1	5	2	2	0	0	4
at Marshall	11/17/09	*	10	0-0	0-0	0-0	0-0-0	2	1	2	0	0	0
LAMAR	11/19/09		16	2-4	0-2	1-1	0-0-0	1	1	1	0	0	5
at NC A&T	11/23/09		30	3-14	3-12	2-2	2-3-5	3	1	1	0	1	11
CUMBERLAND	11/27/09		25	5-11	4-9	5-5	0-1-1	0	1	1	0	0	19
at UAB	12/2/09		26	1-7	0-3	3-3	0-4-4	2	1	0	0	1	5
BELMONT	12/08/09		22	7-10	4-6	0-1	1-0-1	2	1	0	0	1	18
TENNESSEE	12/11/09	*	22	0-5	0-2	0-0	1-3-4	4	2	2	0	0	0
SIUE	12/13/09		20	2-6	1-3	4-5	0-1-1	2	1	3	0	0	9
HOWARD	12/22/09		20	5-8	2-3	2-3	0-3-3	0	1	1	0	0	14
at New Orleans	12/31/09		29	3-7	3-6	2-2	1-4-5	2	5	0	0	0	11
LOUISIANA	1/2/10		18	1-2	0-1	1-3	0-2-2	0	0	3	0	1	3
at Vanderbilt	1/04/10		15	1-2	0-1	0-0	0-0-0	1	2	2	0	0	2
at Arkansas State	1/7/10		16	2-2	1-1	0-0	0-1-1	2	1	0	0	2	5
at UALR	1/9/10		18	5-8	4-6	0-0	0-2-2	2	0	3	0	0	14
FIU	1/14/10		29	2-8	2-8	3-4	0-1-1	2	1	2	0	0	9
FLORIDA ATLANTIC	1/16/10	*	16	0-1	0-0	0-0	0-1-1	3	1	4	0	0	0
WKU	1/18/10		19	0-5	0-3	0-0	0-1-1	2	0	0	0	0	0
at ULM	1/21/10		24	1-4	0-3	0-0	0-3-3	2	1	3	0	1	2
at WKU	1/23/10		27	2-3	2-2	2-2	0-1-1	3	3	1	0	0	8
UNO	1/28/10		26	2-4	1-2	3-3	0-2-2	4	1	1	0	1	8
NORTH TEXAS	1/30/10		15	1-4	1-4	0-0	0-0-0	3	1	2	0	0	3
TROY	2/04/10		29	5-11	3-8	1-2	0-0-0	1	1	0	0	0	14
at S. Alabama	2/06/10		28	4-7	1-2	2-2	0-0-0	2	0	1	0	0	11
DENVER	2/11/10		24	1-5	1-3	3-6	1-0-1	3	1	1	0	0	6
HOUSTON BAPTIST	2/13/10		23	4-9	3-8	1-4	0-3-3	1	1	1	0	2	12
at TROY	2/18/10		15	2-8	0-2	0-0	1-0-1	3	2	0	0	0	4
SOUTH ALABAMA	2/20/10		25	3-7	3-6	1-2	0-0-0	1	1	1	0	0	10
Totals		3	634	69-176	43-117	44-58	7-38-45	60	35	39	0	11	225

Minutes/game: 21.9
Points/game: 7.8
FG Pct: 39.2
3FG Pct: 36.8
FT Pct: 75.9

Rebounds/game: 1.6
Assists/game: 1.2
Turnovers/game: 1.3
Assist/turnover ratio: 0.9
Steals/game: 0.4

GALLMAN'S CAREER STATISTICS

Year	GP-GS	Min	Avg	FG-A	Pct	3FG-A	Pct	FT-A	Pct	Off-Def-Tot	Avg	PF-FO	A	TO	Blk	Stl	Pts	Avg
2009-10	29-3	634	21.9	69-176	.392	43-117	.368	44-58	.759	7-38-45	1.6	60-1	35	39	0	11	225	7.8

45 THERYN HUDSON

R-SENIOR ■ CENTER ■ 6-10 ■ 245
LA VERGNE, TENN. (LA VERGNE HS)

2009-10 (R-Senior)
Hudson returned from a season-ending injury ... Blocked two shots and grabbed five rebounds in first game back ... Had five rebounds and one steal against Ohio ... Fouled out at Marshall after grabbing four rebounds and scoring four points ... Was a perfect 2 for 2 from the free throw line ... Scored 10 points against Lamar after going 5 for 7 from the field ... Scored season high 13 points against Cumberland after going 6 for 8 from the field ... Also had four rebounds ... Scored 12 points against UAB, one of two Blue Raiders in double figures ... Second game back from injury pulls down four rebounds and blocks two shots.

Hudson's Career Highs

Points	19, vs.ULM (3/5/08)
Rebounds	13, at WKU (1/2/08)
Assists	2, 5 times (last 11/23/07)
FG Made	8, vs. Belmont (12/12/07)
FG Attempted	11, 2 times (last 12/12/07)
3-Pt. FG Made	None
3-Pt. FG Attempted	None
FT Made	5, 2 times (last 3/5/08)
FT Attempted	9, vs. Troy (3/1/08)
Minutes	35, vs. UALR (2/7/08)

2009-10 Game-by-Game

	DATE	GS	MIN	FG	3FG	FT	O-D-T	PF	A	TO	BLK	S	PTS
KING COLLEGE	11/13/09	*	17	1-1	0-0	0-0	0-5-5	4	0	1	2	0	2
at Ohio Bobcats	11/15/09	*	17	1-4	0-0	0-0	3-2-5	3	0	3	0	1	2
at Marshall	11/17/09	*	12	1-3	0-0	2-2	2-2-4	5	0	2	1	0	4
LAMAR	11/19/09	*	22	5-7	0-0	0-1	4-1-5	3	1	1	0	0	10
at NC A&T	11/23/09	*	12	1-2	0-0	0-0	2-0-2	3	0	0	0	1	2
CUMBERLAND	11/27/09	*	19	6-8	0-0	1-2	2-2-4	3	0	0	1	0	13
at UAB	12/2/09	*	24	6-8	0-0	0-1	1-2-3	3	0	0	2	0	12
FIU	1/14/10		1	0-0	0-0	0-0	0-0-0	0	0	0	0	0	0
FLORIDA ATLANTIC	1/16/10	*	15	2-3	0-0	0-0	1-3-4	4	0	3	2	0	4
WKU	1/18/10		4	0-1	0-0	0-0	0-0-0	1	0	0	1	0	0
Totals		8	143	23-37	0-0	3-6	15-17-32	29	1	10	9	2	49

Minutes/game: 14.3
Points/game: 4.9
FG Pct: 62.2
FT Pct: 50.0

Rebounds/game: 3.2
Assists/game: 0.1
Turnovers/game: 1.0
Assist/turnover ratio: 0.1
Steals/game: 0.2
Blocks/game: 0.9

HUDSON'S CAREER STATISTICS

Year	GP-GS	Min	Avg	FG-A	Pct	3FG-A	Pct	FT-A	Pct	Off-Def-Tot	Avg	PF-FO	A	TO	Blk	Stl	Pts	Avg
2005-06	27-10	314	11.6	41-77	.532	0-0	.000	15-23	.652	23-35-58	2.1	51-1	11	15	16	3	97	3.6
2006-07	32-17	553	17.3	81-136	.596	0-0	.000	28-50	.560	38-78-116	3.6	86-2	8	35	20	9	190	5.9
2007-08	29-24	740	25.5	108-167	.647	0-0	.000	47-87	.540	59-99-158	5.4	106-5	14	48	24	11	263	9.1
2008-09	7-1	61	8.7	7-12	.583	0-0	.000	1-4	.250	7-10-17	2.4	8-0	2	6	1	0	15	2.1
2009-10	10-8	143	14.3	23-37	.622	0-0	.000	3-6	.500	15-17-32	3.2	29-1	1	10	9	2	49	4.9
TOTAL	**105-60**	**1811**	**17.2**	**260-429**	**.606**	**0-0**	**.000**	**94-170**	**.553**	**142-239-381**	**3.6**	**280-9**	**36**	**114**	**70**	**25**	**614**	**5.8**

50 JOSH JONES

SENIOR ■ FORWARD/CENTER ■ 6-9 ■ 230
GREENVILLE, N.C. (BRUNSWICK CC)

SENIOR (2009-10)
Entered the season opener as a reserve player off the bench ... Went 3 for 3 against Belmont scoring six points ... Also pulled down two rebounds ... Blocked one shot against SIU Edwardsville ... Made first career start against South Alabama on Senior Day ... In six minutes of action, blocked a shot and pulled down one rebound.

Jones' Career Highs

Points	6, vs. Belmont (12/8/09)
Field Goals	3, vs. Belmont (12/8/09)
3-Pt. Field Goals	0
Free Throws	1, at New Orleans (01/24/09)
Rebounds	3, 2X (11/16/08)
Assists	1, 2x, last vs. Belmont (12/8/09)
Steals	1, 2X (last 12/11/08)
Blocked Shots	1, 3x, last vs. S. Alabama (02/20/10)
Minutes	10, 2X (last 02/21/09)

2009-10 Game-by-Game

	DATE	GS	MIN	FG	3FG	FT	O-D-T	PF	A	TO	BLK	S	PTS
KING COLLEGE	11/13/09		1	0-1	0-0	0-0	0-0-0	0	0	0	0	0	0
CUMBERLAND	11/27/09		4	1-3	0-0	0-0	2-0-2	2	0	0	0	0	2
BELMONT	12/08/09		3	3-3	0-0	0-0	2-0-2	1	1	0	0	0	6
TENNESSEE	12/11/09		1	0-0	0-0	0-0	1-0-1	0	0	0	0	0	0
SIUE	12/13/09		3	0-1	0-0	0-0	0-0-0	4	0	1	1	0	0
HOWARD	12/22/09		1	0-0	0-0	0-0	0-0-0	0	0	0	0	0	0
at New Orleans	12/31/09		0	0-0	0-0	0-0	0-0-0	0	0	0	0	1	0
at Vanderbilt	1/04/10		1	0-0	0-0	0-0	0-0-0	0	0	1	0	0	0
at UALR	1/9/10		4	0-1	0-0	0-0	0-0-0	0	0	0	0	0	0
UNO	1/28/10		2	0-0	0-0	0-0	0-0-0	0	0	0	0	0	0
HOUSTON BAPTIST	2/13/10		3	1-1	0-0	0-0	0-0-0	0	1	0	0	0	2
SOUTH ALABAMA	2/20/10	*	6	0-2	0-0	0-2	0-1-1	0	0	0	1	0	0
Totals		1	29	5-12	0-0	0-2	5-1-6	7	2	2	2	1	10

Minutes/game: 2.4
Points/game: 0.8
FG Pct: 41.7
FT Pct: 0.0

Rebounds/game: 0.5
Assists/game: 0.2
Turnovers/game: 0.2
Assist/turnover ratio: 1.0
Steals/game: 0.1
Blocks/game: 0.2

JONES' CAREER STATISTICS

Year	GP-GS	Min	Avg	FG-A	Pct	3FG-A	Pct	FT-A	Pct	Off-Def-Tot	Avg	PF-FO	A	TO	Blk	Stl	Pts	Avg
2008-09	17-0	64	3.8	5-9	.556	0-0	.000	1-6	.167	5-7-12	0.7	8-0	1	3	1	2	11	0.6
2009-10	12-1	29	2.4	5-12	.417	0-0	.000	0-2	.000	5-1-6	0.5	7-0	2	2	2	1	10	0.8
TOTAL	**29-1**	**93**	**3.2**	**10-21**	**.476**	**0-0**	**.000**	**1-8**	**.125**	**10-8-18**	**0.6**	**15-0**	**3**	**5**	**3**	**3**	**21**	**0.7**